

# Instability of stretched and twisted soap films in a cylinder

Simon Cox and Siân Jones\*

Institute of Mathematics and Physics, Aberystwyth University, SY23 3BZ, UK

March 2013

## Abstract

A soap film, or a flexible membrane without bending and torsional stiffness, that is confined in a cylinder is shown to be susceptible to a surface-tension-driven instability when it is stretched or twisted. This leads to its breakdown and places an upper limit on the aspect ratio of such structures. A simple analysis confirms the values for the critical aspect ratio of the stretched film found in both simulations and experiments on soap films, and this threshold decreases with increasing twist of the film.

## 1 Introduction

Area-minimizing interfaces, such as soap films and elastic membranes without bending and torsional stiffness, are found in a wide variety of man-made and biological structures, and in processes such as liquid confinement in microgravity and enhanced oil recovery. The ability to predict their shape, strength and/or integrity is therefore important.

That soap films are not indefinitely stable is clear from the well-known case of the catenoidal film formed between two closely-spaced parallel rings of radius  $R$  Isenberg (1992). As the two rings are pulled apart, the neck gradually thins. This does not continue indefinitely, and at a critical ring separation  $H \approx 1.32R$  the surface becomes unstable and jumps to two discoidal films, one in each ring.

A related instability is the stretching of a cylindrical bubble between parallel walls Isenberg (1992). Above a certain wall separation,  $H = 2\pi R$ , the bubble undergoes a “wine-bottle” Cox et al. (2002), or Rayleigh-Plateau, instability, bulging at one end and thinning at the other. As the stretching continues, the bubble detaches from one wall, and takes a hemispherical shape Weaire et al. (2007).

Other soap-bubble instabilities are reviewed by Weaire et al. (2007). They make the implicit assumption, as we shall do throughout the following, that the amount of surfactant present is sufficiently great that a film does not collapse because its tension becomes too high and that instabilities are not driven by gradients in surface tension. This assumption is certainly valid in our experiments, described below.

We first consider the stability of a single planar film. A single rectangular soap film confined between parallel walls, with its ends held by two wires perpendicular to the walls, can be stretched indefinitely by pulling the anchoring wires apart.

However, if the film is confined in a cylinder, oriented parallel to the axis and such that the anchoring wires are parallel diameters of the cylinder, we find that this cylindrical constraint induces a surface-tension-driven instability in sufficiently long films. Once this instability is triggered, at some critical aspect ratio, the film rapidly deforms and collapses. If the film is twisted, taking the shape of a helicoid, then the instability occurs when the aspect ratio is lower.

Most physical systems, however, consist of more than one soap film. In more complex arrangements of multiple soap films, a consequence of area minimization is that these films meet in threes at equal angles of  $120^\circ$  Plateau (1873); Taylor (1976) in what are known as Plateau borders. Thus, it is important in predicting the stability of foams, which are used in many processes including froth flotation and ore separation Weaire and Hutzler (1999); Cantat et al. (2010), to determine the degree to which this three-fold arrangement of soap films is susceptible to the same surface-tension-driven instability. We therefore add

---

\*Present address: Laboratoire des Physique des Solides, Université Paris Sud, 91405 Orsay, France.

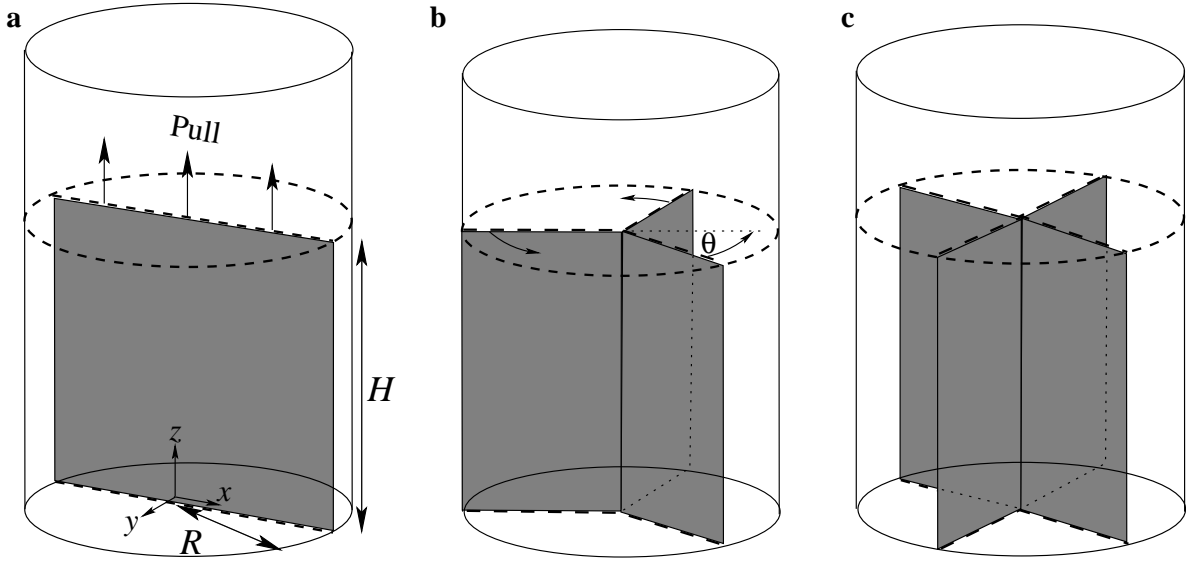


Figure 1: Setup. (a) A rectangular film confined within a cylinder. The two wires on which the film is formed are shown as dashed lines. The film is fixed to these wires, but free to move on the cylinder wall. The two wires are pulled apart along the axis of the cylinder (as shown) or one is twisted relative to the other. (b) Arrangement of three films confined within a cylinder. The films are supported by Y-shaped wires at each end, meet each other at  $120^\circ$ , and are again free to move on the cylinder wall. The upper Y-shaped arrangement of anchoring wires is rotated at fixed aspect ratio, or pulled upwards at fixed  $\theta$  (not shown). (c) Arrangement of four elastic membranes in a cylinder (simulation only).




Figure 2: An experiment on a single stretched film is shown just after the instability is triggered. The film bows outwards as it collapses.

more soap films parallel to the axis of the cylinder, in both simulation and experiment, and show that these configurations confer no greater stability on the system. The three systems investigated here are shown in Figure 1.

## 2 Experiments

We used a 10% solution of the commercial detergent Fairy Liquid to create a single soap film between two parallel pieces of pipe-cleaner (referred to here as wires) placed perpendicular to the axis of a perspex cylinder of fixed radius  $R = 31\text{mm}$  and length 300 mm (as in Figure 1(a)). The upper wire is held in place with a thin perspex ring attached to a handle that allows its position to be controlled. Note that there is no volume constraint on the gas neighbouring the film.

The film was then slowly stretched by increasing the distance  $H$  between the wires in small steps from zero (the point at which the film is formed). We define the aspect ratio of the film to be  $\alpha = H/R$  (rather than the more conventional definition, which is half this) for consistency with the experiments described below with multiple films. The critical aspect ratio at which the film becomes unstable was found to be  $\alpha_{\text{crit}} = 2.76 \pm 0.15$ .

The instability becomes apparent when the film starts to bow outwards while remaining attached to the wires at top and bottom, as shown in Figure 2. The midpoints of the vertical sides of the film move around the cylinder wall until they meet. The film then pinches off into two parts, each of which retract towards the ends of the cylinder. The final state consists of two semicircular films between a wire and the cylinder wall, one at each end of the cylinder. This whole process, from initial bowing of the film to the final collapsed state, can take several tens of seconds due to friction at the wall.

We next formed a film and stretched it to a small value of  $H$ , then twisted it into a helicoid by slowly moving the upper constraint clockwise up to an angle  $\theta$ . We then again stretched the film by increasing  $H$

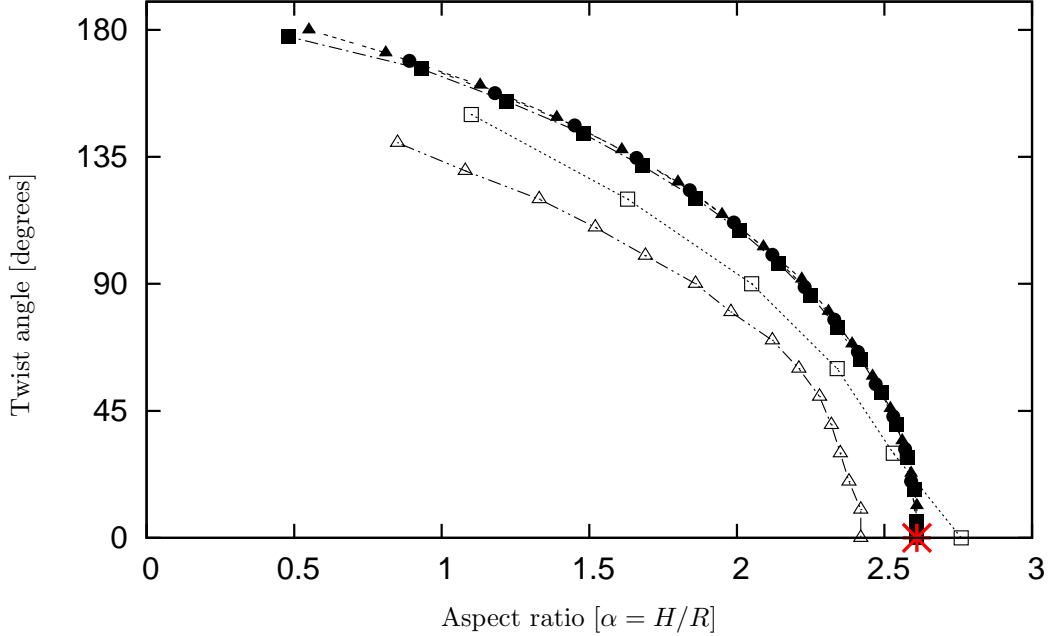


Figure 3: The critical aspect ratio necessary to trigger the instability decreases with increasing twist angle, or, equivalently, the critical twist angle decreases with increasing aspect ratio. Key: simulations are shown with filled symbols, experiments with open symbols; single film: squares, three-fold film arrangement: triangles, and four-fold film arrangement: circles. Measurement errors are not shown, for clarity, but are estimated at: experiment  $\pm 0.15$  for aspect ratio,  $\pm 10^\circ$  for angle; simulation  $\pm 0.01$  for aspect ratio,  $\pm 0.01^\circ$  for angle. The theoretical prediction at  $\alpha = 2.619$ ,  $\theta = 0$  is shown as an asterisk on the horizontal axis.

and recorded the value of  $H/R$  at which the film became unstable and collapsed. The critical aspect ratio *decreased* with increasing  $\theta$  in the manner shown in Figure 3. Equivalently, at given aspect ratio  $\alpha$ , the film can only be twisted up to a certain angle until it becomes unstable and then collapses as before.

Both stretching and twisting experiments were repeated with a Y-shaped frame, again made from pipe-cleaners (see Figure 1(b)), to generate data for the collapse of the three-fold film arrangement. Each film is a helicoid, and the instability is first apparent when the triple line along the axis of the cylinder (i.e. the Plateau border) deforms. The critical values of the aspect ratio and twist angle are also shown in Figure 3: they are close to those for the single film case, suggesting that the same mechanism for instability is involved, but are at slightly lower aspect ratio for given twist angle.

### 3 Simulations

We used the Surface Evolver Brakke (1992) to determine the shape of a single film at a minimum of surface area. We set  $R = 1$  and then tessellated the film with about 2000 triangles (three levels of refinement). The edges that lie along the diameters at the end of the cylinder were fixed, and the sides of the film were constrained to move on the curved walls of the cylinder. On stretching the film, in steps of  $\delta\alpha = 0.01$ , we found that an eigenvalue of the Hessian of energy Brakke (1996) first become negative at  $\alpha_{\text{crit}} = 2.61 \pm 0.01$ , close to the value found in the experiments.

Starting from a small value of  $H$ , we then twisted the film in increments of one-tenth of a radian before stretching, as in the experiments. In other words, we searched for the instability by increasing  $\alpha$  at fixed  $\theta$ ; this turns out to be equivalent to fixing  $\alpha$  and increasing  $\theta$ . We again recorded the value of  $\alpha$  at which an eigenvalue of the Hessian became negative, as a measure of the triggering of the instability. The critical value of  $\alpha$  decreased with increasing twist angle, as shown in Figure 3 and in broad agreement with the

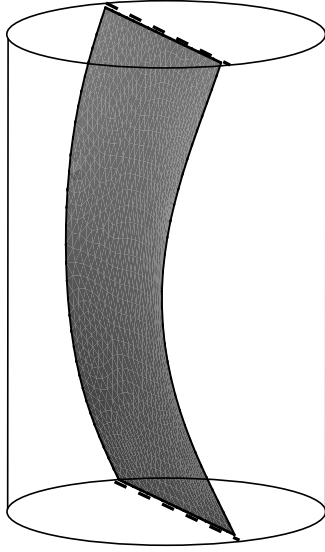
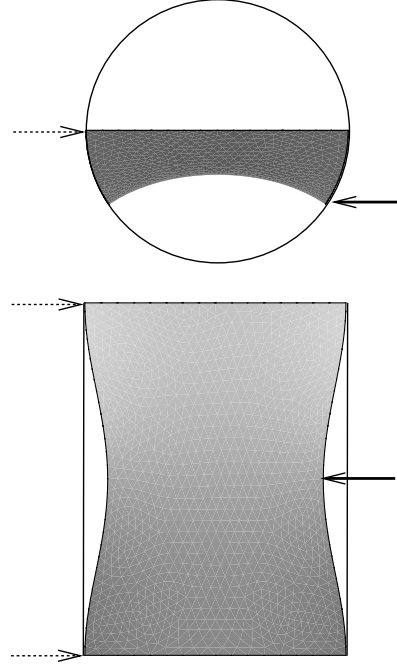
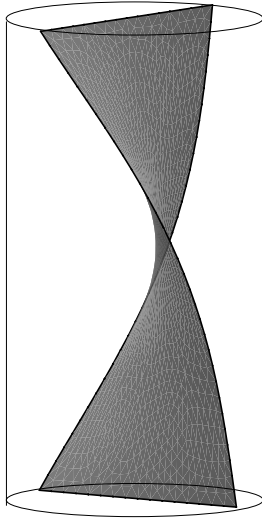
**a****b****c****d**

Figure 4: Shapes of a single film after the instability is initiated. (a) After stretching: the centre of the film bulges out and appears to be pinched where it curves around the cylinder. (b) View of the film in (a) from in front and above. The arrows identify the position of the top and bottom of the film (left) and the midpoint (right) in each view. (c) After twisting: similar to (a). (d) The final collapsed state: two semi-circular films.

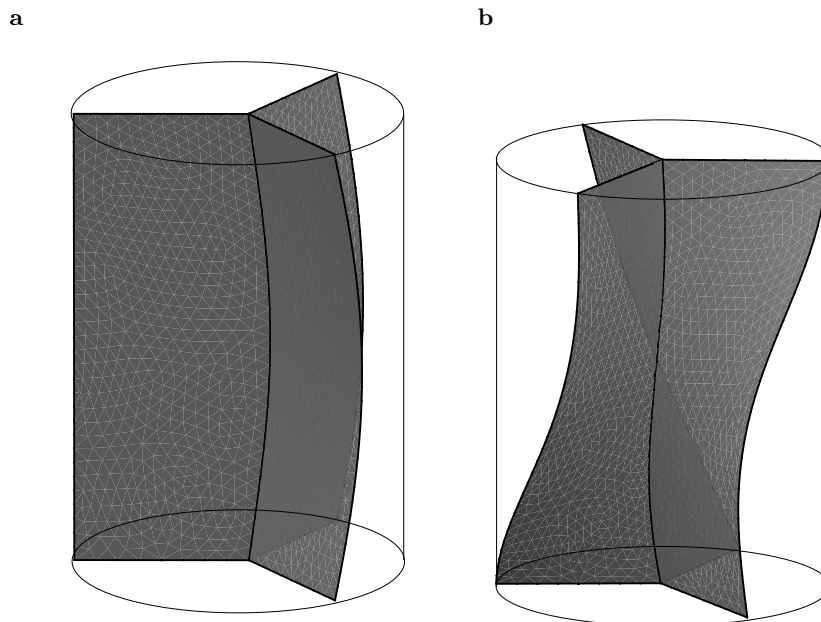


Figure 5: Simulations of the three-film configuration: (a) Mode of instability under stretching ( $\theta = 0$ ). (b) Mode of instability under twisting for  $\theta = 60^\circ$ .

experiments.

Continuing the simulation after the instability occurs allowed us to produce illustrative snapshots of the collapse of the film (Figure 4), although these should be viewed with caution because we have not attempted to model the dynamics of the film.

Three-fold films were examined in the same way as in the experiments: we placed a Y-shaped constraint at each end of the cylinder, with three films between them, and slowly pulled and/or rotated the constraint at one end of the film. Each film is again tessellated with about 2000 triangles. The bowing of the central Plateau border observed in the experiments during the collapse of the films is repeated in the simulations. Figure 5 shows how this happens: under stretching two of the three films distort in the same way that the single film does (Figure 4(a)) while under twisting all films respond in the same way and the central Plateau border becomes distorted and no longer follows the axis of the cylinder.

The critical aspect ratios and twist angles, shown in Figure 3, are almost indistinguishable from the simulations of the single film, indicating that the number of films present does not affect the triggering of the instability.

The discrepancy between the experimental and simulation results may be due to the finite size of the wires and the ring supporting the upper wires, which cause deviations in the shape of the films particularly close to the cylinder, and the effects of gravity-driven liquid drainage, which causes the films to be thicker towards their base. Both effects are more significant at the highest twist angles.

Twisting any of the simulated soap film configurations up to an angle of  $180^\circ$  leads to instability at a very small height, but note that  $180^\circ$  is not an upper limit to the possible twist angle. We are able to twist the three-fold film up to  $192^\circ$ .

Plateau’s rules preclude the possibility of more than three films meeting along a line. Four films, for example, would undergo an immediate topological transition, introducing a new rectangular film between two parallel triple lines. In the case of elastic membranes, there is no such restriction, and to illustrate that this instability is not limited to soap films, we simulated an arrangement of four “fins” (Figure 1(c)). This gives the same critical values for aspect ratio and twist angle (Figure 3).

## 4 Theory

We explain this effect by examining the way in which the single rectangular film collapses. It could be expected that perturbing the film would induce an increase in area, but the presence of the cylinder walls allows the film to reduce its area due to this perturbation. Beyond a critical aspect ratio, the increase in film area due to the perturbation is more than compensated for by the reduction in area as the film slides round the walls of the cylinder at its midpoint (Figure 4(b)).

To estimate the critical aspect ratio, we will assume a certain form for the deformed shape using the coordinate system defined in Figure 1(a), with  $y$  a coordinate perpendicular to the planar, undeformed, film,  $x$  parallel to the anchoring wires at the ends, and  $z$  vertically upwards. Any soap film without a pressure difference across it is a surface of zero mean curvature, so that  $y(x, z)$  should satisfy Laplace's equation approximately. We therefore assume the perturbation  $y(x, z) = \varepsilon \sin(n\pi z/H) \cosh(n\pi x/H)$ , where  $\varepsilon \ll 1$  is a small parameter and the positive integer  $n$  labels the possible modes of instability, with wavelengths  $2H/n$ .

This form for  $y(x, z)$  ignores the condition that the film should meet the cylinder walls at  $90^\circ$ , although in their study of a structural transition of an ordered foam in a cylinder Reinelt et al. (2001) noted that this condition, while the hardest to solve for, did not affect their results at small aspect ratios.

The area of the film can then be written

$$A = 2 \int_0^H dz \int_0^{\sqrt{R^2 - y^2}} dx \sqrt{1 + \left(\frac{dy}{dx}\right)^2 + \left(\frac{dy}{dz}\right)^2}, \quad (1)$$

with the upper limit of the  $x$  integration representing the lateral pinching of the film due to the cylinder walls. To second order in  $\varepsilon$  this becomes

$$\begin{aligned} A &\approx 2 \int_0^H dz \int_0^{\sqrt{R^2 - y(R, z)^2}} dx + \\ &\quad \varepsilon^2 \left(\frac{n\pi}{H}\right)^2 \int_0^H dz \int_0^R dx \left[ \sin^2\left(\frac{n\pi z}{H}\right) \sinh^2\left(\frac{n\pi x}{H}\right) + \cos^2\left(\frac{n\pi z}{H}\right) \cosh^2\left(\frac{n\pi x}{H}\right) \right] \\ &\approx 2R \int_0^H dz \left[ 1 - \frac{\varepsilon^2}{2R^2} \sin^2\left(\frac{n\pi z}{H}\right) \cosh^2\left(\frac{n\pi R}{H}\right) \right] + \\ &\quad \varepsilon^2 \left(\frac{n\pi}{H}\right)^2 \left[ \int_0^H \sin^2\left(\frac{n\pi z}{H}\right) dz \int_0^R \sinh^2\left(\frac{n\pi x}{H}\right) dx + \right. \\ &\quad \left. \int_0^H \cos^2\left(\frac{n\pi z}{H}\right) dz \int_0^R \cosh^2\left(\frac{n\pi x}{H}\right) dx \right] \\ &\approx 2RH - \varepsilon^2 \frac{H}{2R} \cosh^2\left(\frac{n\pi R}{H}\right) + \varepsilon^2 \left(\frac{n\pi}{H}\right)^2 \left[ \frac{H^2}{4\pi n} \sinh\left(\frac{2n\pi R}{H}\right) \right] \\ &= 2RH + \frac{1}{2} \varepsilon^2 \cosh\left(\frac{n\pi R}{H}\right) \left[ n\pi \sinh\left(\frac{n\pi R}{H}\right) - \frac{H}{R} \cosh\left(\frac{n\pi R}{H}\right) \right]. \end{aligned} \quad (2)$$

The term multiplying  $\varepsilon^2$  shows the balance between the increase of surface area due to the perturbation and the decrease of surface area due to the curvature of the cylinder wall; it goes from positive to negative, indicating a reduction in area and therefore the initiation of the instability, when

$$\frac{n\pi R}{H} \tanh\left(\frac{n\pi R}{H}\right) = 1. \quad (3)$$

This equation has solution  $\alpha = H/R = 2.619n$ . The fundamental mode of instability, with  $n = 1$ , is the first to be triggered as the aspect ratio increases, giving  $\alpha = 2.619$ , shown as an asterisk on Figure 3 and within the error bars of the simulations.

## 5 Conclusions

We have demonstrated that any soap film or flexible membrane, such as can be found in foams and biological tissues, is susceptible to an instability that leads to its breakdown when stretched and/or twisted in a cylindrical tube. Simulations, experiments on soap films, and a simple theoretical analysis all confirm the critical value of the aspect ratio: with zero twist the critical aspect ratio of the film is  $\alpha = H/R \leq 2.62$ , and this threshold decreases with increasing twist. This implies that there is a fundamental limit to the size of an area-minimizing film or membrane that can exist in a cylinder. Thus, for example, a tube or capillary of diameter  $10\mu\text{m}$  cannot support a soap film or a planar membrane along its axis of greater than about  $16\mu\text{m}$  in length.

That the simulations are in broad agreement with the experiments suggests that the liquid present in the central Plateau border and in the meniscus around the films in the experiments has little effect on the triggering of the instability. Simulations of a three-fold film arrangement with a central Plateau border of finite size suggest that the presence of liquid has little effect on its stability. Another avenue for further research is the effect on this instability of the central Plateau border having a negative line tension Kern and Weaire (2003) or bending stiffness: do these only affect the dynamics of collapse or do they change the point of instability itself?

Our theoretical argument for the critical aspect ratio is straightforward to extend to an elliptical tube in the case of pure stretching, by changing the upper limit in the integral in eq. (1), but predicting the critical twist angles again presents a challenging problem for future work.

Finally, we note that if the region between the single film and the cylinder wall has a volume constraint, i.e. bubbles (or cells) are present, then this could be accommodated by considering the perturbation  $y = \varepsilon \sin(2n\pi z/H) \cosh(2n\pi z/H)$ , resulting in *twice* the critical aspect ratio,  $\alpha = H/R = 5.24$ , and therefore greater stability. Note that this argument is related to the well-known Rayleigh-Plateau instability of fluid jets, which can also be couched in terms of area minimization Isenberg (1992).

## Acknowledgements

We are grateful to the late Manuel Fortes for suggesting this problem. We thank D. Binding, F. Graner, A. Korobkin, G. Mishuris, A. Mughal, D. Weaire and S. Wilson for discussions and suggestions, EPSRC (EP/D071127/1) and the EPSRC-P&G strategic partnership (EP/F000049/1) for funding, and the anonymous referees for useful comments.

## References

- C. Isenberg (1992) *The Science of Soap Films and Soap Bubbles*. Dover, New York.
- S.J. Cox, D. Weaire, and M.F. Vaz (2002) The transition from two-dimensional to three-dimensional foam structures. *Eur. Phys. J. E*, **7**:311–315.
- D. Weaire, M.F. Vaz, P.I.C. Teixeira, and M.A. Fortes (2007) Instabilities in liquid foams. *Soft Matter*, **3**:47–57.
- J.A.F. Plateau (1873) *Statique Expérimentale et Théorique des Liquides Soumis aux Seules Forces Moléculaires* Gauthier-Villars, Paris.
- J.E. Taylor (1976) The structure of singularities in soap-bubble-like and soap-film-like minimal surfaces. *Ann. Math.*, **103**:489–539.
- D. Weaire and S. Hutzler (1999) *The Physics of Foams*. Clarendon Press, Oxford.
- I. Cantat, S. Cohen-Addad, F. Elias, F. Graner, R. Höhler, O. Pitois, F. Rouyer, and A. Saint-Jalmes (2010) *Les mousses - structure et dynamique*. Belin, Paris.
- K. Brakke (1992) The Surface Evolver. *Exp. Math.*, **1**:141–165.



- K. Brakke (1996) The Surface Evolver and the stability of liquid surfaces. *Phil. Trans. R. Soc. A*, **354**:2143–2157.
- D. Reinelt, P. Boltenhagen, and N. Rivier (2001) Deformed foam structure and transitions in a tube. *Eur. Phys. J. E*, **4**:299–304.
- N. Kern and D. Weaire (2003) Approaching the dry limit in foam. *Phil. Mag.*, **83**:2973–2987.