Generalized Error Exponents For Small Sample Universal Hypothesis Testing

Dayu Huang, Member, IEEE and Sean Meyn, Fellow, IEEE

Abstract

The small sample universal hypothesis testing problem is investigated in this paper, in which the number of samples n is smaller than the number of possible outcomes m. The goal of this work is to find an appropriate criterion to analyze statistical tests in this setting. A suitable model for analysis is the high-dimensional model in which both n and m increase to infinity, and n = o(m). A new performance criterion based on large deviations analysis is proposed and it generalizes the classical error exponent applicable for large sample problems (in which m = O(n)). This generalized error exponent criterion provides insights that are not available from asymptotic consistency or central limit theorem analysis. The following results are established for the uniform null distribution:

(i) The best achievable probability of error P_e decays as $P_e = \exp\{-(n^2/m)J(1+o(1))\}$ for some J > 0.

(ii) A class of tests based on separable statistics, including the coincidence-based test, attains the optimal generalized error exponents.

(iii) Pearson's chi-square test has a zero generalized error exponent and thus its probability of error is asymptotically larger than the optimal test.

Index Terms

Bahadur efficiency, Chernoff efficiency, error exponent, hypothesis testing, large alphabet, large deviations, separable statistic, small sample.

I. INTRODUCTION

The goal of this paper is to better understand hypothesis testing problems with large but finite observation alphabet. A motivating example is the following hypothesis testing problem on a *continuous* state space.

Consider a hypothesis testing problem in which an i.i.d. sequence $Y_1^n = \{Y_1, \ldots, Y_n\}$ is observed, with $Y_i \in [0, 1]$. There are two hypotheses: Under the null hypothesis H0, the probability measure induced by Y_i is denoted by P. Under the alternative hypothesis H1, it is only known that the probability measure Q induced by Y_i satisfies $Q \in Q$. All of these probability measures are assumed to be absolutely continuous with respect to the Lebesgue measure on [0, 1], and each Q is absolutely continuous with respect to P. The goal is to design a test $\phi : [0, 1]^n \to \{0, 1\}$ with small probabilities of false alarm and missed detection:

$$P_F := \mathsf{P}_P\{\phi_n(\boldsymbol{Y}_1^n) = 1\}, P_M := \sup_{Q \in \mathcal{Q}} \mathsf{P}_Q\{\phi_n(\boldsymbol{Y}_1^n) = 0\}.$$

We consider a universal hypothesis testing problem, also called goodness of fit, in which the set Q takes the following form,

$$\mathcal{Q} = \{Q : d(Q, P) \ge \varepsilon\}$$

where d is a distance function that could change with n, and $\varepsilon > 0$. As discussed in [3], if the distance function is the total variation distance or any distance function dominating the total variation distance, then there is no test that is asymptotically consistent: i.e. $P_F \to 0$ and $P_M \to 0$ as $n \to \infty$. On the other hand, there is a consistent test if the distance function is the total variation distance defined on a *finite partition* of [0, 1]: Let

$$\mathbf{A} = \{\mathcal{A}_1, \dots, \mathcal{A}_m\} \tag{1}$$

Dayu Huang conducted this research while a PhD candidate with the Department of Electrical and Computer Engineering and the Coordinated Science Laboratory, University of Illinois at Urbana-Champaign, Urbana, IL. Email: dayuhuang@gmail.com.

Sean Meyn is with the Department of Electrical and Computer Engineering, University of Florida, Gainesville, FL 32611. Email: meyn@ece.ufl.edu.

Portions of the results presented here were published in abridged form in [1] and [2].

be a partition of [0, 1]. The total variation distance defined on this partition is given by

$$d_{\mathbf{A}}(Q, P) = \sup_{\mathcal{A} \subset \mathbf{A}} \{ |Q(A) - P(A)| \}.$$
⁽²⁾

As the number of observations n increases, it is desirable for a test to not only have a decreasing probability of error, but also be effective against an increasingly larger alternative set Q. Therefore, we consider a sequence of distance functions defined with increasingly finer partitions. We restrict ourselves to partitions of which the cells have equal probabilities under P:

$$P(A_j) = 1/m \text{ for } 1 \le j \le m.$$
(3)

One reason to consider uniform cells, as argued in [4], is that the total-variation distance based on this partition gives the best possible distinguishability with respect to the Kolmogorov-Smirnov distance: Consider the maximum Kolmogorov-Smirnov distance between the null distribution and any alternative distribution that has zero partitionbased total variation distance to the null distribution. Then among any partitions with the same number of cells, the maximum Kolmogorov-Smirnov distance is minimized by the partition with uniform cells. In other words, this partition minimizes $\sup_{Q:d_A(Q,P)=0} d_{KS}(Q,P)$ where d_{KS} is the Kolmogorov-Smirnov distance.

The dependence between n and m plays a significant role on test analysis and synthesis: the *small sample* case in which $n/m \to 0$ has a different nature than the *large sample* case in which $n/m \to \infty$. In the large sample case, the number of samples per cell increases to infinity, and thus eventually the underlying probability that Y_i falls in each cell of **A** can be estimated. This does not hold for the small sample case in which m increases faster than n. The goal of this paper is to find an appropriate analysis criterion for the small sample problem.

A. Related work

This brief literature review focuses on modes of analysis in prior work, and the asymptotic settings considered. Many of the papers cited address models more general than (3).

Examples of tests that can be applied to the problem considered in this paper include Pearson's chi-square test, Generalized Likelihood Ratio Test (GLRT) and the coincidence-based test proposed in [5]. The procedure to apply these tests is described in Section II-A.

Existing results differ in the asymptotic setting considered, which can be roughly classified into three cases: 1) m is fixed; 2) m is increasing and m = O(n); 3) n = o(m) and $m = o(n^2)$. There is no need to consider the case $n = O(\sqrt{m})$ because the converse result (lower-bounds on probability of error) established in [5] indicates that no asymptotically consistent test exists if $n = O(\sqrt{m})$.

There are three predominant types of analysis:

- Asymptotic consistency / sample complexity analysis: This type of analysis characterizes how fast m can increase with n, while still ensuring that lim sup_{n→∞} P_F < δ, lim sup_{n→∞} P_M < δ for any small δ ≥ 0. Finer results on P_F and P_M are obtained in Central Limit Theorem (CLT) and large deviations analysis.
- 2) CLT analysis: CLTs are applied to obtain asymptotic approximations of the distributions of the test statistic under both hypotheses. It is usually assumed that $\varepsilon \to 0$ as a function of n, i.e., the set of alternative distributions becomes closer to the null distribution as n increases. This ensures that the decision boundary of the test is close to both the null distribution and the alternative distributions, so that the probabilities of false alarm and missed detection can be analyzed using CLTs. Under this choice of ε , P_F and P_M usually converge to nonzero values. The results characterize how the limits of P_F and P_M differ for different tests.
- 3) Large deviations analysis: The normalized limits (or asymptotic expansions) of $\log(P_F(\phi))$ and $\log(P_M(\phi))$ are studied. The distance $\varepsilon > 0$ is held to be a constant. The proper normalization of $\log(P_F(\phi))$ and $\log(P_M(\phi))$ must first be identified, and then the normalized limits are calculated.

The outcomes of CLT and large deviations analysis discussed above are asymptotic limits of probability of error given a specified increasing sequence of number of samples. The performance of two tests can also be compared using the number of samples required to achieve certain probability of error for a pair of null distribution and alternative distribution. Different requirement on the asymptotic behavior of P_F and P_M or varying the alternative distribution leads to different measures of efficiency proposed in Pitman [6], Chernoff [7], Hodges and Lehmann [8], and Bahadur [9]. Methods for calculating the Pitman efficiency using CLT analysis and calculating Chernoff, Bahadur, Hodges and Lehmann efficiency using large deviations analysis are summarized in [10, 11]. For the large

sample case where m = O(n), the connection between the error exponent and Bahadur efficiency is studied in [12, 13]. For the small sample case n = o(m), the generalized error exponent proposed has a similar connection, which is discussed in Section VII-A.

Consider the case where m is fixed.

- a) Pearson's chi-square and GLRT statistics are asymptotically distributed as a chi-square distribution whose degree of freedom is m 1. These results and their extensions can be found in [14, 15, 16, 17, 18, 19].
- b) The performance of Pearson's chi-square test and GLRT is analyzed in [20] using the large deviations analysis. The following *error exponent* criterion is used to evaluate a test ϕ :

$$I_F(\phi) := -\limsup_{n \to \infty} \frac{1}{n} \log(P_F(\phi_n)),$$

$$I_M(\phi) := -\limsup_{n \to \infty} \frac{1}{n} \log(P_M(\phi_n)).$$
(4)

The GLRT is shown to have *optimal* error exponents while Pearson's chi-square test does not. Our use of the term error exponent follows [21].

Next consider the case m = O(n).

- a) Pearson's chi-square test and GLRT are both asymptotically consistent (For example, see [22]).
- b) Pearson's chi-square statistic and the GLRT statistic both have asymptotically normal distributions. These results and their extensions can be found in [23, 24, 25, 26, 27, 28, 29].
- c) A lower-bound on the best achievable probability of error in CLT analysis is given in [22]: Under the condition $0 < \liminf_{n \to \infty} \frac{\varepsilon}{\sqrt{m}} \le \limsup_{n \to \infty} \frac{\varepsilon}{\sqrt{m}} < \infty$, Pearson's chi-square test is asymptotically optimal. That is, for any test whose limit of P_F is no larger than that of Pearson's chi-square test, the limit of its P_M is asymptotically no smaller than that of Pearson's chi-square test. This result applies to the range of m satisfying $m = o(n^2)$.
- d) An achievability result (a lower-bound on the error exponent) and a complementing converse result (an upperbound on the error exponent) in the large deviations analysis have been obtained in [3]: There exists a test for which P_F and P_M both decay *exponentially* fast with respect to n, i.e., I_F and I_M defined in (4) are both nonzero, if and only if m = O(n). Other large deviations and *moderate deviations* analyses of GLRT and Pearson's chi-square test can be found in [12, 30, 31, 32, 33, 34]

Finally consider the small sample case where n = o(m) and $m = o(n^2)$.

- a) Pearson's chi-square test is known to be asymptotically consistent [22]. Two others tests shown to be asymptotically consistent are the test based on counting pairwise-collisions [35] and the coincidence-based test [5]. An approach to extend tests designed for uniform cells (3) to non-uniform cells has been proposed in [36].
- b) Results on the asymptotic distribution of Pearson's chi-square statistic and the GLRT statistic have been obtained in [37, 38].

To the best of our knowledge, the proper normalization for the large deviations analysis has not been identified before in the small sample case.¹ We note that the classical error exponent is not suitable.

B. Our contributions

In this paper, we consider the specific problem where the partition is chosen as (3) so that the induced null distribution over the cells is uniform. As discussed before, this choice of partition minimizes the radius of the pre-image of the induced null distribution, measured by the Kolmogorov-Smirnov distance.

The new large deviations framework proposed here is motivated by and analogous to the classical error exponent (4) in the large sample case. While the classical error exponent is defined with the normalization n, our main results imply that for the small sample problem, the following generalized error exponent is best for asymptotic analysis, defined with respect to the normalization $r(m, n) = n^2/m$:

$$J_F(\phi) := -\limsup_{n \to \infty} \frac{1}{r(m,n)} \log(P_F(\phi_n)),$$

$$J_M(\phi) := -\limsup_{n \to \infty} \frac{1}{r(m,n)} \log(P_M(\phi_n)).$$
(5)

¹Combining the upper-bounds on probability of error given in [5, 36] with the Chernoff inequality gives a loose upper-bound on the asymptotic probability error and does not yield the proper normalization.

4

The generalized error exponents give the following approximation to the probabilities of false alarm and missed detection:

$$P_F \simeq e^{-r(n,m)J_F}, \quad P_M \simeq e^{-r(n,m)J_m}.$$
 (6)

The generalized error exponent provides new insights that are not available from asymptotic consistency, or CLT analysis. The following results are established:

- 1) The minimum probability of error $P_e = \max\{P_F, P_M\}$, decays as $-\log(P_e) = r(n, m)J(1 + o(1))$, where $r(n, m) = n^2/m$ and J is the generalized error exponent for the probability of error. This is applicable not only for the case where the set of alternative distributions is defined by the total variation distance in (2), but also for a broad collection of distance / divergence functions.
- 2) A class of tests based on *separable statistics*, including the coincidence-based test ϕ^* , is shown to achieve the *optimal* pair of generalized error exponents J_F and J_M :

$$J_M(\phi^*) = \max\{J_M(\phi) : J_F(\phi) \ge J_F(\phi^*)\}.$$

The exact formulae for these generalized error exponents are obtained.

3) The performance of Pearson's chi-square test is worse than the coincidence-based test under the generalized error exponent criterion.

C. Overview of the approach

In the large deviations analysis of the large sample problem, a main tool is the concentration of empirical distribution around the underlying distribution, e.g. Sanov's theorem and the method of types. For the small sample problem, the analysis in this paper is based on the concentration of *profile* [39], defined as the number of symbols that appear l times for any fixed l. We focus on small l: l = 0, l = 1 and l = 2. The large deviations of the profile for these values of l are obtained from asymptotic approximations to the log-moment generating function using the Poissonization technique following the literature of separable statistics. This leads directly to the performance characterization of the coincidence-based test.

The converse results in this paper are proved using bounds on likelihood ratio between null and alternative distributions on the decision region, a technique also used in [3, 5]. To obtain tight bounds, we use a technique similar to the expurgating method in [40]. The distributions used in proving the bounds are constructed using the mixing of indistinguishable distributions method (See e.g. [5, 41]).

D. Organization of the paper

The remainder of the paper is organized as follows: The universal hypothesis testing problems and tests are presented in Section II. The main achievability and converse results on generalized error exponents are described in Section III. Extensions of the coincidence-based test are given in Section IV. Performance characterization of Pearson's chi-square test is given in Section V. In Section VI, it is shown that the generalized error exponent criterion is also applicable when the set of alternative distributions is defined using many other distance functions. Connections to asymptotic relative efficiency and extensions to more general universal hypothesis testing problem are discussed in Section VII. The paper is concluded in Section VIII.

II. MODELS AND PRELIMINARIES

Here we introduce a more general model based on a sequence of universal hypothesis testing problems, each with a finite number of outcomes (a finite alphabet). Consider an i.i.d. sequence of observations $Z_1^n := \{Z_1, \ldots, Z_n\}$ where $Z_i \in [m] := \{1, 2, \ldots, m\}$. Let \mathcal{P}_m denote the collection of probability mass functions (p.m.f.s) on [m]. We have two hypotheses: Under the null hypothesis H0, the p.m.f of Z_i is given by p, the uniform distribution on [m]:

$$p_j = 1/m \text{ for } j \in [m]. \tag{7}$$

Under the alternative hypothesis H1, the p.m.f. of Z_i belongs to a set Q_n given by

$$\mathcal{Q}_n := \{ q \in \mathcal{P}_m : d(q, p) \ge \varepsilon \}$$
(8)

where d is taken to be the total variation distance d_{TV} defined for any pair of p.m.f.s on [m]:

$$d_{TV}(q,p) = \sup_{B \subseteq [m]} \{ |q(B) - p(B)| \}.$$

A test $\phi = \{\phi_n\}_{n \ge 1}$ is given by a sequence of binary-valued functions $\phi_n : [m]^n \to \{0, 1\}$. The test decides in favor of H0 if $\phi_n(\mathbb{Z}_1^n) = 0$. The test is required to be powerful against the set \mathcal{Q}_n of alternative p.m.f.s, and thus its performance is evaluated using the probabilities of false alarm $P_F(\phi_n)$ and worst-case probability of missed detection $P_M(\phi_n)$:

$$P_{F}(\phi_{n}) := \mathsf{P}_{p}\{\phi_{n}(\boldsymbol{Z}_{1}^{n}) = 1\},\$$

$$P_{M,q}(\phi_{n}) := \mathsf{P}_{q}\{\phi_{n}(\boldsymbol{Z}_{1}^{n}) = 0\},\$$

$$P_{M}(\phi_{n}) := \sup_{q \in \mathcal{Q}_{n}} \mathsf{P}_{q}\{\phi_{n}(\boldsymbol{Z}_{1}^{n}) = 0\}.$$

An important class of tests is based on separable statistics [37]: This is a test statistic of the form

$$S_n = \sum_{j=1}^m f_j(n\Gamma_j^n),\tag{9}$$

where

$$\Gamma_{j}^{n} := \frac{1}{n} \sum_{i=1}^{n} \mathbb{I}\{Z_{i} = j\}$$
(10)

is the empirical distribution, and f_j is any function that does not depend on $n\Gamma^n$ except via its argument. General theorems on asymptotic distributions and asymptotic moments of separable statistics are available in [37]. Large deviations analysis for the case m = O(n) is given in [32, 33]. We are not aware of previous general large deviations results for the small sample case where n = o(m).

In this paper, we focus on two tests based on separable statistics: Pearson's chi-square test [42] and the coincidence-based test introduced in [5].

After normalization, the test statistic of Pearson's chi-square test is given by

$$S_n^{\mathsf{P}} = \frac{n}{m} \sum_{j=1}^m \frac{(n\Gamma_j^n - np_j)^2}{np_j}.$$
 (11)

The test is given by $\phi_n^{\mathsf{P}}(\mathbf{Z}_1^n) = \mathbb{I}\{S_n^{\mathsf{P}} \ge \tau_n\}$. When the null distribution p is uniform, the test statistic is the ℓ_2 norm: $S_n^{\mathsf{P}} = \ell_2^2(n\Gamma^n, np)$.

The test statistic of the coincidence-based test is given by,

$$S_n^* = -\sum_{j=1}^m \mathbb{I}\{n\Gamma_j^n = 1\}.$$
 (12)

This test statistic S_n^* counts the number of symbols in [m] that appear in the sequence exactly *once*. The coincidencebased test is given by $\phi_n^*(\mathbf{Z}_1) = \mathbb{I}\{S_n^* \ge \mathsf{E}_p[S_n^*] + \tau_n\}$. The coincidence-based test is applicable only when the null distribution is uniform.

An important difference between S_n^* and S_n^P is that f_j is bounded in S_n^* , while this is not true in S_n^P . In Section V, we show that this difference has a significant impact on their performance.

A. Applications to hypothesis testing problems on a continuous state space

Tests designed for finite-valued observations can be applied to solve a hypothesis testing problem with continuousvalued observations by first partitioning the observation space. Consider the hypothesis testing problem given in Section I where the i.i.d. sequence of observations Y_1^n satisfies $Y_i \in \mathbf{Y} := [0, 1]$. To apply a test designed for the finite-valued observations, we start with a partition \mathbf{A} as given in (1). The observation Y_i is mapped to a finite-valued observation via $\mathcal{T} : \mathbf{Y} \to [m]$: $\mathcal{T}(Y_i) = j$ if $Y_i \in A_j$. Assume that the partition is chosen so that the marginal of Z_i is uniform under the null hypothesis: $P(A_j) = \frac{1}{m}$. For a test ϕ designed for a discrete uniform null distribution, the corresponding test $\phi({\mathcal{T}(Y_1), \ldots, \mathcal{T}(Y_n)})$ can be applied to the problem with continuous-valued observations.

6

This partition-based approach gives tests that are optimal for the model introduced in Section I. Suppose that the set of alternative distributions is defined as

$$\mathcal{Q} = \{Q : d_{\mathbf{A}}(Q, P) \ge \varepsilon\}$$

where $d_{\mathbf{A}}$ is defined in (2). Then in terms of the probability of false alarm and worst-case probability of missed detection, without loss of optimality we can restrict our attention to tests whose test statistics take constant value on each cell A_i of the partition. This is exactly the collection of partition-based tests we have described.

In the hypothesis testing problem given in Section I, it is assumed that the alternative distribution Q is absolutely continuous with respect to P. The partition-based tests are still applicable when the assumption Q is absolutely continuous with respect to P does not hold, provided that the tests for finite-valued observations are designed for a more general model where we allow p not to have full support: Instead of (7), let the null distribution p be

$$p_j = 1/k$$
 for $1 \le j \le k, p_j = 0$ for $k < j \le m$.

The generalized error exponent analysis still applies except the normalization should be n^2/k instead of n^2/m .

III. GENERALIZED ERROR EXPONENTS

In this section, we describe the main results for the small sample universal hypothesis testing problem. The following assumption is imposed throughout:

Assumption 1. n = o(m) and $m = o(n^2)$.

To show that the proper normalization to be used in the definition of generalized error exponent is n^2/m , we need to establish:

- 1) There is a test for which both generalized error exponents are non-zero. Therefore for any smaller normalization, the generalized error exponent is infinite for the best possible tests.
- 2) For any test, at least one of the generalized error exponents is finite. Therefore for any larger normalization the generalized error exponent would be trivially zero for any test.

These are established in Theorem 1 and Theorem 2. Moreover, these two theorems give precise characterization of the achievable region of (J_F, J_M) . This is depicted in Fig. 1. The boundary of the achievable region is given by the following formulae: For $\tau \in [0, \bar{\kappa}(\varepsilon) - 1]$,

$$J_F^*(\tau) := \sup_{\theta \ge 0} \{ \theta \tau - \frac{1}{2} \left(e^{2\theta} - (1+2\theta) \right) \},$$

$$J_M^*(\tau) := \sup_{\theta \ge 0} \{ \theta(\bar{\kappa}(\varepsilon) - 1 - \tau) - \frac{1}{2} \left(e^{-2\theta} - (1-2\theta) \right) \bar{\kappa}(\varepsilon) \},$$
(13)

where $\bar{\kappa} : \mathbb{R}_+ \to \mathbb{R}_+$ is the C^1 function,

$$\bar{\kappa}(\varepsilon) = \begin{cases} 1 + 4\varepsilon^2, & \varepsilon < 0.5, \\ 1 + \varepsilon/(1 - \varepsilon), & \varepsilon \ge 0.5. \end{cases}$$
(14)

Theorem 1 (Achievability). The coincidence-based test ϕ^* achieves the generalized error exponents given in (13), *i.e.*, for any $\tau \in [0, \bar{\kappa}(\varepsilon) - 1]$, if the sequence of thresholds $\{\tau_n\}$ is chosen so that,

$$\tau = \lim_{n \to \infty} m \tau_n / n^2, \tag{15}$$

then the coincidence-based test has the generalized error exponents:

$$J_F(\phi^*) = J_F^*(\tau), \quad J_M(\phi^*) = J_M^*(\tau).$$
(16)

Theorem 2 (Converse). Consider any $\tau \in [0, \kappa(\varepsilon) - 1]$. For any test ϕ satisfying

$$J_F(\phi) \ge J_F^*(\tau)$$

the following upper-bound on the generalized error exponent of missed detection holds:

$$J_M(\phi) \le J_M^*(\tau).$$

Compare the results in Theorem 1 and Theorem 2 with the asymptotic consistency result in [5], where it is shown that $n = \sqrt{m}$ is the critical point that separates the cases whether a consistent test exists. The achievability result in the asymptotic consistency an alysis, which states that there is a consistent test whenever $n = \sqrt{m}$, follows directly from Theorem 1. The converse result in asymptotic consistency also follows from an intermediate result in the proof of Theorem 2. The fact that $n = \sqrt{m}$ is the critical point is connected to the birthday problem: The number of people needed to have a coincident birthday is approximately $\sqrt{365}$. Similarly, the number of samples needed to have repeated observations is $n = \sqrt{m}$. Without a repeated observation, it is impossible to distinguish between the null and alternative distribution. A refined large-deviation analysis of the coincidence is used in this paper to prove Theorem 1 and Theorem 2.

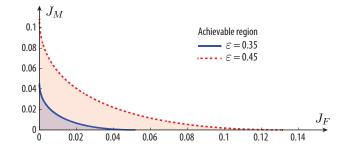


Fig. 1. Achivable region when $\varepsilon = 0.35$ and $\varepsilon = 0.45$ given by the lower-bound in Theorem 1 and upper-bound in Theorem 2. The lower and upper bound meet over the entire region.

We now compare the approximation in (6) given by the generalized error exponent analysis to the actual empirical performance of the coincidence-based test ϕ^* . The results are shown in Fig. 2 for $\varepsilon = 0.35$ and Fig. 3 for $\varepsilon = 0.45$. We choose the threshold τ based on (16) so that J_F and J_M are the same. The generalized error exponents are estimates of the *slope* of $\log(P_F)$ and $\log(P_M)$ with respect to r(n, m). It can be observed that the slope from the theoretical approximation by generalized error exponents approximately matches the slope of the simulated value. The remaining difference between the theoretical and the empirical slope in Fig. 3 is mainly due to two reasons: First, the threshold chosen is based on the first order approximation. It can be observed from the figure that the slope for P_M is slightly smaller than the predicted slope while the one for P_F is larger. A slightly larger threshold might yield a slope that is closer to the predicted. Second, the generalized error exponent is only the first term in the asymptotic expansion of $\log(P_F)$ and $\log(P_M)$. Higher order terms might capture the remaining difference.

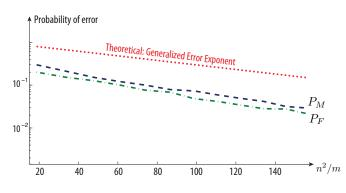


Fig. 2. Performance of ϕ^* with $\varepsilon = 0.35$.

A. Rate function and worst-case distributions

In the analysis of a rate function for these hypothesis testing problems, we consider the following restricted set of alternative distributions,

$$\mathcal{P}_m^b = \{ q \in \mathcal{P}_m : \max_j q_j \le \gamma/m \},\tag{17}$$

where γ is a constant satisfying $\gamma \ge \max\{2/(1-\varepsilon), 4\varepsilon\}$. This restricted set of distributions has bounded likelihood ratios with respect to the uniform distribution p. This bound simplifies treatment of the coincidence-based test ϕ^* .

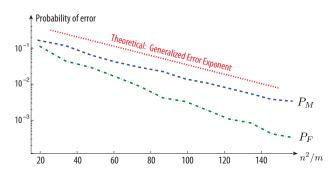


Fig. 3. Performance of ϕ^* with $\varepsilon = 0.45$.

In analogy with standard terminology from large deviations theory, the following limit will be called the *rate* function associated with the test ϕ^* , a threshold τ , and a sequence of distributions $\boldsymbol{q} = \{q^{(1)}, q^{(2)}, q^{(3)}, \ldots\}$ with $q^{(n)} \in \mathcal{P}_m^b$:

$$J_{\boldsymbol{q}}(\phi^*,\tau) = -\limsup_{n \to \infty} \frac{m}{n^2} \log(\mathsf{P}_{q^{(n)}}\{S_n^* \leq \mathsf{E}_p[S_n^*] + \frac{n^2}{m}\tau\}).$$

We show that J is a function of the following quantity:

$$\kappa(\boldsymbol{q}) := \liminf_{n} \sum_{j} \frac{(q_{j}^{(n)})^{2}}{p_{j}}.$$
(18)

The proof of Theorem 3 is given in Appendix B.

Theorem 3. The rate function for the coincidence-based test is the supremum,

$$J_{\boldsymbol{q}}(\phi^*, \tau) = \sup_{\theta \ge 0} \{\theta(-1 - \tau) - \frac{1}{2}(e^{-2\theta} - 1)\kappa(\boldsymbol{q})\}.$$
(19)

The rate function can be applied to identify the sequence of worst-case alternative distributions, for which the probability of missed detection is asymptotically the largest. Note that $J_q(\phi^*, \tau)$ is monotonically increasing in $\kappa(q)$. Therefore, the smaller the quantity $\kappa(q)$, the larger the probability of missed detection associated with q. The sequence of distributions achieving the minimum $\kappa(q)$ is given in the following lemma:

Lemma 1. When p is the uniform distribution, we have

$$\inf_{q \in \mathcal{Q}_n} \left(\sum_{j=1}^m \frac{q_j^2}{p_j} \right) = (1 + \bar{\kappa}(\varepsilon))(1 + o(1)).$$

$$(20)$$

The infimum is achieved by the following bi-uniform distribution:

1. When $\varepsilon < 0.5$,

$$q_j^* = \begin{cases} 1/m + \varepsilon/\lfloor m/2 \rfloor, & j \le \lfloor m/2 \rfloor, \\ 1/m - \varepsilon/\lceil m/2 \rceil, & j > \lfloor m/2 \rfloor. \end{cases}$$
(21)

2. When $\varepsilon \geq 0.5$,

$$q_j^* = \begin{cases} 1/\lfloor m(1-\varepsilon) \rfloor, & j \leq \lfloor m(1-\varepsilon) \rfloor, \\ 0, & j > \lfloor m(1-\varepsilon) \rfloor. \end{cases}$$
(22)

Thus, the worst case distributions are identified as *bi-uniform* distributions whose p.m.f.s take only two possible values.

Proof of Lemma 1: The main task is to show that any optimizer q^* is a bi-uniform distribution. The formulae (21) and (22) follow from solving the optimization in (20) restricted to bi-uniform distributions.

Let $\mathcal{J}_+ = \{j : q_j^* \ge p_j\}$, $\mathcal{J}_- = \{j : q_j^* < p_j\}$. The following quadratic programming problem has a unique optimal solution $x^* = q^*$:

$$\begin{array}{ll} \min & \sum_{j \in \mathcal{J}_+} x_j^2, \\ \text{s.t.} & \sum_{j \in \mathcal{J}_+} x_j = \sum_{j \in \mathcal{J}_+} q_j^*, \\ & x_j = q_j^* \text{ for } j \in \mathcal{J}_-, \\ & x_j \ge p_j \text{ for } j \in \mathcal{J}_+. \end{array}$$

B. Sketch of the proofs for Theorem 1 and Theorem 2

The large deviations characterization of the probability of false alarm P_F for the coincidence-based test follows from the following asymptotic approximation of the logarithmic moment generating function of its test statistic:

$$\log\left(\mathsf{E}_{p}[\exp\{\theta(n-S_{n}^{*})\}]\right) = \frac{1}{2}\frac{n^{2}}{m}\left(m\sum_{j=1}^{m}p_{j}^{2}\right)(e^{-2\theta}-1) + O(\frac{n^{3}}{m^{2}}) + O(1).$$

A characterization of P_M is obtained in similar way except we need to work with the set of alternative distributions. We show that the probability of missed detection is dominated by that associated with the worst-case distributions given in Lemma 1. The details are given in Appendix B.

The main idea to prove the converse result is the following: A sequence of events $\{B_{n,\tau,\delta}\}$ is constructed so that (i) the probability of these events can be lower-bounded based on the condition on P_F ; (ii) the probability of missed detection conditioned on these events is lower-bounded. The key to the proof is the following inequality:

$$P_{M}(\phi_{n}) \geq \sup_{q \in \mathcal{Q}_{n}} \mathsf{P}_{q}(\{\phi_{n} = 0\} \cap B_{n,\tau,\delta})$$
$$\geq \sup_{q \in \mathcal{Q}_{n}} \frac{q^{n}}{p^{n}}(\{\phi_{n} = 0\} \cap B_{n,\tau,\delta})\mathsf{P}_{p}(\{\phi_{n} = 0\} \cap B_{n,\tau,\delta}).$$

A lower-bound on the second term $\mathsf{P}_p(\{\phi_n = 0\} \cap B_{n,\tau,\delta})$ follows from the construction of the events and the assumption on the probability of false alarm.

To lower-bound the first term $\sup_{q \in Q_n} \frac{q^n}{p^n} \{\phi_n = 0\} \cap B_{n,\tau,\delta}\}$, we construct a collection of distributions over which the largest likelihood ratio is always lower-bounded on the event $B_{n,\tau,\delta}$. We use the mixing of indistinguishable distributions method previously used in proving hardness results for composite and hypothesis testing problems [5, 3, 41]. First, construct a collection of distributions so that for each distribution q, the likelihood ratio q/p has a simple expression. Second, show that for any observations $z_1^n := \{z_1, \ldots, z_n\}$ in the event B_n , the *average* of $P_q\{Z_1^n = z_1^n\}/P_q\{Z_1^n = z_1^n\}$ over the collection of distributions can be lower-bounded, which in turn lower-bounds the *worst* case. These distributions are obtained by taking the worst-case distribution q^* given in (21) and permuting the symbols in [m]. Let U_m denote the collection of all subsets of [m] whose cardinality is $\lfloor m/2 \rfloor$. For each set $\mathcal{U} \in U_m$, define the distribution $q_\mathcal{U}$ as

$$q_{\mathcal{U},j} = \begin{cases} 1/m + \varepsilon/\lfloor m/2 \rfloor, & j \in \mathcal{U}; \\ 1/m - \varepsilon/\lceil m/2 \rceil, & j \in [m] \setminus \mathcal{U}. \end{cases}$$
(23)

Then a lower-bound is obtained using

$$\sup_{\mathcal{U}\in U_m} \frac{q_{\mathcal{U}}^n}{p^n} (\{\phi_n=0\}\cap B_{n,\tau,\delta}) \geq \frac{1}{|\mathcal{U}|} \sum_{\mathcal{U}\in U_m} \frac{q_{\mathcal{U}}^n}{p^n} (\{\phi_n=0\}\cap B_{n,\tau,\delta}).$$

The details are given in Appendix D.

This technique of using uniform lower-bounds on likelihood ratio (LR) to prove lower-bounds of probability of missed detection has been applied in [5, 3]: In this prior work, a uniform bound on LR is obtained *over all possible* z_1^n . To prove the tight hardness result as in Theorem 2, we expurgate the set of observations and only require the bound on LR to hold uniformly for the sequences in the event B_n instead of all sequences. This gives us the freedom to optimize B_n to obtain the tightest bound.

IV. EXTENSIONS OF THE COINCIDENCE-BASED TEST

This section collects together extensions of Section III in terms of tests and models. We first propose a collection of tests that extend the coincidence-based test, and provide the freedom for fine-tuning the performance for finite samples. We then propose an extension of the coincidence-based test for non-uniform p.

A. Extensions considering symbols appearing more than once

The coincidence-based test uses only the number of symbols that appear in the sequence exactly once. We now add terms to the test statistic that also depend on the number of symbols appearing more than once to create a broader collection of tests. Conditions will be established under which these tests have optimal generalized error exponents. Consider the class of test statistics of the following form: For some $\overline{l} \ge 2$ and $v \in \mathbb{R}^{l}$,

$$S_n^{*+} = S_n^* + \sum_{l=2}^l v_l \mathbb{I}\{n\Gamma_j^n = l\}.$$
(24)

The test is given by

$$\phi^{*+}(\mathbf{Z}_1) = \mathbb{I}\{S_n^{*+} - \mathsf{E}_p[S_n^{*+}] \ge \tau_n\}$$

Theorem 4. If $\bar{l} < \infty$, $v_2 = 0$, and $v_l \ge 0$ for all $3 \le l \le \bar{l}$, then the test ϕ^{*+} achieves the optimal generalized error exponents given in (13).

Its proof is given in Appendix C.

The additional terms for $l \ge 3$ in the separable statistic give us ways to fine-tune the test for a better finite-sample performance. One interesting question is to obtain finer asymptotic approximations of $\log(P_F)$ and $\log(P_M)$ that provide guidance on how to select the weights $\{v_l\}$.

B. Extensions to non-uniform p

The coincidence-based test can be extended to the case where p is not necessarily uniform but the likelihood ratio between p and the uniform distribution remains bounded.

Assumption 2. There exists a constant $\eta > 0$ such that $\max_j mp_j \leq \eta$ holds for all n.

The following separable statistic is considered,

$$S_n^{\mathsf{W}} = \sum_{j=1}^m f_j(n\Gamma_j^n)$$

with

$$f_{j}(n\Gamma_{j}^{n}) = \begin{cases} \frac{1}{2}n^{2}p_{j}^{2}, & n\Gamma_{j}^{n} = 0, \\ -np_{j}, & n\Gamma_{j}^{n} = 1, \\ 1, & n\Gamma_{j}^{n} = 2, \\ 0, & \text{others.} \end{cases}$$
(25)

The weighted coincidence-based test is $\phi_n^{\mathsf{W}} = \mathbb{I}\{S_n^{\mathsf{W}} \ge \tau_n\}$. The choice of coefficients given in (25) ensures $\mathsf{E}_{\nu}[S_n^{\mathsf{W}}]$ approximates the ℓ_2 -distance between ν and p: **Lemma 2.** For $\nu \in \mathcal{P}_m^b$, the expectation of S_n^W is given by:

$$\mathsf{E}_{\nu}[S_n^{\mathsf{W}}] = \frac{1}{2} \frac{n^2}{m} [m \sum_{j=1}^m (\nu_j - p_j)^2] + O(\frac{n^3}{m^2}).$$

The proposed test has nonzero generalized error exponents:

Theorem 5. Suppose Assumption 1 and Assumption 2 hold. For $\tau \in (0, 2\varepsilon^2)$ where τ is defined in (15), the test ϕ^{W} has nonzero generalized error exponents:

$$J_F(\phi^{\mathsf{W}}) > 0, \quad J_M(\phi^{\mathsf{W}}) > 0$$

Its proof is given in Appendix C.

V. PEARSON'S CHI-SOUARE TEST

In this section, we investigate the performance of Pearson's chi-square test given in (11). We find that this test has a zero generalized error exponent, and therefore its probability of error is asymptotically larger than that of the coincidence-based test.

Pearson's chi-square test is asymptotically consistent in the small sample case:

Proposition 1 (Asymptotic consistency). Under Assumption 1, there exists a sequence of thresholds $\{\tau_n\}$, with which the Pearson's chi-square test is asymptotically consistent:

$$\lim_{n \to \infty} P_F(\phi_n^{\mathsf{P}}) = 0, \quad \lim_{n \to \infty} P_M(\phi_n^{\mathsf{P}}) = 0.$$

We give a proof that highlights the relationship between Pearson's chi-square test and the coincidence-based test.

Proof of Proposition 1: Let $\tau_n = n + \frac{1}{2}\frac{\hat{n}^2}{m}(\bar{\kappa}(\varepsilon) - 1)$. Applying approximations of moments of separable statistic given in Lemma 6 and Lemma 8, we obtain

$$E_p[S_n^{\mathbf{P}}] = n + O(\frac{n^3}{m^2}),$$

$$Var_p[S_n^{\mathbf{P}}] = 2\frac{n^2}{m} (m \sum_{j=1}^m p_j^2)(1 + o(1)).$$
(26)

Applying Chebyshev's inequality gives $\lim_{n\to\infty} P_F(\phi_n^{\mathsf{P}}) = 0$. We bound $P_M(\phi_n^{\mathsf{P}})$ by coupling Pearson's chi-square statistic S_n^{P} with the coincidence-based test statistic S_n^* :

$$S_n^{\mathsf{P}} = \sum_{j=1}^m (n\Gamma_j^n - np_j)^2 = \sum_{j=1}^m (n\Gamma_j^n)^2 - \frac{n^2}{m}$$

$$\ge 2\sum_{j=1}^n \mathbb{I}\{n\Gamma_j^n \ge 2\}n\Gamma_j^n + \sum_{j=1}^m \mathbb{I}\{n\Gamma_j^n = 1\} - \frac{n^2}{m}$$

$$= 2n + S_n^* - \frac{n^2}{m},$$

where the inequality follows from $(n\Gamma_i^n)^2 \ge 2(n\Gamma_i^n)$ when $n\Gamma_i^n > 1$. Consequently,

$$\{S_n^{\mathsf{P}} \le \tau_n\} \subseteq \{S_n^* \le \tau_n - 2n + \frac{n^2}{m}\}.$$
(27)

The asymptotic approximation on the expectation of S_n^* obtained from Lemma 6 gives

$$\tau_n - 2n + \frac{n^2}{m} = \mathsf{E}_p[S_n^*] + \frac{1}{2}\frac{n^2}{m}(\bar{\kappa}(\varepsilon) - 1) + O(\frac{n^3}{m^2}).$$

It follows from Theorem 1 that the coincidence-based test is asymptotically consistent. Thus

$$\lim_{n \to \infty} \sup_{q \in \mathcal{Q}_n} \mathsf{P}_q \{ S_n^* \le \tau_n - 2n + \frac{n^2}{m} \} = 0.$$

Applying (27), we obtain

$$\lim_{n \to \infty} \sup_{q \in \mathcal{Q}_n} \mathsf{P}_q\{S_n^\mathsf{P} \le \tau_n\} = 0.$$

However, the probability of false alarm of Pearson's chi-square test is asymptotically larger than that of the coincidence-based test: We show that its generalized error exponent of false alarm is zero:

Theorem 6. Suppose Assumption 1 hold. Assume in addition that $m = o(n^2/\log(n)^2)$. If the sequence of thresholds is chosen so that

$$\lim_{n \to \infty} P_M(\phi_n^{\mathsf{P}}) = 0, \tag{28}$$

then the generalized error exponent of false alarm is zero, i.e.,

$$J_F(\phi^\mathsf{P}) = 0. \tag{29}$$

We conjecture that the conclusion holds without the assumption $m = o(n^2/\log(n)^2)$.

Now compare Pearson's chi-square test and the coincidence-based test. Pearson's chi-square test statistic can be written as

$$S_{n}^{\mathsf{P}} = -\frac{n^{2}}{m} + \sum_{j=1}^{m} \mathbb{I}\{n\Gamma_{j}^{n} = 1\} + \sum_{j=1}^{m} 4\mathbb{I}\{n\Gamma_{j}^{n} = 2\} + \sum_{l=3}^{\infty} \sum_{j=1}^{m} l^{2}\mathbb{I}\{n\Gamma_{j}^{n} = l\}.$$
(30)

The main difference between these two tests are how the coefficients of $\mathbb{I}\{n\Gamma_j^n = l\}$ for $l \ge 2$ are chosen: Remove all the terms corresponding to $l \ge 3$ and consider the following separable statistic:

$$S_n^{\mathsf{P0}} = -\frac{n^2}{m} + \sum_{j=1}^m \mathbb{I}\{n\Gamma_j^n = 1\} + \sum_{j=1}^m 4\mathbb{I}\{n\Gamma_j^n = 2\}.$$
(31)

Then we have the following relationship between these three test statistics:

$$\Omega^{\mathsf{P}} := \{S_n^{\mathsf{P}} \le \check{\tau}_n\} \subset \Omega^* := \{S_n^* \le \tau_n\} \subset \Omega^{\mathsf{P0}} := \{S_n^{\mathsf{P0}} \le \check{\tau}_n\}$$

where the thresholds τ_n and $\check{\tau}_n$ satisfy $\check{\tau}_n = \tau_n + 2n - \frac{n^2}{m}$. This is depicted in Fig. 4. Note that the region which Pearson's chi-square test decides in favor of H1 is larger than the coincidence-based test, and the probability that the empirical distribution fall into this region is asymptotically larger than $\exp\{-\alpha n^2/m\}$ for any $\alpha > 0$. This is made precise in the proof of Theorem 6. On the other hand, we can show that the test associated with ϕ^{P0} has $J_M = 0$ by considering a sequence of alternative distributions whose likelihood ratios with respect to p increase to infinity. In sum, we have

1) $J_F(\phi^{\mathsf{P}}) = 0, J_M(\phi^{\mathsf{P}}) > 0;$ 2) $J_F(\phi^*) > 0, J_M(\phi^*) > 0;$ 3) $J_F(\phi^{\mathsf{P0}}) > 0, J_M(\phi^{\mathsf{P0}}) = 0.$




Fig. 4. Decision regions in the space of p.m.f. for Pearson's chi-square test, the coincidence-based test and the test given in (31).

Proof of Theorem 6: The requirement $P_M(\phi_n^{\mathsf{P}}) \to 0$ imposes an upper-bound on the threshold τ_n for ϕ^{P} : Lemma 3. In order for (28) to hold, for large enough n, we must have

$$\tau_n \leq \bar{\tau}_n := \mathsf{E}_p[S_n^\mathsf{P}] + \frac{n^2}{m}\bar{\kappa}(\varepsilon) + 2\frac{n}{\sqrt{m}}$$

Consider the event that the first symbol appears many times:

$$A_n := \{ n\Gamma_1^n = \lfloor \frac{n\sqrt{2\bar{\kappa}(\varepsilon)}}{\sqrt{m}} \rfloor \}.$$

In the event A_n , the first term $f_1(n\Gamma_1^n)$ in the summation in the definition of S_n^P given in (11) is approximately $2\frac{n^2}{m}\bar{\kappa}(\varepsilon)$. This drives the value of S_n^P above the threshold τ_n . Thus the probability of false alarm conditioned on this event converges to *one*, as summarized in Lemma 4. On the other hand, the probability of A_n does not decay exponentially fast with respect to n^2/m , as summarized in Lemma 5.

Lemma 4.

$$\mathsf{P}_p\{S_n^\mathsf{P} \ge \bar{\tau}_n | A_n\} = 1 - o(1)$$

Lemma 5.

$$-\lim_{n \to \infty} \frac{m}{n^2} \log(\mathsf{P}_p\{A_n\}) = 0.$$

Combining Lemma 3, Lemma 4 and Lemma 5 together, we conclude

$$J_F(\phi^{\mathsf{P}}) \le -\liminf_{n \to \infty} \frac{m}{n^2} \log \left(\mathsf{P}_p\{S_n^{\mathsf{P}} \ge \bar{\tau}_n | A_n\} \mathsf{P}_p\{A_n\} \right) = 0.$$

The proofs of these three lemmas are given in Appendix E.

VI. ALTERNATIVE DISTRIBUTIONS BASED ON f-Divergence

The set of alternative distributions studied in previous sections is defined using the total variation distance. The generalized error exponent analysis with the same normalization $r(n,m) = n^2/m$ also applies to other distance functions, as we will show in Proposition 2 and Proposition 3. The set of alternative distributions Q_n considered in this section is also defined in (8) using the general distance function d rather than $d = d_{TV}$. Examples include the Kullback-Leibler (KL) divergence

$$d_{\mathsf{KL}}(q,p) = \sum_{j} q_j \log(q_j/p_j),$$

and its generalization known as f-divergence,

$$d_f(q,p) = \sum_j p_j f(q_j/p_j), \tag{32}$$

where f is a convex function with f(1) = 0.

Conditions under which the generalized error exponent analysis applies are given in the following:

Proposition 2. Suppose the distance function d in the definition of alternative distribution in (8) satisfies 1) $d(q,p) \ge \alpha d_{TV}(q,p)$ for some $\alpha > 0$. 2)

$$\liminf_{n \to \infty} \inf_{q} \{ \sum_{j} \frac{q_j^2}{p_j} : d(q, p) \ge \varepsilon, q \in \mathcal{P}_m \} > 0.$$

Then n^2/m is the appropriate normalization for the large deviations analysis for small $\varepsilon > 0$: There exists a test ϕ such that

$$J_F(\phi) > 0, J_M(\phi) > 0.$$

There is a constant \overline{J} satisfying $0 < \overline{J} < \infty$ such that for any test ϕ , we have

$$\min\{J_F(\phi), J_M(\phi)\} \le \bar{J}$$

When f-divergence $d = d_f$ is used in the definition of alternative distribution, the generalized error exponent can be applied subject to conditions on f:

Proposition 3. Suppose f satisfies the following conditions:

1) For some 0 < x < 1,

$$\frac{1}{2}(f(1-x) + f(1+x)) > f(1).$$

2) There is a constant $\alpha > 0$ such that for all x,

$$f(x) \le \alpha (x-1)^2.$$

Then n^2/m is the appropriate normalization for the large deviations analysis for small $\varepsilon > 0$: There exists a test ϕ such that

$$J_F(\phi) > 0, J_M(\phi) > 0.$$

There is a constant \overline{J} satisfying $0 < \overline{J} < \infty$ such that for any test ϕ , we have

$$\min\{J_F(\phi), J_M(\phi)\} \le \bar{J}.$$

Note that the KL divergence satisfies the conditions of this proposition.

Proof of Proposition 2: The converse result in Theorem 2 is proved by showing that the worst-case probability of missed detection over the set of distributions given in (23) is lower-bounded regardless of the test used. The first condition in Proposition 2 guarantees that these distributions are still in the set Q_n of alternative distributions.

For the achievability result, the critical step is to show that the rate function is positive for any alternative distribution whose likelihood ratio with respect to p is bounded. The second condition in Proposition 2 guarantees that κ defined in (18) is positive, which by Theorem 3 implies that the rate function of the coincidence-based test is positive.

Proof of Proposition 3: The proof is similar to that of Proposition 2. The first condition of Proposition 3 ensures that the collection of bi-uniform distributions given in (23) used in the proof of the converse result is in the set Q_n of alternative distributions: For q_U defined in (23) with ε replaced by ε' , for even m, for small enough ε , we have

$$d_f(q_{\mathcal{U}}, p) = \frac{1}{2}f(1+2\varepsilon') + \frac{1}{2}f(1-2\varepsilon') \ge \varepsilon.$$

The second condition implies that

$$\alpha \sum_{j} \frac{q_j^2}{p_j} \ge d_f(q, p) \ge \varepsilon$$

Thus, the rate function is positive for any alternative distribution whose likelihood ratio with respect to p is bounded.

VII. DISCUSSIONS

This paper invites more questions than it answers. We collect here further connections with other concepts in statistics and information theory.

A. Asymptotic relative efficiency

In the case of fixed alphabet, connections between error exponent and asymptotic relative efficiency such as the Chernoff efficiency are summarized in [10, Chapter 22] and [11, Chapter 10]. This has been extended to the large sample case where $m \to \infty$ and m = O(n) in [12] by treating m as a function of n. We will examine the connection for the small sample case.

We first examine the connection between Chernoff efficiency and generalized error exponent. Following [12], we consider the setting of continuous-valued observations in Section II-A in which the observations are grouped into cells A that have equal probabilities under the null distribution P. Let $m(n, \phi)$ be the number of cells used when the number of observations is n for a test ϕ . We are interested in the small sample case where $\lim_{n\to\infty} n/m(n,\phi) = 0$. Consider two tests ϕ and ϕ' . Let $n(\alpha, \beta, \phi)$ and $n'(\alpha, \beta, \phi')$ be the number of observations required for the tests ϕ and ϕ' , respectively, so that the probability of false alarm is α and the probability of missed detection under a *particular* distribution Q is β . When both lower probability of false alarm and missed detection are of interest, the Chernoff efficiency is used. It is defined as $e_C(\phi, \phi') = \lim_{\alpha \to 0} n(\alpha, \alpha, \phi')/n(\alpha, \alpha, \phi)$, where the probability of false alarm and missed detection is set to be equal, i.e. $\alpha = \beta$.

The generalized error exponents $J_F(\phi)$ and $J_{M,Q}(\phi)$, where the subscript Q indicates $J_{M,Q}$ is the generalized error exponent for a particular alternative distribution Q, are defined for a sequence of partitions \mathbf{A} whose number of cells is given by $m(n, \phi)$. We choose the test threshold so that probability of false alarm and missed detection is equal. Define

$$r(x) = \lim_{n \to \infty} m(nx, \phi') / m(n, \phi).$$

The function r(x) characterizes how the number of cells increases with the number of samples for the two tests. For example, when $m(n, \phi) = m(n, \phi') = n^a$, we have $r(x) = x^a$. This function has also been used in the study of relative efficiencies for the large sample case in [12].

Proposition 4. Suppose the following conditions hold:

- 1) $m(n,\phi)$ and $m(n,\phi')$ are both monotonically non-decreasing in n.
- 2) $\lim_{n\to 0} n/m(n,\phi) = 0$, and $\lim_{n\to 0} n/m(n,\phi') = 0$.
- 3) r(x) is well-defined and continuous on $(0, \infty)$.
- 4) $n(\alpha, \alpha, \phi)$ and $n(\alpha, \alpha, \phi')$ are both monotonically non-increasing in α .
- 5) $0 < \min\{J_C(\phi), J_C(\phi')\} \le \max\{J_C(\phi), J_C(\phi')\} < \infty.$
- 6) $0 < e_C(\phi', \phi) < \infty$.

Then $e_C(\phi', \phi)$ satisfies

$$\frac{e_C(\phi',\phi)^2}{r(e_C(\phi',\phi))} = \frac{J_C(\phi')}{J_C(\phi)}.$$

Proof: It follows from the monotonicity of $n(\alpha, \alpha, \phi)$ and the condition on $J_C(\phi), J_C(\phi')$ that $n \to \infty$ if $\alpha \to 0$. Combining this with the monotonicity condition on m, we obtain

$$\lim_{\alpha \to 0} \frac{\log(\alpha)}{n(\alpha, \alpha, \phi)^2 / m(n(\alpha, \alpha, \phi), \phi)} = -J_C(\phi).$$

Therefore,

$$\frac{e_C(\phi',\phi)^2}{r(e_C(\phi',\phi))} = \lim_{\alpha \to 0} \frac{n(\alpha,\alpha,\phi)^2}{n(\alpha,\alpha,\phi')^2} \lim_{\alpha \to 0} \frac{m(n(\alpha,\alpha,\phi'),\phi')}{m(n(\alpha,\alpha,\phi),\phi)}$$
$$= \frac{\lim_{\alpha \to 0} \frac{\log(\alpha)}{n(\alpha,\alpha,\phi')^2/m(n(\alpha,\alpha,\phi'),\phi')}}{\lim_{\alpha \to 0} \frac{\log(\alpha)}{n(\alpha,\alpha,\phi)^2/m(n(\alpha,\alpha,\phi),\phi)}} = \frac{J_C(\phi')}{J_C(\phi)}.$$

Bahadur efficiency is more relevant for the scenario where the probability of false alarm is small. We adopt the definition given in [10, Chapter 22]: $e_B(\phi', \phi, \beta) = \lim_{\alpha \to 0} n(\alpha, \beta, \phi)/n(\alpha, \beta, \phi')$. Under mild conditions, this can be shown to be equivalent to Bahadur's original definition based on the concept of stochastic comparison. Consider two tests ϕ and ϕ' for which the generalized error exponents are positive and finite. We choose the test threshold of the two tests so that generalized error exponents $J_F(\phi)$ and $J_F(\phi')$ are maximized while satisfying the constraint that $P_M(\phi) \leq \beta < 1$ and $P_M(\phi') \leq \beta < 1$. We conjecture that the following holds under conditions similar to those in Proposition 4:

$$\frac{e_B(\phi',\phi)^2}{r(e_B(\phi',\phi))} = \frac{J_F(\phi')}{J_F(\phi)}.$$

A conjecture concerning Hodges-Lehmann efficiency is similar and not repeated here. Pitman efficiency, on the other hand, has been shown to be closely related to CLT analysis in the large sample case [12]. An analysis of Pitman efficiency in the small sample setting will be investigated in future work.

B. Unified analysis framework for large and small sample

Our results in this paper do not directly apply to the large sample case, since it is based on the analysis of the number of symbols appearing once or twice, which vanishes to zero in the large sample case. On the other hand, some of the analysis method and insights can be applied towards finding a unified analysis framework.

First, the Poissonization technique can be applied in both the large and small sample case. Similar to the unified CLT results obtained in [37] using the Poissonization technique, the large deviations analysis for the achievability result in this paper might be extended to a general large deviations result for separable statistics. The key difference between the large and sample case in this analysis is which terms in the expansion of the log-moment generating function vanish. For example, in the small sample case, the term corresponding to symbols appearing more than twice becomes negligible for separable statistics with a bounded $f_i(x)$.

Second, the results on the coincidence-based test and Pearson's chi-square test might be leveraged to obtain a test that achieves non-zero error exponent for both large sample and small sample problems with uniform null

distributions: The coincidence-based test is not asymptotically consistent for the large sample problem since for a uniform distribution, the number of symbols appearing only once vanishes to zero as the number of sample increases. Pearson's chi-square test has been shown to be asymptotically consistent in both cases. However, it has a zero generalized error exponent in the small sample case. The key difference between these two tests is the weights: As two separable statistics, f_j in the definition of separable statistics (9) vanishes for x > 1 in the coincidence-based test, and increases as x^2 for Pearson's chi-square test. This suggest that one should investigate tests whose $f_j(x)$ increases slower than x^2 . Examples of these tests are ℓ_1 -norm based test and GLRT.

C. Non-uniform null distribution

The results in this paper are applicable when the null distribution is uniform or nearly uniform. To extend the results to general non-uniform null distributions, we need to find the correct conjecture on the proper normalization in the definition of error exponents, prove a converse result and an achievability result.

The size of alphabet m is found to be the proper normalization for the generalized error exponent for the uniform case. For the non-uniform case, a generalization of m, such as the Shannon or Rényi entropy of p, might be more appropriate.

The worst-case distributions used in the analysis in this paper are likely to be different for the non-uniform case. In [43, 44], a hardness result is established for the two sample problem based on the analysis of two non-uniform distributions. These two distributions are constructed using a combination of symbols with large probability and small probability, where the likelihood ratio with respect to the uniform distribution increases unbounded on a large probability symbol, and remains bounded on a small probability symbol. This construction and analysis method might also be applicable for our problem.

We have proposed a weighted coincidence-based test for the near uniform case, which approximates the ℓ_2 norm when the likelihood ratio between the null distribution and the uniform distribution is bounded. For arbitrary nonuniform null distribution, one possible approach is to choose a different weight. As the results in [3, 43, 44, 41] implies, the key is to analyze large probability and small probability symbols. A unified result on the large deviations for separable statistics for both large and small probability symbols would serve as a basis for choosing the weight. Another possible approach is to use the bucketing method in [36], in which the set of symbols is divided into several buckets so that the distribution over the symbols in the same bucket is nearly uniform. It remains to see whether these approaches give the best possible error exponents.

VIII. CONCLUSIONS AND DISCUSSIONS

The classical error exponent criterion, which appears in the large deviation analysis for universal hypothesis testing problems with a large number of samples, can be extended to the small sample case, provided the normalization is modified to account for both the sample size n and the alphabet size m.

We offer a few discussions on the results and point out directions for future research:

1. The analysis in this paper is of asymptotic nature. The generalized error exponent gives the leading term in the asymptotic expansion of the probability of error. Finer approximations are valuable especially for characterizing the finite sample performance when n/m is not very small. For example, finer approximations can reveal the difference among the class of tests described in Section IV-A that have the same generalized error exponents.

2. It is desirable to establish general large deviation characterizations of separable statistics for small sample problems, similar to those established for $n \simeq m$ in [32, 33]. Such results could provide more insights on how the coefficients of a separable statistic affect the test's performance. For example, how the performance of a test with the test statistic $\sum_{i=1}^{m} |n\Gamma_i^n - np_i|^{\rho}$ varies with ρ ?

the test statistic $\sum_{j=1}^{m} |n\Gamma_j^n - np_j|^{\rho}$ varies with ρ ? 3. We have focused on the simple goodness-of-fit problem in this paper, in which p is fully specified. A natural extension is the composite goodness-of-fit problem in which p is not fully specified but assumed to be in a known set. A similar generalized error exponent concept should exist for the composite case.

4. There are many other problems for which the approach presented in this paper is relevant. Examples include the classification problem [45, 46, 41], the problem of testing whether two distributions are close [43, 47], and probability estimation over a large or unknown alphabet [48, 49, 50].

In the recent work [51] it is shown how to adapt the methods presented in this paper to the classification problem. The generalized error exponent analysis is applied to characterize the different ways in which the number of training samples and the number of test samples affect the performance of classification algorithms.

5. Topological structure often contains critical information that is easily ignored in the approaches focused on in this work. In particular, in this paper we have not considered any notion of distance between points in the alphabet. Other approaches such as the support vector machine, or more recent work such as [52] are based primarily on topology. It will be desirable to create a coherent bridge between the approach developed here and topological approaches to hypothesis testing. It is likely that current information-theoretic tools can help to create these bridges, such as concepts from lossy source-coding. We are also considering extensions of the work described here to the feature selection problem of [53, 54] in which m is interpreted as the number of features rather than the alphabet size.

ORGANIZATION OF THE APPENDIX

Approximations to the moments of separable statistics are given in Appendix A. These results are used in the rest of the proofs.

The proofs of Theorem 1 and Theorem 3 are given in Appendix B. The major portion of the proof is to obtain approximations of the log-moment generating function by applying asymptotic analysis methods. Similar arguments are used in the proofs of Theorem 4 and Theorem 5 given in Appendix C.

The proof of the converse result Theorem 2 given in Appendix D can be read almost independently of Appendix B and C. It is based on analyzing the worst-case distributions given in Lemma 1.

The lemmas supporting the proof of Theorem 6 which characterizes Pearson's chi-square test performance, are given in Appendix E, and can be read independently of Appendix B, C and D.

APPENDIX A

MOMENTS OF SEPARABLE STATISTICS

This section provides a survey of results on asymptotic approximations to moments of separable statistics. These results hold for the distributions in the set \mathcal{P}_m^b defined in (17).

Lemma 6 (Expectation of a separable statistic). Consider a separable statistic given by $\sum_{j=1}^{m} f_j(n\Gamma_j^n)$. Suppose that $\max_j |f_j(x)| \le a_0 e^{a_0 x}$ for some $a_0 > 0$. The expectation of the separable statistic for $\nu \in \mathcal{P}_m^b$ is given by:

$$\begin{aligned} \mathsf{E}_{\nu} &[\sum_{j=1}^{m} f_j(n\Gamma_j^n)] \\ &= \sum_j f_j(0) + n \sum_{j=1}^{m} \nu_j(f_j(1) - f_j(0)) \\ &+ \frac{1}{2} \frac{n^2}{m} (m \sum_{j=1}^{m} \nu_j^2) (f_j(0) - 2f_j(1) + f_j(2)) + O(\frac{n^3}{m^2}). \end{aligned}$$

Proof: For any j, $\nu_j^3 \binom{n}{3} |f_j(3)| = O(\frac{n^3}{m^3})$, and

$$\sum_{x=4}^{\infty} \nu_j^x \binom{n}{x} |f_j(x)| \le a_0 \sum_{x=4}^{\infty} (\frac{e^{a_0} \gamma n}{m})^x \le \frac{a_0}{|\log(e^{a_0} \gamma n/m)|} (\frac{e^{a_0} \gamma n}{m})^3 = O(\frac{n^3}{m^3}).$$

Consequently,

$$\mathsf{E}_{\nu} [\sum_{j=1}^{m} f_j(n\Gamma_j^n)] = \sum_{j=1}^{m} [f_j(0)(1-\nu_j)^n + f_j(1)n\nu_j(1-\nu_j)^{n-1} + f_j(2)\binom{n}{2}\nu_j^2(1-\nu_j)^{n-2} + O(\frac{n^3}{m^3})]$$

Rearranging the right-hand side leads to the claim of this lemma.

Lemma 6 implies Lemma 2, as well as the following asymptotic approximation of the expectation of S_n^* :

Lemma 7. For any $\nu \in \mathcal{P}_m^b$:

$$\mathsf{E}_{\nu}[S_n^*] = -n + \frac{n^2}{m} \left(m \sum_{j=1}^m \nu_j^2 \right) + O(\frac{n^3}{m^2}).$$

This will be used in the proof of Theorem 1.

Lemma 8 (Variance of a separable statistic). Consider a symmetric separable statistic $\sum_{j=1}^{m} f(n\Gamma_{j}^{n})$. Suppose that $|f(x)| \leq a_0 e^{a_0 x}$ for some $a_0 > 0$. If f(0) = 0 and $f(2) \neq 2f(1)$, then its variance for $\nu \in \mathcal{P}_m^b$ is given by

$$\operatorname{Var}_{\nu}\left[\sum_{j=1}^{m} f(n\Gamma_{j}^{n})\right] = \frac{1}{2} \frac{n^{2}}{m} (f(2) - 2f(1))^{2} (m \sum_{j=1}^{m} \nu_{j}^{2})(1 + o(1)).$$

Lemma 8 is the combination of Equation 2.11 and Equation 2.20 in [37].

APPENDIX B

PROOFS OF THEOREM 1 AND THEOREM 3

The proof of Theorem 1 and Theorem 3 is based on the Chernoff bound and the Gärtner-Ellis Theorem. The key step is to obtain an asymptotic approximation to the logarithmic moment generating function of the test statistic. To simplify the presentation we work with the following statistic instead of S_n^* :

$$\tilde{S}_n^* := -S_n^* - n = \sum_{j=1}^m \mathbb{I}\{n\Gamma_j^n = 1\} - n$$

Its logarithmic moment generating is given by

$$\Lambda_{\nu,\tilde{S}^*_n}(\theta) := \log\left(\mathsf{E}_{\nu}[\exp\{\theta\tilde{S}^*_n\}]\right). \tag{33}$$

Asymptotic approximations or bounds to $\Lambda_{\nu,\tilde{S}_n^*}(\theta)$ for $\nu \in \mathcal{P}_m^b$ and $\nu \notin \mathcal{P}_m^b$ are presented in Appendix B-A and B-B.

A. Approximation to the logarithmic moment generating function for distributions in \mathcal{P}_m^b

Bounds and approximations for $\Lambda_{\nu,\tilde{S}^*_{*}}$ are first obtained for the restricted set of distributions \mathcal{P}^b_m defined in (17).

Proposition 5. For any $\nu \in \mathcal{P}_m^b$, the logarithmic moment generating function for the statistic \tilde{S}_n^* has the following asymptotic expansion

$$\Lambda_{\nu,\tilde{S}_{n}^{*}}(\theta) = \frac{1}{2} \frac{n^{2}}{m} \left(m \sum_{j=1}^{m} \nu_{j}^{2} \right) (e^{-2\theta} - 1) + O(\frac{n^{3}}{m^{2}}) + O(1).$$
(34)

The approximation errors $O(\frac{n^3}{m^2})$ and O(1) are uniform over the set \mathcal{P}_m^b .

We first demonstrate how to obtain a simple but not tight enough bound, given in (36). We then give the details of a proof to obtain a tigher bound. Both proofs use the Poissonization technique, and the procedure is applicable for many separable statistics including S_n^* :

Let $\{X_j\}$ be a sequence of independent Poisson random variables with parameter $\lambda \nu_j$ for some $\lambda > 0$. Then for any integers u_1, \ldots, u_m satisfying $\sum_{j=1}^m u_j = n$, we have

$$\mathsf{P}\{n\Gamma_j^n = u_j, \text{for all } j\} = \mathsf{P}\{X_j = u_j, \text{for all } j| \sum_{j=1}^m X_j = n\}.$$

Therefore, the moment generating function of a separable statistic $\sum_{j=1}^{m} f_j(n\Gamma_j^n)$ admits the following representation:

$$E_{\nu}[\exp\{\theta \sum_{j=1}^{m} f_j(n\Gamma_j^n)\}]$$

$$=E[\exp\{\theta \sum_{j=1}^{m} f_j(X_j)\}| \sum_{j=1}^{m} X_j = n].$$
(35)

The moment generating function $A_{\lambda}(\theta)$ for $\sum_{j=1}^{m} f_j(X_j)$ is given by

$$A_{\lambda}(\theta) := \mathsf{E}[\exp\{\theta \sum_{j=1}^{m} f_j(X_j)\},\$$

and is easy to calculate.

A simple bound on the moment generating function of $\sum_{j=1}^{m} f_j(n\Gamma_j^n)$ can then be obtained from (35) using the argument in in [3]:

$$\mathsf{E}_{\nu}[\exp\{\theta\sum_{j=1}^{m}f_{j}(n\Gamma_{j}^{n})\}] \le A_{\lambda}(\theta)/P\{\sum_{j=1}^{m}X_{j}=n\}.$$
(36)

However, this bound is not tight enough for the whole range $m = o(n^2)$ and n = o(m) to prove Theorem 1.

A tighter approximation an be obtained using the following relationship:

$$A_{\lambda}(\theta) = \mathsf{E}[\exp\{\theta \sum_{j=1}^{m} f_j(X_j)\}]$$

= $\sum_{n=0}^{\infty} \frac{\lambda^n}{n!} e^{-\lambda} \mathsf{E}[\exp\{\theta \sum_{j=1}^{m} f_j(X_j)\}| \sum_{j=1}^{m} X_j = n$
= $\sum_{n=0}^{\infty} \frac{\lambda^n}{n!} e^{-\lambda} \mathsf{E}_{\nu}[\exp\{\theta \sum_{j=1}^{m} f_j(n\Gamma_j^n)\}].$

It follows from the independence of the variables $\{X_j\}$ that the moment generating function $A_{\lambda}(\theta)$ has the following formula:

$$A_{\lambda}(\theta) = \prod_{j=1}^{m} \left(\sum_{k=0}^{\infty} \frac{(\lambda \nu_j)^k}{k!} e^{-\lambda \nu_j} e^{\theta f_j(k)}\right).$$

Since $A_{\lambda}(\theta)$ is analytic in λ , the moment generating function of $\sum_{j=1}^{m} f_j(n\Gamma_j^n)$ can be obtained via Cauchy's theorem:

$$\mathsf{E}_{\nu}[\exp\{\theta\sum_{j=1}^{m}f_{j}(n\Gamma_{j}^{n})\}] = \frac{n!}{2\pi}\oint e^{\lambda}A_{\lambda}(\theta)\frac{d\lambda}{\lambda^{n+1}},\tag{37}$$

where the integration is carried out along any closed contour around $\lambda = 0$ in the complex plane. These arguments lead to the following lemma:

Lemma 9. The moment generating function of the separable statistic $\sum_{j=1}^{m} f_j(n\Gamma_j^n)$ is given by

$$\mathsf{E}_{\nu} [\exp\{\theta \sum_{j=1}^{m} f_j(n\Gamma_j^n)\}]$$

$$= \frac{n!}{2\pi} \oint e^{\lambda} \prod_{j=1}^{m} \left(\sum_{k=0}^{\infty} \frac{(\lambda\nu_j)^k}{k!} e^{-\lambda\nu_j} e^{\theta f_j(k)}\right) \frac{d\lambda}{\lambda^{n+1}}$$

Proof of Proposition 5: Applying Lemma 9 with $f_j(1) = 1, f_j(k) = 0$ for $k \neq 1$, we obtain

$$\mathsf{E}_{\nu}[\exp\{\theta(\tilde{S}_{n}^{*})\}] = e^{-\theta n} \frac{n!}{2\pi i} \oint g(\lambda) d\lambda$$
(38)

where

$$g(\lambda) = e^{\lambda} \prod_{j=1}^{m} (1 - (\lambda \nu_j) e^{-\lambda \nu_j} + (\lambda \nu_j) e^{-\lambda \nu_j} e^{\theta}) \frac{1}{\lambda^{n+1}}$$

The rest of the proof is an application of the saddle point method [55]. It consists of two steps: The first step is to pick a particular contour around $\lambda = 0$ to carry out the integration. It is desirable to have a contour along which $g(\lambda)$ behaves violently: $g(\lambda)$ is large on a small interval on the contour and significantly smaller at the rest, so that the value of integral can be approximated by integrating over this small interval. Such a contour can be found,

We now apply the first step of the saddle point method: identifying the saddle point and defining the contour for integration. Note that the derivative of g is given by

$$\frac{d}{d\lambda}g(\lambda) = g(\lambda)\left[\sum_{j=1}^{m} \frac{\nu_j(e^{\theta} - 1 + e^{\lambda\nu_j})}{\lambda\nu_j(e^{\theta} - 1) + e^{\lambda\nu_j}} - \frac{n+1}{\lambda}\right].$$

To simplify the derivation, we select a point that is close to a saddle point, defined as the solution to

$$\sum_{j=1}^{m} \frac{\lambda \nu_j (e^{\theta} - 1 + e^{\lambda \nu_j})}{\lambda \nu_j (e^{\theta} - 1) + e^{\lambda \nu_j}} = n.$$
(39)

If λ on the left-hand side was taken to be a saddle point, then the right-hand side would be n + 1 instead of n, and we will see this error is negligible for our purposes.

Equation (39) has one unique real-valued nonnegative solution, which we denote by λ_0 . To see this, note that when restricting λ to $[0, \infty)$, the left-hand-side is a continuous and strictly increasing function of λ . Moreover, its value is 0 when $\lambda = 0$, increases to ∞ when λ increases to ∞ .

We now obtain an asymptotic expansion of λ_0 . We first show that $\lambda_0 = O(n)$. When $\theta \ge 0$, using the fact that $0 \le xe^{-x} \le e^{-1}$ and $0 \le e^{-x} \le 1$ for $x \ge 0$, we obtain

$$\frac{1}{1 + e^{-1}(e^{\theta} - 1)} \le \frac{e^{\theta} - 1 + e^{\lambda \nu_j}}{\lambda \nu_j (e^{\theta} - 1) + e^{\lambda \nu_j}} \le e^{\theta}$$

Substituting this into (39) leads to

$$ne^{-\theta} \le \lambda_0 \le n(1 + e^{-1}(e^{\theta} - 1)).$$
 (40)

When $\theta < 0$, we obtain

$$e^{\theta} \leq \frac{e^{\theta} - 1 + e^{\lambda \nu_j}}{\lambda \nu_j (e^{\theta} - 1) + e^{\lambda \nu_j}} \leq \frac{1}{1 + e^{-1} (e^{\theta} - 1)}.$$

Substituting this into (39) leads to

$$n(1 + e^{-1}(e^{\theta} - 1)) \le \lambda_0 \le ne^{-\theta}.$$
 (41)

It follows from the bounds (40), (41) and $\nu \in \mathcal{P}_m^b$ that $\lambda_0 \nu_j = o(1)$. Thus the demominator of (39) satisfies

$$\lambda_0 \nu_j (e^{\theta} - 1) + e^{\lambda_0 \nu_j} = 1 + o(1).$$

Substituting this into (39) leads to

$$\sum_{j=1}^{m} \lambda_0 \nu_j (e^{\theta} - 1 + e^{\lambda_0 \nu_j}) = n(1 + o(1)).$$

Consequently,

$$\lambda_0 = ne^{-\theta}(1+o(1)).$$

To obtain a refined approximation, let $w = \lambda_0 e^{\theta}/n - 1$, which implies

$$\lambda_0 = n e^{-\theta} (1+w). \tag{42}$$

An approximation for w will be obtained: Since $\lambda_0 \nu_j = O(\frac{n}{m})$, we have that the numerator and denominator in the summand of (39) satisfy

$$\lambda_0 \nu_j (e^{\theta} - 1 + e^{\lambda_0 \nu_j}) = \lambda_0 \nu_j (e^{\theta} + \lambda_0 \nu_j + O(\frac{n^2}{m^2})),$$

$$\lambda_0 \nu_j (e^{\theta} - 1) + e^{\lambda_0 \nu_j} = 1 + \lambda_0 \nu_j e^{\theta} + O(\frac{n^2}{m^2}).$$

Thus,

$$\sum_{j=1}^{m} \frac{\lambda_0 \nu_j (e^{\theta} - 1 + e^{\lambda_0 \nu_j})}{\lambda_0 \nu_j (e^{\theta} - 1) + e^{\lambda_0 \nu_j}}$$
$$= \sum_j [\lambda_0 \nu_j e^{\theta} + \lambda_0^2 \nu_j^2 (1 - e^{2\theta}) + O(\frac{n^3}{m^3})]$$

Substituting this and (42) into (39) leads to

$$w + n \sum_{j} \nu_{j}^{2} (1+w)^{2} (e^{-2\theta} - 1) = O(\frac{n^{2}}{m^{3}}),$$

which gives

$$w = n \sum_{j} \nu_j^2 (1 - e^{-2\theta}) (1 + O(\frac{n}{m})) = O(\frac{n}{m}).$$
(43)

The integration in (38) is now carried out along the closed contour given by $\lambda = \lambda_0 e^{i\psi} = ne^{-\theta}(1+w)e^{i\psi}$:

$$\mathsf{E}_{\nu}[\exp\{\theta(\tilde{S}_{n}^{*})\}] = e^{-\theta n} \frac{n!}{2\pi} \int_{-\pi}^{\pi} g(\lambda_{0} e^{i\psi}) \lambda_{0} e^{i\psi} d\psi$$

$$= \frac{n!}{2\pi} \lambda_{0}^{-n} e^{-\theta n} \operatorname{Re}\left[\int_{-\pi}^{\pi} h(\psi) d\psi\right].$$

$$(44)$$

where

$$h(\psi) := e^{-in\psi} \prod_{j=1}^{m} \left(\lambda_0 \nu_j (e^{\theta} - 1) e^{i\psi} + e^{\lambda_0 \nu_j e^{i\psi}} \right).$$
(45)

We now apply the second step of the saddle point method: estimating the integral by the Laplace method. We begin with a rough estimate of $h(\psi)$. It follows from $\lambda_0 = n^{-\theta}(1 + o(1))$ that

$$h(\psi) = e^{-in\psi} \prod_{j=1}^{m} \left(\lambda_0 \nu_j (e^{\theta} - 1) e^{i\psi} + 1 + \lambda_0 \nu_j e^{i\psi} + O(\frac{n^2}{m^2}) \right)$$

$$= e^{-in\psi} \prod_{j=1}^{m} \left(1 + \lambda_0 \nu_j e^{\theta} e^{i\psi} + O(\frac{n^2}{m^2}) \right)$$

$$= e^{-in\psi} \exp\{ \sum_{j=1}^{m} \left(\lambda_0 \nu_j e^{\theta} e^{i\psi} + O(\frac{n^2}{m^2}) \right) \}$$

$$= e^{-in\psi} e^n \exp\{ -n(1 - e^{i\psi}) + O(\frac{n^2}{m}) \}.$$

(46)

Therefore, for any $\psi \neq 0$, $|h(\psi)|$ is exponentially smaller than the value of $h(\psi)$ at $\psi = 0$. This suggests that the integral in (44) can be approximated by integrating over a small interval around $\psi = 0$. Split the integral in (44) into three parts:

$$I_{1} = \operatorname{Re}\left[\int_{-\pi/3}^{\pi/3} h(\psi)d\psi\right],$$

$$I_{2} = \operatorname{Re}\left[\int_{-\pi}^{-\pi/3} h(\psi)d\psi\right],$$

$$I_{3} = \operatorname{Re}\left[\int_{\pi/3}^{\pi} h(\psi)d\psi\right].$$
(47)

We first estimate I_1 . Denote $H(\psi) = \log(h(\psi))$. Simple calculus gives

$$H(\psi) = -in\psi + \sum_{j=1}^{m} \log(\lambda_0 \nu_j (e^{\theta} - 1)e^{i\psi} + \exp\{\lambda_0 \nu_j e^{i\psi}\}),$$

$$H'(\psi) = -in$$

$$+i\sum_{j=1}^{m} \frac{\lambda_0 \nu_j (e^{\theta} - 1)e^{i\psi} + \lambda_0 \nu_j e^{i\psi} \exp\{\lambda_0 \nu_j e^{i\psi}\}}{\lambda_0 \nu_j (e^{\theta} - 1)e^{i\psi} + \exp\{\lambda_0 \nu_j e^{i\psi}\}},$$

$$H''(\psi) = -\sum_{j=1}^{m} \exp\{\lambda_0 \nu_j e^{i\psi}\}$$

$$\times \frac{1}{(\lambda_0 \nu_j (e^{\theta} - 1)e^{i\psi} + \exp\{\lambda_0 \nu_j e^{i\psi}\})^2} \times (\lambda_0 \nu_j (e^{\theta} - 1)e^{i\psi} (1 - \lambda_0 \nu_j e^{i\psi} + \lambda_0^2 \nu_j^2 e^{2i\psi}) + \lambda_0 \nu_j e^{i\psi} \exp\{\lambda_0 \nu_j e^{i\psi}\}).$$
(48)

It is clear that Im(H(0)) = 0. It follows from (39) that H'(0) = 0. Estimates of Re(H(0)) and $H''(\psi)$ are obtained from substituting (42) and (43) into the expression of $H(\psi)$ and $H''(\psi)$ and applying asymptotic analysis. In sum,

$$Im(H(0)) = 0,$$

$$Re(H(0)) = n(1+w) - \frac{1}{2}n^{2}(\sum_{j=1}^{m}\nu_{j}^{2})(1-e^{-2\theta}) + O(\frac{n^{3}}{m^{2}}),$$

$$H'(0) = 0, H''(\psi) = -ne^{i\psi} + O(\frac{n^{2}}{m}).$$
(49)

To obtain an upper-bound on I_1 , note that for large enough n and for any $\psi \in [-\pi/3, \pi/3]$, we have $\operatorname{Re}(H''(\psi)) \leq -0.4n$. It then follows from the mean value theorem that

$$\operatorname{Re}(H(\psi)) \le H(0) - 0.2n\psi^2.$$

Consequently, for large enough n and m,

$$I_{1} \leq e^{H(0)} \int_{-\pi/3}^{-\pi/3} e^{-0.2n\psi^{2}} d\psi$$

$$\leq e^{H(0)} \int_{-\infty}^{\infty} e^{-0.2n\psi^{2}} d\psi = e^{H(0)} \frac{\sqrt{\pi}}{\sqrt{0.2n}}.$$
(50)

To obtain a lower-bound on I_1 , we begin with a bound on $\operatorname{Im}(H''(\psi))$: Since $\operatorname{Im}(H''(\psi)) = -n\sin(\psi) + O(\frac{n^2}{m})$, applying $|\sin(\psi)| \le |\psi|$, we have that for large enough n, for any $\psi \in [-\pi/3, \pi/3]$, $|\operatorname{Im}(H''(\psi))| \le 1.1n|\psi|$. It also follows from (49) that $\operatorname{Re}(H''(\psi)) \ge -1.1n$. Applying the mean value theorem, we conclude that there exists some c > 0 such that for $\psi \in [-\pi/3, \pi/3]$,

$$\operatorname{Re}(H(\psi)) \ge H(0) - 1.1n\psi^{2},$$
$$|\operatorname{Im}(H(\psi))| \le 1.1n|\psi|^{3} + c\frac{n^{2}}{m}\psi^{2}.$$

Use the short-hand notation $t_n = 0.1 \min\{n^{-1/3}, \sqrt{m}/(\sqrt{cn})\}$. For $\psi \in [-t_n, t_n]$, we have $\cos(\operatorname{Im}(H(\psi))) \ge 0.5$, and thus $\operatorname{Re}(e^{H(\psi)}) \ge 0.5e^{\operatorname{Re}(H(\psi))}$. The integration for I_1 is further split into three parts:

$$I_{1} = \operatorname{Re}\left[\int_{-\pi/3}^{-t_{n}} e^{H(\psi)} d\psi\right] + \operatorname{Re}\left[\int_{t_{n}}^{\pi/3} e^{H(\psi)} d\psi\right] + \operatorname{Re}\left[\int_{-t_{n}}^{t_{n}} e^{H(\psi)} d\psi\right].$$

The absolute value of the first term is upper-bounded as follows:

$$\begin{split} |\int_{-\pi/3}^{-t_n} e^{H(\psi)} d\psi| &\leq e^{H(0)} \int_{-\infty}^{-t_n} e^{-0.2n\psi^2} d\psi \\ &= t_n e^{H(0)} \int_{-\infty}^{-1} e^{-0.2nt_n^2 \bar{\psi}^2} d\bar{\psi} \\ &\leq t_n e^{H(0)} \int_{-\infty}^{-1} e^{-0.2nt_n^2 |\bar{\psi}|} d\bar{\psi} \\ &= e^{H(0)} O(\frac{1}{nt_n}) = e^{H(0)} o(\frac{1}{\sqrt{n}}). \end{split}$$
(51)

The second term is bounded in a similar way. The third term is lower-bounded as follows:

$$\begin{aligned} &\operatorname{Re}[\int_{-t_n}^{t_n} e^{H(\psi)} d\psi] \\ \geq &\int_{-t_n}^{t_n} 0.5 e^{\operatorname{Re}(H(\psi))} d\psi \geq 0.5 e^{H(0)} \int_{-t_n}^{t_n} e^{-1.1n\psi^2} d\psi \\ \geq &0.5 e^{H(0)} [\int_{-\infty}^{\infty} e^{-1.1n\psi^2} d\psi - 2 \int_{-\infty}^{-t_n} e^{-1.1n\psi^2} d\psi] \\ \geq &0.5 e^{H(0)} (\frac{\sqrt{\pi}}{\sqrt{1.1n}} + O(\frac{1}{nt_n})) = 0.5 e^{H(0)} \frac{\sqrt{\pi}}{\sqrt{1.1n}} (1+o(1)). \end{aligned}$$

where the last inequality follows from an argument similar to (51). Combining these bounds together, we obtain

$$I_{1} \ge \operatorname{Re}\left[\int_{-t_{n}}^{t_{n}} e^{H(\psi)} d\psi\right] - |\operatorname{Re}\left[\int_{-\pi/3}^{-t_{n}} e^{H(\psi)} d\psi\right]|$$
$$- |\operatorname{Re}\left[\int_{t_{n}}^{\pi/3} e^{H(\psi)} d\psi\right]|$$
$$\ge e^{H(0)} \frac{0.5\sqrt{\pi}}{\sqrt{1.1n}} (1 + o(1)).$$

Combing this and (50) leads to,

$$I_1 = e^{H(0)} \frac{1}{\sqrt{n}} e^{O(1)} = e^{n(1+o(1))} \frac{1}{\sqrt{n}} e^{O(1)}.$$
(52)

where the last equality follows from the estimate of H(0) given in (49) and (43).

We now estimate I_2 and I_3 . For $\psi \in [-\pi, -\pi/3] \cup [\pi/3, \pi]$, we obtain from (46) that $|h(\psi)| \le \exp\{0.5n + O(\frac{n^2}{m})\}$, which implies $\operatorname{Re}[I_2] + \operatorname{Re}[I_3] = O(e^{0.6n})$. This shows that I_2 and I_3 are much smaller than I_1 . Thus, the integral in (44) can be approximated by the estimate of I_1 : Substituting (52) and (49) into (44), we obtain

$$\begin{split} & \mathsf{E}_{\nu}[\exp\{\theta(\tilde{S}_{n}^{*})\}] \\ &= \frac{n!}{2\pi}\lambda_{0}^{-n}e^{-\theta n}I_{1}(1+o(1)) \\ &= \frac{n!}{2\pi}\lambda_{0}^{-n}e^{-\theta n}e^{H(0)}\frac{1}{\sqrt{n}}e^{O(1)}(1+o(1)) \\ &= \frac{n!}{n^{n}\sqrt{2\pi n}}\left(1+n\sum_{j}\nu_{j}^{2}(1-e^{-2\theta})+O(\frac{n^{2}}{m^{2}})\right)^{-n} \\ &\quad \times \exp\{\frac{1}{2}n^{2}(\sum_{j=1}^{m}\nu_{j}^{2})(1-e^{-2\theta})+O(\frac{n^{3}}{m^{2}})\}e^{O(1)}) \\ &= \frac{n!e^{n}}{n^{n}\sqrt{2\pi n}}\exp\{-\frac{1}{2}n^{2}(\sum_{j=1}^{m}\nu_{j}^{2})(1-e^{-2\theta})+O(\frac{n^{3}}{m^{2}})\}e^{O(1)}. \end{split}$$

Stirling formula gives $\frac{n!e^n}{n^n 2\pi\sqrt{n}} = 1 + O(\frac{1}{n})$. The claim of the proposition is obtained on taking logarithm on both sides.

B. Approximation to the logarithmic moment generating function for distributions not in \mathcal{P}_m^b

We also need to consider distributions in $Q_n \setminus \mathcal{P}_m^b$. For any $q \in Q_n \setminus \mathcal{P}_m^b$, the set of indices $S_0 := \{j \in [m] : q_j \ge \gamma m^{-1}\}$ is non-empty. Now fix a small constant $\eta > 0$, and consider each index j in S_0 in two separate cases, according to whether $nq_j \ge \eta$. Denote

$$\mathcal{W}_{\eta}(q) = \{j : nq_j \ge \eta\}, \quad \beta(q) = \sum_{j \in \mathcal{W}_{\eta}(q)} q_j.$$

Proposition 6 below addresses the case where $\beta(q)$ is large. It implies that the probability of missed detection associated with such a distribution is much smaller than that associated with the worst-case distributions: The probability decays exponentially fast with respect to n, which is larger than n^2/m . Proposition 7 considers the alternate case, and shows that if $\beta(q)$ is not large, then a bound similar to that in Proposition 5 holds.

Proposition 6. For all sufficiently small $\eta > 0$, any $\theta \in (0, 0.5]$, and any $\underline{\beta} > 0$, there exists n_0 such that for any $n > n_0$, and any ν satisfying $\beta(\nu) \ge \underline{\beta}$, the following holds,

$$\Lambda_{\nu,\tilde{S}^*}(\theta) \le -\beta(\nu)\alpha(\theta)n,$$

where $\alpha(\theta) > 0$.

Proposition 7. For any $\delta > 0$, $\theta \in (0, 0.5]$, $\overline{\eta} > 0$, there exist $\eta \in (0, \overline{\eta})$, $\overline{\beta} > 0$, and n_0 such that for any $n > n_0$, and any ν satisfying $\beta(\nu) \leq \overline{\beta}$, the following holds,

$$\Lambda_{\nu,\tilde{S}_{n}^{*}}(\theta) \leq \frac{1}{2} \frac{n^{2}}{m} (m \sum_{j \notin \mathcal{W}_{\eta}(\nu)} \nu_{j}^{2}) (e^{-2\theta} - 1)(1 - \delta).$$

The proofs of Proposition 6 and Proposition 7 use steps similar to those leading to the upper-bound in Proposition 5. However, the approximation given by (42) and (43) is no longer valid, so a different approximation is required. The conclusions on the existence and uniqueness of the solution λ_0 and the bounds in (40) are still valid, and our proof starts from there.

To simplify the presentation, we use the following notation similar to the small "o" notation: We write $x = o^{\eta}(1)$ whenever there exists a function $s(\eta)$ that does not depend on θ , n, and ν , such that $|x| \le s(\eta)$ and $\lim_{\eta \to 0} s(\eta) = 0$.

Consider any η and ν . Write $W_{\eta} = W_{\eta}(\nu)$. For any $j \notin W_{\eta}$, we obtain the expansion of the summand in (39) via the mean value theorem:

$$\frac{\lambda_0 \nu_j (e^{\theta} - 1 + e^{\lambda_0 \nu_j})}{\lambda_0 \nu_j (e^{\theta} - 1) + e^{\lambda_0 \nu_j}} = \lambda_0 \nu_j e^{\theta} + \lambda_0^2 \nu_j^2 (1 - e^{2\theta}) (1 + o^{\eta}(1)).$$

For any $j \in W_{\eta}$, the following equality holds:

$$\frac{\lambda_0 \nu_j (e^{\theta} - 1 + e^{\lambda_0 \nu_j})}{\lambda_0 \nu_j (e^{\theta} - 1) + e^{\lambda_0 \nu_j}} = D_j \lambda_0 \nu_j e^{\theta}$$

where

$$D_j := \frac{e^{-\theta} + e^{-\lambda_0 \nu_j} (1 - e^{-\theta})}{1 + \lambda_0 \nu_j e^{-\lambda_0 \nu_j} (e^{\theta} - 1)} \ge e^{-2\theta}.$$
(53)

Substituting these estimates into (39) leads to

$$\lambda_0 (1 + \sum_{j \in \mathcal{W}_\eta} \nu_j (D_j - 1)) e^{\theta} + \lambda_0^2 \sum_{j \notin \mathcal{W}_\eta} \nu_j^2 (1 - e^{2\theta}) (1 + o^{\eta}(1)) = n.$$

Combining this with $\lambda_0 \sum_{j \notin W_\eta} \nu_j^2 \leq \eta \sum_{j \notin W_\eta} \nu_j \leq \eta$ gives,

$$\lambda_0 = \frac{ne^{-\theta}}{1 + \sum_{j \in \mathcal{W}_\eta} \nu_j (D_j - 1)} (1 + o^\eta(1)).$$

25

We now substitute this estimate into the previous equation, and introduce a variable w as before,

$$\lambda_0 = \frac{ne^{-\theta}}{1 + \sum_{j \in \mathcal{W}_\eta} \nu_j (D_j - 1)} (1 + w).$$
(54)

We obtain

$$w = \frac{n\left(\sum_{j \notin \mathcal{W}_{\eta}} \nu_j^2 (1 - e^{-2\theta})\right)}{(1 + \sum_{j \in \mathcal{W}_{\eta}} \nu_j (D_j - 1))^2} (1 + o^{\eta}(1)) = o^{\eta}(1).$$
(55)

In the proofs of both propositions, we integrate (38) along the closed contour corresponding to $\lambda = \lambda_0 e^{i\psi}$ from $\psi = -\pi$ to $\psi = \pi$, and use the same definition of $h(\psi)$ given in (45) and $H(\psi) = \log(h(\psi))$. The integral is given in (44) and our task is to estimate it. We now give the details.

Proof of Proposition 6: We first show that any ψ ,

$$\operatorname{Re}(H(\psi)) \leq H(0) = \sum_{j} [\lambda_0 \nu_j + \log(1 + \lambda_0 \nu_j e^{-\lambda_0 \nu_j} (e^{\theta} - 1))].$$
(56)

so that we only need to bound H(0) to bound the integral in (44). For $\psi \in [-\frac{1}{2}\pi, \frac{1}{2}\pi]$, the summand in the expression of $\operatorname{Re}(H(\psi))$ given in (48) is bounded as follows:

$$\operatorname{Re}[\log(\lambda_{0}\nu_{j}(e^{\theta}-1)e^{i\psi}+e^{\lambda_{0}\nu_{j}e^{i\psi}})]$$

$$=\operatorname{Re}[\log(e^{\lambda_{0}\nu_{j}e^{i\psi}})+\log(1+\lambda_{0}\nu_{j}(e^{\theta}-1)e^{i\psi}e^{-\lambda_{0}\nu_{j}e^{i\psi}})]$$

$$\leq \lambda_{0}\nu_{j}\cos\psi+\log(1+\lambda_{0}\nu_{j}e^{-\lambda_{0}\nu_{j}\cos\psi}(e^{\theta}-1)).$$
(57)

The right-hand side is a convex function of $\cos \psi$ for $\psi \in [-\frac{1}{2}\pi, \frac{1}{2}\pi]$. Thus, it achieves its maximum value at $\cos \psi = 1$ or $\cos \psi = 0$. Note that its value at $\cos \psi = 1$ is exactly equal to the summand in H(0). Moreover, we can show that its value at $\cos \psi = 1$ is no smaller than its value at $\cos \psi = 0$:

$$\begin{split} \lambda_0 \nu_j + \log \left(1 + \lambda_0 \nu_j (e^{\theta} - 1) e^{-\lambda_0 \nu_j} \right) &- \log \left(1 + \lambda_0 \nu_j (e^{\theta} - 1) \right) \\ &= \lambda_0 \nu_j + \log \left(\frac{1 + \lambda_0 \nu_j (e^{\theta} - 1) e^{-\lambda_0 \nu_j}}{1 + \lambda_0 \nu_j (e^{\theta} - 1)} \right) \\ &\leq \lambda_0 \nu_j + \log (e^{-\lambda_0 \nu_j}) = 0, \end{split}$$

where the inequality follows from $\theta \ge 0$. This leads to (56) for $\psi \in [-\frac{1}{2}\pi, \frac{1}{2}\pi]$. For $\psi \in [-\pi, -\frac{1}{2}\pi] \cup [\frac{1}{2}\pi, \pi]$, we have $|e^{\lambda_0 \nu_j e^{i\psi}}| \le 1$. Consequently,

$$|\lambda_0\nu_j(e^{\theta}-1)e^{i\psi}+e^{\lambda_0\nu_je^{i\psi}}| \le 1+\lambda_0\nu_j(e^{\theta}-1),$$

which leads to

$$\operatorname{Re}\left[\log\left(\lambda_{0}\nu_{j}(e^{\theta}-1)e^{i\psi}+e^{\lambda_{0}\nu_{j}e^{i\psi}}\right)\right] \leq \log\left(1+\lambda_{0}\nu_{j}(e^{\theta}-1)\right).$$

The right-hand side of the above equation is equal to the value of the right-hand side of (57) at $\cos \psi = 0$, which has been shown in the previous paragraph to be smaller than H(0). This leads to (56) for $\psi \in [-\pi, -\frac{1}{2}\pi] \cup [\frac{1}{2}\pi, \pi]$.

We now approximate the right-hand side of (56): For $j \notin W_{\eta}$, we have

$$\lambda_0 \nu_j + \log(1 + \lambda_0 \nu_j e^{-\lambda_0 \nu_j} (e^{\theta} - 1))$$
$$= \lambda_0 \nu_j^{\theta} + \frac{1}{2} \lambda_0^2 \nu_j^2 (1 - e^{2\theta}) (1 + o^{\eta}(1))$$

For $j \in \mathcal{W}_{\eta}$, we have the inequality

$$\lambda_0 \nu_j + \log(1 + \lambda_0 \nu_j e^{-\lambda_0 \nu_j} (e^{\theta} - 1)) \\ \leq \lambda_0 \nu_j e^{\theta} + \lambda_0 \nu_j (1 - e^{-\lambda_0 \nu_j}) (1 - e^{\theta}).$$

Substituting these two estimates, (54), and (56) into (44) leads to

$$\begin{aligned} \mathsf{E}_{\nu}[\exp\{\theta(\tilde{S}_{n}^{*})\}] &\leq \frac{n!}{2\pi} \lambda_{0}^{-n} e^{-\theta n} \exp\{H(0)\} \end{aligned} \tag{58} \\ &\leq n! \lambda_{0}^{-n} e^{-\theta n} \\ &\times \exp\{\sum_{j \notin \mathcal{W}_{\eta}} [\lambda_{0} \nu_{j} e^{\theta} + \frac{1}{2} \lambda_{0}^{2} \nu_{j}^{2} (1 - e^{2\theta}) (1 + o^{\eta}(1))]\} \\ &\times \exp\{\sum_{j \in \mathcal{W}_{\eta}} [\lambda_{0} \nu_{j} e^{\theta} + \lambda_{0} \nu_{j} (1 - e^{-\lambda_{0} \nu_{j}}) (1 - e^{\theta})]\} \end{aligned} \\ &= \frac{n! e^{n}}{n^{n}} (1 + \sum_{j \in \mathcal{W}_{\eta}} \nu_{j} (D_{j} - 1))^{n} (1 + w)^{-n} \\ &\times \exp\{-\frac{\frac{1}{2} n^{2} \sum_{j \notin \mathcal{W}_{\eta}} \nu_{j}^{2} (1 - e^{-2\theta}) (1 + o^{\eta}(1))}{1 + \sum_{j \in \mathcal{W}_{\eta}} \nu_{j} (D_{j} - 1)} \} \\ &\times \exp\{n[\frac{(1 + w) + \sum_{j \in \mathcal{W}_{\eta}} \nu_{j} (1 - e^{-\lambda_{0} \nu_{j}}) (e^{-\theta} - 1)}{1 + \sum_{j \in \mathcal{W}_{\eta}} \nu_{j} (D_{j} - 1)}]\} \end{aligned} \\ &\leq \frac{n! e^{n}}{n^{n}} \exp\{-n \log(1 + w) + \frac{nw}{1 + \sum_{j \in \mathcal{W}_{\eta}} \nu_{j} (D_{j} - 1)} \} \\ &\times \exp\{-\frac{\frac{1}{2} n^{2} \sum_{j \notin \mathcal{W}_{\eta}} \nu_{j}^{2} (1 - e^{-2\theta}) (1 + o^{\eta}(1))}{1 + \sum_{j \in \mathcal{W}_{\eta}} \nu_{j} (D_{j} - 1)}\} \\ &\times \exp\{n[\sum_{j \in \mathcal{W}_{\eta}} \nu_{j} (D_{j} - 1) - 1 \\ &+ \frac{1 + \sum_{j \in \mathcal{W}_{\eta}} \nu_{j} (1 - e^{-\lambda_{0} \nu_{j}}) (e^{-\theta} - 1)}{1 + \sum_{j \in \mathcal{W}_{\eta}} \nu_{j} (D_{j} - 1)}]\}. \end{aligned} \tag{59}$$

We now bound each exponential term on the right-hand side of (59). Applying (55) and the lower-bound on D_j in (53) gives the following bound on the second term:

$$-\frac{\frac{1}{2}n^2\sum_{j\notin\mathcal{W}_{\eta}}\nu_j^2(1-e^{-2\theta})}{1+\sum_{j\in\mathcal{W}_{\eta}}\nu_j(D_j-1)} \le -\frac{1}{2}e^{-2\theta}nw(1+o^{\eta}(1)).$$
(60)

The first exponential term satisfies

$$-n\log(1+w) + \frac{nw}{1+\sum_{j\in\mathcal{W}_{\eta}}\nu_j(D_j-1)} = -nwo^{\eta}(1),$$
(61)

which follows from (53) and $w = o^{\eta}(1)$. Combining (60) and (61) implies that for small enough η , the sum of the first and second term is *negative*.

The exponent in the last term on the right-hand side of (59) is bounded as follows:

$$\sum_{j \in \mathcal{W}_{\eta}} \nu_{j}(D_{j}-1) - 1 + \frac{1 + \sum_{j \in \mathcal{W}_{\eta}} \nu_{j}(1 - e^{-\lambda_{0}\nu_{j}})(e^{-\theta} - 1)}{1 + \sum_{j \in \mathcal{W}_{\eta}} \nu_{j}(D_{j} - 1)}$$

$$= \frac{\left(\sum_{j \in \mathcal{W}_{\eta}} \nu_{j}(D_{j}-1)\right)^{2} + \sum_{j \in \mathcal{W}_{\eta}} \nu_{j}(1 - e^{-\lambda_{0}\nu_{j}})(e^{-\theta} - 1)}{1 + \sum_{j \in \mathcal{W}_{\eta}} \nu_{j}(D_{j} - 1)^{2}}$$

$$\leq \frac{\left(\sum_{j \in \mathcal{W}_{\eta}} \nu_{j}\right) \sum_{j \in \mathcal{W}_{\eta}} \nu_{j}(D_{j} - 1)^{2}}{1 + \sum_{j \in \mathcal{W}_{\eta}} \nu_{j}(D_{j} - 1)}$$

$$+ \frac{\sum_{j \in \mathcal{W}_{\eta}} \nu_{j}(1 - e^{-\lambda_{0}\nu_{j}})(e^{-\theta} - 1)}{1 + \sum_{j \in \mathcal{W}_{\eta}} \nu_{j}(D_{j} - 1)}$$

$$\leq \frac{\sum_{j \in \mathcal{W}_{\eta}} \nu_{j}[(D_{j} - 1)^{2} + (1 - e^{-\lambda_{0}\nu_{j}})(e^{-\theta} - 1)]}{1 + \sum_{j \in \mathcal{W}_{\eta}} \nu_{j}(D_{j} - 1)}$$
(62)

where the first inequality follows from Jensen's inequality and the second follows from $\sum_{j \in W_n} \nu_j \leq 1$.

We first bound the summand in the numerator on the right-hand side of (62). Consider any $j \in W_{\eta}$. Let $x := \lambda_0 \nu_j$. Applying the formula of D_j in (53) gives

Let $t(x) = (1 - e^{-x})(e^{-\theta} - 1) + (xe^{-x}(e^{\theta} - 1))^2$. Note that $j \in W_{\eta}$ implies $n\nu_j \ge \eta$, which combined with (40) implies $x = \lambda_0 \nu_j \ge \eta e^{-\theta}$. Since for $\theta \in (0, 0.5]$, t(x) is strictly decreasing on $[0, \infty)$, we obtain $t(x) \le t(\eta e^{-\theta}) < 0$. Substituting this into (63) and using the elementary fact that

$$\frac{e^{-x} + e^{-\theta} - e^{-x}e^{-\theta}}{\left(1 + xe^{-x}(e^{\theta} - 1)\right)^2} \le e^{-3\theta},$$

we obtain

$$(D_j - 1)^2 + (1 - e^{-x})(e^{-\theta} - 1) \le -e^{-3\theta}t(\eta e^{-\eta})$$

The denominator of on the right-hand side of (62) is positive and upper-bounded by 1 because $D_j \le 1$. Combining the bounds on the numerator and denominator gives a bound on the exponent in the last term on the right-hand side of (59) $(1 + \sum_{i=1}^{n} (1 - e^{-\lambda i t_i}) (1 - e^{-\lambda i t_i}) (1 - e^{-\lambda i t_i})$

$$\sum_{j \in \mathcal{W}_{\eta}} \nu_{j}(D_{j}-1) - 1 + \frac{(1 + \sum_{j \in \mathcal{W}_{\eta}} \nu_{j}(1 - e^{-\lambda_{0}\nu_{j}})(e^{-\theta} - 1)}{1 + \sum_{j \in \mathcal{W}_{\eta}} \nu_{j}(D_{j} - 1)} \\ \leq -\beta(\nu)\alpha(\theta) \leq 0,$$

where

$$\alpha(\theta) = \frac{1}{3}e^{-3\theta} [(1 - e^{-\eta e^{-\theta}})(e^{-\theta} - 1) + (\eta e^{-\theta} e^{-\eta e^{-\theta}}(e^{\theta} - 1))^2].$$

Combining this with (60) and (61), and using the fact that the right-hand sides of (60) (61) are negative, we obtain:

$$\mathsf{E}_{\nu}[\exp\{\theta(\tilde{S}_{n}^{*})\}] \leq \frac{n!e^{n}}{\sqrt{2\pi n}n^{n}}\sqrt{2\pi n}\exp\{-n\beta(\nu)\alpha(\theta)\}.$$

Taking the logarithm on both side and applying Stirling's formula leads to

$$\Lambda_{\nu,S_n^*}(\theta) \le -n\beta(\nu)\alpha(\theta) + \frac{1}{2}\log(2\pi n) + O(\frac{1}{n}).$$

Since $\beta(\nu) \ge \underline{\beta}$, the second term $\frac{1}{2}\log(2\pi n)$ becomes negligible comparing to the first term for large n. This leads to the claim of the proposition.

Proof of Proposition 7: We pick $\overline{\beta}$ so that $\overline{\beta} = o^{\eta}(1)$. It then follows that

$$\sum_{j \in \mathcal{W}_{\eta}} \nu_j (D_j - 1) = o^{\eta}(1).$$
(64)

Substituting this into (54) and (55) gives

$$\lambda_0 = n e^{-\theta} (1 + o^{\eta}(1)),$$

$$w = n (\sum_{j \notin \mathcal{W}_{\eta}} \nu_j^2) (1 - e^{-2\theta}) (1 + o^{\eta}(1)).$$
(65)

The rest of the proof is similar to the proof of Proposition 5. Applying (56) to $j \in W_{\eta}$, we obtain

$$|h(\psi)| \leq |e^{-in\psi} \prod_{j \notin \mathcal{W}_{\eta}} (\lambda_{0}\nu_{j}(e^{\theta}-1)e^{i\psi} + e^{\lambda_{0}\nu_{j}e^{i\psi}})| \times \prod_{j \in \mathcal{W}_{\eta}} \exp\{\lambda_{0}\nu_{j} + \log(1+\lambda_{0}\nu_{j}e^{-\lambda_{0}\nu_{j}}(e^{\theta}-1))\} \leq |e^{-in\psi}| \times \exp\{\sum_{j \notin \mathcal{W}_{\eta}} \lambda_{0}\nu_{j}e^{\theta}\cos\psi(1+o^{\eta}(1)) + \sum_{j \in \mathcal{W}_{\eta}} \lambda_{0}\nu_{j}e^{\theta}\} = e^{n}\exp\{-n(1-\cos\psi+o^{\eta}(1))\}.$$
(66)

It is clear from (66) that the integrand is large at the interval around 0. Thus, we again split the integral in (44) into three parts I_1 , I_2 and I_3 as in (47). We will show later that I_2 and I_3 are much smaller than I_1 .

We first upper-bound I_1 . Similar to (49), we have

$$\operatorname{Im}(H(0)) = 0, \operatorname{Re}(H'(0)) = 0, \operatorname{Im}(H'(0)) = 0.$$

We now estimate $H''(\psi)$, whose exactly formula is given in (48). Consider $j \in W_{\eta}$. For $\psi \in [-\pi/3, \pi/3]$, we have the following inequality:

$$\begin{aligned} |1+\lambda_0\nu_j(e^{\theta}-1)e^{i\psi}\exp\{-\lambda_0\nu_je^{i\psi}\}| \ge 1, \\ |\lambda_0\nu_j(e^{\theta}-1)e^{i\psi}(1-\lambda_0\nu_je^{i\psi}+\lambda_0^2\nu_j^2e^{2i\psi})\exp\{-\lambda_0\nu_je^{i\psi}\} \\ +\lambda_0\nu_je^{i\psi}| \le 100\lambda_0\nu_je^{\theta}. \end{aligned}$$

Substituting these into (48), we obtain the following inequality $|H''(\psi)| \le 100\overline{\beta}n(1+o^{\eta}(1)) = no^{\eta}(1)$. Substituting this and the estimate (65) into the expression of $H''(\psi)$ leads to

$$H''(\psi) = -n(e^{i\psi} + o^{\eta}(1))$$

Note that the assumption of the proposition allows us to take very small η . We choose it small enough so that the term $o^{\eta}(1)$ in the above equation is smaller than 0.05. For large enough n and any $\psi \in [-\pi/3, \pi/3]$, we have $\operatorname{Re}(H''(\psi)) \leq -0.4n$. It follows from the mean value theorem that

$$\operatorname{Re}(H(\psi)) \le H(0) - 0.2n\psi^2.$$

Consequently, for large enough n and m, we have

$$I_{1} \leq e^{H(0)} \int_{-\pi/3}^{-\pi/3} e^{-0.4\psi^{2}} d\psi$$

$$\leq e^{H(0)} \int_{-\infty}^{\infty} e^{-0.4\psi^{2}} d\psi = e^{H(0)} \frac{\sqrt{\pi}}{\sqrt{0.4n}}.$$
(67)

We now bound the tails I_2 and I_3 . For $\psi \in [-\pi, -\pi/3] \cup [\pi/3, \pi]$, we obtain from (66) that $|h(\psi)| \le \exp\{0.5n(1+o^{\eta}(1))\}$. Thus, for small enough η , we have

$$\operatorname{Re}[I_2] + \operatorname{Re}[I_3] = O(e^{0.6n})$$

Substituting the estimate for I_1 , I_2 and I_3 into (44) gives

$$\mathsf{E}_{\nu}[\exp\{\theta(\tilde{S}_{n}^{*})\}] \leq \frac{n!}{\sqrt{1.6n\pi}} \lambda_{0}^{-n} e^{-\theta n} e^{H(0)} (1+o(1)).$$

Note that the right-hand side is almost the same as (58) except for the multiplication term $\frac{1}{\sqrt{1.6n\pi}}(1+o(1))$. Thus, we can bound it using the right-hand side of (59) after taking into account this additional multiplication term. We obtain

$$\mathsf{E}_{\nu}[\exp\{\theta(\tilde{S}_{n}^{*})\}] \\ \leq \frac{n!e^{n}}{n^{n}\sqrt{1.6n\pi}} \exp\{-\frac{\frac{1}{2}n^{2}\sum_{j\notin\mathcal{W}_{\eta}}\nu_{j}^{2}(1-e^{-2\theta})(1+o^{\eta}(1))}{1+\sum_{j\in\mathcal{W}_{\eta}}\nu_{j}(D_{j}-1)}\} \\ \times (1+o^{\eta}(1)).$$

Substituting (64) and Stirling's formula into the right-hand side of the above inequality leads to

$$\mathsf{E}_{\nu}[\exp\{\theta(S_{n}^{*}-n)\}] \\ \leq \frac{1}{\sqrt{0.8}} \exp\{-\frac{1}{2}n^{2}(\sum_{j\notin\mathcal{W}_{\eta}}\nu_{j}^{2})(1-e^{-2\theta})(1+o^{\eta}(1))\}(1+o(1)).$$

Taking logarithm on both sides gives the claim of this proposition.

C. Proof of Theorem 1 and Theorem 3

Proof of Theorem 3: Let $\Lambda_{q}(\theta)$ be the limit of the logarithmic moment generating function of $\Lambda_{q^{(n)},\tilde{S}^*}$:

$$\Lambda_{\boldsymbol{q}}(\theta) := \lim_{n \to \infty} \frac{m}{n^2} \Lambda_{q^{(n)}, \tilde{S}_n^*}(\theta).$$

It follows from Proposition 5 that the limit exists and is given by the following C^1 function:

$$\Lambda \boldsymbol{q}(\theta) = \frac{1}{2}(e^{-2\theta} - 1)\kappa(\boldsymbol{q}).$$

Denote its Fenchel-Legendre transformation

$$\Lambda_{\boldsymbol{q}}^{*}(t) := \sup_{\boldsymbol{\theta}} [\boldsymbol{\theta}t - \Lambda_{\boldsymbol{q}}(\boldsymbol{\theta})]$$

It follows from the Gärtner-Ellis Theorem [56, Theorem 2.3.6] that

$$\begin{split} &-\limsup_{n \to \infty} \frac{m}{n^2} \log(\mathsf{P}_{q^{(n)}} \{ S_n^* \leq \mathsf{E}_p[S_n^*] + \frac{n^2}{m} \tau \}) \\ &= -\limsup_{n \to \infty} \frac{m}{n^2} \log(\mathsf{P}_{q^{(n)}} \{ \tilde{S}_n^* \geq -\mathsf{E}_p[S_n^*] - n - \frac{n^2}{m} \tau \}) \\ &= \inf_{t \geq -\tau - 1} \Lambda_1^*(t) = \Lambda_1^*(-\tau - 1) \\ &= \sup_{\theta \geq 0} \{ \theta(-1 - \tau) - \frac{1}{2} (e^{-2\theta} - 1) \kappa(q) \}. \end{split}$$

where $-\tau - 1$ is the normalized limit of $-\mathsf{E}_p[S_n^*] - n - \frac{n^2}{m}\tau$ by Lemma 7. *Proof of Theorem 1:* The proof for the result on the generalized error exponent of false alarm $J_F(\phi^*)$ is very similar to that of Theorem 3. Let $\Lambda_0(\theta)$ be the limit of the logarithmic moment generating function of $\Lambda_{p,\tilde{S}_n^*}$:

$$\Lambda_0(\theta) := \lim_{n \to \infty} \frac{m}{n^2} \Lambda_{p, \tilde{S}_n^*}(\theta).$$

It follows from Proposition 5 that the limit exists and is given by the following C^1 function:

$$\Lambda_0(\theta) = \frac{1}{2}(e^{-2\theta} - 1)$$

Let $\Lambda_0^*(t) = \sup_{\theta} [\theta t - \Lambda_0(\theta)]$. It follows from the Gärtner-Ellis Theorem that

$$-\limsup_{n \to \infty} \frac{m}{n^2} \log(\mathsf{P}_p(\phi_n^* = 1))$$

$$= -\limsup_{n \to \infty} \frac{m}{n^2} \log(\mathsf{P}_p\{\tilde{S}_n^* \le -\mathsf{E}_p[S_n^*] - n - \frac{n^2}{m}\tau\})$$

$$= \inf_{t \le -\tau - 1} \Lambda_0^*(t) = \Lambda_0^*(-\tau - 1)$$

$$= \sup_{\theta} \{\theta(-\tau - 1) - \frac{1}{2}(e^{-2\theta} - 1)\} = J_F^*(\tau).$$

For the result on the generalized error exponent of missed detection $J_M(\phi^*)$, we prove an upper-bound and a lower-bound. For the upper-bound, consider the sequence of distributions given in (21) and (22) and let q^* denote this sequence. The rate function associated with q^* satisfies

$$J\boldsymbol{q}_*(\phi^*,\tau) = J_M^*(\tau).$$

On the other hand, since each element of q^* is in the set of alternative distributions, it follows from the definition of $J_M(\phi^*)$ and $J_{q^*}(\phi^*, \tau)$ that

$$J_M(\phi^*) \le J_{\boldsymbol{q}^*}(\phi^*, \tau)$$

To obtain the lower-bound on $J_M(\phi^*)$, we apply Proposition 6 and Proposition 7. We only need to prove it for the case $\tau \in [0, \bar{\kappa}(\varepsilon))$. The case $\tau = \bar{\kappa}(\varepsilon)$ then follows from a continuity argument.

Take θ_0 to be the maximizer in the optimization problem defining $J_M^*(\tau)$ in (16). It is not difficult to see that $\theta_0 > 0$. It follows from Lemma 1 that

$$m\sum_{j\notin\mathcal{W}_{\eta}}q_j^2 \ge (1+\bar{\kappa}(\frac{\varepsilon-\beta(q)}{1-\beta(q)}))(1-\beta(q))(1+o(1)).$$

Thus, for any $\delta > 0$, we can choose η, β_0 small enough so that for any $q \in Q_n$ satisfying $\beta(q) \leq \beta_0$, it holds that $m \sum_{i \notin W_n} q_i^2 \geq (1 + \bar{\kappa}(\varepsilon))(1 - \delta)$. It then follows from Proposition 7 that for large enough n,

$$\Lambda_{q,\tilde{S}_{n}^{*}}(\theta_{0}) \leq \frac{1}{2} \frac{n^{2}}{m} (1 + \bar{\kappa}(\varepsilon))(e^{-2\theta_{0}} - 1)(1 - \delta)^{2} + O(1).$$
(68)

For q satisfying $\beta(q) \ge \beta_0$, it follows from Proposition 6 that for large enough n,

$$\Lambda_{q,\tilde{S}_n^*}(\theta_0) \le -\beta_0 \alpha(\theta_0) n. \tag{69}$$

We can pick n large enough so that the right-hand side of (69) is smaller than the right-hand side of (68). Applying the Chernoff bound leads to

$$\begin{split} &\log(\sup_{q\in\mathcal{Q}_n}\mathsf{P}_q(\phi_n^*=0))\\ \leq &-\theta_0(\mathsf{E}_p[\tilde{S}_n^*]-\tau_n) + \sup_{q\in\mathcal{Q}_n}\Lambda_{q,\tilde{S}_n^*}(\theta_0)\\ \leq &\theta_0(\tau_n - \mathsf{E}_p[\tilde{S}_n^*]) + \frac{1}{2}\frac{n^2}{m}(1+\bar{\kappa}(\varepsilon))(e^{-2\theta_0}-1)(1-\delta)^2 + O(1). \end{split}$$

Thus,

$$I_M(\phi^*) \ge \theta_0(-1-\tau) - \frac{1}{2}(e^{-2\theta_0} - 1)(1 + \bar{\kappa}(\varepsilon))(1-\delta)^2$$

This holds for any $\delta > 0$. Consequently, $J_M(\phi^*) \ge J_M^*(\tau)$.

APPENDIX C PROOFS OF THEOREM 4 AND THEOREM 5

A. Proof of Theorem 4

The performance of ϕ^{*+} is analyzed by connecting it to the performance of ϕ^* . We first show that its probability of missed detection is no larger than that of ϕ^* . We then apply a result similar to Proposition 5 to analyze its probability of false alarm. Consider the statistic

 $\tilde{S}_n^{*+} = -S_n^{*+} - n.$

Define

$$\Lambda_{\nu,\tilde{S}_n^{*+}}(\theta) := \log\left(\mathsf{E}_{\nu}[\exp\{\theta(S_n^{*+})\}]\right). \tag{70}$$

31

Proposition 8. For any $\nu \in \mathcal{P}_m^b$, the logarithmic moment generating function for the statistic \tilde{S}_n^{*+} has the following asymptotic expansion

$$\Lambda_{\nu,\tilde{S}_{n}^{*+}}(\theta) = \frac{n^{2}}{m} \left(m \sum_{j=1}^{m} \nu_{j}^{2} \right) \{ -\theta + \frac{1}{2} [e^{-2\theta} - (1 - 2\theta)] \} + O(\frac{n^{3}}{m^{2}}) + O(1).$$

Proof of Proposition 8: The proof follows exactly the same step as that of Proposition 5 except some of the approximations are different. We now only describe the key steps and highlight the difference: First, the estimate of the saddle point is the same as (42) and (43). Second, different from (44), we have the following expression of the moment generating function:

$$\mathsf{E}_{\nu}[\exp\{\theta(\tilde{S}_{n}^{*+})\}] = \frac{n!}{2\pi}\lambda_{0}^{-n}e^{-\theta n}\operatorname{Re}\left[\int_{-\pi}^{\pi}h(\psi)d\psi\right]$$

where instead of (45),

$$h(\psi) := e^{-in\psi} \prod_{j=1}^{m} \left(\lambda_0 \nu_j (e^{\theta} - 1) e^{i\psi} + e^{\lambda_0 \nu_j e^{i\psi}} + \sum_{l=2}^{\bar{l}} \frac{(\lambda_0 \nu_j)^l}{l!} (e^{\theta \nu_l} - 1) \right).$$

It follows from $\lambda_0 = n^{-\theta}(1 + o(1))$ that the last term is negligible when $v_2 = 0$ and $\bar{l} < \infty$.

$$\sum_{l=2}^{\bar{l}} \frac{(\lambda_0 \nu_j)^l}{l!} (e^{\theta \nu_l} - 1) = O(\frac{n^3}{m^3})$$

The asymptotic approximation of $h(\psi)$ is the same as that in (46):

$$h(\psi) = e^{-in\psi} \prod_{j=1}^{m} \left(\lambda_0 \nu_j (e^{\theta} - 1) e^{i\psi} + 1 + \lambda_0 \nu_j e^{i\psi} + O(\frac{n^2}{m^2}) \right).$$

Finally, the approximations of $H(0), H'(0), H''(\psi)$ are the same as in (49). Therefore, $\Lambda_{\nu, \tilde{S}_n^{*+}}$ has the same asymptotic approximation as that of $\Lambda_{\nu,\tilde{S}^*_n}$ up to an approximation error of $O(\frac{n^3}{m^2})$. *Proof of Theorem 4:* Since $v_l \ge 0$ for $l \ge 2$, we have

$$S_n^{*+} \ge S_n^*.$$

Thus, for the same sequence of thresholds $\tilde{\tau}_n$, we have

$$\mathsf{P}_q\{S_n^{*+} \le \tilde{\tau}_n\} \le \mathsf{P}_q\{S_n^* \le \tilde{\tau}_n\}$$

On the other hand, since $\Lambda_{\nu,\tilde{S}_n^{*+}}$ has the same asymptotic approximation as that of $\Lambda_{\nu,\tilde{S}_n^*}$ up to an approximation error of $O(\frac{n^3}{m^2})$, we have

$$\log \mathsf{P}_p \{ S_n^{*+} \ge -n + \tilde{\tau}_n \}$$

=
$$\log \mathsf{P}_p \{ \tilde{S}_n^{*+} \le -\tilde{\tau}_n \}$$

$$\le \theta(-\tilde{\tau}_n) + \Lambda_{p, \tilde{S}_n^{*+}}(-\theta)$$

=
$$-\theta \tilde{\tau}_n + \frac{n^2}{m} \left(\theta + \frac{1}{2} [e^{2\theta} - (1+2\theta)] \right) + O(\frac{n^3}{m^2}) + O(1)$$

which is the same bound as that for $\log \mathsf{P}_p\{S_n^* \ge -n + \tilde{\tau}_n\}$.

B. Proof of Theorem 5

The proof of Theorem 5 follows exactly the same steps as those in the proof of Theorem 1. We use Proposition 9, Proposition 10 and Proposition 11 in place of Proposition 5, Proposition 6 and Proposition 7.

Denote

$$\Lambda_{\nu, S_n^{\mathsf{W}}}(\theta) := \log \left(\mathsf{E}_{\nu} [\exp\{\theta S_n^{\mathsf{W}}\}] \right)$$

Proposition 9. For any $\nu \in \mathcal{P}_m^b$, the logarithmic moment generating function for the statistic S_n^W has the following asymptotic expansion

$$\begin{split} \Lambda_{\nu,S_n^{\mathsf{W}}}(\theta) = &\frac{1}{2}n^2 (\sum_{j=1}^m (p_j - \nu_j)^2)\theta + \frac{1}{2}n^2 (\sum_{j=1}^m \nu_j^2)[e^{\theta} - (1+\theta)] \\ &+ O(\frac{n^3}{m^2}) + O(1). \end{split}$$

Proposition 10. For all sufficiently small $\eta > 0$, any $\theta \in [-1, 0)$ and any $\underline{\beta} > 0$. There exists n_0 such that for any $n > n_0$, and any ν satisfying $\beta(\nu) \leq \beta$, the following holds,

$$\Lambda_{\nu, S_n^{\mathsf{W}}}(\theta) \le -\beta(q)\alpha'(\theta)n$$

where $\alpha'(\theta) > 0$ for $\theta \in [-1, 0)$.

Proposition 11. For any $\delta > 0$, $\theta \in [-1,0)$, $\overline{\eta} > 0$, there exists $\eta \in (0,\overline{\eta})$, $\overline{\beta} > 0$, and n_0 such that for any $n > n_0$, and any ν satisfying $\beta(q) \leq \overline{\beta}$, the following holds,

$$\Lambda_{\nu,S_n^{\mathsf{W}}}(\theta) \leq \frac{n^2}{m} [(m \sum_{j \notin \mathcal{W}_{\eta}(\nu)} (p_j - \nu_j)^2)\theta + \frac{1}{2} (m \sum_{j \notin \mathcal{W}_{\eta}(\nu)} \nu_j^2) (e^{\theta} - (1+\theta))](1-\delta).$$

We only outline the proof for Proposition 9.

Proof of Proposition 9: The steps are the same as those in the proof of Proposition 5. Again, we describe the main steps and highlight the difference. First, the estimate of the saddle point is different than that in (42) and (43). We have

$$\lambda_0 = n(1+w), w = n(\sum_j \nu_j p_j \theta - \sum_j \nu_j^2 (e^{\theta} - 1))(1 + O(\frac{n}{m})).$$

Second, different from (44), we have the following expression of the moment generating function:

$$\mathsf{E}_{\nu}^{n}[\exp\{\theta S_{n}^{\mathsf{W}}\}] = \frac{n!}{2\pi}\lambda_{0}^{-n}\operatorname{Re}[\int_{-\pi}^{\pi}h(\psi)d\psi]$$

where

$$\begin{split} h(\psi) &= e^{-in\psi} \prod_{j=1}^{m} [\exp\{\lambda_{0}\nu_{j}e^{i\psi}\} + (e^{\frac{1}{2}n^{2}p_{j}^{2}\theta} - 1) \\ &+ \lambda_{0}e^{i\psi}\nu_{j}(e^{-np_{j}\theta} - 1) + \frac{1}{2}\lambda_{0}^{2}e^{2i\psi}\nu_{j}^{2}(e^{\theta} - 1)] \\ &= e^{-in\psi}\exp\{ne^{i\psi} + O(\frac{n^{2}}{m})\}, \end{split}$$

Finally, the approximation of $\operatorname{Re}(H(0))$ is different from that in (49)

$$\begin{aligned} \operatorname{Re}(H(0)) = & n(1\!+\!w) \!+\! \frac{1}{2} n^2 (\sum_{j=1}^m (p_j \!-\!\nu_j)^2) \theta \\ & + \frac{1}{2} n^2 (\sum_{j=1}^m \nu_j^2) (e^\theta \!-\! 1 \!-\! \theta) + O(\frac{n^3}{m^2}) \end{aligned}$$

m

The rest of the steps are the same as those in Proposition 5.

Proof of Theorem 5: First, we prove the lower-bound on J_F . Substituting the asymptotic approximation of $\Lambda_{p,S_n^{W}}(\theta)$ given in Proposition 9 into the Chernoff bound, we obtain for $\theta \ge 0$,

$$\log \mathsf{P}_{p}(\phi_{n}^{\mathsf{W}} = 1) \\ \leq -\theta \tau_{n} + \Lambda_{p,S_{n}^{\mathsf{W}}}(\theta) \\ = -\theta \tau_{n} + n^{2} (\sum_{j=1}^{m} p_{j}^{2}) \frac{1}{2} [e^{\theta} - (1+\theta)] + O(\frac{n^{3}}{m^{2}}) + O(1)$$

Since $m \sum_{j=1}^{m} p_j^2 \leq \gamma^2$, which is a consequence of Assumption 2, we have

$$J_F(\phi^{\mathsf{W}}) \ge \sup_{\theta \ge 0} \{ \frac{1}{2} \tau \theta - \frac{1}{2} \gamma^2 [e^{\theta} - (1+\theta)] \} > 0.$$

Lower-bounding $J_M(\phi^W)$ requires us to obtain a uniform bound on the probability $\mathsf{P}_q(\phi_n = 0)$ over $q \in \mathcal{Q}_n$. We apply Proposition 10 and Proposition 11. Using an argument similar to the proof in Theorem 1, we conclude that for any $\delta > 0$, and $\theta \in (0, 1]$, for large enough n,

$$\log \mathsf{P}_{q}(\phi_{n}^{\mathsf{W}} = 0)$$

$$\leq \theta \tau_{n} + \Lambda_{q,S_{n}^{\mathsf{W}}}(-\theta)$$

$$= \theta \tau_{n} - \frac{n^{2}}{m} [\frac{1}{2} \theta m \sum_{j=1}^{m} (q_{j} - p_{j})^{2} - \frac{1}{2} (m \sum_{j=1}^{m} q_{j}^{2}) (e^{-\theta} - (1 - \theta))](1 - \delta).$$

We need to upper-bound the right-hand side uniformly over all $q \in Q_n$. Using the inequalities $q_j^2 \leq 2p_j^2 + 2(p_j - q_j)^2$ and $e^{-\theta} - (1 - \theta) \leq \frac{1}{2}\theta^2$ for $\theta > 0$, we obtain

$$\begin{split} &\frac{m}{n^2}\log\mathsf{P}_q(\phi_n^\mathsf{W}=0)\\ \leq &\theta\frac{m\tau_n}{n^2}\\ &-[\frac{1}{2}\theta m \sum_{j=1}^m (q_j-p_j)^2 - \frac{1}{2}\theta^2 (m \sum_{j=1}^m p_j^2 + m \sum_{j=1}^m (q_j-p_j)^2)](1-\delta)\\ &+O(1)\\ &+O(1)\\ &= &\frac{1}{2}\theta[-(m \sum_{j=1}^m (q_j-p_j)^2)(1-\theta)\\ &+\theta(m \sum_{j=1}^m p_j^2)](1-\delta) + \theta\frac{m\tau_n}{n^2} + O(1). \end{split}$$

Applying $m \sum_{j=1}^{m} (q_j - p_j)^2 \ge 4\varepsilon^2$ and $m \sum_{j=1}^{m} p_j^2 \le \gamma^2$ leads to,

$$\frac{m}{n^2} \log[P_M(\phi_n^{\mathsf{W}})] \le \frac{1}{2} \theta [-4\varepsilon^2 (1-\theta) + \theta \gamma^2] (1-\delta) + \frac{m\tau_n}{n^2} + O(1).$$

Taking $\theta = (4\varepsilon^2(1-\delta) - 2\tau)/[(8\varepsilon^2 + 2\gamma^2)(1-\delta)]$, and taking the limit on both sides gives

$$J_M(\phi^{\mathsf{W}}) \ge \frac{1}{4} 4\varepsilon^2 \frac{4\varepsilon^2(1-\delta) - 2\tau}{(8\varepsilon^2 + 2\gamma^2)(1-\delta)}$$

Since this holds for all $\delta > 0$, and $2\tau < 4\varepsilon^2$, we conclude that

$$J_M(\phi^{\mathsf{W}}) \ge \frac{1}{4} 4\varepsilon^2 \frac{2\varepsilon^2 - \tau}{(8\varepsilon^2 + 2\gamma^2)(\frac{1}{2} + \tau/(4\varepsilon^2))} > 0.$$

Appendix D

PROOF OF THEOREM 2

We first give an outline of the proof: Consider any $\tau \in [0, \bar{\kappa}(\varepsilon)]$. Given $\delta > 0$, a sequence of events $\{B_{n,\tau,\delta}\}$ is constructed so that the following is satisfied:

(i) The probability of the event is close to the probability of false alarm:

$$\limsup_{n \to \infty} -\frac{m}{n^2} \log(\mathsf{P}_p(B_{n,\tau,\delta})) \le J_F^*(\tau) - \delta.$$
(71)

(ii) For any z_1^n satisfying $\{Z_1^n = z_1^n\} \subseteq B_{n,\tau,\delta}$, the following uniform bound on the likelihood ratio holds:

$$\sup_{q \in \mathcal{Q}_n} \frac{q^n}{p^n} (\boldsymbol{z}_1^n) \ge \exp\{-\frac{n^2}{m} (J_M^*(\tau) - J_F^*(\tau) + \delta)\}.$$
(72)

The lower-bound on P_M is then obtained from the following inequality:

$$P_{M}(\phi_{n})$$

$$\geq \sup_{q \in \mathcal{Q}_{n}} \mathsf{P}_{q}(\{\phi_{n} = 0\} \cap B_{n,\tau,\delta})$$

$$\geq \sup_{q \in \mathcal{Q}_{n}} \frac{q^{n}}{p^{n}}(\{\phi_{n} = 0\} \cap B_{n,\tau,\delta})\mathsf{P}_{p}(\{\phi_{n} = 0\} \cap B_{n,\tau,\delta}).$$
(73)

The first term on the right-hand side is lower-bounded in (72). The second term can be shown to have the same large deviations limit as that of $P_p(B_{n,\tau,\delta})$:

$$\mathsf{P}_{p}(\{\phi_{n}=0\}\cap B_{n,\tau,\delta}) \ge \mathsf{P}_{p}(B_{n,\tau,\delta}) - \mathsf{P}_{p}(\{\phi_{n}=1\}).$$
(74)

The inequality in (71) ensures that $P_p(\{\phi_n = 1\})$ is negligible comparing to $P_p(B_{n,\tau,\delta})$.

We now give the details of constructing the event $B_{n,\tau,\delta}$ and lower-bounding the likelihood ratio. The proof for $\varepsilon < 0.5$ and $\varepsilon \ge 0.5$ uses different constructions of distributions.

A. Construction of $B_{n,\tau,\delta}$

Define the event

$$B_{n,\tau,\delta} = \Big\{ \sum_{j=1}^{m} \mathbb{I}\{n\Gamma_{j}^{n}=1\} \ge n - (1+\tau+\delta)\frac{n^{2}}{m}, \\ \sum_{j=1}^{m} \mathbb{I}\{n\Gamma_{j}^{n}=2\} \ge \frac{1}{2}(1+\tau-\delta)\frac{n^{2}}{m} \Big\}.$$
(75)

The probability of the event $B_{n,\tau,\delta}$ has the following asymptotic approximation:

Lemma 10. For $\tau = 0$ and any $\delta > 0$,

$$\lim_{n \to \infty} \mathsf{P}_p(B_{n,\tau,\delta}) = 1.$$
(76)

For any τ, δ satisfying $\tau > \delta > 0$,

$$\lim_{n \to \infty} -\frac{m}{n^2} \log \mathsf{P}_p(B_{n,\tau,\delta}) = J_F^*(\tau - \delta).$$
(77)

Proof of Lemma 10: First consider the case where $\tau = 0$. Applying Theorem 1 with τ replaced by δ gives

$$\mathsf{P}_{p}\left\{\sum_{j=1}^{m}\mathbb{I}\{n\Gamma_{j}^{n}=1\}\leq n-(1+\delta)\frac{n^{2}}{m}\right\}=1-o(1).$$
(78)

The following asymptotic approximations on the expectation and variance of the statistic $\sum_{j=1}^{m} \mathbb{I}\{n\Gamma_{j}^{n} = 2\}$ follows from Lemma 6 and Lemma 8:

$$\begin{split} \mathsf{E}_p[\sum_{j=1}^m \mathbb{I}\{n\Gamma_j^n = 2\}] &= \frac{1}{2} \frac{n^2}{m} (1+o(1)), \\ \mathsf{Var}_p[\sum_{j=1}^m \mathbb{I}\{n\Gamma_j^n = 2\}] &= \frac{1}{2} \frac{n^2}{m} (1+o(1)). \end{split}$$

Applying Chebyshev's inequality leads to

$$\mathsf{P}_{p}\left\{\sum_{j=1}^{m} \mathbb{I}\{n\Gamma_{j}^{n}=2\} \le \frac{1}{2}\frac{n^{2}}{m}(1-\delta)\right\} = O(\frac{m}{n^{2}}).$$

The claim of this lemma for $\tau = 0$ follows from combining this inequality with (78).

Next consider the case where $\tau > 0$. We first obtain a large deviations characterization of

$$S^{(2)} := \sum_{j=1}^{m} \mathbb{I}\{n\Gamma_{j}^{n} = 2\}$$

by deriving an approximation to the logarithmic moment generating function. The steps are the same as those in the proof of Proposition 5. Again, we describe the main steps and highlight the difference. First, the estimate of the saddle point is different than that in (42) and (43). We have

$$\lambda_0 = n(1+w), w = -n \sum_j \nu_j^2 (e^{\theta} - 1)(1 + O(\frac{n}{m})).$$

Second, different from (44), we have the following expression of the moment generating function:

$$\mathsf{E}_{\nu}^{n}[\exp\{\theta S^{(2)}\}] = \frac{n!}{2\pi} \lambda_{0}^{-n} \operatorname{Re}[\int_{-\pi}^{\pi} h(\psi) d\psi]$$

where

$$h(\psi) = e^{-in\psi} \prod_{j=1}^{m} [\exp\{\lambda_0 \nu_j e^{i\psi}\} + \frac{1}{2}\lambda_0^2 e^{2i\psi}\nu_j^2(e^{\theta} - 1)]$$

= $e^{-in\psi} \exp\{ne^{i\psi} + O(\frac{n^2}{m})\}.$

Finally, the approximation of $\operatorname{Re}(H(0))$ is different from that in (49)

$$\operatorname{Re}(H(0)) = n(1+w) + \frac{1}{2}n^2(\sum_{j=1}^m \nu_j^2)(e^{\theta} - 1) + O(\frac{n^3}{m^2}).$$

The rest of the steps are the same as those in Proposition 5. We obtain

$$\Lambda_{\nu,S^{(2)}}(\theta) = \frac{1}{2} \frac{n^2}{m} \left(m \sum_{j=1}^m \nu_j^2 \right) (e^{-2\theta} - 1) + O(\frac{n^3}{m^2}) + O(1).$$
(79)

Applying the same steps as those for the characterization of $J_F(\phi^*)$ in Theorem 1, we have

$$\lim_{n \to \infty} -\frac{m}{n^2} \log \mathsf{P}_p \Big\{ \sum_{j=1}^m \mathbb{I}\{n\Gamma_j^n = 2\} \ge \frac{1}{2}(1+\tau-\delta)\frac{n^2}{m} \Big\}$$
$$= J_F^*(\tau-\delta).$$

Applying Theorem 1 with τ replaced by $\tau + \delta$, we obtain

$$\lim_{n \to \infty} -\frac{m}{n^2} \log \mathsf{P}_p \Big\{ \sum_{j=1}^m \mathbb{I}\{n\Gamma_j^n = 1\} \le n - (1 + \tau + \delta)\frac{n^2}{m} \Big\}$$
$$= J_F^*(\tau + \delta).$$

Note that $J_F^*(\tau+\delta) > J_F^*(\tau-\delta)$. Thus the probability that the first constraint in the definition of $B_{n,\tau,\delta}$ is violated is negligible comparing to the probability that the second constraint is satisfied. This shows that the probability of $B_{n,\tau,\delta}$ can be approximated by the probability that the second constraint in the definition of $B_{n,\tau,\delta}$ is satisfied. This leads to the claim of the lemma.

When $\varepsilon \ge 0.5$, we use the following construction of distributions: Let U_m denote the collection of all subsets of [m] whose cardinality is $\lfloor m(1-\varepsilon) \rfloor$. For each $\mathcal{U} \in U_m$, define the distribution

$$q_{\mathcal{U},j} = \begin{cases} \frac{1}{\lfloor m(1-\varepsilon) \rfloor}, & j \in \mathcal{U}; \\ 0, & j \in [m] \setminus \mathcal{U} \end{cases}$$

Consider the mixture $\bar{q}^n = \frac{1}{|U_m|} \sum_{\mathcal{U} \in U_m} q_{\mathcal{U}}^n$. The following bound on \bar{q}^n/p^n holds:

Lemma 11. Suppose $\varepsilon \ge 0.5$. For any sequence $\mathbf{z}_1^n = \{z_1, \ldots, z_n\}$ satisfying $\{\mathbf{Z}_1^n = \mathbf{z}_1^n\} \subseteq B_{n,\tau,\delta}$, the following holds:

$$\log\left(\frac{\bar{q}^n}{p^n}(\boldsymbol{z}_1^n)\right) \ge -\frac{1}{2m} [\bar{\kappa}(\varepsilon) - \log(1 + \bar{\kappa}(\varepsilon))(1 + \tau - \delta)] + O(\frac{n^3}{m^2})$$

Proof of Lemma 11: Let $S := \{j : j \text{ appears in } \mathbf{z}_1^n\}$. Let s = |S|. It follows from $\{\mathbf{Z}_1^n = \mathbf{z}_1^n\} \subseteq B_{n,\tau,\delta}$ that

$$n - \frac{1}{2}\frac{n^2}{m}(1 + \tau + 3\delta) \le s \le n - \frac{1}{2}\frac{n^2}{m}(1 + \tau - \delta).$$
(80)

The likelihood ratio $\frac{q_{ij}^n}{p^n}$ has the expression:

$$\frac{q_{\mathcal{U}}^n}{p^n}(\boldsymbol{z}_1^n) = (\frac{m}{\lfloor m(1-\varepsilon) \rfloor})^n \mathbb{I}_{\mathcal{S} \subseteq \mathcal{U}}$$

Thus,

$$\frac{\bar{q}^n}{p^n}(\boldsymbol{z}_1^n) = \left(\frac{m}{\lfloor m(1-\varepsilon) \rfloor}\right)^n \left(\frac{1}{|U_m|} \sum_{\mathcal{U} \in U_m} \mathbb{I}_{\mathcal{S} \subseteq \mathcal{U}}\right),\tag{81}$$

where

$$\frac{1}{|U_m|} \sum_{\mathcal{U} \in U_m} \mathbb{I}_{\mathcal{S} \subseteq \mathcal{U}} = \frac{\binom{m-s}{\lfloor m(1-\varepsilon) \rfloor - s}}{\binom{m}{\lfloor m(1-\varepsilon) \rfloor}}$$

Stirling's formula gives

$$\frac{\binom{m-s}{\lfloor m(1-\varepsilon)\rfloor-s}}{\binom{m}{\lfloor m(1-\varepsilon)\rfloor}}$$
$$=\left(\frac{\lfloor m(1-\varepsilon)\rfloor}{m}\right)^s \exp\left\{-\frac{1}{2}\frac{s^2}{m}\frac{\varepsilon}{1-\varepsilon} + O\left(\frac{k^3}{m^2}\right)\right\}(1+O\left(\frac{1}{m}\right)).$$

Substituting this into (81) leads to

$$\frac{\bar{q}^n}{p^n}(\boldsymbol{z}_1^n) = (1-\varepsilon)^s \exp\{-\frac{1}{2}\frac{s^2}{m}\frac{\varepsilon}{1-\varepsilon} + O(\frac{n^3}{m^2})\}(1+O(\frac{n}{m})).$$

The claim of this lemma follows from applying the inequality (80) and the fact that $\bar{\kappa}(\varepsilon) = \frac{\varepsilon}{1-\varepsilon}$ when $\varepsilon \ge 0.5$.

C. A lower-bound on the likelihood ratio for $\varepsilon < 0.5$

When $\varepsilon < 0.5$, we use the following construction of distributions: Let U_m denote the collection of all subsets of [m] whose cardinality is $\lfloor m/2 \rfloor$. For each set $\mathcal{U} \in U_m$, define the distribution $q_{\mathcal{U}}$ as

$$q_{\mathcal{U},j} = \begin{cases} \frac{1}{m} + \frac{\varepsilon}{\lfloor m/2 \rfloor}, & j \in \mathcal{U}; \\ \frac{1}{m} - \frac{\varepsilon}{\lceil m/2 \rceil}, & j \in [m] \setminus \mathcal{U}. \end{cases}$$

This collection of distributions can be obtained by taking the worst-case distribution q^* given in (21), and permuting the symbols in the alphabet [m].

Let $q_{\mathcal{U}}^n$ be the *n*-order product of $q_{\mathcal{U}}$. Define the following mixture distribution,

$$\bar{q}^n = \frac{1}{|U_m|} \sum_{\mathcal{U} \in U_m} q_{\mathcal{U}}^n.$$

Lemma 12. Suppose $\varepsilon < 0.5$. The following holds for any sequence z_1^n satisfying $\{Z_1^n = z_1^n\} \subseteq B_{n,\tau,\delta}$:

$$\log\left(\frac{\bar{q}^n}{p^n}(\boldsymbol{z}_1^n)\right) \ge -\frac{n^2}{2m} [\bar{\kappa}(\varepsilon) - \log(1 + \bar{\kappa}(\varepsilon))(1 + \tau - \delta)](1 + o(1)) \\ -\frac{n^2}{m} 2\delta \log(1 - 2\varepsilon).$$

Proof of Lemma 12: For simplicity of exposition we restrict to the case where m is even. Define

 $S_1 := \{j: j \text{ appears in } \boldsymbol{z}_1^n \text{ exactly } once\}, \\ S_2 := \{j: j \text{ appears in } \boldsymbol{z}_1^n \text{ exactly } twice\}.$

Denote their cardinality by $s_1 = |S_1|$, $s_2 = |S_2|$. It follows from $\{Z_1^n = z_1^n\} \subseteq B_{n,\tau,\delta}$ that

$$n \ge s_1 \ge n - \frac{n^2}{m}(1 + \tau + \delta), \quad s_2 \ge \frac{1}{2}\frac{n^2}{m}(1 + \tau - \delta).$$
 (82)

Consider any set $\mathcal{U} \in U_m$. Let $k_{\mathcal{U},1} = |\mathcal{U} \cap \mathcal{S}_1|$, and $k_{\mathcal{U},2} = |\mathcal{U} \cap \mathcal{S}_2|$. Then

$$\frac{q_{\mathcal{U}}^n}{p^n}(\boldsymbol{z}_1^n) \ge (1-2\varepsilon)^n (\frac{1+2\varepsilon}{1-2\varepsilon})^{k_{\mathcal{U},1}+2k_{\mathcal{U},2}}$$

Consequently,

$$\frac{\bar{q}^n}{p^n}(\boldsymbol{z}_1^n) \ge G(s_1, s_2) \tag{83}$$

where

$$G(s_{1}, s_{2})$$

$$:= \frac{1}{|U_{m}|} (1 - 2\varepsilon)^{n}$$

$$\sum_{k_{1}=1}^{s_{1}} \sum_{k_{2}=1}^{s_{2}} \left(\left(\frac{1 + 2\varepsilon}{1 - 2\varepsilon}\right)^{k} \left(\frac{1 + 2\varepsilon}{1 - 2\varepsilon}\right)^{2k_{2}} \\ |\{\mathcal{U} \in U_{m} : k_{\mathcal{U},1} = k_{1}, k_{\mathcal{U},2} = k_{2}\}| \right)$$

$$= \frac{1}{\binom{m}{(m/2)}} (1 - 2\varepsilon)^{n}$$

$$\sum_{k_{1}=1}^{s_{1}} \sum_{k_{2}=1}^{s_{2}} \left(\left(\frac{1 + 2\varepsilon}{1 - 2\varepsilon}\right)^{k} \left(\frac{1 + 2\varepsilon}{1 - 2\varepsilon}\right)^{2k_{2}} \\ \left(\frac{s_{1}}{k_{1}}\right) \binom{s_{2}}{k_{2}} \binom{m - (s_{1} + s_{2})}{m/2 - (k_{1} + k_{2})} \right) \right).$$
(84)

The summand on the right-hand side of (84) takes its maximum value approximately when

$$k_1 = \bar{k}_1 := \lceil \frac{1+2\varepsilon}{2} s_1 \rceil, k_2 = \bar{k}_2 := \lceil \frac{1}{2} (1 + \frac{4\varepsilon}{1+4\varepsilon^2}) \rceil.$$
(85)

We apply the Laplace method to approximate the summation: Denote

$$y(\Delta_1, \Delta_2) = \left(\frac{1+2\varepsilon}{1-2\varepsilon}\right)^{\bar{k}_1 + \Delta_1 + 2(\bar{k}_2 + \Delta_2)} \binom{s_1}{\bar{k}_1 + \Delta_1} \binom{s_2}{\bar{k}_2 + \Delta_2} \times \binom{m - (s_1 + s_2)}{m/2 - (\bar{k}_1 + \Delta_1 + \bar{k}_2 + \Delta_2)} / \binom{m}{m/2}.$$

Stirling's formula gives

$$\binom{m - (s_1 + s_2)}{\frac{m}{2} - (\bar{k}_1 + \Delta_1 + \bar{k}_2 + \Delta_2)} / \binom{m - (s_1 + s_2)}{\frac{m}{2} - (\bar{k}_1 + \bar{k}_2)}$$

$$= \exp\{1 + O(\frac{(\Delta_1 + \Delta_2)(\bar{k}_1 + \bar{k}_2)}{m}) + o(1)\}.$$
(86)

Let

$$y_1(\Delta_1) = \left(\frac{1+2\varepsilon}{1-2\varepsilon}\right)^{\Delta_1} \binom{s_1}{\bar{k}_1 + \Delta_1} / \binom{s_1}{\bar{k}_1},$$

$$y_2(\Delta_2) = \left(\frac{1+2\varepsilon}{1-2\varepsilon}\right)^{2\Delta_2} \binom{s_2}{\bar{k}_2 + \Delta_2} / \binom{s_2}{\bar{k}_2}.$$

Note that $y(\bar{k}_1, \bar{k}_2)$ is the largest summand. Keeping only the $\lceil \sqrt{s_1} \rceil \lceil \sqrt{s_2} \rceil$ number of terms in the summation in (83) whose index (k_1, k_2) is close to (\bar{k}_1, \bar{k}_2) , and applying (86), we obtain

$$\frac{\overline{q}^{n}}{p^{n}}(\boldsymbol{z}_{1}^{n}) \geq \sum_{\Delta_{1}=-\lceil\sqrt{s_{1}}\rceil}^{\lceil\sqrt{s_{1}}\rceil} \sum_{\Delta_{2}=-\lceil\sqrt{s_{2}}\rceil}^{\lceil\sqrt{s_{2}}\rceil} y(\Delta_{1},\Delta_{2})$$

$$= \left(\sum_{\Delta_{1}=-\lceil\sqrt{s_{1}}\rceil}^{\lceil\sqrt{s_{1}}\rceil} y_{1}(\Delta_{1})\right) \left(\sum_{\Delta_{2}=-\lceil\sqrt{s_{2}}\rceil}^{\lceil\sqrt{s_{2}}\rceil} y_{2}(\Delta_{2})\right) y(0,0)$$

$$\times \exp\{1+O(\frac{n^{\frac{3}{2}}}{m})\}.$$
(87)

We first approximate $\sum_{\Delta_1=-\lceil \sqrt{s_1} \rceil}^{\lceil \sqrt{s_1} \rceil} y_1(\Delta_1)$. Note that for $\Delta_1 > 0$,

$$\log(y_1(\Delta_1)) = \Delta_1 \log(\frac{1+2\varepsilon}{1-2\varepsilon}) + \sum_{t=1}^{\Delta_1} \log(\frac{s-\bar{k}_1-t}{\bar{k}_1+t}).$$

Approximating the above summation by integrals leads to

$$\log(y_1(\Delta_1)) = -\frac{1}{2}\left(\frac{1}{s_1 - \bar{k}_1} + \frac{1}{\bar{k}_1}\right)\Delta_1^2(1 + o(1)) + O(1).$$

Approximating the summation over Δ_1 using integrals, and applying the above approximation of $y_1(\Delta_1)$ leads to

$$\sum_{\Delta_1=-\lceil\sqrt{s_1}\rceil}^{\lceil\sqrt{s_1}\rceil} y_1(\Delta_1) = e^{O(1)} \int_{-\infty}^{\infty} e^{-\frac{1}{2}(\frac{1}{s_1-\bar{k}_1} + \frac{1}{\bar{k}_1})\Delta_1^2} d\Delta_1$$
$$= e^{O(1)} \sqrt{\frac{(s_1 - \bar{k}_1)\bar{k}_1}{s_1}} = e^{O(1)} \sqrt{s_1},$$

where the last equality follows from (85). A similar approximation for the summation over y_2 holds:

$$\sum_{\Delta_2 = -\lceil \sqrt{s_2} \rceil}^{\lceil \sqrt{s_2} \rceil} y_2(\Delta_2) = e^{O(1)} \sqrt{s_2}.$$

Substituting these into (84) gives

$$G(s_{1}, s_{2}) = e^{O(1)+O(\frac{n^{3/2}}{m})} \sqrt{s_{1}s_{2}} (1-2\varepsilon)^{n} (\frac{1+2\varepsilon}{1-2\varepsilon})^{\bar{k}_{1}} (\frac{1+2\varepsilon}{1-2\varepsilon})^{2\bar{k}_{2}} \times {\binom{s_{1}}{\bar{k}_{1}}} {\binom{s_{2}}{\bar{k}_{2}}} {\binom{m-(s_{1}+s_{2})}{m/2-(\bar{k}_{1}+\bar{k}_{2})}} / {\binom{m}{m/2}}.$$
(88)

Stirling's formula gives the following asymptotic approximations the combinatorial terms in (88):

$$\begin{pmatrix} s_1\\ \bar{k}_1 \end{pmatrix} = \frac{(1+2\varepsilon)^{-k_1}(1-2\varepsilon)^{k_1-s_1}2^{s_1}}{\sqrt{2\pi\bar{k}_1(s_1-\bar{k}_1)/s_1}} (1+o(1)), \\ \begin{pmatrix} s_2\\ \bar{k}_2 \end{pmatrix} = \frac{(1+2\varepsilon)^{-2\bar{k}_2}(1-2\varepsilon)^{2(\bar{k}_2-s_2)}}{\sqrt{2\pi\bar{k}_2(s_2-\bar{k}_2)/s_2}} \\ \times (1+4\varepsilon^2)^{s_2}2^{s_2}(1+o(1)), \\ \begin{pmatrix} m-(s_1+s_2)\\ m/2-(\bar{k}_1+\bar{k}_2) \end{pmatrix} = 2^{m-s_1-s_2} \exp\{-\frac{s_1^2(2\varepsilon)^2}{2m}(1+o(1))\} \\ \times \frac{\sqrt{2}}{\sqrt{\pi m}} (1+o(1)), \\ \begin{pmatrix} m\\ m/2 \end{pmatrix} = \frac{2^m}{\sqrt{2\pi m}} (1+o(1)).$$

Substituting these approximations and the value of \bar{k}_1 and \bar{k}_2 into (88) leads to

$$G(s_1, s_2) = (1 - 2\varepsilon)^{n - s_1 - 2s_2} \\ \times \exp\{-\frac{s_1^2(2\varepsilon)^2}{2m}(1 + o(1)) + s_2\log(1 + 4\varepsilon^2)\} \\ \times \exp\{O(1) + O(\frac{n^{3/2}}{m})\}.$$

Combining this with (82), (83) gives the claim of the lemma.

D. Proof of Theorem 2

Proof: Consider first the case $\tau > 0$. Consider any $\delta \in (0, \tau)$, and any test ϕ such that $J_F(\phi) \ge J_F^*(\tau)$. Applying (74) and Lemma 10, we obtain

$$\lim_{n \to \infty} -\frac{m}{n^2} \log \mathsf{P}_p(\{\phi_n = 0\} \cap B_{n,\tau,\delta}) = J_F^*(\tau - \delta).$$
(89)

When $\varepsilon \ge 0.5$, we apply (73), (89), and Lemma 11 to obtain

$$J_{M}(\phi)$$

$$\leq \frac{1}{2} [\bar{\kappa}(\varepsilon) - \log(1 + \bar{\kappa}(\varepsilon))(1 + \tau - \delta)] + J_{F}^{*}(\tau - \delta) \qquad (90)$$

$$= J_{M}^{*}(\tau - \delta) + r_{2}(\delta).$$

where r_2 again vanishes as $\delta \to 0$,

$$r_2(\delta) = \frac{1}{2} \left[-\delta \log(1 + \kappa(\varepsilon)) + (1 + \tau) \log(1 - \frac{\delta}{1 + \tau}) - \delta \log(1 + \tau - \delta) + \delta \right].$$

We have used the following explicit expressions of J_F^* and J_M^* :

$$J_{M}^{*}(\tau) = \frac{1}{2} [-\tau + (1+\tau) \log(1+\tau)],$$

$$J_{M}^{*}(\tau) = \frac{1}{2} [\bar{\kappa}(\varepsilon) - \tau + (1+\tau) \log(\frac{1+\tau}{1+\bar{\kappa}(\varepsilon)})].$$

Since (90) holds for any $\delta > 0$ and $J_M^*(\tau)$ is continuous, we conclude $J_M(\phi) \leq J_M^*(\tau)$. When $\varepsilon < 0.5$, we apply (73), (89), and Lemma 12 to obtain

$$J_{M}(\phi)$$

$$\leq \frac{1}{2} [\bar{\kappa}(\varepsilon) - \log(1 + \bar{\kappa}(\varepsilon))(1 + \tau - \delta) + 4\delta \log(1 - 2\varepsilon) + J_{F}^{*}(\tau - \delta)$$

$$= J_{M}^{*}(\tau - \delta) + r_{1}(\delta).$$
(91)

where

$$r_1(\delta) = \frac{1}{2} \left[-\delta \log(1 + \kappa(\varepsilon)) + (1 + \tau) \log(1 - \frac{\delta}{1 + \tau}) - \delta \log(1 + \tau - \delta) + \delta + 4\delta \log(1 - 2\varepsilon) \right]$$

Since the inequality (91) holds for any $\delta > 0$, $J_M^*(\tau)$ is continuous in τ , and $r_1(\delta) \to 0$ as $\delta \to 0$, we conclude that $J_M(\phi) \leq J_M^*(\tau)$.

The proof for the case where $\tau = 0$ is exactly the same as that for the case $\tau > 0$, except (76) is used in place of (77). We omit the details.

APPENDIX E

PROOF OF LEMMA 3, LEMMA 4 AND LEMMA 5 USED IN THE PROOF OF THEOREM 6

Proof of Lemma 3: Applying Lemma 6 to the distribution $q^* \in \mathcal{Q}_n$ given in (22) and (21) gives $\mathsf{E}_{q^*}[S_n^\mathsf{P}] = \mathsf{E}_p[S_n^\mathsf{P}] + \frac{n^2}{m}\kappa(\varepsilon)(1+o(1))$. It follows from Chebyshev's inequality that for $\tau_n > \mathsf{E}_p[S_n^\mathsf{P}] + \frac{n^2}{m}\bar{\kappa}(\varepsilon)$,

$$\mathsf{P}_{q^*}\{\phi_n^\mathsf{P}(\boldsymbol{Z}_1^n)=1\} \leq \frac{\mathsf{Var}_{q^*}[S_n^\mathsf{P}]}{(\tau_n - \mathsf{E}_p[S_n^\mathsf{P}] - \frac{n^2}{m}\bar{\kappa}(\varepsilon))^2}.$$

Thus, in order for $\lim_{n\to\infty} \mathsf{P}_{q^*}\{\phi_n^\mathsf{P}(\boldsymbol{Z}_1^n)=1\}=1$ to hold, we must have

$$\begin{aligned} (\tau_n - \mathsf{E}_p[S_n^\mathsf{P}] - \frac{n^2}{m}\bar{\kappa}(\varepsilon))^2 &\leq \mathsf{Var}_{q^*}[S_n^\mathsf{P}](1 + o(1)) \\ &= 2\frac{n^2}{m}(1 + \bar{\kappa}(\varepsilon))(1 + o(1)). \end{aligned}$$

where the last equality follows from Lemma 8. This leads to the claim of Lemma 3.

Proof of Lemma 4: Consider the statistic

$$\bar{S_n^{\mathsf{P}}} = S_n^{\mathsf{P}} - \frac{n}{m} \frac{(n\Gamma_1^n - np_1)^2}{np_1} = S_n^{\mathsf{P}} - 2\frac{n^2}{m}\bar{\kappa}(\varepsilon) + O(\frac{n}{\sqrt{m}}).$$

The conditional distribution of \bar{S}_n^{P} in the event A under p is the same as the distribution of $S_{n'}^{\mathsf{P}}$ under p', where the number of samples is $n' = n - \lfloor \frac{n\sqrt{2\bar{\kappa}(\varepsilon)}}{\sqrt{m}} \rfloor$ and p' is the uniform distribution over [m-1]. It then follows from Lemma 6 and Lemma 8 that

$$\begin{split} \mathsf{E}_p[\bar{S_n^\mathsf{P}}|A] &= \mathsf{E}_{p'}[S_{n'}^\mathsf{P}] = n - \lfloor \frac{n\sqrt{2\bar{\kappa}(\varepsilon)}}{\sqrt{m}} \rfloor + O(\frac{n^2}{m}),\\ \mathsf{Var}_p[\bar{S_n^\mathsf{P}}|A] &= \mathsf{Var}_{p'}[S_{n'}^\mathsf{P}] = 2\frac{n^2}{m}(1+o(1)). \end{split}$$

It then follows from Chebyshev's inequality, Lemma 6 and Lemma 8 that for large enough n,

$$\begin{split} \mathsf{P}_p \{ S_n^\mathsf{P} &\leq \mathsf{E}_p[S_n^\mathsf{P}] + \frac{n^2}{m} \bar{\kappa}(\varepsilon) + 2\frac{n}{\sqrt{m}} |A_n\} \\ &= \mathsf{P}_p \{ \bar{S}_n^\mathsf{P} + 2\frac{n^2}{m} \bar{\kappa}(\varepsilon) \leq n + \frac{n^2}{m} \bar{\kappa}(\varepsilon) + 2\frac{n}{\sqrt{m}} + O(\frac{n}{\sqrt{m}}) |A_n\} \\ &= \mathsf{P}_p \{ \bar{S}_n^\mathsf{P} \leq \mathsf{E}_p[\bar{S}_n^\mathsf{P}|A] - \frac{n^2}{m} \bar{\kappa}(\varepsilon) + O(\frac{n}{\sqrt{m}}) |A_n\} \\ &\leq \frac{2\frac{n^2}{m} (1 + O(\frac{n}{\sqrt{m}}))}{\left(\frac{n^2}{m} \bar{\kappa}(\varepsilon) + O(\frac{n}{\sqrt{m}})\right)^2} = O(\frac{m}{n^2}). \end{split}$$

Proof of Lemma 5: A simple combinatorial argument gives

$$\mathsf{P}_{p}\{A_{n}\} = \binom{n}{\lfloor n \frac{\sqrt{2\bar{\kappa}(\varepsilon)}}{\sqrt{m}} \rfloor} p_{1}^{\lfloor n \frac{\sqrt{2\bar{\kappa}(\varepsilon)}}{\sqrt{m}} \rfloor} (1-p_{1})^{n-\lfloor n \frac{\sqrt{2\bar{\kappa}(\varepsilon)}}{\sqrt{m}} \rfloor}.$$

Applying Stirling's formula and substituting $p_1 = \frac{1}{m}$ leads to

$$\mathsf{P}_{p}\{A_{n}\} = \exp\{-\frac{1}{2}\frac{n\sqrt{2\bar{\kappa}(\varepsilon)}}{\sqrt{m}}\log(m)(1+o(1))\}(1+o(1)).$$

The following approximation to the exponent the above equation follows from $m = o(\frac{n^2}{\log(n)^2})$ and $m = o(n^2)$:

$$\frac{n\sqrt{2\bar{\kappa}(\varepsilon)}}{\sqrt{m}}\log(m) = \frac{n\sqrt{2\bar{\kappa}(\varepsilon)}}{\sqrt{m}}o(2\log(n)) = o(\frac{n^2}{m}).$$

This leads to the claim of this lemma.

REFERENCES

- [1] D. Huang and S. Meyn, "Error exponents for composite hypothesis testing with small samples," in 2012 IEEE International Conference on Acoustics, Speech and Signal Processing (ICASSP), Mar. 2012, pp. 3261–3264.
- [2] —, "Optimality of coincidence-based goodness of fit test for sparse sample problems," in *Information Theory and Applications Workshop (ITA), 2012*, Feb. 2012, pp. 344–346.
- [3] A. R. Barron, "Uniformly powerful goodness of fit tests," *The Annals of Statistics*, vol. 17, no. 1, pp. 107 124, 1989.
- [4] H. B. Mann and A. Wald, "On the choice of the number of class intervals in the application of the chi square test," *The Annals of Mathematical Statistics*, vol. 13, no. 3, pp. 306 – 317, 1942.
- [5] L. Paninski, "A coincidence-based test for uniformity given very sparsely sampled discrete data," *IEEE Transactions on Information Theory*, vol. 54, no. 10, pp. 4750 4755, Oct. 2008.
- [6] E. J. G. Pitman, "Lecture notes on nonparametric statistical inference," 1949, Columbia University, New York.
- [7] H. Chernoff, "A measure of asymptotic efficiency for tests of a hypothesis based on the sum of observations," *The Annals of Mathematical Statistics*, vol. 23, no. 4, pp. 493 507, 1952.
- [8] J. L. Hodges and E. L. Lehmann, "The efficiency of some nonparametric competitors of the *t*-test," *The Annals of Mathematical Statistics*, vol. 27, no. 2, pp. 324 335, 1956.
- [9] R. R. Bahadur, "Stochastic comparison of tests," *The Annals of Mathematical Statistics*, vol. 31, no. 2, pp. 276 295, 1960.
- [10] A. DasGupta, Asymptotic Theory of Statistics and Probability. New York, NY, USA: Springer Verlag, 2008.
- [11] R. J. Serfling, Approximation Theorems of Mathematical Statistics. New York, NY, USA: Wiley, 1980.
- [12] M. P. Quine and J. Robinson, "Efficiencies of chi-square and likelihood ratio goodness-of-fit tests," *The Annals of Statistics*, vol. 13, no. 2, pp. 727 742, 1985.
- [13] P. Harremoes and I. Vajda, "On the Bahadur-efficient testing of uniformity by means of the entropy," *IEEE Transactions on Information Theory*, vol. 54, no. 1, pp. 321 331, Jan. 2008.
- [14] S. S. Wilks, "The large-sample distribution of the likelihood ratio for testing composite hypotheses," *The Annals of Mathematical Statistics*, vol. 9, pp. 60 62, 1938.
- [15] A. Wald, "Tests of statistical hypotheses concerning several parameters when the number of observations is large," *Transactions of the American Mathematical Society*, vol. 54, no. 3, pp. 426 – 482, 1943.
- [16] H. Chernoff, "On the distribution of the likelihood ratio," *The Annals of Mathematical Statistics*, vol. 25, no. 3, pp. 573 578, 1954.
- [17] P. Billingsley, *Statistical Inference for Markov Processes*. Chicago, IL, USA: University of Chicago Press, 1961.
- [18] P. Hall, "Chi squared approximations to the distribution of a sum of independent random variables," *The Annals of Probability*, vol. 11, no. 4, pp. 1028 1036, 1983.
- [19] B. S. Clarke and A. R. Barron, "Information-theoretic asymptotics of Bayes methods," *IEEE Transactions on Information Theory*, vol. 36, no. 3, pp. 453 471, May 1990.
- [20] W. Hoeffding, "Asymptotically optimal tests for multinomial distributions," *The Annals of Mathematical Statistics*, vol. 36, pp. 369 401, 1965.
- [21] I. Csiszár and G. Longo, "On the error exponent for source coding and for testing simple statistical hypotheses," *Studia Sci. Math. Hungar*, vol. 6, pp. 181 – 191, 1971.

- [22] M. S. Ermakov, "Asymptotic minimaxity of chi-square tests," Theory of Probability and its Applications, vol. 42, pp. 589 – 610, 1998.
- [23] S. K. Tumanyan, "Asymptotic distribution of the χ^2 criterion when the number of observations and number of groups increase simultaneously," *Theory of Probability and its Applications*, vol. 1, pp. 117 131, 1956.
- [24] G. P. Steck, "Limit theorems for conditional distributions," in University of California Publications in Statistics. University of California Press, 1957, vol. 2, pp. 237 – 284.
- [25] L. Holst, "Asymptotic normality and efficiency for certain goodness-of-fit tests," *Biometrika*, vol. 59, no. 1, pp. 137 145, 1972.
- [26] C. Morris, "Central limit theorems for multinomial sums," The Annals of Statistics, vol. 3, no. 1, pp. 165 188, 1975.
- [27] M. P. Quine and J. Robinson, "Normal approximations to sums of scores based on occupancy numbers," *The Annals of Probability*, vol. 12, no. 3, pp. 794 804, 1984.
- [28] J. Oosterhoff, "The choice of cells in chi-square tests," *Statistica Neerlandica*, vol. 39, no. 2, pp. 115 128, 1985.
- [29] V. M. Kruglov, "The asymptotic behavior of the Pearson statistic," *Theory of Probability and its Applications*, vol. 45, pp. 69 – 92, 2001.
- [30] G. Tusnady, "On asymptotically optimal tests," The Annals of Statistics, vol. 5, no. 2, pp. 385 393, 1977.
- [31] W. C. M. Kallenberg, "On moderate and large deviations in multinomial distributions," *The Annals of Statistics*, vol. 13, no. 4, pp. 1554 1580, 1985.
- [32] A. F. Ronzhin, "A theorem on large-deviation probabilities for decomposable statistics and its statistical application," *Mathematical Notes*, vol. 36, no. 4, pp. 800 – 807, 1984.
- [33] A. V. Kolodzei, "A theorem on probabilities of large deviations for decomposable statistics which do not satisfy the Cramér condition." *Discrete Mathematics & Applications*, vol. 15, no. 3, pp. 255 – 262, 2005.
- [34] S. K. Sirazhdinov, S. A. Mirakhmedov, and S. A. Ismatullaev, "Probabilities of large deviations for randomized divisible statistics in the multinomial scheme," *Theory of Probability and its Applications*, vol. 34, no. 4, pp. 645 – 657, 1989.
- [35] O. Goldreich and D. Ron, "On testing expansion in bounded-degree graphs," *Electronic Colloquium on Computational Complexity*, 2000, TR00-020.
- [36] T. Batu, E. Fischer, L. Fortnow, R. Kumar, R. Rubinfeld, and P. White, "Testing random variables for independence and identity," in *Proceedings of 42nd IEEE Symposium on Foundations of Computer Science*, Las Vegas, NV, USA, Oct. 2001, pp. 442 – 451.
- [37] Y. I. Medvedev, "Separable statistics in a polynomial scheme. I," *Theory of Probability and its Applications*, vol. 22, no. 1, pp. 1 15, 1977.
- [38] —, "Separable statistics in a polynomial scheme. II," *Theory of Probability and its Applications*, vol. 22, no. 3, pp. 607 615, 1978.
- [39] A. Orlitsky, N. P. Santhanam, and J. Zhang, "Universal compression of memoryless sources over unknown alphabets," *IEEE Transactions on Information Theory*, vol. 50, no. 7, pp. 1469 – 1481, Jul. 2004.
- [40] R. G. Gallager, Information Theory and Reliable Communication. Wiley, 1968.
- [41] B. G. Kelly, A. B. Wagner, T. Tularak, and P. Viswanath, "Classification of homogeneous data with large alphabets," *IEEE Transactions on Information Theory*, vol. 59, no. 2, pp. 782 – 795, Feb. 2013.
- [42] K. Pearson, "On the criterion that a given system of deviations from the probable in the case of a correlated system of variables is such that it can be reasonably supposed to have arisen from random sampling," *Philosophical Magazine Series 5*, vol. 50, no. 302, pp. 157 – 175, 1900.
- [43] T. Batu, L. Fortnow, R. Rubinfeld, W. D. Smith, and P. White, "Testing that distributions are close," in Proceedings of 41st Annual Symposium on Foundations of Computer Science, Redondo Beach, CA, USA, Nov. 2000, pp. 259 – 269.
- [44] P. Valiant, "Testing symmetric properties of distributions," in *Proceedings of the 40th Annual ACM symposium on Theory of Computing*. New York, NY, USA: ACM, 2008, pp. 383 392.
- [45] J. Ziv, "On classification with empirically observed statistics and universal data compression," *IEEE Transac*tions on Information Theory, vol. 34, no. 2, pp. 278 – 286, Mar. 1988.
- [46] M. Gutman, "Asymptotically optimal classification for multiple tests with empirically observed statistics," *IEEE Transactions on Information Theory*, vol. 35, no. 2, pp. 401 – 408, Mar. 1989.

- [47] J. Acharya, H. D. A. Jafarpour, A. Orlitsky, and S. Pan, "Competitive closeness testing," in *Proceedings of 24th Annual Conference on Learning Theory*, Budapest, Hungary, Jun. 2011, pp. 47–68.
- [48] A. B. Wagner, P. Viswanath, and S. R. Kulkarni, "Probability Estimation in the Rare-Events Regime," *IEEE Transactions on Information Theory*, vol. 57, no. 6, pp. 3207 3229, Jun. 2011.
- [49] N. P. Santhanam, A. Orlitsky, and K. Viswanathan, "New tricks for old dogs: Large alphabet probability estimation," in *Information Theory Workshop*, 2007. *ITW '07. IEEE*, Lake Tahoe, CA, USA, Sep. 2007, pp. 638 – 643.
- [50] A. Orlitsky, N. P. Santhanam, and J. Zhang, "Always Good Turing: Asymptotically optimal probability estimation," in *Proceedings of 44th Annual Symposium on Foundations of Computer Science*, Cambridge, MA, USA, Oct. 2003, pp. 179 – 188.
- [51] D. Huang and S. Meyn, "Classification with high-dimensional sparse samples," in *Proceedings of 2012 IEEE International Symposium on Information Theory*, Jul. 2012, pp. 2586 –2590.
- [52] J. Wright, A. Y. Yang, A. Ganesh, S. S. Sastry, and M. Yi, "Robust face recognition via sparse representation," *IEEE Transactions on Pattern Analysis and Machine Intelligence*, vol. 31, no. 2, pp. 210 – 227, Feb. 2009.
- [53] J. Unnikrishnan, H. Dayu, S. P. Meyn, A. Surana, and V. V. Veeravalli, "Universal and composite hypothesis testing via mismatched divergence," *IEEE Transactions on Information Theory*, vol. 57, no. 3, pp. 1587 – 1603, Mar. 2011.
- [54] D. Huang and S. Meyn, "Feature extraction for universal hypothesis testing via rank-constrained optimization," in *Information Theory Proceedings (ISIT)*, 2010 IEEE International Symposium on, Jun. 2010, pp. 1618 – 1622.
- [55] N. G. D. Bruijn, Asymptotic Methods in Analysis. New York, NY, USA: Dover Publications, 1981.
- [56] A. Dembo and O. Zeitouni, *Large Deviations Techniques and Applications*, 2nd ed., ser. Stochastic Modelling and Applied Probability. New York, NY, USA: Springer-Verlag, 1998.