

DISCRETE VARIATIONAL OPTIMAL CONTROL

FERNANDO JIMÉNEZ, MARIN KOBILAROV, AND DAVID MARTÍN DE DIEGO

ABSTRACT. This paper develops numerical methods for optimal control of mechanical systems in the Lagrangian setting. It extends the theory of discrete mechanics to enable the solutions of optimal control problems through the discretization of variational principles. The key point is to solve the optimal control problem as a variational integrator of a specially constructed higher-dimensional system. The developed framework applies to systems on tangent bundles, Lie groups, underactuated and nonholonomic systems with symmetries, and can approximate either smooth or discontinuous control inputs. The resulting methods inherit the preservation properties of variational integrators and result in numerically robust and easily implementable algorithms. Several theoretical and a practical examples, e.g. the control of an underwater vehicle, will illustrate the application of the proposed approach.

1. INTRODUCTION

The goal of this paper is to develop, from a geometric point of view, numerical methods for optimal control of Lagrangian mechanical systems. Our approach employs the theory of discrete mechanics and variational integrators [31] to derive both an integrator for the dynamics and an optimal control algorithm in a unified manner. This is accomplished through the discretization of the Lagrange-d'Alembert variational principle on manifolds. An integrator for the mechanics is derived using a standard Lagrangian function and virtual work done by control forces, while control optimality conditions are derived using a special Lagrangian defined on a higher-dimensional space which encodes the dynamics and a desired cost function. The resulting integration and optimization schemes are symplectic, respect the state space structure, and momentum preserving. These qualities are associated with numerical stability which motivate the development of practical algorithms that can be applied to robotic or aerospace vehicles.

The proposed framework is general and applies to unconstrained systems, as well systems with symmetries, underactuation, and nonholonomic constraints. In particular, our construction is appropriate for controlled Lagrangian systems that evolve on a general tangent bundle TQ with associated discrete state space $Q \times Q$, where Q is a differentiable manifold ([31, 35]). In addition we focus on underactuated systems evolving on a Lie group G ([4, 6, 18, 21]) that are applicable for systems consisting of rigid bodies. Finally, the theory extends to the more general principle bundle

This work has been partially supported by MEC (Spain) Grants MTM 2010-21186-C02-01, MTM2009-08166-E, and IRSES-project "Geomech-246981".

setting with discrete analog $Q \times Q \times G$ (or more generally $(Q \times Q)/G$) assuming that the action of a Lie group G of symmetry leaves the control system invariant ([9, 11, 19]).

The main idea is the following: we take an approximation of the Lagrange-d'Alembert principle for forced Lagrangian systems, which models control inputs and external forces such as gravity or drag. In principle, we admit the possibility of piecewise continuous control forces, as happens in real applications. We observe that the discrete equations of motion for this type of systems are interpreted as the discrete Euler-Lagrange equations of a new Lagrangian defined in an augmented discrete phase space. Next, we apply discrete variational calculus techniques to derive the discrete optimality conditions. After this, we recover two sequences of discrete controls modeling a piecewise control trajectory.

Additionally we show how to derive the equations for different reduced systems. We specifically develop numerical methods for systems on Lie groups that lead to practical algorithm implementation. One such example system—an underactuated underwater vehicle—is used to illustrate the developed methodology. The resulting algorithm is simple to implement and has the ability to quickly converge to a solution which is close to the optimal solution and to the true system dynamics. We also extend our techniques to more general reduced systems like optimal control problems in trivial principal bundles and we show how to introduce nonholonomic constraints in our framework.

Moreover, since we are reducing the optimality conditions to discrete Euler-Lagrange equations, the geometric preservation properties like symplectic-momentum preservation in the standard case or Poisson bracket and momentum preservation for reduced systems are automatically guaranteed using the results in [25, 31].

The paper is structured as follows: §2 introduces variational integrators. §3 formulates optimal control problems for Lagrangian systems defined on tangent bundles, in the continuous and discrete setting, and for both fully and underactuated systems. A simple control problem for a mechanical Lagrangian on \mathbb{R}^n illustrates these developments. In §4, discrete mechanics on Lie groups is introduced. Specifically, discrete Euler-Poincaré equations and their Hamiltonian version, the discrete Lie-Poisson equations, are obtained. Sections §5 and §8 develop the discretization procedure and the numerical aspects of the proposed approach. The developed algorithm is illustrated with an application to an unmanned underwater vehicle evolving on $SE(3)$. Finally, §7 deals with reduced systems on a trivial principal bundle and with nonholonomic mechanics.

2. DISCRETE MECHANICS AND VARIATIONAL INTEGRATORS

Let Q be a n -dimensional differentiable manifold with local coordinates (q^i) , $1 \leq i \leq n$. Denote by TQ its tangent bundle with induced coordinates (q^i, \dot{q}^i) . Given a Lagrangian function $L: TQ \rightarrow \mathbb{R}$ the Euler-Lagrange

equations are

$$\frac{d}{dt} \left(\frac{\partial L}{\partial \dot{q}^i} \right) - \frac{\partial L}{\partial q^i} = 0, \quad 1 \leq i \leq n. \quad (1)$$

These equations are a system of implicit second order differential equations. In the sequel, we will assume that the Lagrangian is **regular**, that is, the matrix $\left(\frac{\partial^2 L}{\partial \dot{q}^i \partial \dot{q}^j} \right)$ is non-singular. It is well known that the origin of these equations is variational (see [1, 30]).

Variational integrators retain this variational character and also some of main geometric properties of the continuous system, such as symplecticity and momentum conservation (see [12] and references therein).

In the following we will summarize the main features of this type of numerical integrators [31]. A **discrete Lagrangian** is a map $L_d : Q \times Q \rightarrow \mathbb{R}$, which may be considered as an approximation of the integral action defined by a continuous Lagrangian $L : TQ \rightarrow \mathbb{R}$: $L_d(q_0, q_1) \approx \int_0^h L(q(t), \dot{q}(t)) dt$ where $q(t)$ is a solution of the Euler-Lagrange equations for L , where $q(0) = q_0$ and $q(h) = q_1$ and $h > 0$ is enough small.

Remark 2.1. The Cartesian product $Q \times Q$ is equipped with an interesting differential structure, the Lie groupoid structure which allows us to extend the construction of variational calculus to another interesting situations (Lie groupoids). See [25] for more details.

Define the **action sum** $S_d : Q^{N+1} \rightarrow \mathbb{R}$, corresponding to the Lagrangian L_d by $S_d = \sum_{k=1}^N L_d(q_{k-1}, q_k)$, where $q_k \in Q$ for $0 \leq k \leq N$, and N is the number of steps. The discrete variational principle states that the solutions of the discrete system determined by L_d must extremize the action sum given fixed endpoints q_0 and q_N . By extremizing S_d over q_k , $1 \leq k \leq N-1$, we obtain the system of difference equations

$$D_1 L_d(q_k, q_{k+1}) + D_2 L_d(q_{k-1}, q_k) = 0, \quad (2)$$

or, in coordinates,

$$\frac{\partial L_d}{\partial x^i}(q_k, q_{k+1}) + \frac{\partial L_d}{\partial y^i}(q_{k-1}, q_k) = 0,$$

where $1 \leq i \leq n$, $1 \leq k \leq N-1$ and x, y denote the n -first and n -second variables of the function L respectively.

These equations are usually called the **discrete Euler–Lagrange equations**. Under some regularity hypotheses (the matrix $(D_{12} L_d(q_k, q_{k+1}))$ is regular), it is possible to define a (local) discrete flow $\Upsilon_{L_d} : Q \times Q \rightarrow Q \times Q$, by $\Upsilon_{L_d}(q_{k-1}, q_k) = (q_k, q_{k+1})$ from (2). Define the discrete Legendre transformations associated to L_d as

$$\begin{aligned} \mathbb{F}^- L_d : Q \times Q &\rightarrow T^*Q \\ (q_0, q_1) &\mapsto (q_0, -D_1 L_d(q_0, q_1)), \\ \mathbb{F}^+ L_d : Q \times Q &\rightarrow T^*Q \\ (q_0, q_1) &\mapsto (q_1, D_2 L_d(q_0, q_1)), \end{aligned}$$

and the discrete Poincaré–Cartan 2-form $\omega_d = (\mathbb{F}^+ L_d)^* \omega_Q = (\mathbb{F}^- L_d)^* \omega_Q$, where ω_Q is the canonical symplectic form on T^*Q . The discrete algorithm determined by Υ_{L_d} preserves the symplectic form ω_d , i.e., $\Upsilon_{L_d}^* \omega_d = \omega_d$.

Moreover, if the discrete Lagrangian is invariant under the diagonal action of a Lie group G , then the discrete momentum map $J_d: Q \times Q \rightarrow \mathfrak{g}^*$ defined by

$$\langle J_d(q_k, q_{k+1}), \xi \rangle = \langle D_2 L_d(q_k, q_{k+1}), \xi_Q(q_{k+1}) \rangle$$

is preserved by the discrete flow. Therefore, these integrators are symplectic-momentum preserving. Here, ξ_Q denotes the fundamental vector field determined by $\xi \in \mathfrak{g}$, where \mathfrak{g} is the Lie algebra of G . (See [31] for more details.)

3. DISCRETE OPTIMAL CONTROL ON TANGENT BUNDLES

Consider a mechanical system which configuration space is a n -dimensional differentiable manifold Q and which dynamics is determined by a Lagrangian $L: TQ \rightarrow \mathbb{R}$. The control forces are modeled as a mapping $f: TQ \times U \rightarrow T^*Q$, where $f(v_q, u) \in T_q^*Q$, $v_q \in T_qQ$ and $u \in U$, being U the control space. Observe that this last definition also covers configuration and velocity dependent forces such as dissipation or friction (see [35]). For greater generality we consider control variables that are only piecewise continuous to account for impulsive controls.

The motion of the mechanical system is described by applying the principle of **Lagrange-D'Alembert**, which requires that the solutions $q(t) \in Q$ must satisfy

$$\delta \int_0^T L(q(t), \dot{q}(t)) dt + \int_0^T f(q(t), \dot{q}(t), u(t)) \delta q(t) dt = 0, \quad (3)$$

where (q, \dot{q}) are the local coordinates of TQ and where we consider arbitrary variations $\delta q \in T_{q(t)}Q$ with $\delta q(0) = 0$ and $\delta q(T) = 0$ (since we are prescribing fixed initial and final conditions $(q(0), \dot{q}(0))$ and $(q(T), \dot{q}(T))$).

Given that we are considering an optimal control problem, the forces f must be chosen, if they exist, as the ones that extremize the **cost functional**:

$$\int_0^T C(q(t), \dot{q}(t), u(t)) dt, \quad (4)$$

where $C: TQ \times U \rightarrow \mathbb{R}$.

The optimal equations of motion can now be derived using Pontryagin maximum principle. Generally, it is not possible to explicitly integrate these equations and, consequently, it is necessary to apply a numerical method. In this work, using discrete variational techniques, we will first discretize the Lagrange-d'Alembert principle and then the cost functional. We obtain a numerical method that preserves some geometric features of the original continuous system as we will see in the sequel.

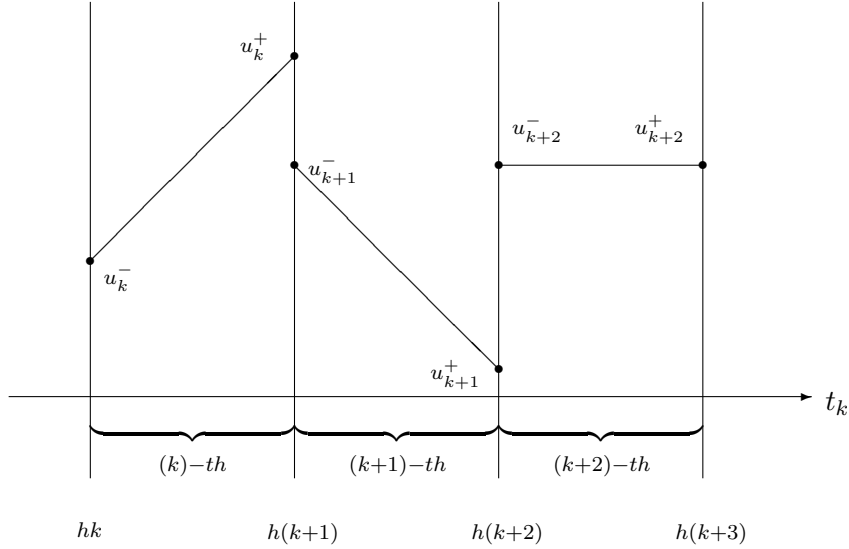
To discretize this problem we replace the tangent space TQ by the Cartesian product $Q \times Q$ and the continuous curves by sequences q_0, q_1, \dots, q_N (we are using N steps, with time step h fixed, in such a way $t_k = kh$ and $Nh = T$). The discrete Lagrangian $L_d: Q \times Q \rightarrow \mathbb{R}$ is constructed as an approximation of the action integral in a single time step (see [31]), that is

$$L_d(q_k, q_{k+1}) \approx \int_{kh}^{(k+1)h} L(q(t), \dot{q}(t)) dt.$$

We choose the following discretization for the external forces: $f_k^\pm : Q \times Q \times U \rightarrow T^*Q$, where $U \subset \mathbb{R}^m$, $m \leq n$, such that

$$\begin{aligned} f_k^-(q_k, q_{k+1}, u_k^-) &\in T_{q_k}^*Q, \\ f_k^+(q_k, q_{k+1}, u_k^+) &\in T_{q_{k+1}}^*Q. \end{aligned}$$

Observe that, as mentioned above, we have introduced the discrete controls as two different sequences $\{u_k^-\}$ and $\{u_k^+\}$. In the notation followed through this paper, the time interval between $[k, k+1]$ is denoted as the k -th interval, while the controls in k^+ and $(k+1)^-$ are denoted by u_k^+ and u_{k+1}^- respectively. This choice allows us to model piecewise continuous controls, admitting discrete jumps at the time steps $t_k = hk$. Our notation is completely depicted in the following figure:



Moreover, we have that

$$\begin{aligned} f_k^-(q_k, q_{k+1}, u_k^-) \delta q_k + f_k^+(q_k, q_{k+1}, u_k^+) \delta q_{k+1} &\approx \\ &\approx \int_{kh}^{(k+1)h} f(q(t), \dot{q}(t), u(t)) \delta q(t) dt \end{aligned}$$

where $(f_k^-(q_k, q_{k+1}, u_k^-), f_k^+(q_k, q_{k+1}, u_k^+)) \in T_{q_k}^*Q \times T_{q_{k+1}}^*Q$ (see [31]).

Therefore, we derive a **discrete version of the Lagrange-D'Alembert principle** given in (3):

$$\delta \sum_{k=0}^{N-1} L_d(q_k, q_{k+1}) + \sum_{k=0}^{N-1} (f_k^-(q_k, q_{k+1}, u_k^-) \delta q_k + f_k^+(q_k, q_{k+1}, u_k^+) \delta q_{k+1}) = 0,$$

for all variations $\{\delta q_k\}_{k=0, \dots, N}$ with $\delta q_k \in T_{q_k}Q$ such that $\delta q_0 = \delta q_N = 0$. From this principle is easy to derive the system of difference equations:

$$\begin{aligned} D_2 L_d(q_{k-1}, q_k) + D_1 L_d(q_k, q_{k+1}) \\ + f_{k-1}^+(q_{k-1}, q_k, u_{k-1}^+) + f_k^-(q_k, q_{k+1}, u_k^-) &= 0, \end{aligned} \quad (5)$$

where $k = 1, \dots, N - 1$. Equations (5) are called the **forced discrete Euler-Lagrange equations** (see [35]).

We can also approximate the cost functional (4) in a single time step h by

$$C_d(q_k, u_k^-, q_{k+1}, u_k^+) \approx \int_{kh}^{(k+1)h} C(q(t), \dot{q}(t), u(t)) dt,$$

yielding the **discrete cost functional**:

$$\sum_{k=0}^{N-1} C_d(q_k, u_k^-, q_{k+1}, u_k^+).$$

Observe that $C_d : Q \times U \times Q \times U \rightarrow \mathbb{R}$.

3.1. Fully-actuated Systems. In this section we assume the following condition

Definition 3.1. (Fully actuated discrete system) *We say that the discrete mechanical control system is fully actuated if the mappings*

$$\begin{aligned} f_k^-|_{(q_k, q_{k+1})} : U &\rightarrow T_{q_k}^* Q, & f_k^-|_{(q_k, q_{k+1})}(u) &= f_k^-(q_k, q_{k+1}, u), \\ f_k^+|_{(q_k, q_{k+1})} : U &\rightarrow T_{q_{k+1}}^* Q, & f_k^+|_{(q_k, q_{k+1})}(u) &= f_k^+(q_k, q_{k+1}, u), \end{aligned}$$

are both diffeomorphisms.

Define the momenta (see [31, 35])

$$\begin{aligned} p_k &= -D_1 L_d(q_k, q_{k+1}) - f_k^-(q_k, q_{k+1}, u_k^-), \\ p_{k+1} &= D_2 L_d(q_k, q_{k+1}) + f_k^+(q_k, q_{k+1}, u_k^+). \end{aligned} \quad (6)$$

Since both $f_k^\pm|_{(q_k, q_{k+1})}$ are diffeomorphisms we can express u_k^\pm in terms of $(q_k, p_k, q_{k+1}, p_{k+1})$ using (6) and (7). Next, we define a new Lagrangian $\mathcal{L}_d : T^*Q \times T^*Q \rightarrow \mathbb{R}$ by

$$\begin{aligned} \mathcal{L}_d(q_k, p_k, q_{k+1}, p_{k+1}) &= \\ &= C_d(q_k, (f_k^-|_{(q_k, q_{k+1})})^{-1}(-D_1 L_d - p_k), q_{k+1}, \\ &\quad (f_k^+|_{(q_k, q_{k+1})})^{-1}(-D_2 L_d + p_{k+1})). \end{aligned} \quad (8)$$

The system is fully-actuated, consequently the Lagrangian \mathcal{L}_d is well defined on the entire discrete space $T^*Q \times T^*Q$.

Now the discrete phase space is the Cartesian product $T^*Q \times T^*Q$ of two copies of the cotangent bundle. The definition (6), (7) gives us a matching of momenta (see [31]) which automatically implies

$$D_2 L_d(q_{k-1}, q_k) + f_{k-1}^+(q_{k-1}, q_k, u_{k-1}^+) = -D_1 L_d(q_k, q_{k+1}) - f_k^-(q_k, q_{k+1}, u_k^-),$$

$k = 1, \dots, N - 1$, which are the forced discrete Euler-Lagrange equations (5). In other words, the matching condition enforces that the momentum at time k should be the same when evaluated from the lower interval $[k - 1, k]$ or the upper interval $[k, k + 1]$. Consequently, along a solution curve there is a unique momentum at each time t_k , which can be called p_k .

The discrete Euler-Lagrange equations of motion for the Lagrangian $\mathcal{L}_d : T^*Q \times T^*Q \rightarrow \mathbb{R}$ are

$$D_3 \mathcal{L}_d(q_{k-1}, p_{k-1}, q_k, p_k) + D_1 \mathcal{L}_d(q_k, p_k, q_{k+1}, p_{k+1}) = 0, \quad (9)$$

$$D_4 \mathcal{L}_d(q_{k-1}, p_{k-1}, q_k, p_k) + D_2 \mathcal{L}_d(q_k, p_k, q_{k+1}, p_{k+1}) = 0. \quad (10)$$

In summary, we have obtained the discrete equations of motion for a fully-actuated mechanical optimal control problem as the discrete Euler-Lagrange equations for a Lagrangian defined on the product of two copies of the cotangent bundle. Therefore, all the preservation properties of the discrete equations (9) and (10) are now a direct consequence of the theory of variational integrators [31].

3.2. Example: optimal control problem for a mechanical Lagrangian with configuration space \mathbb{R}^n .

Consider the case $Q = \mathbb{R}^n$ and assume that M is an $n \times n$ constant and symmetric matrix. The mechanical Lagrangian $L : \mathbb{R}^{2n} \rightarrow \mathbb{R}$ is defined by $L(x, \dot{x}) = \frac{1}{2} \dot{x}^T M \dot{x} - V(x)$, where $V : \mathbb{R}^n \rightarrow \mathbb{R}$ is the potential function and $x \in \mathbb{R}^n$. The system is fully actuated and there exist no velocity constraints. The optimal control problem is typically in terms of boundary conditions $(x(0), \dot{x}(0))$ and $(x(T), \dot{x}(T))$ for a given final time T . Note that in the continuous setting we can define the momentum by the continuous Legendre transformation $FL : TQ \rightarrow T^*Q$, $(q, \dot{q}) \mapsto (q, p) : p = \frac{\partial L}{\partial \dot{x}}$, i.e. $p(t) = \dot{x}^T(t) M$. In consequence, we can define boundary constraints also in the phase space: $(x(0), p(0) = \dot{x}(0)^T M)$ and $(x(T), p(T) = \dot{x}(T)^T M)$.

We set the Trapezoidal discretization for the Lagrangian (see [12]), that is, $L_d(x_k, x_{k+1}) = \frac{h}{2} L(x_k, \frac{x_{k+1} - x_k}{h}) + \frac{h}{2} L(x_{k+1}, \frac{x_{k+1} - x_k}{h})$ where, as above, h is the fixed time step and x_1, x_2, \dots, x_N is a sequence of elements on \mathbb{R}^n . Our concrete discrete Lagrangian is

$$L_d(x_k, x_{k+1}) = \frac{1}{2h} (x_{k+1} - x_k)^T M (x_{k+1} - x_k) - \frac{h}{2} (V(x_k) + V(x_{k+1})).$$

The control forces are $f_k^-(x_k, x_{k+1}, u_k^-) \in T_{x_k}^* \mathbb{R}^n$ and $f_k^+(x_k, x_{k+1}, u_k^+) \in T_{x_{k+1}}^* \mathbb{R}^n$. For sake of clarity, we are going to fix the control forces in the following manner $f^\pm(x_k, x_{k+1}, u_k^\pm) = u_k^\pm$. Looking at equations (6) and (7) is easy to obtain the associated momenta p_k and p_{k+1} , namely

$$\begin{aligned} p_k &= \frac{1}{h} (x_{k+1} - x_k)^T M + \frac{h}{2} V_x(x_k)^T - u_k^-, \\ p_{k+1} &= \frac{1}{h} (x_{k+1} - x_k)^T M - \frac{h}{2} V_x(x_{k+1})^T + u_k^+. \end{aligned}$$

Let $C_d = \frac{h}{4} \sum_{k=0}^{N-1} [(u_k^-)^2 + (u_k^+)^2]$ be a discrete approximation of the cost function. Consequently, the Lagrangian over $T^* \mathbb{R}^n \times T^* \mathbb{R}^n$ is

$$\begin{aligned} \mathcal{L}_d(x_k, p_k, x_{k+1}, p_{k+1}) &= \\ &= \frac{1}{4} \sum_{k=0}^{N-1} \left(p_k - \left(\frac{x_{k+1} - x_k}{h} \right)^T M - \frac{h}{2} V_x(x_k)^T \right)^2 \\ &\quad + \frac{1}{4} \sum_{k=0}^{N-1} \left(p_{k+1} - \left(\frac{x_{k+1} - x_k}{h} \right)^T M + \frac{h}{2} V_x(x_{k+1})^T \right)^2, \end{aligned}$$

where V_x represents the derivative of V with respect to the variable x . Applying equations (9) and (10) to \mathcal{L}_d we obtain the following equations:

$$p_k - \left(\frac{x_{k+1} - x_{k-1}}{2h} \right)^T M = 0, \quad (11)$$

$$\begin{aligned} & \left(p_k - \left(\frac{x_{k+1} - x_k}{h} \right)^T M - \frac{h}{2} V_x(x_k)^T \right) \left(M - \frac{h^2}{2} V_{xx}(x_k)^T \right) \\ & - \left(p_k - \left(\frac{x_k - x_{k-1}}{h} \right)^T M + \frac{h}{2} V_x(x_k)^T \right) \left(M - \frac{h^2}{2} V_{xx}(x_k)^T \right) = 0, \end{aligned} \quad (12)$$

where both set of equations are defined for $k = 1, \dots, N-1$. It is quite clear that we could remove the p_k dependence in equation (12). However, we prefer to keep it in order to stress that the discrete variational Euler-Lagrange equations (9) and (10) are defined in $T^*Q \times T^*Q$ ($T^*\mathbb{R}^n \times T^*\mathbb{R}^n$ in the particular case we are considering in this example).

Expressions (11) and (12) give $2(N-1)n$ equations for the $2(N+1)n$ unknowns $\{x_k\}_{k=0}^N$, $\{p_k\}_{k=0}^N$. Nevertheless, the boundary conditions

$$\begin{aligned} x_0 &= x(0), \quad p_0 = p(0), \\ x_N &= x(T), \quad p_N = p(T), \end{aligned}$$

contribute $4n$ extra equations that convert eqs. (11) and (12) in a nonlinear root finding problem of $2(N-1)n$ and the same amount of unknowns.

3.3. Underactuated Systems. In this section, we examine the case of underactuated systems defined as follows:

Definition 3.2. (Underactuated discrete system) *We say that the discrete mechanical control system is underactuated if the mappings*

$$\begin{aligned} f_k^-|_{(q_k, q_{k+1})} : U &\rightarrow T_{q_k}^*Q, & f_k^-|_{(q_k, q_{k+1})}(u) &= f_k^-(q_k, q_{k+1}, u), \\ f_k^+|_{(q_k, q_{k+1})} : U &\rightarrow T_{q_{k+1}}^*Q, & f_k^+|_{(q_k, q_{k+1})}(u) &= f_k^+(q_k, q_{k+1}, u), \end{aligned}$$

are both embeddings, that is, they are one-to-one immersions that are homeomorphisms of U to its image.

Under this hypothesis we deduce that $\mathcal{M}_{(q_k, q_{k+1})}^- = f_k^-|_{(q_k, q_{k+1})}(U)$, $\mathcal{M}_{(q_k, q_{k+1})}^+ = f_k^+|_{(q_k, q_{k+1})}(U)$ are submanifolds of $T_{q_k}^*Q$ and $T_{q_{k+1}}^*Q$, respectively. Therefore, $f_k^\pm|_{(q_k, q_{k+1})}$ are diffeomorphisms onto its image. Moreover, $\dim \mathcal{M}_{(q_k, q_{k+1})}^- = \dim \mathcal{M}_{(q_k, q_{k+1})}^+ = \dim U$.

The set of admissible forces is restricted to the space $\mathcal{M}_{(q_k, q_{k+1})}^- \times \mathcal{M}_{(q_k, q_{k+1})}^+ \subset T_{q_k}^*Q \times T_{q_{k+1}}^*Q$. As a consequence, the set of admissible momenta defined in (6) and (7) satisfy

$$\begin{aligned} (q_k, -D_1 L_d(q_k, q_{k+1}) - p_k) &\in \mathcal{M}_{(q_k, q_{k+1})}^- \subset T_{q_k}^*Q, \\ (q_{k+1}, -D_2 L_d(q_k, q_{k+1}) + p_{k+1}) &\in \mathcal{M}_{(q_k, q_{k+1})}^+ \subset T_{q_{k+1}}^*Q. \end{aligned}$$

Thus, the Lagrangian function defined in (8) is restricted to these points only. Thus, it is necessary to apply constrained variational calculus to derive the corresponding equations (see [2]). This is typically performed by means

of constraint functions $\Phi_\alpha^-, \Phi_\alpha^+ : T^*Q \times T^*Q \rightarrow \mathbb{R}$, $1 \leq \alpha \leq n - \dim U$. Therefore the solutions of the optimal control problem are now viewed as the solutions of the discrete constrained problem determined by an extended Lagrangian \mathcal{L}_d and the constraints Φ_α^\pm . Since $f^\pm|_{(q_k, q_{k+1})}$ are embeddings, as established in definition (3.2), the number of constraints is determined by n minus the dimension of U . Note that the total number of constraints, Φ_α^\pm , is therefore $2(n - \dim U)$.

To solve this problem we introduce Lagrange multipliers $(\lambda_k^-)^\alpha, (\lambda_k^+)^\alpha$ and consider discrete variational calculus using the augmented Lagrangian

$$\begin{aligned} \tilde{\mathcal{L}}_d(q_k, p_k, \lambda_k^-, q_{k+1}, p_{k+1}, \lambda_k^+) &= \mathcal{L}_d(q_k, p_k, q_{k+1}, p_{k+1}) \\ &\quad + (\lambda_k^-)^\alpha \Phi_\alpha^-(q_k, p_k, q_{k+1}, p_{k+1}) \\ &\quad + (\lambda_k^+)^\alpha \Phi_\alpha^+(q_k, p_k, q_{k+1}, p_{k+1}). \end{aligned}$$

Observe that, in spite the constraints are functions of the Cartesian product of two copies of the cotangent bundle i.e. $\Phi_\alpha^\pm : T^*Q \times T^*Q \rightarrow \mathbb{R}$, neither Φ_α^- depends on p_{k+1} nor Φ_α^+ on p_k . The discrete Euler-Lagrange equations gives us the solutions of the underactuated problem.

Typically, the underactuated systems appear in an affine way that is

$$\begin{aligned} f_k^-(q_k, q_{k+1}, u_k^-) &= A_k^-(q_k, q_{k+1}) + B_k^-(q_k, q_{k+1})(u_k^-) \\ f_k^+(q_k, q_{k+1}, u_k^+) &= A_k^+(q_k, q_{k+1}) + B_k^+(q_k, q_{k+1})(u_k^+) \end{aligned}$$

where $A_k^-(q_k, q_{k+1}) \in T_{q_k}^*Q$, $A_k^+(q_k, q_{k+1}) \in T_{q_{k+1}}^*Q$. Moreover $B_k^-(q_k, q_{k+1}) \in \text{Lin}(U, T_{q_k}^*Q)$ and $B_k^+(q_k, q_{k+1}) \in \text{Lin}(U, T_{q_{k+1}}^*Q)$ are linear maps (we assume that U is a vector space and $\text{Lin}(E_1, E_2)$ is the set of all linear maps between E_1 and E_2). In consequence $B_k^-(q_k, q_{k+1})(u_k^-) \in T_{q_k}^*Q$ and $B_k^+(q_k, q_{k+1})(u_k^+) \in T_{q_{k+1}}^*Q$.

Then the constraints are deduced using the compatibility conditions:

$$\begin{aligned} \text{rank } B_k^- &= \text{rank} \left(B_k^- ; -D_1 L_d(q_k, q_{k+1}) - p_k - A_k^-(q_k, q_{k+1}) \right), \\ \text{rank } B_k^+ &= \text{rank} \left(B_k^+ ; -D_2 L_d(q_k, q_{k+1}) + p_{k+1} - A_k^+(q_k, q_{k+1}) \right), \end{aligned}$$

which imply constraints in (q_k, q_{k+1}, p_k) and (q_k, q_{k+1}, p_{k+1}) , respectively. The fact that $f_k^\pm|_{(q_k, q_{k+1})}$ are both embeddings implies furthermore that $\text{rank } B_k^- = \text{rank } B_k^+ = \dim U$.

4. DISCRETE OPTIMAL CONTROL ON LIE GROUPS

An indispensable tool in the study of mechanical systems is reduction theory. Therefore, in this work we consider its discrete analogue. This is precisely the motivating idea of the work by Moser and Veselov [34], i.e. to give a discrete analogue of Euler-Poincaré reduction. The approach is to reduce the standard second order Euler-Lagrange equations when the configuration space is a Lie group G to first order equations on the Lie algebra \mathfrak{g} .

Following the developments in § 2 assume that the Lagrangian defined by $L_d : G \times G \rightarrow \mathbb{R}$ is invariant so that

$$L_d(g_k, g_{k+1}) = L_d(\bar{g}g_k, \bar{g}g_{k+1})$$

for any element $\bar{g} \in G$ and $(g_k, g_{k+1}) \in G \times G$. According to this, we can define a reduced Lagrangian $l_d : G \rightarrow \mathbb{R}$ by

$$l_d(W_k) = L_d(e, g_k^{-1} g_{k+1})$$

where $W_k = g_k^{-1} g_{k+1}$ and e is the identity of the Lie group G .

The reduced action sum is given by

$$\begin{aligned} S_d : \quad G^{N-1} &\rightarrow \mathbb{R} \\ (W_0, \dots, W_{N-1}) &\mapsto \sum_{k=0}^{N-1} l_d(W_k). \end{aligned}$$

Taking variations of S_d and noting that

$$\delta W_k = -g_k^{-1}(\delta g_k)g_k^{-1}g_{k+1} + g_k^{-1}\delta g_{k+1} = -\eta_k W_k + W_k \eta_{k+1},$$

where $\eta_k = g_k^{-1}\delta g_k$, we arrive to the discrete Euler-Poincaré equations:

$$(r_{W_k}^* dl_d)(W_k) - (l_{W_{k-1}}^* dl_d)(W_{k-1}) = 0, \quad k = 1, \dots, N-1,$$

where $l : G \times G \rightarrow G$ and $r : G \times G \rightarrow G$ are respectively the left and the right translations of the group (see also [6]).

If we denote by $\mu_k = (r_{W_k}^* dl_d)(W_k)$ then the discrete Euler-Poincaré equations are rewritten as

$$\mu_{k+1} = \text{Ad}_{W_k}^* \mu_k, \quad (13)$$

where $\text{Ad} : G \times \mathfrak{g} \rightarrow \mathfrak{g}$ is the adjoint action of G on \mathfrak{g} . Typically this equations are known as the *discrete Lie-Poisson equations* (see [6, 28, 29]).

Consider a mechanical system determined by a Lagrangian $l : \mathfrak{g} \rightarrow \mathbb{R}$, where \mathfrak{g} is the Lie algebra of a Lie group G , which also is a n -dimensional vector space. The continuous external forces are defined as follows $f : \mathfrak{g} \times U \rightarrow \mathfrak{g}^*$. The motion of the mechanical system is described applying the following principle

$$\delta \int_0^T l(\xi(t)) dt + \int_0^T \langle f(\xi(t), u(t)), \eta(t) \rangle dt = 0, \quad (14)$$

for all variations $\delta \xi(t)$ of the form $\delta \xi(t) = \dot{\eta}(t) + [\xi(t), \eta(t)]$, where $\eta(t)$ is an arbitrary curve on the Lie algebra with $\eta(0) = 0$ and $\eta(T) = 0$ (see [30]). In addition $\langle \cdot, \cdot \rangle$ is the natural pairing between \mathfrak{g} and \mathfrak{g}^* . These equations give us the controlled Euler-Poincaré equations:

$$\frac{d}{dt} \left(\frac{\delta l}{\delta \xi} \right) = \text{ad}_\xi^* \left(\frac{\delta l}{\delta \xi} \right) + f,$$

where $\text{ad}_\xi \eta = [\xi, \eta]$.

The optimal control problem consists of minimizing a given **cost functional**:

$$\int_0^T C(\xi(t), u(t)) dt, \quad (15)$$

where $C : \mathfrak{g} \times U \rightarrow \mathbb{R}$.

Now, we consider the associated discrete problem. First we replace the Lie algebra \mathfrak{g} by the Lie group G and the continuous curves by sequences W_0, W_1, \dots, W_N (since the Lie algebra is the infinitesimal version of a Lie group, its proper discretization is consequently that Lie group [29, 31]).

The discrete Lagrangian $l_d : G \rightarrow \mathbb{R}$ is constructed as an approximation of the action integral, that is

$$l_d(W_k) \approx \int_{kh}^{(k+1)h} l(\xi(t)) dt.$$

Let define the discrete external forces in the following way: $f_k^\pm : G \times U \rightarrow \mathfrak{g}^*$, where $U \subset \mathbb{R}^m$ for $m \leq n = \dim \mathfrak{g}$. In consequence

$$\langle f_k^-(W_k, u_k^-), \eta_k \rangle + \langle f_k^+(W_k, u_k^+), \eta_{k+1} \rangle \approx \int_{kh}^{(k+1)h} \langle f(\xi(t), u(t)), \eta(t) \rangle dt,$$

where $(f_k^-(W_k, u_k^-), f_k^+(W_k, u_k^+)) \in \mathfrak{g}^* \times \mathfrak{g}^*$ and $\eta_k \in \mathfrak{g}$, for all k . In addition $\eta_0 = \eta_N = 0$ and $\langle \cdot, \cdot \rangle$ is the natural pairing between \mathfrak{g} and \mathfrak{g}^* .

For sake of simplicity we are sometimes going to omit the dependence on $G \times U$ of both f_k^+ and f_k^- .

Taking all the previous into account, we derive a **discrete version of the Lagrange-D'Alembert principle for Lie groups**:

$$\delta \sum_{k=0}^{N-1} l_d(W_k) + \sum_{k=0}^{N-1} (\langle f_k^-, \eta_k \rangle + \langle f_k^+, \eta_{k+1} \rangle) = 0, \quad (16)$$

for all variations $\{\delta W_k\}_{k=0, \dots, N-1}$ verifying the relation $\delta W_k = -\eta_k W_k + W_k \eta_{k+1}$ with $\{\eta_k\}_{k=1, \dots, N-1}$ an arbitrary sequence of elements of \mathfrak{g} which satisfies $\eta_0, \eta_N = 0$ (see [18, 21]).

From this principle is easy to derive the system of difference equations:

$$\begin{aligned} & l_{W_{k-1}}^* dl_d(W_{k-1}) - r_{W_k}^* dl_d(W_k) \\ & + f_{k-1}^+(W_{k-1}, u_{k-1}^+) + f_k^-(W_k, u_k^-) = 0, \end{aligned} \quad (17)$$

for $k = 1, \dots, N-1$, which are called the **controlled discrete Euler-Poincaré equations**.

The cost functional (15) is approximated by

$$C_d(u_k^-, W_k, u_k^+) \approx \int_{kh}^{(k+1)h} C(\xi(t), u(t)) dt, \quad (18)$$

yielding the **discrete cost functional**:

$$\mathcal{J} = \sum_{k=0}^{N-1} C_d(u_k^-, W_k, u_k^+). \quad (19)$$

Observe that now $C_d : U \times G \times U \rightarrow \mathbb{R}$.

4.1. Fully Actuated Systems. In the fully actuated case the mappings $f_k^\pm|_W : U \rightarrow \mathfrak{g}^*$ defined by $f_k^\pm|_W(u) = f_k^\pm(W, u)$ are diffeomorphisms for all $W \in G$, therefore, we can construct the Lagrangian $\mathcal{L}_d : \mathfrak{g}^* \times G \times \mathfrak{g}^* \rightarrow \mathbb{R}$ by

$$\begin{aligned} & \mathcal{L}_d(\nu_k, W_k, \nu_{k+1}) \\ & = C_d((f_k^-|_{W_k})^{-1}(r_{W_k}^* dl_d(W_k) - \nu_k), W_k, (f_k^+|_{W_k})^{-1}(-l_{W_k}^* dl_d(W_k) + \nu_{k+1})), \end{aligned} \quad (20)$$

where the variables $\nu_k, \nu_{k+1} \in \mathfrak{g}^*$ are defined by

$$\begin{aligned}\nu_k &= r_{W_k}^* dl_d(W_k) - f_k^-(W_k, u_k^-), \\ \nu_{k+1} &= l_{W_k}^* dl_d(W_k) + f_k^+(W_k, u_k^+),\end{aligned}\tag{21}$$

The discrete phase space $\mathfrak{g}^* \times G \times \mathfrak{g}^*$ is now a mixture of two copies of the Lie algebra \mathfrak{g}^* and a Lie group G . This is also an example of a Lie groupoid ([25]).

The discrete optimal control problem defined in (16) and (18) has been reduced to a Lagrangian one, with Lagrangian function $\mathcal{L}_d : \mathfrak{g}^* \times G \times \mathfrak{g}^* \rightarrow \mathbb{R}$. In consequence, we are able to apply discrete variational calculus to obtain the discrete equations of motion in the phase space $\mathfrak{g}^* \times G \times \mathfrak{g}^*$.

Let us show how to derive these equations from a variational point of view (see [25] for further details). Define first the discrete action sum

$$\mathcal{S}_d = \sum_{k=0}^{N-1} \mathcal{L}_d(\nu_k, W_k, \nu_{k+1}).$$

Consider sequences of the type $\{(\nu_k, W_k, \nu_{k+1})\}_{k=0, \dots, N-1}$ with boundary conditions: ν_0, ν_N and the composition $\bar{W} = W_0 W_1 \cdots W_{N-2} W_{N-1}$ fixed. Therefore an arbitrary variation of this sequence has the form

$$\{\nu_k(\epsilon), h_k^{-1}(\epsilon) W_k h_{k+1}(\epsilon), \nu_{k+1}(\epsilon)\}_{k=0, \dots, N-1},$$

with $\epsilon \in (-\delta, \delta) \in \mathbb{R}$ (both ϵ and $\delta > 0$ are real parameters) and $\nu_0(\epsilon) = \nu_0$, $\nu_k(0) = \nu_k$, $\nu_N(\epsilon) = \nu_N$, $h_k(\epsilon) \in G$ and $h_0(\epsilon) = h_N(\epsilon) = e$, for all ϵ . Additionally $h_k(0) = e$ for all k .

The critical points of the discrete action sum subjected to the previous boundary conditions are characterized by

$$\begin{aligned}0 &= \left. \frac{d}{d\epsilon} \right|_{\epsilon=0} \left(\sum_{k=0}^{N-1} \mathcal{L}_d(\nu_k(\epsilon), h_k^{-1}(\epsilon) W_k h_{k+1}(\epsilon), \nu_{k+1}(\epsilon)) \right) \\ &= \left. \frac{d}{d\epsilon} \right|_{\epsilon=0} \left\{ \mathcal{L}_d(\nu_0, W_0 h_1(\epsilon), \nu_1(\epsilon)) + \mathcal{L}_d(\nu_1(\epsilon), h_1^{-1}(\epsilon) W_1 h_2(\epsilon), \nu_2(\epsilon)) \right. \\ &\quad + \dots + \mathcal{L}_d(\nu_{N-2}(\epsilon), h_{N-2}^{-1}(\epsilon) W_{N-2} h_{N-1}(\epsilon), \nu_{N-1}(\epsilon)) \\ &\quad \left. + \mathcal{L}_d(\nu_{N-1}(\epsilon), h_{N-1}^{-1}(\epsilon) W_{N-1}, \nu_N) \right\}.\end{aligned}$$

Taking derivatives we obtain

$$\begin{aligned}0 &= \sum_{k=1}^{N-1} \left[l_{W_{k-1}}^* d\mathcal{L}_d|_{(\nu_{k-1}, \nu_k)}(W_{k-1}) - r_{W_k}^* d\mathcal{L}_d|_{(\nu_k, \nu_{k+1})}(W_k) \right] \delta h_k \\ &\quad + \sum_{k=1}^{N-1} \left[D_2 \mathcal{L}_d|_{(W_{k-1})}(\nu_{k-1}, \nu_k) + D_1 \mathcal{L}_d|_{(W_k)}(\nu_k, \nu_{k+1}) \right] \delta \nu_k,\end{aligned}$$

where $\mathcal{L}_d|_{(W)} : \mathfrak{g}^* \times \mathfrak{g}^* \rightarrow \mathbb{R}$ and $\mathcal{L}_d|_{(\nu, \nu')} : G \rightarrow \mathbb{R}$ are defined by $\mathcal{L}_d|_{(W)}(\nu, \nu') = \mathcal{L}_d|_{(\nu, \nu')}(W) = \mathcal{L}_d(\nu, W, \nu')$, where $W \in G$ and $\nu, \nu' \in \mathfrak{g}^*$. Since δh_k (which is defined as $\left. \frac{dh_k}{d\epsilon} \right|_{\epsilon=0}$) and $\delta \nu_k$ (which is defined as $\left. \frac{d\nu_k}{d\epsilon} \right|_{\epsilon=0}$), $k = 1, \dots, N-1$

are arbitrary, we deduce the following discrete equations of motion:

$$\begin{aligned} l_{W_{k-1}}^* d\mathcal{L}_d|_{(\nu_{k-1}, \nu_k)}(W_{k-1}) - r_{W_k}^* d\mathcal{L}_d|_{(\nu_k, \nu_{k+1})}(W_k) &= 0, \\ D_2 \mathcal{L}_d|_{(W_{k-1})}(\nu_{k-1}, \nu_k) + D_1 \mathcal{L}_d|_{(W_k)}(\nu_k, \nu_{k+1}) &= 0, \end{aligned} \quad (22)$$

for $k = 1, \dots, N-1$. Similarly to §3.1 we obtain the control inputs u_k^- and u_k^+ using (21).

4.2. Underactuated Systems. The underactuated case can now be considered by adding of constraints. Similarly to §3.3 underactuation restricts the control forces to lie in a subspace spanned by vectors $\{e^s\}$ of the basis $\{e^s, e^\sigma\}$ of \mathfrak{g}^* , where $\{s, \sigma\} = 1, \dots, n$. Then

$$\begin{aligned} f_k^-(W_k, u_k^-) &= a_k^-(W_k) + (b_k^-(W_k, u_k^-))_s e^s, \\ f_k^+(W_k, u_k^+) &= a_k^+(W_k) + (b_k^+(W_k, u_k^+))_s e^s, \end{aligned}$$

where $a_k^-(W_k), a_k^+(W_k) \in \mathfrak{g}^*$ and $(b_k^-(W_k, u_k^-))_s, (b_k^+(W_k, u_k^+))_s \in \mathbb{R}$, for all s . Additionally, the embedding condition implies that $\text{rank } b_k^- = \text{rank } b_k^+ = \dim U$. Then, taking the dual basis $\{e_s, e_\sigma\}$, we induce the following constraints:

$$\Phi_\sigma^-(\nu_k, W_k, \nu_{k+1}) = \langle r_{W_k}^* dl_d(W_k) - \nu_k - a_k^-(W_k), e_\sigma \rangle = 0, \quad (23a)$$

$$\Phi_\sigma^+(\nu_k, W_k, \nu_{k+1}) = \langle \nu_{k+1} - l_{W_k}^* dl_d(W_k) - a_k^+(W_k), e_\sigma \rangle = 0. \quad (23b)$$

Observe in (23) that, even though the constraints are functions $\Phi_\sigma^\pm : \mathfrak{g}^* \times G \times \mathfrak{g}^* \rightarrow \mathbb{R}$, neither Φ_σ^- depends on ν_{k+1} nor Φ_σ^+ on ν_k . Once we have defined the constraints we can implement the Lagrangian multiplier rule in order to solve the underactuated problem. Namely, we define the extended Lagrangian as:

$$\begin{aligned} \tilde{\mathcal{L}}_d(\nu_k, \lambda_k^-, W_k, \nu_{k+1}, \lambda_k^+) &= \mathcal{L}_d(\nu_k, W_k, \nu_{k+1}) \\ &\quad + (\lambda_k^-)^\sigma \Phi_\sigma^-(\nu_k, W_k, \nu_{k+1}) \\ &\quad + (\lambda_k^+)^\sigma \Phi_\sigma^+(\nu_k, W_k, \nu_{k+1}). \end{aligned} \quad (24)$$

Defining the discrete action sum

$$\mathcal{S}_d^{\text{under}} = \sum_{k=0}^{N-1} \tilde{\mathcal{L}}_d(\nu_k, \lambda_k^-, W_k, \nu_{k+1}, \lambda_k^+),$$

we obtain the underactuated discrete equations of motion

$$\begin{aligned} &l_{W_{k-1}}^* d\mathcal{L}_d|_{(\nu_{k-1}, \nu_k)}(W_{k-1}) - r_{W_k}^* d\mathcal{L}_d|_{(\nu_k, \nu_{k+1})}(W_k) \\ &\quad + l_{W_{k-1}}^* \left((\lambda_{k-1}^-)^\sigma d\Phi_\sigma^-|_{(\nu_{k-1}, \nu_k)}(W_{k-1}) + (\lambda_{k-1}^+)^\sigma d\Phi_\sigma^+|_{(\nu_{k-1}, \nu_k)}(W_{k-1}) \right) \\ &\quad - r_{W_{k-1}}^* \left((\lambda_k^-)^\sigma d\Phi_\sigma^-|_{(\nu_k, \nu_{k+1})}(W_k) + (\lambda_k^+)^\sigma d\Phi_\sigma^+|_{(\nu_k, \nu_{k+1})}(W_k) \right) = 0, \\ &D_2 \mathcal{L}_d|_{(W_{k-1})}(\nu_{k-1}, \nu_k) + D_1 \mathcal{L}_d|_{(W_k)}(\nu_k, \nu_{k+1}) + [(\lambda_{k-1}^+)^\sigma - (\lambda_k^-)^\sigma] e_\sigma = 0, \\ &\Phi_\sigma^-(\nu_k, W_k, \nu_{k+1}) = 0, \\ &\Phi_\sigma^+(\nu_k, W_k, \nu_{k+1}) = 0, \end{aligned} \quad (25)$$

where the subscripts (W_{k-1}) , (W_k) , (ν_{k-1}, ν_k) , (ν_k, ν_{k+1}) denoted variables that are fixed.

5. NUMERICAL METHODS FOR SYSTEMS ON LIE GROUPS

We now put the discrete optimal control equations (22) and (25) into a form suitable for algorithmic implementation. The numerical methods are constructed using the following guidelines:

- (1) good approximation of the dynamics and optimality,
- (2) avoid issues with local coordinates
- (3) guarantee for numerical robustness and convergence,
- (4) numerical efficiency.

The discrete mechanics approach provides an accurate approximation of the dynamics (requirement 1) through momentum and symplectic form preservation and good energy behavior. In addition, we will satisfy requirement 2 for systems on Lie groups by lifting the optimization to the Lie algebra through a retraction map that will be defined in this section. The resulting algorithms are numerically robust in the sense that there are no issues with coordinate singularities and the dynamics and optimality conditions remain close to their continuous counterparts even at big time steps. Yet, as with any other nonlinear optimization scheme it is difficult to formally claim that the algorithm will always converge (requirement 3). Nevertheless, in practice there are only isolated cases for underactuated systems that fail to converge. A remedy for such cases has been suggested in [18]. In general, the resulting algorithms require a small number of iterations, e.g. between 10 and 20 to converge (requirement 4).

The optimization variables W_k are regarded as small displacements on the Lie group. Thus, it is possible to express each term through a Lie algebra element that can be regarded as the averaged velocity of this displacement. This is accomplished using a **retraction map** $\tau : \mathfrak{g} \rightarrow G$ which is an analytic local diffeomorphism around the identity such that $\tau(\xi)\tau(-\xi) = e$, where $\xi \in \mathfrak{g}$. Two standard choices for τ are employed in this work: the exponential map, and the Cayley map.

Regarding ξ as a velocity we set the discrete Lagrangian $l_d : G \rightarrow \mathbb{R}$ to

$$l_d(W_k) = h l(\xi_k),$$

where $\xi_k = \tau^{-1}(g_k^{-1}g_{k+1})/h = \tau^{-1}(W_k)/h$. The difference $g_k^{-1}g_{k+1} \in G$, which is an element of a nonlinear space, can now be represented by the vector ξ_k in order to enable unconstrained optimization in the linear space \mathfrak{g} for optimal control purposes.

The variational principle will now be expressed in terms of the chosen map τ . The resulting discrete mechanics will thus involve the derivatives of the map which we define next (see also [7, 15, 18]):

Definition 5.1. Given a map $\tau : \mathfrak{g} \rightarrow G$, its **right trivialized tangent** $d\tau_\xi : \mathfrak{g} \rightarrow \mathfrak{g}$ and its **inverse** $d\tau_\xi^{-1} : \mathfrak{g} \rightarrow \mathfrak{g}$, are such that for $g = \tau(\xi) \in G$

and $\eta \in \mathfrak{g}$, the following holds

$$\begin{aligned}\partial_\xi \tau(\xi) \eta &= d\tau_\xi \eta \tau(\xi), \\ \partial_\xi \tau^{-1}(g) \eta &= d\tau_\xi^{-1}(\eta \tau(-\xi)).\end{aligned}$$

Using these definitions, variations $\delta\xi$ and δg are constrained by

$$\delta\xi_k = d\tau_{h\xi_k}^{-1}(-\eta_k + \text{Ad}_{\tau(h\xi_k)}\eta_{k+1})/h,$$

where $\eta_k = g_k^{-1}\delta g_k$, which is obtained by straightforward differentiation of $\xi_k = \tau^{-1}(g_k^{-1}g_{k+1})/h$.

The retraction map τ choices are:

a) The exponential map $\exp : \mathfrak{g} \rightarrow G$, defined by $\exp(\xi) = \gamma(1)$, with $\gamma : \mathbb{R} \rightarrow G$ in the integral curve through the identity of the vector field associated with $\xi \in \mathfrak{g}$ (hence, with $\dot{\gamma}(0) = \xi$). The right trivialized derivative and its inverse are defined by

$$\begin{aligned}\text{dexp}_x y &= \sum_{j=0}^{\infty} \frac{1}{(j+1)!} \text{ad}_x^j y, \\ \text{dexp}_x^{-1} y &= \sum_{j=0}^{\infty} \frac{B_j}{j!} \text{ad}_x^j y,\end{aligned}$$

where B_j are the Bernoulli numbers (see [12]). Typically, these expressions are truncated in order to achieve a desired order of accuracy.

b) The Cayley map $\text{cay} : \mathfrak{g} \rightarrow G$ is defined by $\text{cay}(\xi) = (e - \frac{\xi}{2})^{-1}(e + \frac{\xi}{2})$ and is valid for a general class of quadratic groups (see [12]) that include the groups of interest in this paper (e.g. $SO(3)$, $SE(2)$ and $SE(3)$). Its right trivialized derivative and inverse are defined by

$$\begin{aligned}\text{dcay}_x y &= (e - \frac{x}{2})^{-1} y (e + \frac{x}{2})^{-1}, \\ \text{dcay}_x^{-1} y &= (e - \frac{x}{2}) y (e + \frac{x}{2}).\end{aligned}$$

Next, the discrete forces and cost function are defined through a trapezoidal approximation, i.e.

$$f_k^\pm(\xi_k, u_k^\pm) = \frac{h}{2} f(\xi_k, u_k^\pm),$$

and

$$C_d(u_k^-, \xi_k, u_k^+) = \frac{h}{2} C(\xi_k, u_k^-) + \frac{h}{2} C(\xi_k, u_k^+),$$

respectively. With the choice of a retraction map and the trapezoidal rule the equations of motion (13) become

$$\begin{aligned}\mu_k - \text{Ad}_{\tau(h\xi_{k-1})}^* \mu_{k-1} &= \frac{h}{2} f(\xi_k, u_k^-) + \frac{h}{2} f(\xi_{k-1}, u_{k-1}^+), \\ \mu_k &= (d\tau_{h\xi_k}^{-1})^* \partial_\xi l(\xi_k), \\ g_{k+1} &= g_k \tau(h\xi_k),\end{aligned}$$

while the momenta defined in (21) take the form

$$\nu_k = \mu_k - \frac{h}{2} f(\xi_k, u_k^-), \quad (26)$$

$$\nu_{k+1} = \text{Ad}_{\tau(h\xi_k)}^* \mu_k + \frac{h}{2} f(\xi_k, u_k^+). \quad (27)$$

Finally, define the Lagrangian $\ell_d : \mathfrak{g}^* \times \mathfrak{g} \times \mathfrak{g}^* \rightarrow \mathbb{R}$ such that

$$\ell_d(\nu, \xi, \nu') = \mathcal{L}_d(\nu, \tau(h\xi), \nu').$$

Note that the Lagrangian is well-defined only on $\mathfrak{g}^* \times \mathfrak{U} \times \mathfrak{g}^*$, where $\mathfrak{U} \subset \mathfrak{g}$ is an open neighborhood around the identity for which τ is a diffeomorphism. To make the notation as simple as possible we retain the Lagrangian definition to the full space $\mathfrak{g}^* \times \mathfrak{g} \times \mathfrak{g}^*$.

The optimality conditions corresponding to (22) become

$$(\text{d}\tau_{-h\xi_{k-1}}^{-1})^* d\ell_d|_{(\nu_{k-1}, \nu_k)}(\xi_{k-1}) - (\text{d}\tau_{h\xi_k}^{-1})^* d\ell_d|_{(\nu_k, \nu_{k+1})}(\xi_k) = 0, \quad (28)$$

$$D_2 \ell_d|_{(\xi_{k-1})}(\nu_{k-1}, \nu_k) + D_1 \ell_d|_{(\xi_k)}(\nu_k, \nu_{k+1}) = 0, \quad (29)$$

for $k = 0, \dots, N-1$. Here, $\ell_d|_{(\xi)}(\nu, \nu') = \ell_d|_{(\nu, \nu')}(\xi) = \ell_d(\nu, \xi, \nu')$. Equations (28) and (29) can be also obtained from (22) employing Lemma 8.2 and Lemma 8.3 in Appendix A.

In the underactuated case we define

$$\begin{aligned} \tilde{\ell}_d(\nu, \xi, \nu', \lambda^-, \lambda^+) &= \mathcal{L}_d(\nu, \tau(h\xi), \nu') \\ &\quad + (\lambda^-)^\sigma \Phi_\sigma^-|_{(\nu, \nu')}(\tau(h\xi)) + (\lambda^+)^\sigma \Phi_\sigma^+|_{(\nu, \nu')}(\tau(h\xi)), \end{aligned} \quad (30)$$

and from (25) obtain the equations

$$\begin{aligned} (\text{d}\tau_{-h\xi_{k-1}}^{-1})^* d\tilde{\ell}_d|_{(\nu_{k-1}, \nu_k, \lambda_{k-1}^\pm)}(\xi_{k-1}) - (\text{d}\tau_{h\xi_k}^{-1})^* d\tilde{\ell}_d|_{(\nu_k, \nu_{k+1}, \lambda_k^\pm)}(\xi_k) &= 0, \\ D_2 \mathcal{L}_d|_{\tau(h\xi_{k-1})}(\nu_{k-1}, \nu_k) + D_1 \mathcal{L}_d|_{\tau(h\xi_k)}(\nu_k, \nu_{k+1}) + \lambda_{k-1}^+ - \lambda_k^- &= 0, \\ \Phi_\sigma^-|_{(\nu_k, \tau(h\xi_k), \nu_{k+1})} &= 0, \\ \Phi_\sigma^+|_{(\nu_k, \tau(h\xi_k), \nu_{k+1})} &= 0, \end{aligned} \quad (31)$$

where we employed the notation $\lambda^\pm := (\lambda^\pm)^\sigma e_\sigma$.

Boundary Conditions.: Establishing the exact relationship between the discrete and continuous momenta, μ_k and $\mu(t) = \partial_\xi l(\xi(t))$, respectively, is particularly important for properly enforcing boundary conditions that are given in terms of continuous quantities. The following equations relate the momenta at the initial and final times $t = 0$ and $t = T$ and are used to transform between the continuous and discrete representations:

$$\begin{aligned} \mu_0 - \partial_\xi l(\xi(0)) &= \frac{h}{2} f(\xi(0), u_0^-), \\ \partial_\xi l(\xi(T)) - \text{Ad}_{\tau(h\xi_{N-1})}^* \mu_{N-1} &= \frac{h}{2} f(\xi(T), u_N^+). \end{aligned}$$

which also corresponds to the relations $\nu_0 = \partial_\xi l(\xi(0))$ and $\nu_N = \partial_\xi l(\xi(T))$. These equations can also be regarded as structure-preserving **velocity boundary conditions**, i.e., for given fixed velocities $\xi(0)$ and $\xi(T)$.

The exact form of the previous equations depends on the choice of τ . This choice will also influence the computational efficiency of the optimization framework when the above equalities are enforced as constraints. The numerical procedure to compute the trajectory is summarized as follows:

Algorithm 5.2. Optimal control

Data: group G ; mechanical Lagrangian l ; control functions a, b ; cost function C ; final time T ; number of segments N .

- (1) *Input: boundary conditions $(g(0), \xi(0))$ and $(g(T), \xi(T))$.*
- (2) *Set momenta $\nu_0 = \partial_{\xi} l(\xi(0))$ and $\nu_N = \partial_{\xi} l(\xi(T))$*
- (3) *Solve for $(\xi_0, \dots, \xi_{N-1}, \nu_1, \dots, \nu_{N-1}, \lambda_1^{\pm}, \dots, \lambda_{N-1}^{\pm})$ the relations:*

$$\begin{cases} \text{equations (31) for all } k = 1, \dots, N-1, \\ \tau^{-1} (\tau(h\xi_{N-1})^{-1} \dots \tau(h\xi_0)^{-1} g(0)^{-1} g(T)) = 0 \end{cases}$$
- (4) *Output: optimal sequence of velocities ξ_0, \dots, ξ_{N-1} .*
- (5) *Reconstruct path g_0, \dots, g_N by $g_{k+1} = g_k \tau(h\xi_k)$ for $k = 0, \dots, N-1$.*

The solution is computed using root-finding procedure such as Newton's method. If the initial guess does not satisfy the dynamics we recommend to use a Levenberg-Marquardt algorithm which has slower but more robust convergence.

5.1. Example: optimal control effort. Consider a Lagrangian consisting of the kinetic energy only

$$l(\xi) = \frac{1}{2} \langle \mathbb{I}(\xi), \xi \rangle,$$

full unconstrained actuation, no potential or external forces and no velocity constraint. The map $\mathbb{I} : \mathfrak{g} \rightarrow \mathfrak{g}^*$ is called the inertia tensor and is assumed full rank.

In the fully actuated case we have $f(\xi_k, u_k^{\pm}) \equiv u_k^{\pm}$. We consider a minimum effort control problem, i.e.

$$C(\xi, u) = \frac{1}{2} \|u\|^2.$$

The optimal control problem for fixed initial and final states $(g(0), \xi(0))$ and $(g(T), \xi(T))$ can now be summarized as:

Compute: $\xi_{0:N-1}, u_{0:N}^{\pm}$,

minimizing: $\frac{h}{4} \sum_{k=0}^{N-1} (\|u_k^-\|^2 + \|u_k^+\|^2)$,

subject to:

$$\mu_0 - \mathbb{I}(\xi(0)) = \frac{h}{2} u_0^-,$$

$$\mu_k - \text{Ad}_{\tau(h\xi_{k-1})}^* \mu_{k-1} = h(u_k^- + u_{k-1}^+), \quad k = 1, \dots, N-1,$$

$$\mathbb{I}(\xi(T)) - \text{Ad}_{\tau(h\xi_{N-1})}^* \mu_{N-1} = \frac{h}{2} u_N^+,$$

$$\mu_k = (d\tau_{h\xi_k}^{-1})^* \mathbb{I}(\xi_k),$$

$$g_{k+1} = g_k \tau(h\xi_k), \quad k = 0, \dots, N-1,$$

$$\tau^{-1}(g_N^{-1} g(T)) = 0.$$

The optimality conditions for this problem are derived as follows. The Lagrangian becomes

$$\ell_d(\nu_k, \xi_k, \nu_{k+1}) = \frac{1}{4h} \sum_{k=0}^{N-1} \left(\|\nu_k - (d\tau_{h\xi_k}^{-1})^* \mathbb{I}(\xi_k)\|^2 + \|\nu_{k+1} - (d\tau_{-h\xi_k}^{-1})^* \mathbb{I}(\xi_k)\|^2 \right),$$

where the momentum has been computed according to

$$\nu_k = \frac{1}{2} \left((d\tau_{h\xi_k}^{-1})^* \mathbb{I}(\xi_k) + (d\tau_{-h\xi_{k-1}}^{-1})^* \mathbb{I}(\xi_{k-1}) \right), \quad (32)$$

Thus the optimality conditions become

$$\begin{aligned} (d\tau_{h\xi_k}^{-1})^* d\ell_d|_{(\nu_k, \nu_{k+1})}(\xi_k) - (d\tau_{-h\xi_{k-1}}^{-1})^* d\ell_d|_{(\nu_{k-1}, \nu_k)}(\xi_{k-1}) &= 0, \\ k &= 1, \dots, N-1, \end{aligned}$$

$$\tau^{-1}(\tau(h\xi_{N-1})^{-1} \dots \tau(h\xi_0)^{-1} g_0^{-1} g(T)) = 0.$$

It is important to note that these last two equations define $N \cdot n$ equations in the $N\dot{n}$ unknowns $\xi_{0:N-1}$. A solution can be found using nonlinear root finding. Once $\xi_{0:N}$ have been computed, is possible to obtain the final configuration g_N by reconstructing the curve by these velocities. Beside, the boundary condition $g(T)$ is enforced through the relation $\tau^{-1}(g_N^{-1} g(T)) = 0$ without the need to optimize over any of the configurations g_k .

5.2. Extension: the configuration-dependent case. The developed framework can be extended to a configuration-dependent Lagrangian $L : G \times \mathfrak{g} \rightarrow \mathbb{R}$, for instance defined in terms of a kinetic energy $K : \mathfrak{g} \rightarrow \mathbb{R}$ and potential energy $V : G \rightarrow \mathbb{R}$ according to

$$L(g, \xi) = K(\xi) - V(g),$$

where $g \in G$ and $\xi \in \mathfrak{g}$. The controlled Euler-Poincaré equations are in this case

$$\begin{aligned} \dot{\mu} - \text{ad}_\xi^* \mu &= -l_g^* \partial_g V(g) + f, \\ \mu &= \partial_\xi K(\xi), \\ \dot{g} &= g \xi, \end{aligned}$$

where the external forces are defined as $f : G \times \mathfrak{g} \times U \rightarrow \mathfrak{g}^*$. Our discretization choice $L_d : G \times G \rightarrow \mathbb{R}$ will be (recall that $\xi_k = \tau^{-1}(g_k^{-1} g_{k+1})/h$)

$$\begin{aligned} L_d(g_k, g_{k+1}) &= \frac{h}{2} L(g_k, \xi_k) + \frac{h}{2} L(g_{k+1}, \xi_k) \\ &= h K(\xi_k) - h \frac{V(g_k) + V(g_{k+1})}{2}, \end{aligned}$$

while the G -dependent discrete forces now become

$$f_k^-(g_k, \xi_k, u_k^-) = \frac{h}{2} f(g_k, \xi_k, u_k^-), \quad f_k^+(g_{k+1}, \xi_k, u_k^+) = \frac{h}{2} f(g_{k+1}, \xi_k, u_k^+).$$

This leads to the discrete equations

$$\begin{aligned}\mu_k - \text{Ad}_{\tau(h\xi_{k-1})}^* \mu_{k-1} &= -h l_{g_k}^* \partial_g V(g_k) \\ &+ \frac{h}{2} f(g_k, \xi_k, u_k^-) + \frac{h}{2} f(g_k, \xi_{k-1}, u_{k-1}^+), \\ \mu_k &= (\text{d}\tau_{h\xi_k}^{-1})^* \partial_\xi K(\xi_k), \\ g_{k+1} &= g_k \tau(h\xi_k).\end{aligned}$$

The momenta become

$$\begin{aligned}\nu_k &= \mu_k + \frac{h}{2} l_{g_k}^* \partial_g V(g_k) - \frac{h}{2} f(g_k, \xi_k, u_k^-), \\ \nu_{k+1} &= \text{Ad}_{\tau(h\xi_k)}^* \mu_k - \frac{h}{2} l_{g_{k+1}}^* \partial_g V(g_{k+1}) + \frac{h}{2} f(g_{k+1}, \xi_k, u_k^+).\end{aligned}$$

In consequence, we can define a discrete Lagrangian

$$\mathfrak{L}_d : \mathfrak{g}^* \times G \times \mathfrak{g} \times \mathfrak{g}^* \rightarrow \mathbb{R},$$

depending on the variables $(\nu_k, g_k, \xi_k, \nu_{k+1})$ which discrete equations of motion will be a mixture between (22) and (28), (29), namely

$$\begin{aligned}D_2 \mathfrak{L}_d|_{(g_{k-1}, \xi_{k-1})}(\nu_{k-1}, \nu_k) + D_1 \mathfrak{L}_d|_{(g_k, \xi_k)}(\nu_k, \nu_{k+1}) &= 0, \\ \left(l_{g_{k-1}}^* d \mathfrak{L}_d|_{(\nu_{k-1}, \xi_{k-1}, \nu_k)}(g_{k-1}) + r_{g_k}^* d \mathfrak{L}_d|_{(\nu_k, \xi_k, \nu_{k+1})}(g_k) \right) \\ + \left((\text{d}\tau_{h\xi_{k-1}}^{-1})^* d \mathfrak{L}_d|_{(\nu_{k-1}, g_{k-1}, \nu_k)}(\xi_{k-1}) - (\text{d}\tau_{h\xi_k}^{-1})^* d \mathfrak{L}_d|_{(\nu_k, g_k, \nu_{k+1})}(\xi_k) \right) &= 0.\end{aligned}$$

6. APPLICATIONS

6.1. Underwater Vehicle. We illustrate the developed algorithm with an application to a simulated unmanned underwater vehicle. Figure (1) shows the model equipped with five thrusters which produce forces and torques in all directions but the body-fixed “y”-axis. Since the input directions span only a five-dimensional subspace the problem is solved through the underactuated framework.

The vehicle configuration space is $G = SE(3)$. We make the identification $SE(3) \sim SO(3) \times \mathbb{R}^3$ using elements $R \in SO(3)$ and $x \in \mathbb{R}^3$ through

$$g = \begin{pmatrix} R & x \\ 0_{3 \times 3} & 1 \end{pmatrix}, \quad g^{-1} = \begin{pmatrix} R^T & -R^T x \\ 0_{3 \times 3} & 1 \end{pmatrix},$$

where $g \in SE(3)$. Elements of the Lie algebra $\xi \in \mathfrak{se}(3)$ are identified with body-fixed angular and linear velocities denoted $\omega \in \mathbb{R}^3$ and $v \in \mathbb{R}^3$, respectively, through

$$\xi = \begin{pmatrix} \hat{\omega} & v \\ 0_{3 \times 3} & 0 \end{pmatrix},$$

where the map $\hat{\cdot} : \mathbb{R}^3 \rightarrow \mathfrak{so}(3)$ is defined by

$$\hat{\omega} = \begin{pmatrix} 0 & -\omega_3 & \omega_2 \\ \omega_3 & 0 & -\omega_1 \\ -\omega_2 & \omega_1 & 0 \end{pmatrix}. \quad (33)$$

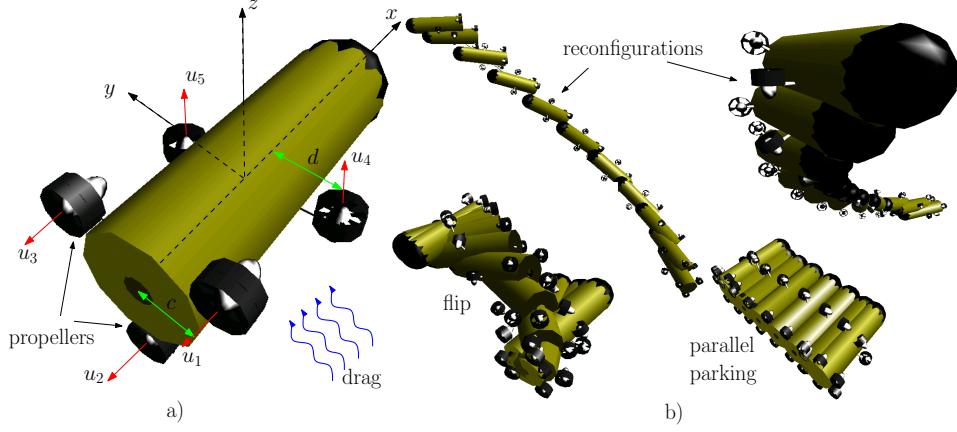


FIGURE 1. An underwater vehicle model (a) and a various computed optimal trajectories between chosen states (b). Only a few frames along the path are shown for clarity.

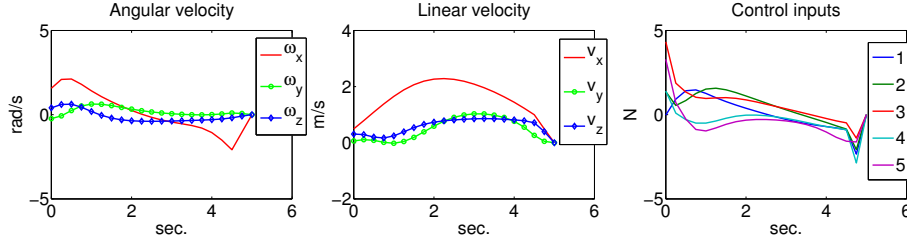


FIGURE 2. Details of the computed optimal path for the reconfiguration maneuver given in Figure (1).

The algorithm is thus implemented in terms of vectors in \mathbb{R}^6 rather than matrices in $\mathfrak{se}(3)$.

The map $\tau = \text{cay} : \mathfrak{se}(3) \rightarrow SE(3)$ is chosen, instead of the exponential, since it results in more computationally efficient implementation. It is defined by

$$\text{cay}(\xi) = \begin{pmatrix} \text{cay}(\hat{\omega}) & \text{dcay}_{\omega} v \\ 0 & 1 \end{pmatrix},$$

where $\text{cay} : \mathfrak{so}(3) \rightarrow SO(3)$ is given ¹ by

$$\text{cay}(\hat{\omega}) = \mathbf{I}_3 + \frac{4}{4 + \|\omega\|^2} \left(\hat{\omega} + \frac{\hat{\omega}^2}{2} \right), \quad (34)$$

where \mathbf{I}_n is the $n \times n$ identity matrix and $\text{dcay} : \mathbb{R}^3 \rightarrow \mathbb{R}^3$ is defined by

$$\text{dcay}_{\omega} = \frac{2}{4 + \|\omega\|^2} (2\mathbf{I}_3 + \hat{\omega}). \quad (35)$$

¹note that cay denotes a map to either $SO(3)$ or $SE(3)$ which should be clear from its argument.

The matrix representation of the right-trivialized tangent inverse $d\tau_{(\omega,v)}^{-1} : \mathbb{R}^3 \times \mathbb{R}^3 \rightarrow \mathbb{R}^3 \times \mathbb{R}^3$ becomes

$$[\text{dcay}_{(\omega,v)}^{-1}] = \begin{bmatrix} \mathbf{I}_3 - \frac{1}{2}\hat{\omega} + \frac{1}{4}\omega\omega^T & \mathbf{0}_3 \\ -\frac{1}{2}(\mathbf{I}_3 - \frac{1}{2}\hat{\omega})\hat{v} & \mathbf{I}_3 - \frac{1}{2}\hat{\omega} \end{bmatrix}. \quad (36)$$

The vehicle inertia tensor \mathbb{I} is computed assuming cylindrical mass distribution with mass $m = 3\text{kg}$. The control basis vectors are $\{e_s\}_{s=1}^5 = \{\mathbf{e}_1, \mathbf{e}_2, \mathbf{e}_3, \mathbf{e}_4, \mathbf{e}_5\}$, while the non-actuated direction is $e_\sigma = \mathbf{e}_6$, where \mathbf{e}_i is the i -th standard basis vector of \mathbb{R}^6 . The control functions take the form

$$\begin{aligned} b(W, u)_1 &= d(u_5 - u_4), \\ b(W, u)_2 &= c((u_1 + u_2)/2 - u_3), \\ b(W, u)_3 &= (c \sin \frac{\pi}{3})(u_2 - u_1), \\ b(W, u)_4 &= u_1 + u_2 + u_3, \\ b(W, u)_5 &= u_4 + u_5, \\ a(W) &= H\tau^{-1}(W), \end{aligned}$$

here H is a negative definite viscous drag matrix and the constants c, d are the lengths of the thrusting torque moment arms (see Figure 1).

We are interested in computing a minimum control effort trajectory between two given boundary states, i.e. conditions on both the configurations and velocities. Such a cost function is defined in §5.1. The optimal control problem is solved using equations (31). The computation is performed using Algorithm 5.2. Figure 2 shows the computed velocities and controls for the “reconfiguration” trajectory shown in Figure 1. The algorithm requires between 10-20 iterations depending on the boundary conditions and when applied to $N = 32$ segments.

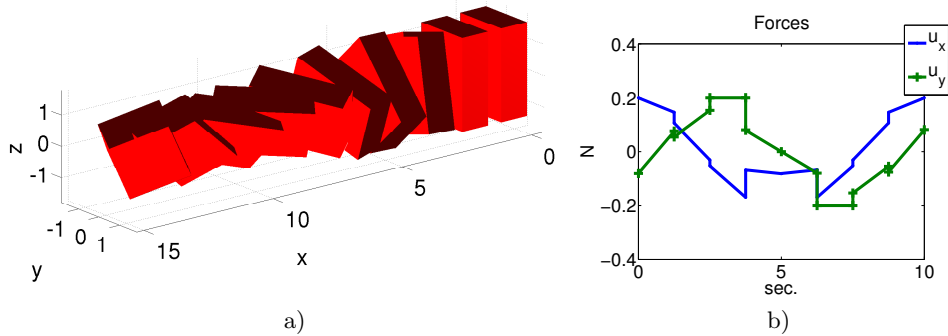


FIGURE 3. An optimal trajectory of an underactuated rigid body on $SO(3)$ (a). The body is controlled using two force inputs around the body-fixed x and y axes. An L_1 -control cost function results in a discontinuous optimal trajectory (b) which our algorithm can handle.

6.2. Discontinuous Control. One of the advantages of employing the discrete variational framework is the treatment of discontinuous control inputs as illustrated in §3. The nature of the control curve depends on the cost function. In the standard squared control effort case (i.e. L_2 control curve

norm employed in §6.1) the resulting control is smooth. Another cost function of interest is $\int_0^T \|u(t)\| dt$ (i.e. the L_1 control curve norm) which is typically imposed along with the constraints $u_{min} \leq u(t) \leq u_{max}$. This case results in a discontinuous optimal control curve. Our formulation can handle such problems easily since the terms u_k^- and u_k^+ are regarded as the forces before and after time t_k , respectively. A computed scenario of a rigid body actuated with two control torques around its principles axes of inertia (Fig. 3) illustrates the discontinuous case.

7. EXTENSIONS

The methods developed in the previous sections are easily adapted to other cases which are of great interest in real applications. In particular, this section will be devoted to the discussion of two important extensions: the case of optimal control problems for Lagrangians of the type $l : TM \times \mathfrak{g} \rightarrow \mathbb{R}$ (that is, reduction by symmetries on a trivial principal fiber bundle) and the case of nonholonomic systems. Here, M denotes a smooth manifold. Observe that the phase space $TM \times \mathfrak{g}$ unifies the previously studied cases of a tangent bundle and a Lie algebra.

The notion of principal fiber bundle is present in many locomotion and robotic systems [5, 8, 27]. When the configuration manifold is $Q = M \times G$, there exists a canonical splitting between variables describing the position and variables describing the orientation of the mechanical system. Then, we distinguish the pose coordinates $g \in G$ (the elements in the Lie algebra will be denoted by $\xi \in \mathfrak{g}$), and the variables describing the internal shape of the system, that is $x \in M$ (in consequence $(x, \dot{x}) \in TM$). Observe that the Lagrangians of the type $l : TM \times \mathfrak{g} \rightarrow \mathbb{R}$ mainly appears as reduction of Lagrangians of the type $L : T(M \times G) \rightarrow \mathbb{R}$, which are invariant under the action of the Lie group G . Under the identification $T(M \times G)/G \equiv TM \times \mathfrak{g}$ we obtain the reduced Lagrangian l . We first develop the discrete optimal control problem for systems in an unconstrained principle bundle setting in §7.1. Nonholonomic constraints are then added to treat the more general case of locomotion systems in §7.2.

7.1. Discrete Optimal Control on Principle Bundles. The discrete case is modeled by a Lagrangian $l_d : M \times M \times G \rightarrow \mathbb{R}$ which is an approximation of the action integral in one time step

$$l_d(x_k, x_{k+1}, W_k) \simeq \int_{hk}^{h(k+1)} l(x(t), \dot{x}(t), \xi(t)) dt,$$

where $(x_k, x_{k+1}) \in M \times M$ and $W_k \in G$. Again, we make an election for the discrete control forces $f_k^\pm : M \times M \times G \times U \rightarrow T^*M \times \mathfrak{g}^*$, where $U \subset \mathbb{R}^m$:

$$\begin{aligned} f_k^-(x_k, x_{k+1}, W_k, u_k^-) &= \left(\bar{f}_k^-(x_k, x_{k+1}, W_k, u_k^-), \hat{f}_k^-(x_k, x_{k+1}, W_k, u_k^-) \right), \\ f_k^+(x_k, x_{k+1}, W_k, u_k^+) &= \left(\bar{f}_k^+(x_k, x_{k+1}, W_k, u_k^+), \hat{f}_k^+(x_k, x_{k+1}, W_k, u_k^+) \right), \end{aligned}$$

here $\bar{f}_k^- \in T_{x_k}^*M \times \mathfrak{g}^*$ and $\bar{f}_k^+ \in T_{x_{k+1}}^*M \times \mathfrak{g}^*$ (more concretely $\bar{f}_k^- \in T_{x_k}^*M$, $\bar{f}_k^+ \in T_{x_{k+1}}^*M$, $\hat{f}_k^- \in \mathfrak{g}^*$, $\hat{f}_k^+ \in \mathfrak{g}^*$).

Similarly to the developments in § 3 and § 4.1 we can formulate the **discrete Lagrange-D'Alembert principle**:

$$\begin{aligned} \delta \sum_{k=0}^{N-1} l_d(x_k, x_{k+1}, W_k) &+ \sum_{k=0}^{N-1} \langle f_k^-, (\delta x_k, \eta_k) \rangle \\ &+ \sum_{k=0}^{N-1} \langle f_k^+, (\delta x_{k+1}, \eta_{k+1}) \rangle = 0, \end{aligned}$$

which can be rewritten as

$$\begin{aligned} \delta \sum_{k=0}^{N-1} l_d(x_k, x_{k+1}, W_k) &+ \sum_{k=0}^{N-1} \bar{f}_k^- \delta x_k + \sum_{k=0}^{N-1} \bar{f}_k^+ \delta x_{k+1} \\ &+ \sum_{k=0}^{N-1} \langle \hat{f}_k^-, \eta_k \rangle + \sum_{k=0}^{N-1} \langle \hat{f}_k^+, \eta_{k+1} \rangle = 0, \end{aligned}$$

for all variations $\{\delta x_k\}_{k=0}^N$ with $\delta x_k \in T_{x_k}M$ and $\delta x_0 = \delta x_N = 0$; also $\{\delta W_k\}_{k=0}^N$ with $\delta W_k \in T_{g_k}G$, such that $\delta W_k = -\eta_k W_k + W_k \eta_{k+1}$, being $\{\eta_k\}_{k=0}^N$ a sequence of independent elements of \mathfrak{g} such that $\eta_0 = \eta_N = 0$.

Applying variations in the last expression and rearranging the sum, we finally obtain the complete set of **forced discrete Euler-Lagrange equations**:

$$D_1 l_d(x_k, x_{k+1}, W_k) + D_2 l_d(x_{k-1}, x_k, W_{k-1}) + \bar{f}_k^- + \bar{f}_{k-1}^+ = 0, \quad (37)$$

$$l_{W_{k-1}}^* D_3 l_d(x_{k-1}, x_k, W_{k-1}) - r_{W_k}^* D_3 l_d(x_k, x_{k+1}, W_k) + \hat{f}_k^- + \hat{f}_{k-1}^+ = 0, \quad (38)$$

with $k = 1, \dots, N-1$. Since we are dealing with an optimal control problem, we introduce a discrete cost function $C_d : M \times G \times M \times U \times U \rightarrow \mathbb{R}$. As in previous cases, our objective is to extremize the following sum

$$\sum_{k=0}^{N-1} C_d(x_k, W_k, x_{k+1}, u_k^-, u_k^+),$$

subjected to equations (37) and (38). Let us initially restrict our attention to the case of fully actuated systems.

Definition 7.1. (Fully actuated discrete system) *We say that the discrete mechanical control system is fully actuated if the mappings*

$$\begin{aligned} f_k^-|_{(x_0, x_1, W_1)} : U &\rightarrow T_{x_0}^*M \times \mathfrak{g}^*, & f_k^-|_{(x_0, x_1, W_1)}(u) &= f_k^-(x_0, x_1, W_1, u), \\ f_k^+|_{(x_0, x_1, W_1)} : U &\rightarrow T_{x_1}^*M \times \mathfrak{g}^*, & f_k^+|_{(x_0, x_1, W_1)}(u) &= f_k^+(x_0, x_1, W_1, u) \end{aligned}$$

are both diffeomorphisms.

According to equations (37) and (38), we can introduce the momenta by means of the following discrete Legendre transforms:

$$\begin{aligned} p_k &= -D_1 l_d(x_k, x_{k+1}, W_k) - \bar{f}_k^-, \\ p_{k+1} &= D_2 l_d(x_k, x_{k+1}, W_k) + \bar{f}_k^+, \end{aligned}$$

$$\begin{aligned} \mu_k &= r_{W_k}^* D_3 l_d(x_k, x_{k+1}, W_k) - \hat{f}_k^-, \\ \mu_{k+1} &= l_{W_k}^* D_3 l_d(x_k, x_{k+1}, W_k) + \hat{f}_k^+. \end{aligned}$$

In the fully actuated case, is possible to find the value of all control forces in terms of $x_k, x_{k+1}, W_k, p_k, p_{k+1}, \mu_k, \mu_{k+1}$, that is:

$$u_k^- = u_k^-(x_k, x_{k+1}, W_k, p_k, \mu_k), \quad (39)$$

$$u_k^+ = u_k^+(x_k, x_{k+1}, W_k, p_{k+1}, \mu_{k+1}). \quad (40)$$

Replacing (39) and (40) into C_d , we finally obtain the discrete Lagrangian that completely describes our system:

$$\mathcal{L}_d : T^*M \times \mathfrak{g}^* \times G \times \mathfrak{g}^* \times T^*M \longrightarrow \mathbb{R}.$$

The associated **discrete cost functional** is

$$\mathcal{J}_d = \sum_{k=0}^{N-1} \mathcal{L}_d(x_k, p_k, \mu_k, W_k, \mu_{k+1}, x_{k+1}, p_{k+1}). \quad (41)$$

As usual, we take now variations in (41) in order to obtain the discrete Euler-Lagrange equations for our optimal control problem (with some abuse of notation we denote $\hat{Q}_k = (x_k, p_k, \mu_k, W_k, \mu_{k+1}, x_{k+1}, p_{k+1})$ the whole set of coordinates in the new phase space):

$$\begin{aligned} D_6 \mathcal{L}_d(\hat{Q}_{k-1}) + D_1 \mathcal{L}_d(\hat{Q}_k) &= 0, \\ D_7 \mathcal{L}_d(\hat{Q}_{k-1}) + D_2 \mathcal{L}_d(\hat{Q}_k) &= 0, \\ D_5 \mathcal{L}_d(\hat{Q}_{k-1}) + D_3 \mathcal{L}_d(\hat{Q}_k) &= 0, \\ l_{W_{k-1}}^* D_4 \mathcal{L}_d(\hat{Q}_{k-1}) - r_{W_k}^* D_4 \mathcal{L}_d(\hat{Q}_k) &= 0, \end{aligned}$$

together with the forced discrete Euler-Lagrange equations (37) and (38).

Typically, actuation is achieved by controlling only a subset of the shape variables. In our setting this can be regarded as **underactuation** – the mappings in definition 7.1 become embeddings. If this is the case, it is necessary to introduce constraints and apply constrained variational calculus as in § 3.2 and § 4.1.

7.2. Discrete Optimal Control of Nonholonomic Systems. This subsection is devoted to add nonholonomic constraints to the picture. Holonomic constraints might be considered as a particular case of the nonholonomic ones (see [23] for further details). With this extension it would be possible consider examples of optimal control of robotic vehicles. In the following we will expose the theoretical framework, leaving for future research the application to concrete examples.

A controlled discrete nonholonomic system on $M \times M \times G$ is given by the following quadruple (see [14, 20]):

- i) A **regular discrete Lagrangian** $l_d : M \times M \times G \rightarrow \mathbb{R}$.

- ii) A **discrete constraint embedded submanifold** \mathcal{M}_c of $M \times M \times G$.
- iii) A **constraint distribution**, \mathcal{D}_c , which is a vector subbundle of the vector bundle $\tau_{TM \times \mathfrak{g}} : TM \times \mathfrak{g} \rightarrow M$, such that $\dim \mathcal{M}_c = \dim \mathcal{D}_c$. Typically, there is a relation between the constraint distribution and the discrete constraint, since from \mathcal{M}_c we induce for every $x \in M$, the subspace $\mathcal{D}_c(x)$ of $T_x M \times \mathfrak{g}$ given by

$$\mathcal{D}_c(x) = T_{(x,x,e)} \mathcal{M}_c \cap (T_x M \times \mathfrak{g}),$$

where we are identifying $T_x M \times \mathfrak{g} \equiv 0_x \times T_x M \times T_e G$, with e being the identity element of the Lie group G .

- iv) The discrete control forces $f_k^\pm : \mathcal{M}_c \times U \rightarrow T^* M \times \mathfrak{g}^*$ where $U \subset \mathbb{R}^m$ (again, forces f_k^\pm split into \bar{f}_k^\pm and \hat{f}_k^\pm as in the previous section).

We have the following **discrete version of the Lagrange-D'Alembert principle for controlled nonholonomic systems**:

$$\begin{aligned} \delta \sum_{k=0}^{N-1} l_d(x_k, x_{k+1}, W_k) &+ \sum_{k=0}^{N-1} \langle f_k^-, (\delta x_k, \eta_k) \rangle \\ &+ \sum_{k=0}^{N-1} \langle f_k^+, (\delta x_{k+1}, \eta_{k+1}) \rangle = 0, \end{aligned}$$

for all variations $\{\delta x_k\}_{k=0}^N$, with $\delta x_0 = \delta x_N = 0$; and $\{\delta W_k\}_{k=0}^N$, such that $\delta W_k = -\eta_k W_k + W_k \eta_{k+1}$, being $\{\eta_k\}_{k=0}^N$, verifying $(\delta x_k, \eta_k) \in \mathcal{D}_c(x_k) \subseteq T_{x_k} M \times \mathfrak{g}$ such that $\eta_0 = \eta_N = 0$. Moreover, $(x_k, x_{k+1}, W_k) \in \mathcal{M}_c$, $k = 0, \dots, N-1$ (see [14]).

Take a basis of sections $\{(X^a, \tilde{\eta}^a)\}$ of the vector bundle $\tau_{\mathcal{D}_c} : \mathcal{D}_c \rightarrow M$, where $X^a \in \mathfrak{X}(M)$ and $\tilde{\eta}^a : M \rightarrow \mathfrak{g}$ for $a = 1, \dots, \text{rank}(\mathcal{D}_c)$. Hence, the equations of motion derived from the discrete Lagrange-D'Alembert principle for controlled nonholonomic systems are:

$$0 = \langle D_1 l_d(x_k, x_{k+1}, W_k) + D_2 l_d(x_{k-1}, x_k, W_{k-1}) + \bar{f}_k^- + \bar{f}_{k-1}^+, X^a(x_k) \rangle \quad (42)$$

$$+ \langle l_{W_{k-1}}^* D_3 l_d(x_{k-1}, x_k, W_{k-1}) - r_{W_k}^* D_3 l_d(x_k, x_{k+1}, W_k) + \hat{f}_k^- + \hat{f}_{k-1}^+, \tilde{\eta}^a(x_k) \rangle,$$

$$0 = \Psi^\alpha(x_k, x_{k+1}, W_k), \quad (43)$$

where $\Psi^\alpha(x_k, x_{k+1}, W_k) = 0$ are the constraints which locally determine \mathcal{M}_d .

In a more geometric way, we can write equations (42) and (43) as follows

$$\begin{aligned} 0 = (i_{\mathcal{D}_c})^* \Big(&D_1 l_d(x_k, x_{k+1}, W_k) + D_2 l_d(x_{k-1}, x_k, W_{k-1}) + \bar{f}_k^- + \bar{f}_{k-1}^+, \\ &l_{W_{k-1}}^* D_3 l_d(x_{k-1}, x_k, W_{k-1}) - r_{W_k}^* D_3 l_d(x_k, x_{k+1}, W_k) + \hat{f}_k^- + \hat{f}_{k-1}^+ \Big), \end{aligned}$$

where $(x_k, x_{k+1}, W_k) \in \mathcal{M}_c$ and $i_{\mathcal{D}_c} : \mathcal{D}_c \hookrightarrow TM \times \mathfrak{g}$ is the canonical inclusion.

Given a discrete cost function $C_d : U \times \mathcal{M}_c \times U \rightarrow \mathbb{R}$ and the optimal control problem is to minimize the action sum

$$\sum_{k=0}^{N-1} C_d(u_k^-, x_k, W_k, x_{k+1}, u_k^+)$$

subject to equations (42) and (43) and to some given boundary conditions. We next distinguish between the fully and under-actuated case using the following definition:

Definition 7.2. (Fully actuated nonholonomic discrete system) *We say that the discrete nonholonomic mechanical control system is fully actuated if the mappings*

$$\begin{aligned} F_k^-|_{(x_0, x_1, W_1)} : U &\rightarrow \mathcal{D}_c^*, & F_k^-|_{(x_0, x_1, W_1)}(u) &= (i_{\mathcal{D}_c})^*(f_k^-(x_0, x_1, W_1, u)), \\ F_k^+|_{(x_0, x_1, W_1)} : U &\rightarrow \mathcal{D}_c^*, & F_k^+|_{(x_0, x_1, W_1)}(u) &= (i_{\mathcal{D}_c})^*(f_k^+(x_0, x_1, W_1, u)), \end{aligned}$$

are both diffeomorphisms for all $(x_0, x_1, W_1) \in \mathcal{M}_c$.

Regarding equation (42) and its geometric redefinition just below, let introduce the following momenta:

$$\begin{aligned} \pi_k &= (i_{\mathcal{D}_c})^* \left(-D_1 l_d(x_k, x_{k+1}, W_k) - \bar{f}_k^-, r_{W_k}^* D_3 l_d(x_k, x_{k+1}, W_k) - \hat{f}_k^- \right), \\ \pi_{k+1} &= (i_{\mathcal{D}_c})^* \left(D_2 l_d(x_k, x_{k+1}, W_k) + \bar{f}_k^+, l_{W_k}^* D_3 l_d(x_k, x_{k+1}, W_k) + \hat{f}_k^+ \right), \end{aligned}$$

where both π_k and π_{k+1} belong to \mathcal{D}_c^* . In the fully actuated case, the value of all control forces can be completely determined in terms of $x_k, x_{k+1}, W_k, \pi_k, \pi_{k+1}$, where the coordinates (x_k, x_{k+1}, W_k) always belong to \mathcal{M}_c . Therefore we can re-express the cost function in terms of these variables and, in consequence, derive the discrete Lagrangian

$$\mathcal{L}_d : (\mathcal{D}_c^*)_{\tau_{\mathcal{D}_c^*} \times pr_1}(\mathcal{M}_c)_{pr_2 \times \tau_{\mathcal{D}_c^*}}(\mathcal{D}_c^*) \rightarrow \mathbb{R},$$

where $pr_i : \mathcal{M}_d \subseteq M \times M \times G \rightarrow M$ are the projections onto the first and second arguments and $\tau_{\mathcal{D}_c^*} : \mathcal{D}_c^* \rightarrow M$ the vector bundle projection.

Observe that we can consider this case as a constrained discrete variational problem taking an extension

$$\widetilde{\mathcal{L}}_d : \mathcal{D}_c^* \times G \times \mathcal{D}_c^* \rightarrow \mathbb{R}$$

of \mathcal{L}_d subjected to the constraints $\Psi^\alpha(x_k, x_{k+1}, W_k) = 0$.

Therefore, denoting $\hat{Q}_k = (x_k, \pi_k, W_k, x_{k+1}, \pi_{k+1})$ as the whole set of coordinates of the new phase space $\mathcal{D}_c^* \times G \times \mathcal{D}_c^*$, we deduce that the equations of motion are

$$\begin{aligned} D_4 \widetilde{\mathcal{L}}_d(\hat{Q}_{k-1}) + D_1 \widetilde{\mathcal{L}}_d(\hat{Q}_k) &= \lambda_\alpha^{k-1} D_2 \Psi^\alpha(x_{k-1}, x_k, W_{k-1}) \\ &\quad + \lambda_\alpha^k D_1 \Psi^\alpha(x_k, x_{k+1}, W_k), \end{aligned}$$

$$D_5 \widetilde{\mathcal{L}}_d(\hat{Q}_{k-1}) + D_2 \widetilde{\mathcal{L}}_d(\hat{Q}_k) = 0,$$

$$\begin{aligned} l_{W_{k-1}}^* D_3 \widetilde{\mathcal{L}}_d(\hat{Q}_{k-1}) - r_{W_k}^* D_3 \widetilde{\mathcal{L}}_d(\hat{Q}_k) &= \lambda_\alpha^{k-1} l_{W_{k-1}}^* D_3 \Psi^\alpha(x_{k-1}, x_k, W_{k-1}) \\ &\quad - \lambda_\alpha^k r_{W_k}^* D_3 \Psi^\alpha(x_k, x_{k+1}, W_k), \end{aligned}$$

$$\Psi^\alpha(x_k, x_{k+1}, W_k) = 0,$$

where λ_α^k are the Lagrange multipliers of the new constrained problem. The underactuated case can be handled by adding new constraints and applying discrete constrained variational calculus similarly to §4.

A natural framework that simplifies the previous construction is based on discrete mechanics on Lie groupoids [25]. The Lie groupoid structure generalizes the case of $Q \times Q$, the Lie group G and also many intermediate situations. In particular, many of the examples studied in this paper can be modeled using Lie groupoid techniques adapted to our formalism (see [16]).

8. CONCLUSIONS

This paper develops numerical methods for optimal control of Lagrangian mechanical systems defined on tangent bundles, Lie groups, trivial principal bundles, and nonholonomic systems. The proposed approach preserves the geometry and variational structure of mechanics through the discretization of the variational principles on manifolds. The key point is to solve the optimal control through discrete mechanics, i.e. by formulating the optimization as the solution of an action principle of a higher-dimensional system in a new Lagrangian phase space, i.e. $T^*Q \times T^*Q$ in the general case and $\mathfrak{g}^* \times G \times \mathfrak{g}^*$ in the Lie group case. The optimal control algorithm is then derived as a variational integrator subject to boundary conditions. We thus expect that both the dynamics and optimal control solutions will have accurate and stable numerical behavior (due to symplectic-momentum preservation) even at large time-steps (which allows for improved run-time efficiency).

Simulations of an underactuated underwater vehicle illustrate an application of the method. Yet, further numerical studies and comparisons would be necessary to exactly quantify the advantages and the limitations of the proposed algorithm. An important future direction is thus to study the convergence properties of the optimal control system. Convergence for general nonlinear systems is a complex issue. In this respect, it is interesting to note that the discrete mechanics and optimal control on Lie groups such as the example in using the Cayley map results in polynomial form without further approximation or Taylor series truncation. A useful future direction is then to study the regions of attraction of the numerical continuation using tools from algebraic geometry.

More generally, the theoretical framework introduced in §7 can serve as a basis for deriving algorithms for control systems such as multi-body locomotion systems or robotic vehicles with nonholonomic constraints. Furthermore, the developed classes of systems can be unified through the recently developed groupoid framework [14, 37]. Each of the considered product spaces (e.g. $Q \times Q$) can be regarded as a single groupoid space with equations of motion resulting from a single generalized discrete variational principle. This will enable the automatic solution of optimal control problems for various complex systems and a convenient unified framework for implementing practical optimization schemes such as [4, 18, 21, 35]. More importantly, this viewpoint can be used to apply standard discrete Lagrangian regularity conditions (e.g. [31]) to optimal control problems evolving on the groupoid space. This would provide a deeper insight into the solvability of the resulting optimization schemes.

APPENDIX A: LEMMAE

Lemma 8.1. (see [30]) *Let $g \in G$, $\lambda \in \mathfrak{g}$ and δf denote the variation of a function f with respect to its parameters. Assuming λ is constant, the following identity holds*

$$\delta(\text{Ad}_g \lambda) = -\text{Ad}_g [\lambda, g^{-1} \delta g],$$

where $[\cdot, \cdot] : \mathfrak{g} \times \mathfrak{g} \rightarrow \mathbb{R}$ denotes the Lie bracket operating or equivalently $[\xi, \eta] \equiv \text{ad}_\xi \eta$, for given $\eta, \xi \in \mathfrak{g}$.

Lemma 8.2. (see [7]) *The following identity holds*

$$\text{d}\tau_\xi \eta = \text{Ad}_{\tau(\xi)} \text{d}\tau_{-\xi} \eta,$$

for any $\xi, \eta \in \mathfrak{g}$.

Lemma 8.3. (see [7]) *The following identity holds*

$$\text{d}\tau_\xi^{-1} \eta = \text{d}\tau_{-\xi}^{-1} (\text{Ad}_{\tau(-\xi)} \eta),$$

for any $\xi, \eta \in \mathfrak{g}$.

REFERENCES

- [1] ABRAHAM R AND MARSDEN JE, “Foundations of Mechanics”. Addison-Wesley, Second Edition, Benjamin, New York, (1978).
- [2] BENITO R AND MARTÍN DE DIEGO D, “Discrete vakonomic mechanics.” J. Math. Phys. **46**(8), (2005).
- [3] BLOCH AM, “Nonholonomic Mechanics and Control”. Interdisciplinary Applied Mathematics Series **24**, Springer-Verlag New-York, (2003).
- [4] BLOCH AM, HUSSEIN I, LEOK M AND SANYAL AK, “Geometric structure-preserving optimal control of a rigid body”. Journal of Dynamical and Control Systems, **15**, (2009).
- [5] BLOCH AM, KRISHNAPRASAD PS, MARSDEN JE AND MURRAY R, “Nonholonomic mechanical systems with symmetry” Arch. Rational Mech. Anal. **136**, pp. 21-99, (1996).
- [6] BOBENKO AI AND SURIS YB, “Discrete Lagrangian reduction, discrete Euler-Poincaré equations and semidirect products”. Lett. Math. Phys. **49**, (1999).
- [7] BOU-RABEE N AND MARSDEN JE, “Hamilton-Pontryagin Integrators on Lie Groups: Introduction and Structure-Preserving Properties”. Foundations of Computational Mathematics, **9** (2), (2009).
- [8] BULLO F AND LEWIS AD, “Geometric control of mechanical systems: Modeling, Analysis, and Design for Simple Mechanical Control Systems”. Texts in Applied Mathematics, Springer Verlag, New York, (2005).
- [9] CORTÉS J, “Geometric, control and numerical aspects of nonholonomic systems”. Springer, (2002).
- [10] CORTÉS J AND MARTÍNEZ E, “Mechanical control systems on Lie algebroids”. IMA J. Math. Control. Inform. **21** (2004).
- [11] FERRARO S, IGLESIAS D, AND MARTÍN DE DIEGO D, “Momentum and energy preserving integrators for nonholonomic dynamics”. Nonlinearity, **21**, (2008).
- [12] HAIRER E, LUBICH C AND WANNER G, “Geometric Numerical Integration, Structure-Preserving Algorithms for Ordinary Differential Equations”. Springer Series in Computational Mathematics, **31** (2002), Springer-Verlag Berlin.
- [13] HUSSEIN I, LEOK M, SANYAL A AND BLOCH A, “A Discrete Variational Integrator for Optimal Control Problems on $SO(3)$ ”. Proceedings of the 45th IEEE Conference on Decision and Control, San Diego CA, (2006).
- [14] IGLESIAS D, MARRERO JC, MARTÍN DE DIEGO AND MARTÍNEZ E, “Discrete Nonholonomic Lagrangian Systems on Lie Groupoids”. Journal of Nonlinear Sciences **18** (2008).

- [15] ISERLES A, MUNTHER-KAAS H, NORSETT S AND ZANNA A, “Lie-group methods”. *Acta Numerica* (2005).
- [16] JIMÉNEZ F AND MARTÍN DE DIEGO D, “A geometric approach to Discrete mechanics for optimal control theory, Proceedings of the IEEE Conference on Decision and Control”. Atlanta, Georgia, USA, 2010.
- [17] KOBILAROV M, “Discrete Geometric Motion Control of Autonomous Vehicles”. Thesis, University of Southern California, Computer Science, (2008).
- [18] KOBILAROV M AND MARSDEN JE, “Discrete Geometric Optimal Control on Lie Groups”. *IEEE Transactions on Robotics*, (2010).
- [19] KOBILAROV M, MARSDEN JE AND SUKHATME GS, “Geometric discretization of non-holonomic systems with symmetries”. *Discrete and Continuous Dynamical Systems - Series S (DCDS-S)*, **5**, (2010).
- [20] KOBILAROV M, MARTÍN DE DIEGO D AND FERRARO S, “Simulating Nonholonomic Dynamics”. *Boletín de la Sociedad Española de Matemática Aplicada (SēMA)*, **50**, (2010).
- [21] LEE T, MCCLAMROCH N AND LEOK M, “Optimal control of a rigid body using geometrically exact computations on $SE(3)$ ”. *Proc. IEEE Conf. on Decision and Control*, (2006).
- [22] LEOK M, “Foundations of Computational Geometric Mechanics, Control and Dynamical Systems”. Thesis, California Institute of Technology, (2004). Available in <http://www.math.lsa.umich.edu/~mleok>.
- [23] LEYENDECKER S, OBER-BLÖBAUM S, MARSDEN JE AND ORTIZ M, “Discrete mechanics and optimal control for constrained systems”. *Optimal Control Appl. Methods*, **31(6)**, pp. 505-528, (2010).
- [24] MACKENZIE K, “General Theory of Lie Groupoids and Lie Algebroids” *London Mathematical Society Lecture Note Series: 213*, Cambridge University Press, (2005).
- [25] MARRERO JC, MARTÍN DE DIEGO D AND MARTÍNEZ E, “Discrete Lagrangian and Hamiltonian Mechanics on Lie groupoids”. *Nonlinearity* **19** (2006). Corrigendum: *Nonlinearity* **19** (2006).
- [26] MARRERO JC, MARTÍN DE DIEGO D AND STERN A, “Lagrangian submanifolds and discrete constrained mechanics on Lie groupoids”. Preprint, (2010).
- [27] MARSDEN JE AND OSTROWSKI J, “Symmetries in motion: Geometric foundations of motion control.” *Nonlinear Sci. Today*, (1998).
- [28] MARSDEN JE, PEKARSKY S AND SHKOLLER S, “Discrete Euler-Poincaré and Lie-Poisson equations”. *Nonlinearity* **12** (1999).
- [29] MARSDEN JE, PEKARSKY S AND SHKOLLER S, “Symmetry reduction of discrete Lagrangian mechanics on Lie groups”. *J. Geom. Phys.* **36** (1999).
- [30] MARSDEN JE AND RATIU TS, “Introduction to mechanics and symmetry”. *Texts in Applied Mathematics*, **17**. Springer-Verlag, New York, (1999).
- [31] MARSDEN JE AND WEST M, “Discrete Mechanics and variational integrators”. *Acta Numerica* **10**, (2001).
- [32] MARTÍNEZ E, “Reduction in optimal control theory”. *Rep. Math. Phys.* **53** (2004).
- [33] MARTÍNEZ E, “Lie algebroids in classical mechanics and optimal control”. *SIGMA Symmetry Integrability Geom. Methods Appl.* **3** (2007), (electronic).
- [34] MOSER J AND VESELOV AP, “Discrete versions of some classical integrable systems and factorization of matrix polynomials”. *Comm. Math. Phys.* **139**, (1991).
- [35] OBER-BLÖBAUM S, JUNGE O AND MARSDEN JE, “Discrete Mechanics and Optimal Control: an Analysis” *ESAIM Control Optim. Calc. Var.* **17**, (2011).
- [36] SAUNDERS D, “Prolongations of Lie groupoids and Lie algebroids”. *Houston J. Math.* **30** (3), (2004).
- [37] WEINSTEIN A, “Lagrangian Mechanics and groupoids”. *Fields Inst. Comm.* **7** (1996).

F. JIMÉNEZ: INSTITUTO DE CIENCIAS MATEMÁTICAS, CSIC-UAM-UC3M-UCM,
CAMPUS DE CANTOBLANCO, UAM, C/NICOLÁS CABRERA, 15 28049 MADRID, SPAIN
E-mail address: fernando.jimenez@icmat.es

M. KOBILAROV: CALIFORNIA INSTITUTE OF TECHNOLOGY, CONTROL AND DYNAMI-
CAL SYSTEMS, PASADENA, CA 91125, USA
E-mail address: marin@cds.caltech.edu

D. MARTÍN DE DIEGO: INSTITUTO DE CIENCIAS MATEMÁTICAS, CSIC-UAM-UC3M-
UCM, CAMPUS DE CANTOBLANCO, UAM, C/NICOLÁS CABRERA, 15 28049 MADRID,
SPAIN
E-mail address: david.martin@icmat.es