# A neural network interatomic potential for the phase change material GeTe

Gabriele C. Sosso<sup>1</sup>, Giacomo Miceli<sup>1</sup>,\* Sebastiano Caravati<sup>2</sup>, Jörg Behler<sup>3</sup>, and Marco Bernasconi<sup>1†</sup>

Dipartimento di Scienza dei Materiali, Università di Milano-Bicocca, Via R. Cozzi 53, I-20125 Milano, Italy

<sup>2</sup> Computational Science, Department of Chemistry and Applied Biosciences,

ETH Zurich, USI Campus, via Giuseppe Buffi 13, CH-6900 Lugano, Switzerland and

<sup>3</sup> Lehrstuhl für Theoretische Chemie, Ruhr-Universität Bochum, D-44780 Bochum, Germany

(Dated: January 11, 2012)

GeTe is a prototypical phase change material of high interest for applications in optical and electronic non-volatile memories. We present an interatomic potential for the bulk phases of GeTe, which is created using a neural network (NN) representation of the potential-energy surface obtained from reference calculations based on density functional theory. It is demonstrated that the NN potential provides a close to ab initio quality description of a number of properties of liquid, crystalline and amorphous GeTe. The availability of a reliable classical potential allows addressing a number of issues of interest for the technological applications of phase change materials, which are presently beyond the capability of first principles molecular dynamics simulations.

# I. INTRODUCTION

Phase-change materials based on chalcogenide alloys are attracting an increasing interest worldwide due to their ability to undergo reversible and fast transitions between the amorphous and crystalline phases upon heating. This property is exploited in rewriteable optical media (CD, DVD, Blu-Ray Discs) and electronic nonvolatile memories (NVM), which are based on the strong optical and electronic contrast between the two phases. The material of choice for NVM applications is the ternary compound Ge<sub>2</sub>Sb<sub>2</sub>Te<sub>5</sub> (GST). However, the related binary alloy GeTe has also been thoroughly investigated because of its higher crystallization temperature and better data retention at high temperature with respect to GST.

In the last few years atomistic simulations based on density functional theory (DFT) have provided useful insights into the properties of phase change materials $^{4-8}$ . However, several key issues such as the thermal conductivity at the nanoscale, the crystallization dynamics, and the properties of the crystalline/amorphous interface, just to name a few, are presently beyond the reach of ab initio simulations due to the high computational costs. The development of reliable classical interatomic potentials is a possible route to overcome the limitations in system size and time scale of ab initio molecular dynamics. However, traditional approaches based on the fitting of comparably simple functional forms for the interatomic potentials are very challenging due to the complexity of the chemical bonding in the crystalline and amorphous phases revealed by the ab initio simulations. A possible solution has been proposed recently by Behler and Parrinello<sup>9</sup>, who developed high-dimensional interatomic potentials with close to ab initio accuracy employing artificial neural networks (NN). To date, potentials of this type have been reported for silicon<sup>10,11</sup>, carbon<sup>12,13</sup>, sodium<sup>14</sup>, zinc oxide<sup>15</sup> and copper<sup>16</sup> by fitting large ab initio databases.

Here we describe the development of a classical interatomic potential for the bulk phases of GeTe employing

this NN technique. The potential is validated by comparing results on the structural and dynamical properties of liquid, amorphous and crystalline GeTe derived from NN-based simulations with the ab initio data obtained in our previous work<sup>17</sup>.

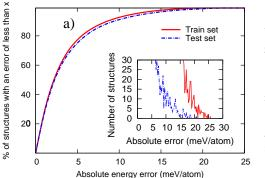
# II. METHODS

# A. The Neural Network Method

Artificial neural networks constitute a class of algorithms inspired by the properties of biological neural networks, which are widely applied in many different fields ranging from weather forecasting to robotics<sup>18</sup>. In the last few years, NN have also been used as a tool to construct interatomic potentials<sup>19,20</sup> To this aim, the NN are exploited as a non-linear technique that allows fitting any real-valued function to arbitrary accuracy, without any previous knowledge about the functional form of the underlying problem<sup>21,22</sup>. In our case, this function is the potential energy surface (PES) of the atomistic system and the goal of the NN is to construct a functional relation between the energy and the atomic configuration.

Given a number of atomic configurations, for which the ab initio energies are known, the NN parameters are adjusted to reproduce these energies in the training process. Overfitting, i.e., obtaining a good fit of the training data, but performing less accurately when making predictions is controlled by testing the performance of the NN for an independent test set not used in the fitting. Once trained, the NN performs an interpolation to construct the potential energy for new atomic configurations at a low computational load, which allows performing long molecular dynamics runs for large systems.

The NN methodology overcomes many problems associated with classical potentials. First and foremost, NN completely obviate the problem of guessing a complicated functional form of the interatomic potential. This form is determined automatically by the NN. Moreover, the entire training procedure is fully automated so that



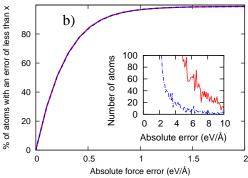


FIG. 1. Normalized cumulative histograms of the absolute NN errors in training and test data sets for the energies (a) and forces (b). Standard histograms for the same data are presented as insets.

NN can be readily extended to new regions of the PES. Finally, the accurate mapping of ab initio energies ensures that all properties determined by the topology of the PES are described with an accuracy comparable with that of first principles calculations. NN have been successfully used to interpolate the PES of simple chemical systems like small molecules<sup>23–27</sup> and molecule-surface interactions<sup>28–33</sup>.

Until recently, the main limitation of most NN approaches has been the small number of degrees of freedom that could be described, which confined their application to very small systems. This limitation has been overcome by Behler and Parrinello who introduced a NN potential, in which the total energy is expressed as a sum of atomic energy contributions depending on the local environments<sup>9</sup>. In this approach the energy contribution of each atom is evaluated using an individual NN instead of using one NN for the total energy of the system. The local environment of a given atom is described by a set of local parameters called symmetry functions, which include radial and angular many-body terms and depend on the positions of all neighbors within a specified cutoff radius<sup>34</sup>. The use of symmetry functions instead of Cartesian coordinates as NN inputs and the partitioning of the total energy into atomic contributions ensures that all quantities computed with the NN potential, such as energies, analytical forces, and stress tensor are invariant to translations, rotations, and atoms exchange. Furthermore, once the fit is obtained, the NN potential can be applied to systems containing an arbitrary number of atoms. The validity of this approach has been demonstrated by reproducing the high-pressure phase diagram of silicon, carbon, and sodium<sup>10,12,14</sup>. This scheme has been recently extended to binary systems by including long range Coulomb interaction between environment dependent ionic charges  $^{15,35}$ .

In the case of GeTe, we are faced with the problem of developing a potential suitable to describe both the semiconducting crystalline and amorphous phases as well as the metallic liquid. As a first step toward the development of a NN potential for GeTe, we neglect longrange Coulomb interactions for atoms being separated by a larger distance than the cutoff radius of the symmetry functions. The resulting "short-ranged" NN potential just consists of atomic energy contributions arising from the local chemical environments, but it is important to note that also short-ranged electrostatic interactions are fully taken into account implicitly. More details of the employed method can be found elsewhere<sup>9,34</sup>. The resulting potential will not be able to describe the dielectric response and LO-TO splitting of crystalline GeTe in its ferroelectric phase, but it will be suitable to reproduce structural properties of the liquid, amorphous and crystalline phases and the dynamical properties of the disordered phases.

# B. The NN potential for GeTe

To generate the NN potential, we fitted the total energies of about 30.000 configurations of 64-, 96- and 216atom supercells computed by DFT. We started with a relatively small dataset of about 5.000 structures, where we considered crystalline configurations, snapshots of the liquid phase and of the amorphous phase generated by quenching from the melt at ambient conditions and at different pressures up to 50 GPa. We also considered mixed crystalline/amorphous models generated by partially crystallizing the amorphous phase by means of the metadynamics technique<sup>36</sup>. All these configurations were generated within ab initio molecular dynamics simulations at different temperatures (up to 3000 K) with the code CP2K<sup>37</sup>. This first dataset was then expanded by adding randomly distorted structures of the initial dataset at slightly different pressures and temperatures and models with slight deviations from the perfect stoichiometry. The refinement of the potential was achieved by inserting in the data set the ab initio energy of configurations generated by Molecular Dynamics simulations (see below) using the not yet refined NN potential.

Total energy convergence has to be strictly guaranteed for every point of the dataset to make the NN input

fully consistent. Therefore, we had to perform Brillouin Zone (BZ) integration over a dense  $4 \times 4 \times 4$  Monkhorst-Pack (MP)<sup>38</sup> mesh for the 64-atom cell and employing meshes of a corresponding k-point density for the larger systems. The ab initio energies were calculated using the QUANTUM-ESPRESSO package<sup>39</sup>. The Perdew-Burke-Ernzerhof (PBE)<sup>40</sup> exchange-correlation functional and norm conserving pseudopotentials were employed, considering only the outermost s and p electrons in the valence shell. The Kohn-Sham orbitals were expanded in a plane waves basis up to a kinetic energy cutoff of 40 Ry. These settings ensure convergence of the total energy to 2 meV/atom.

The best NN fit we found employs three hidden layers with 20 nodes each. Sigmoidal activation functions were used in the nodes of the hidden layers, while a linear function was used for the output node. Details concerning the architecture of the NN can be found elsewhere<sup>34</sup>. The local environment of each atom is defined by the value of 159 symmetry functions (see Ref.<sup>34</sup> for details) defined in terms of the positions of all neighbors within a distance cutoff of 6.88 Å. The generation of the NN potential and the calculation of the forces for the MD simulations were performed with the NN code RuNNer<sup>41</sup>. We used the TINKER<sup>42</sup> code as MD driver. The time step for the MD runs was set to 0.2 fs, and constant temperature simulations were performed using the Berendsen thermostat<sup>43</sup>.

The results of the fitting process of the NN potential are summarized in Fig. 1. The root mean square error (RMSE) for the energy is 5.01 and 5.60 meV/atom for the training and the test set, respectively, while the RMSEs of the forces are 0.46 and 0.47 eV/Å, for the two sets. Among all structures considered, only a negligible fraction shows noticeable absolute errors, up to 25.8 meV/atom and 11.2 eV/Å for energies and forces (see Fig. 1 insets). We have found that these configurations correspond to high-energy structures that are not visited in MD simulations carried out in the present work.

### III. RESULTS

# A. Crystalline phase

The equilibrium geometry of the trigonal phase of crystalline GeTe (R3m space group) was obtained by optimizing all structural parameters consisting of the lattice parameter a, the trigonal angle  $\alpha$  and the internal parameter x that assigns the positions of the two atoms in the unit cell, namely Ge at (x,x,x) and Te at  $(-x,-x,-x)^{44}$ . The residual anisotropy in the stress tensor at the optimized lattice parameter at each volume is below 0.02 kbar. The energy versus volume data were fitted with a Murnaghan equation of state<sup>45</sup>. The theoretical structural parameters of the trigonal phase of GeTe at equilibrium are compared in Tab. I with experimental data<sup>44</sup> and DFT results obtained with a  $12 \times 12 \times 12$ 

MP k-point mesh in the BZ integration. DFT data are similar to those reported previously  $^{46}$ . The length of the short and long Ge-Te bonds are also given. The structure of trigonal GeTe can be seen as a distorted rocksalt geometry with an elongation of the cube diagonal along the [111] direction and an off-center displacement of the inner Te atom along the [111] direction, which moves to a distance d from the Ge atom at the vertex as shown in Fig. 2a. The energy gained by the off-center displacement is analyzed by varying the distance d at fixed lattice parameters a and  $\alpha$ . The resulting energy as a function of d is reported in Fig. 2b for the NN and the DFT calculations. We note that the DFT values were not included in the training set but were recalculated for investigating the quality of the NN potential only. The double well potential identifies the two possible ferroelectric configurations while the maximum corresponds to a paraelectric configuration.

Structural parameters	NN	DFT	Exp.
a (Å)	4.47	4.33	4.31
$\alpha$	$55.07^{\circ}$	58.14°	$57.9^{\circ}$
Volume ( $Å^3$ )	55.95	54.98	53.88
x	0.2324	0.2358	0.2366
Short, long bonds (Å)	$2.81,\ 3.31$	$2.85,\ 3.21$	$2.84,\ 3.17$

TABLE I. Structural parameters of the trigonal phase of crystalline GeTe from NN and DFT calculations and from the experimental data of Ref. 44. The lengths of the short and long bonds are also given.

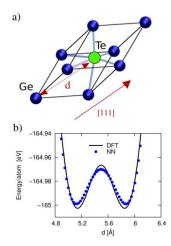


FIG. 2. a) Trigonal structure of crystalline GeTe, which can be seen as a cubic rocksalt geometry with an elongation of the [111] diagonal. Ge atoms are on the vertexes of the cell while Te atom stands in the center. The distance between Ge and Te atoms along the [111] direction is indicated by d. b) Energy of trigonal GeTe as a function of d at fixed values of the lattice parameters at the theoretical equilibrium geometry (cf. Table I).

As a further validation of the potential, we computed the difference in energy between the trigonal phase and an ideal rocksalt phase at their equilibrium volumes at zero temperature that amounts to 44 meV/atom or 55 meV/atom in NN and DFT calculations, respectively.

	$c_{11}$	$c_{12}$	$c_{13}$	c <sub>14</sub>	c <sub>33</sub>	C44
DFT	92	18	22	35	40	24
NN	73	10	30	24	36	20

TABLE II. Elastic constants (GPa) of trigonal GeTe from DFT and NN calculations.

The elastic properties of trigonal GeTe were investigated by computing the elastic constants from finite deformations of the lattice parameters. The NN and DFT results are compared in Table II. The elastic constants obtained here with the PBE functional are somehow softer than those obtained with the LDA functional in Ref. 47. The bulk modulus obtained either from the elastic constants or from the equation of state is 34 GPa and 33 GPa for the NN and DFT calculations.

# B. Liquid phase

The liquid phase of GeTe was simulated by a 4096atom model at 1150 K. Total and partial pair correlation functions are compared in Fig. 3 with results from our previous ab initio simulations in a small 216-atom cell at the same temperature<sup>17</sup>. Results from the NN simulations of a 216-atom cell are also reported. The density of 0.03156 atoms/Å<sup>3</sup> is the same for all simulations and corresponds to the value chosen in the ab initio simulations of Ref. 17, which is close to the experimental density of the amorphous phase<sup>48</sup>. Distributions of coordination numbers are reported in Fig. 4 as computed by integrating the partial pair correlation functions up to the cutoff shown in Fig. 3. Average coordination numbers are given in Table III while angle distribution functions are shown in Fig. 5. The agreement between NN and ab initio data is excellent. The NN results obtained with 216atom and 4096-atom cells are extremely similar, which demonstrates that structural properties of the liquid can be reliably described by the cells few hundred atoms large we used in our previous ab initio  $works^{6,7,17,49,50}$ . The self-diffusion coefficients computed from NN simulations are also in good agreement with the ab initio results of Ref. 8 as shown in Table IV. These latter data refer to simulations at 1000 K to enable a comparison with previous ab initio results obtained at this temperature.

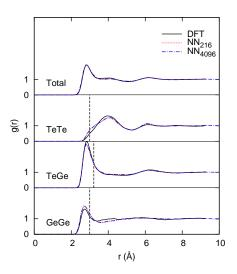


FIG. 3. Total and partial pair correlation functions of liquid GeTe from a NN molecular dynamics simulation at 1150 K with a 4096-atom and a 216-atom cell, compared with results from an ab initio simulation at the same temperature using a 216-atom cell  $^{17}$ . NN results are obtained by averaging over a NVE run 40 ps long at the average temperature of 1150 K. The vertical lines are the interatomic distance threshold used to define the coordination numbers, 3.0 Å, 3.22 Å, and 3.0 Å for Ge-Ge, Ge-Te and Te-Te bonds, respectively.

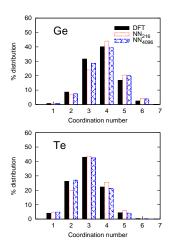


FIG. 4. Distributions of coordination numbers of Ge and Te atoms in liquid GeTe at 1150 K. Results from NN (4096-atom and 216-atom) and ab initio (216-atom)<sup>17</sup> simulations are compared.

# C. Amorphous phase

The structural properties of a-GeTe and a-GST have been elucidated recently by ab initio simulations<sup>6–8,17,51</sup>. In these systems Ge and Te atoms are mostly four-coordinated and three-coordinated, respectively. Te atoms are in a defective octahedral-like environment, which resembles the local environment of the corresponding crystalline phases. The majority of Ge atoms are in

	With Ge			With Te			Total		
	DFT	$NN_{216}$	$NN_{4096}$	DFT	$NN_{216}$	$NN_{4096}$	DFT	$NN_{216}$	$NN_{4096}$
Ge	1.00	1.11	1.15	2.71	2.78	2.67	3.71	3.89	3.82
Те	2.71	2.78	2.67	0.26	0.28	0.26	2.97	3.07	2.93

TABLE III. Average coordination numbers for different pairs of atoms computed from the partial pair correlation functions of liquid GeTe from a NN molecular dynamics simulation at 1150 K with a 4096-atom and a 216-atom cell (cf. Fig. 3), compared with results from an ab initio (DFT) simulations of a 216-atom cell at the same temperature <sup>17</sup>. The interatomic distance thresholds defined in Fig. 3 are used.

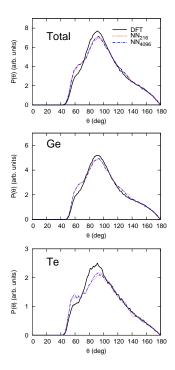


FIG. 5. Total and partial angle distribution functions of liquid GeTe from a NN molecular dynamics simulation at 1150 K with a 4096-atom and a 216-atom cell, compared with results from an ab initio simulation at the same temperature using a 216-atom cell<sup>17</sup>. Partial distributions refer to X-Ge-Y and X-Te-Y triplets (X,Y=Ge) or Te).

	NN	DFT
$D_{Ge} (10^{-5} \text{ cm}^2/\text{s})$		
$D_{Te} (10^{-5} \text{ cm}^2/\text{s})$	3.62	3.93

TABLE IV. Diffusion coefficient of Ge and Te atoms in the 4096-atom model of liquid GeTe at 1000 K. NN results were obtained from the slope of the mean square displacement versus time. The same values within two decimals are obtained from the integral of the velocity-velocity autocorrelation function. DFT data of a 216-atom cell at the same temperature are from Ref. 8.

a defective octahedral environment too, but about one quarter of Ge atoms are in a tetrahedral-like geometry. The presence of homopolar Ge-Ge (and, in the case of GST, Ge-Sb) bonds favors the tetrahedral coordination.

In the following, we compare the structural properties of models of amorphous GeTe generated by NN and ab initio simulations. The NN amorphous phase was generated by quenching the molten sample from 1150 K to room temperature in 100 ps. Average properties are obtained from a NVE simulation 40 ps long at an average temperature of 300 K. Doubling or even tripling the quenching time (up to 300 ps) does not introduce sizable changes in the structural and vibrational properties of our NN model of amorphous GeTe. Structural properties are described in Figs. 6-9. The partial pair correlation functions of our NN models are compared with ab initio data in Fig. 6. By decreasing the system size from 4096-atom to 1728-atom one obtains essentially the same results. By using instead a small 216-atom cell fluctuations in properties related to Ge-Ge homopolar bonds are found by looking at ten different independent models. The quantities averaged over ten models are reported hereafter and are very close to those of the larger models. The fluctuations among the different 216-atom models can be appreciated in Figs. S1-S2-S3 of the additional material (EPAPS $^{52}$ ).

The distribution of coordination numbers and their average values are reported in Fig. 7 and Table V for NN and ab initio<sup>17</sup> simulations. Bond angles distribution functions are reported in Fig. 8.

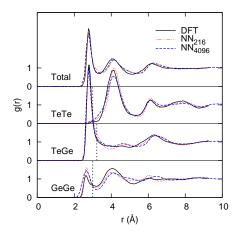


FIG. 6. Total and partial pair correlation functions of amorphous GeTe from a NN molecular dynamics simulation at 300 K with a 4096-atom and a 216-atom cell, compared with results from an ab initio simulation at the same temperature using a 216-atom cell $^{17}$ . The vertical lines are the interatomic distance thresholds used to define the coordination numbers, 3.0 Å 3.22 Å and 3.0 Å for Ge-Ge, Ge-Te and Te-Te bonds, respectively.

The agreement between NN and DFT data is overall very good. The largest discrepancy is on the height of the first peak of the Ge-Ge pair correlation function.

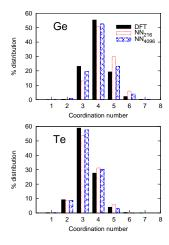


FIG. 7. Distribution of coordination numbers of Ge and Te atoms in a-GeTe from NN and DFT<sup>17</sup> simulations with 4096-and 216-atom cells. The interatomic distance thresholds defined in Fig. 6 are used.

	With Ge			With Te			Total		
	DFT	$NN_{216}$	$NN_{4096}$	DFT	$NN_{216}$	$NN_{4096}$	DFT	$NN_{216}$	$NN_{4096}$
Ge	0.76	0.78	0.88	3.24	3.31	3.22	4.00	4.09	4.10
Te	3.24	3.31	3.22	0.02	0.04	0.05	3.27	3.35	3.27

TABLE V. Average coordination number for different pairs of atoms computed from the partial pair correlation functions of amorphous GeTe from NN molecular dynamics simulations at 300 K with a 4096-atom and a 216-atom cell, compared with results from DFT simulations at the same temperature and a 216-atom cell<sup>17</sup>. The interatomic distance thresholds defined in Fig. 6 are used.

However, this misfit is partially due to fluctuations in the number of Ge-Ge bonds in the still small 216-atom cell (cf. Figs. S1-S2 in EPAPS<sup>52</sup>). In fact, by generating ten different 216-atom models with the NN potential we observed sizable fluctuations in the average Ge-Ge coordination number ranging from 0.6 to 0.9. A more compelling comparison would require the availability of several independent ab initio models of a-GeTe.

Another discrepancy with the DFT results is the presence of a small peak at around  $60^{\circ}$  in the angle distribution function due to a very small fraction of three membered rings (see below). Following our previous works<sup>6</sup>, we quantified the fraction of Ge atoms in a tetrahedral geometry by computing the local order parameter  $q=1-\frac{3}{8}\sum_{i>k}(\frac{1}{3}+\cos\theta_{ijk})^2$  where the sum runs over the pairs of atoms bonded to a central atom j. q=1 for the ideal tetrahedral geometry, q=0 for the six-coordinated octahedral site, and q=5/8 for a four-coordinated defective octahedral site. The distribution of the local order parameter q for Ge atoms is reported in Fig. 9 for different coordination numbers. The q distribution for 4-coordinated Ge is bimodal with peaks corresponding to defective octahedra and tetrahedra. In contrast, the q-

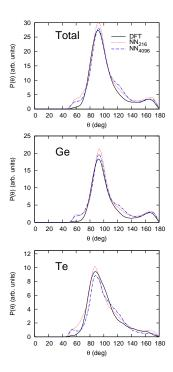


FIG. 8. Total and partial angle distribution functions of amorphous GeTe from a NN molecular dynamics simulation at 300 K with a 4096-atom and a 216-atom cell, compared with results from an ab initio simulation at the same temperature and a 216-atom cell<sup>17</sup>. Partial distributions refer to X-Ge-Y and X-Te-Y triplets (X,Y=Ge or Te).

distribution for Te does not show any signature of the tetrahedral geometry (cf. Fig. 9). We estimated the fraction of tetrahedral Ge atoms by integrating the qdistribution of 4-coordinated Ge from 0.8 to 1. This procedure was demonstrated to provide reliable values for the fraction of tetrahedral Ge from the analysis of the Wannier functions that allow a direct identification of the tetrahedral geometry in terms of the electronic structure<sup>50,51</sup>. In fact, Ge in tetrahedral sites has four bonding sp<sup>3</sup>-like Wannier functions, while Ge in defective octahedra has three p-like bonding Wannier functions and one s-like lone pair. The fraction of tetrahedral Ge atoms for the ten 216-atom NN models, for the large 4096-atom model and for the ab initio 216-atom model of Ref. 17 is given in Fig. 10. By chance the ab initio value is very close to the value obtained by averaging over the ten 216atom NN models while the fraction of tetrahedral Ge in the large 4096-atom cell is 24 %, a value very close to the average over the ten small cells and also to the result obtained for a 1728-atom model (22 %). The concentration of tetrahedra depends on the fraction of Ge-Ge homopolar bonds, which is the property more affected by finite size effects in the small 216-atom cell.

Turning now to the medium range order, we report in Fig. 11 the distribution of ring lengths computed according to Ref. 53 for the large and small NN models and for the small DFT model of Ref. 17. The amorphous phases

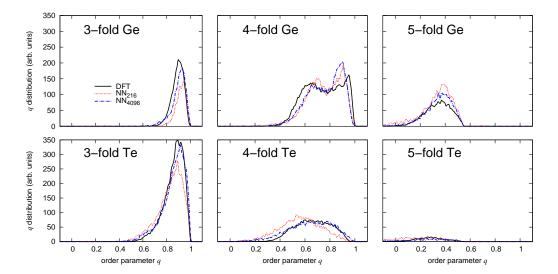


FIG. 9. Order parameter q for tetrahedricity (see text) for 3-, 4-, and 5-fold coordinated Ge and Te atoms in amorphous GeTe from NN molecular dynamics simulations at 300 K with a 4096-atom and a 216-atom cell, compared with results from an ab initio simulation at the same temperature employing a 216-atom cell<sup>17</sup>.

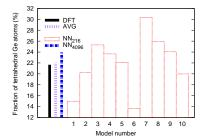


FIG. 10. Fraction of tetrahedral Ge atoms in amorphous GeTe from ten statistically independent 216-atom models generated with the NN potential, compared with results from a single ab initio 216-atom model<sup>17</sup>. The average (AVG) over the ten NN models and from the 4096-atom model are also reported.

of GeTe and GST have been shown to display a large concentration of nanocavities<sup>8</sup>. The distribution of the volume of nanocavities computed according to the definition of Ref. 54 and the algorithm of Ref. 55,56 is compared in Fig. 12 for the NN and DFT models. The same scheme for the calculation of nanocavities was applied in our previous works on different phase change materials<sup>49</sup>. These comparisons show that the agreement between NN and DFT results is very good for the medium range order as well.

We also optimized the density of the amorphous model at zero temperature by interpolating the energy-volume points with a Murnaghan equation of state. We obtained an equilibrium density of 0.03351 atoms Å<sup>-3</sup> to be compared with the value of 0.03156 atoms Å<sup>-3</sup> resulting from the ab initio equation of state of a 216-atom cell with the BZ integration restricted to the  $\Gamma$ -point<sup>17</sup>. The experimental equilibrium density<sup>57</sup> of a-GeTe is 0.03327 atoms Å<sup>-3</sup>. The NN and ab initio bulk moduli of a-GeTe

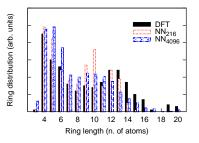


FIG. 11. Distribution of ring lengths in the 4096- and 216atom NN models and in the DFT 216-atom model of Ref. 17.

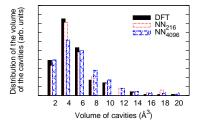


FIG. 12. Distribution of the volume of cavities in the 4096- and 216-atom NN models and in the DFT 216-atom model of Refs. 17,49.

are 17 GPa and 14 GPa, respectively.

Concerning the vibrational properties, the phonon density of states of amorphous GeTe from NN and ab initio simulations are compared in Fig. 13. Phonon frequencies are computed by diagonalizing the dynamical matrix obtained in turn from the variation of atomic forces due to finite atomic displacements 0.02 Å large. Only phonons with the periodicity of our supercells ( $\Gamma$ -point phonons)

were considered. Ab initio phonons are computed in a 216-atom cell<sup>17</sup> while NN phonons are obtained from the 4096-atom and 216-atom cells. Projections on the different type of atoms (Te, Ge in tetrahedral and defective octahedral geometries) are also shown.

In an amorphous material, phonons display localization properties, which depend on frequency. To address this issue and following our previous ab initio works<sup>17</sup>, we computed the inverse participation ratio (IPR) of the j-th vibrational mode defined as

$$IPR = \frac{\sum_{\kappa} \left| \frac{\mathbf{e}(j,\kappa)}{\sqrt{M_{\kappa}}} \right|^{4}}{\left(\sum_{\kappa} \frac{|\mathbf{e}(j,\kappa)|^{2}}{M_{\kappa}} \right)^{2}}.$$
 (1)

Here  $\mathbf{e}(j,\kappa)$  are phonon eigenvectors and the sum over  $\kappa$  runs over the N atoms in the unit cell with masses  $M_{\kappa}$ . According to this definition, the value of IPR varies from 1/N for a completely delocalized phonon, to one for a mode completely localized on a single atom. The values of IPR for the NN and ab initio models of a-GeTe are reported in Fig. 14. The NN potential reproduces the strong localization on tetrahedra of phonons above 200 cm<sup>-1</sup>. The overall shape and frequency range of the phonon DOS is reasonably reproduced by the NN potential. A discrepancy is present in the relative height of the two main structures at 50 cm<sup>-1</sup> and 150 cm<sup>-1</sup>, which, however, might be partially due to the still small size of the 216-atom cell. Actually the DOS of the different 216atom models generated by the NN potentials are all very similar, but somehow different from the large 4096-atom cell due to a size effect.

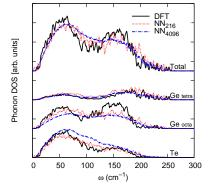


FIG. 13. Phonon density of states of amorphous GeTe from 4096- and 216-atom NN models. Results for a single 216- atom DFT model  $^{17}$  are also reported. Only phonons at the supercell  $\Gamma$  point are considered. The higher smoothness of 4096-atom NN data is due to the larger supercell used. Projections of the DOS on the different atomic species (Te atoms and Ge atoms in tetrahedral and defective octahedral geometries) are also shown.

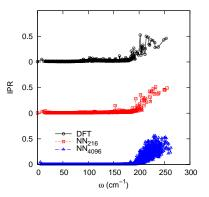


FIG. 14. Inverse participation ratio of phonons in a-GeTe from 4096- and 216-atom NN models. Results for a single 216-atom DFT model<sup>17</sup> are also reported.

### IV. CONCLUSIONS

In summary, a NN potential for the phase change material GeTe has been created and tested to reproduce the properties of crystalline, liquid and amorphous phases. The NN potential has been validated by comparing the results on structural and dynamical properties of the bulk phases of GeTe with our previous data from DFT calculations<sup>17</sup>. The development of a classical potential with close to ab initio accuracy represents a breakthrough in the simulation of phase change materials, as it will allow addressing several key issues on the properties of this class of materials that are presently beyond the reach of ab initio simulations. The study of thermal conductivity in the amorphous phase<sup>58</sup> and the dynamics of homogeneous and heterogeneous crystallization are few examples of useful follow-on developments of this work, which promises to improve our microscopic understanding of the operation of phase change memories.

# ACKNOWLEDGMENTS

We thankfully acknowledge the computational resources by DEISA Consortium under projects NET-PHASE, by CSCS (Manno, Switzerland) and by the ISCRA Initiative at Cineca. This work has been partially supported by Regione Lombardia and CILEA Consortium through a LISA Initiative (Laboratory for Interdisciplinary Advanced Simulation) 2011 grant [link: http://lisa.cilea.it], by the Cariplo Foundation through project Monads and by MURST through the program Prin08. JB thanks the DFG for financial support (Emmy Noether program).

- \* Current address: Institute of Theoretical Physics, École Polytechnique Fédérale de Lausanne (EPFL), CH-1015 Lausanne, Switzerland
- <sup>†</sup> Corresponding author. Email address: marco.bernasconi@unimib.it
- <sup>1</sup> M. Wuttig and N. Yamada, Nat. Mater. **6**, 824 (2007).
- A. Pirovano, A. L. Lacaita, A. Benvenuti, F. Pellizzer, and R. Bez, IEEE Trans. Electron. Dev. 51, 452 (2004).
- <sup>3</sup> A.L. Lacaita and D.J. Wouters, Phys. Stat. Sol. A **205**, 2281 (2008).
- <sup>4</sup> D. Lencer, M. Salinga, and M. Wuttig, Adv. Mat. **23**, 2030 (2011).
- <sup>5</sup> S. Raoux, W. Welnic, and D. Ielmini, Chem. Rev. **110**, 240 (2010).
- <sup>6</sup> S. Caravati, M. Bernasconi, T. D. Kühne, M. Krack, and M. Parrinello, Appl. Phys. Lett. **91**, 171906 (2007).
- <sup>7</sup> S. Caravati, M. Bernasconi, T. D. Kühne, M. Krack, and M. Parrinello, J. Phys. Cond. Mat. **21**, 255501 (2009); errata **21**, 499803 (2009); **22**, 399801 (2010).
- <sup>8</sup> J. Akola, and R. O. Jones, Phys. Rev. B **76**, 235201 (2007).
- <sup>9</sup> J. Behler, and M. Parrinello, Phys. Rev. Lett. **98**, 146401 (2007).
- <sup>10</sup> J. Behler, R. Martoňák, D. Donadio, and M. Parrinello, Phys. Rev. Lett. **100**, 185501 (2008).
- J. Behler, R. Martoňák, D. Donadio, and M. Parrinello, Phys. Stat. Sol. B 245, 2618 (2008).
- <sup>12</sup> R.Z. Khaliullin, H. Eshet, T.D. Kühne, J. Behler, and M. Parrinello, Phys. Rev. B 81, 10010 (2010).
- <sup>13</sup> R. Z. Khaliullin, H. Eshet, T. D. Kühne, J. Behler, and M. Parrinello, Nat. Mater. **10**, 693 (2011).
- <sup>14</sup> H. Eshet, R.Z. Khaliullin, T.D. Kühne, J. Behler, and M. Parrinello, Phys. Rev. B 81, 184107 (2010).
- <sup>15</sup> N. Artrith, T. Morawietz, and J. Behler, Phys. Rev. B 83, 153101 (2011).
- <sup>16</sup> N. Artrith, and J. Behler, submitted (2011).
- <sup>17</sup> R. Mazzarello, S. Caravati, S. Angioletti-Uberti, M. Bernasconi, and M. Parrinello, Phys. Rev. Lett. **104**, 085503 (2010); erratum **107**, 039902 (2011).
- <sup>18</sup> C.M. Bishop, "Neural Networks for Pattern Recognition", Oxford University Press, 1995.
- <sup>19</sup> C. M. Handley, and P. L. A. Popelier, J. Phys. Chem. A 114, 3371 (2010).
- <sup>20</sup> J. Behler, Phys. Chem. Chem. Phys. **13**, 17930 (2011).
- <sup>21</sup> K. Hornik, M. Stinchcombe, and H. White, Neural Networks 2, 359 (1989).
- <sup>22</sup> G. Cybenko, Math. Contr. Sign. Systems **2**, 303 (1989).
- <sup>23</sup> H. Gassner, M. Probst, A. Lauenstein, and K. Hermansson, J. Phys. Chem. A 102, 4596 (1998).
- <sup>24</sup> D. F. R. Brown, M. N. Gibbs, and D. C. Clary, J. Chem. Phys. **105**, 7597 (1996).
- <sup>25</sup> L. M. Raff, M. Malshe, M. Hagan, D. I. Doughan, M. G. Rockley, and R. Komanduri, J. Chem. Phys. **122**, 084104 (2005).
- <sup>26</sup> S. Manzhos, X. Wang, R. Dawes, and T. Carrington, Jr., J. Phys. Chem. A **110**, 5295 (2006).
- <sup>27</sup> S. Houlding, S. Y. Liem, P. L. A. Popelier, Int. J. Quantum Chem. **107**, 2817 (2007).
- <sup>28</sup> T. B. Blank, S. D. Brown, A. W. Calhoun, and D. J. Doren, J. Chem. Phys. **103**, 4129 (1995).
- <sup>29</sup> S. Lorenz, A. Groß, and M. Scheffler, Chem. Phys. Lett. 395, 210 (2004).

- <sup>30</sup> J. Ludwig, and D.G. Vlachos, J. Chem. Phys. **127**, 154716 (2007).
- <sup>31</sup> J. Behler, S. Lorenz, and K. Reuter, J. Chem. Phys. **127**, 014705 (2007).
- <sup>32</sup> J. Behler, K. Reuter, and M. Scheffler, Phys. Rev. B 77, 115421 (2008).
- <sup>33</sup> C. Carbogno, J. Behler, A. Groß, and K. Reuter, Phys. Rev. Lett. **101**, 096104 (2008).
- <sup>34</sup> J. Behler, J. Chem. Phys. **134**, 074106 (2011).
- <sup>35</sup> T. Morawietz, V. Sharma, and J. Behler, submitted (2011).
- <sup>36</sup> R. Martoňák, A. Laio, and M. Parrinello, Phys. Rev. Lett. 90, 075503 (2003).
- J. Vande Vondele, M. Krack, F. Mohamed, M. Parrinello,
  T. Chassaing, and J. Hutter, Comp. Phys. Comm. 167, 103
  (2005); M. Krack, and M. Parrinello, High Performance Computing in Chemistry, edited by J. Grotendorst (NIC, Julich, 2004), Vol. 25, pp. 29-51; http://cp2k.berlios.de.
- <sup>38</sup> H. J. Monkhorst, and J. D. Pack, Phys. Rev. B **13**, 5188 (1976).
- <sup>39</sup> P. Giannozzi et al., J. Phys. Cond. Mat. **21**, 395502 (2009).
- <sup>40</sup> J. P. Perdew, K. Burke, and M. Ernzerhof, Phys. Rev. Lett. **77**, 3865 (1996).
- A Neural Network Code for High-Dimensional Potential-Energy Surfaces, Jörg Behler, Lehrstuhl für Theoretische Chemie, Ruhr-Universität Bochum, Germany.
- <sup>42</sup> J. W. Ponder, Department of Chemistry, Washington University, Saint Louis, USA, http://dasher.wustl.edu/tinker/
- <sup>43</sup> H.J.C. Berendsen, J.P.M. Postma, W.F. van Gunsteren, A. DiNola, and J. R. Haak, J. Chem. Phys. 81, 3684 (1984).
- <sup>44</sup> J. Goldak, C.S. Barrett, D. Innes, and W. Youdelis, J. Chem. Phys. **44**, 3323 (1966).
- <sup>45</sup> F.D. Murnaghan, PNAS **30**, 244 (1944).
- <sup>46</sup> D. Lencer, M. Salinga, B. Grabowski, T. Hickel, J. Neugebauer, and M. Wuttig, Nat. Mater. 7, 972 (2008).
- <sup>47</sup> R. Shaltaf, E. Durgun, J.Y. Raty, P. Ghosez, and X. Gonze, Phys. Rev. B **78**, 205203 (2008).
- <sup>48</sup> G.E. Ghezzi, J.Y. Raty, S. Maitrejean, A. Roule, E. Elkaim, and F. Hippert, Appl. Phys. Lett **99**, 151906 (2011).
- <sup>49</sup> S. Caravati, M. Bernasconi, and M. Parrinello, Phys. Rev. B **81**, 014201 (2010).
- <sup>50</sup> E. Spreafico, S. Caravati, and M. Bernasconi, Phys. Rev. B 83, 144205 (2011).
- <sup>51</sup> G.C. Sosso, S. Caravati, R.Mazzarello, and M. Bernasconi, Phys. Rev. B 83, 134201 (2011).
- 52 Additional materials can be found at the very bottom of this document.
- <sup>53</sup> D. S. Franzblau, Phys. Rev. B **44**, 4925 (1991).
- <sup>54</sup> M. G. Alinchenko, A. V. Anikeenko, N. N. Medvedev, V. P. Voloshin, M. Mezei, and P. Jedlovszky, J. Phys. Chem. B **108**, 19056 (2004).
- N.N. Medvedev, V.P. Voloshin, V.A. Luchnikov, and M.L. Gavrilova, J. Comp. Chem. 27, 1676 (2006).
- <sup>56</sup> http://www.kinetics.nsc.ru/sms/?Software:VNP
- <sup>57</sup> G.E. Ghezzi, J.Y. Raty, S. Maitrejean, A. Roule, E. Elkaim, and F. Hippert, Appl. Phys. Lett. **99**, 151906 (2011).
- <sup>58</sup> G.C. Sosso, D. Donadio, S. Caravati, J. Behler, and M. Bernasconi, submitted (2012).

# Additional materials AVERAGE Total TeTe TeGe TeGe

Fig. S15. Total and partial pair correlation functions of amorphous GeTe from NN molecular dynamics simulations at 300 K of ten statistically indipendent 216-atom models. Average values are also reported.

r (Å)

6

8

10

4

1

0 0

GeGe

2

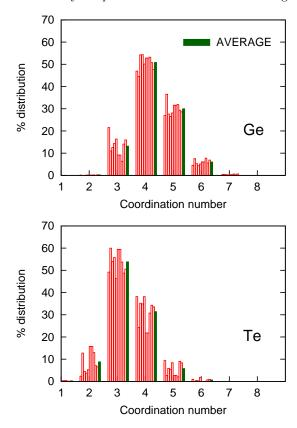


Fig. S16. Distribution of coordination numbers of Ge and Te atoms of amorphous GeTe from NN molecular dynamics simulations at 300 K of ten statistically indipendent 216-atom models. Average values are also reported.

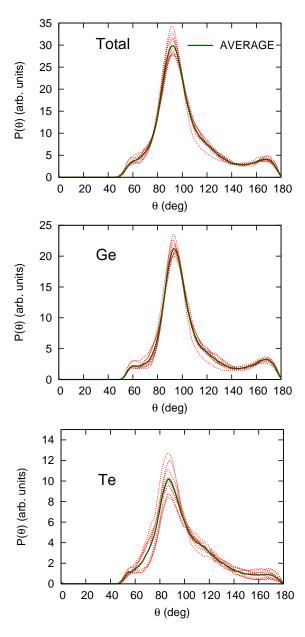


Fig. S17. Total and partial angle distribution functions of amorphous GeTe from NN molecular dynamics simulations at 300 K of ten statistically indipendent 216-atom models. Average values are also reported. Partial distributions refer to X-Ge-Y and X-Te-Y triplets (X,Y=Ge or Te).