Constraining the Size Growth of the Task Space with Socially Guided Intrinsic Motivation using Demonstrations

Sao Mai Nguyen, Adrien Baranes and Pierre-Yves Oudeyer

Flowers Team, INRIA Bordeaux - Sud-Ouest, France

Abstract

This paper presents an algorithm for learning a highly redundant inverse model in continuous and non-preset environments. Our Socially Guided Intrinsic Motivation by Demonstrations (SGIM-D) algorithm combines the advantages of both social learning and intrinsic motivation, to specialise in a wide range of skills, while lessening its dependence on the teacher. SGIM-D is evaluated on a fishing skill learning experiment.

1 Approaches for Adaptive Personal Robots

The promise of personal robots operating in human environments to interact with people on a daily basis points out the importance of adaptivity of the machine to its changing and unlimited environment, to match its behaviour and learn new skills and knowledge as the users' needs change.

In order to learn an open-ended repertoire of skills, developmental robots, like animal or human infants, need to be endowed with task-independent mechanisms to explore new activities and new situations [Weng et al., 2001; Asada et al., 2009]. The set of skills that could be learnt is infinite but can not be learnt completely within a life-time. Thus, deciding how to explore and what to learn becomes crucial. Exploration strategies of the recent years can be classified into two families: 1) socially guided exploration; 2) internally guided exploration and in particular instrinsically motivated exploration.

1.1 Socially Guided Exploration

To build a robot that can learn and adapt to human environment, the most straightforward way might be to transfer knowledge about tasks or skills from a human to a machine. Several works incorporate human input to a machine learning process, for instance through human guidance to learn by demonstration [Chernova and Veloso, 2009; Lopes et al., 2009; Cederborg et al., 2010; Calinon, 2009] or by physical guidance [Calinon et al., 2007], through human control of the reinforcement learning reward [Blumberg et al., 2002; Kaplan et al., 2002], through human advice[Clouse and Utgoff, 1992], or through human tele-operation during training [Smart and Kaelbling, 2002]. However, high dependence on human teaching is limited because of human patience, ambiguous human input, the correspondence problem [Nehaniv and Dautenhahn, 2007], etc. Increasing the learner's autonomy from human guidance could address these limitations. This is the case of internally guided exploration methods.

1.2 Intrinsically Motivated Exploration

Intrinsic motivation, an example of internally guided exploration, has drawn attention recently, especially for open-ended

cumulative learning of skills [Weng et al., 2001; Lopes and Oudeyer, 2010]. The word intrinsic motivation in psychology describes the attraction of humans toward different activities for the pleasure they experience intrinsically. This is crucial for autonomous learning and discovery of new capabilities [Ryan and Deci, 2000; Deci and Ryan, 1985; Oudeyer and Kaplan, 2008]. This inspired the creation of fully autonomous robots [Barto et al., 2004; Oudeyer et al., 2007; Baranes and Oudeyer, 2009; Schmidhuber, 2010; Schembri et al., 2007] with meta-exploration mechanisms monitoring the evolution of learning performances of the robot, in order to maximise informational gain, and with heuristics defining the notion of interest [Fedorov, 1972; Cohn et al., 1996; Roy and McCallum, 2001].

Nevertheless, most intrinsic motivation approaches address only partially the challenges of unlearnability and unboundedness [Oudeyer et al., to appear]. As interestingness is based on the derivative of the evolution of performance of acquired knowledge or skills, computing measures of interest requires a level of sampling density that decreases the efficiency as the level of sampling grows. Even in bounded spaces, the measures of interest, mostly non-stationary regressions, face the curse of dimensionality [Bishop, 2007]. Thus, without additional mechanisms, the identification of learnable zones where knowledge and competence can progress, becomes inefficient. The second limit relates to unboundedness. If the measure of interest depends only on the evaluation of performances of predictive models or of skills, it is impossible to explore/sample inside all localities in a life time. Therefore, complementary mechanisms have to be introduced in order to constrain the growth of the size and complexity of practically explorable spaces and allow the organism to introduce self-limits in the unbounded world and/or drive them rapidly toward learnable subspaces. Among constraining processes are motor synergies, morphological computation, maturational constraints as well as social guidance.

1.3 Combining Internally Guided Exploration and Socially Guided Exploration

Intrinsic motivation and socially guided learning, traditionally opposed, yet strongly interact in the daily life of humans. Both approaches have their own limits, but combining both could on the contrary solve them.

Social guidance can drive a learner into new intrinsically motivating spaces or activities which it may continue to explore alone for their own sake, but which might have been discovered only thanks to social guidance. Robots may acquire new strategies for achieving those intrinsically motivated activities by external observation or advice. Reinforcement learning can let the human directly control the actions of a robot agent with teleoperation to provide example task demonstrations [Peters and Schaal, 2008; Kormushev *et al.*, 2010]

which initialize the learning process by imitation learning and subsequently, improve the policy by reinforcement learning. Nevertheless, the role of the teacher here is restricted to the initialisation phase. Moreover, these works aim at one particular preset task, and do not explore the whole world.

Inversely, as learning that depends highly on the teacher quickly discourages the user from teaching to the robot, integrating self-exploration to social learning methods could relieve the user from overly time-consuming teaching. Moreover, while self-exploration tends to result in a broader task repertoire, guided-exploration with a human teacher tends to be more specialised, with fewer tasks but faster learnt. Combining both can thus bring out a system that acquires a wide range of knowledge which is necessary to scaffold future learning with a human teacher on specifically needed tasks.

In initial work in this direction has been presented in [Thomaz and Breazeal, 2008; Thomaz, 2006], Socially Guided Exploration's motivational drives, along with social scaffolding from a human partner, bias the behaviour to create learning opportunities for a hierarchical Reinforcement Learning mechanism. However, the representation of the continuous environment by the robot is discrete and the set up is a limited and preset world, with few primitive actions possible.

We would like to address the learning in the case of an unbounded, non-preset and continuous environment. This paper introduces **SGIM** (Socially Guided Intrinsic Motivation), an algorithm to deal with such spaces, by merging socially guided exploration and intrinsic motivation. The next section describes SGIM's intrinsic motivation part before its social interaction part. Then, we present the fishing experiment and its results.

2 Intrinsic Motivation : the SAGG-RIAC Algorithm

In this section we introduce Self-Adaptive Goal Generation - Robust Intelligent Adaptive Curiosity, an implementation of competence-based intrinsic motivations [Baranes and Oudeyer, 2010]. We chose this algorithm as the intrinsically motivation part of SGIM for its efficiency in learning a wide range of skills in high-dimensional space including both easy and unlearnable subparts. Moreover, its goal directedness allows bidirectional merging with socially guided methods based on feedback on either goal and/or means. Its ability to detect unreachable spaces also makes it suitable for unbounded spaces.

2.1 Formalisation of the Problem

Let us consider a robotic system which configurations/states are described in both a state space X (eg. actuator space), and an operational/task space Y. For given configurations $(x_1,y_1)\in X\times Y$, an action $a\in A$ allows a transition towards the new states $(x_2,y_2)\in X\times Y$. We define the action a as a parameterised dynamic motor primitive. While in classical reinforcement learning problems, a is usually defined as a sequence of micro-actions, parameterised motor primitives consist in complex closed-loop dynamical policies which are actually temporally extended macro-actions, that include at the low-level long sequences of micro-actions, but have the advantage of being controlled at the high-level only through the setting of a few parameters. The association $M:(x_1,y_1,a)\mapsto (x_2,y_2)$ corresponds to a learning exemplar that will be memorised, and the goal of our system is to learn both the forward

and inverse models of the mapping M. We can also describe the learning in terms of tasks, and consider y_2 as a goal which the system reaches through the $means\ a$ in a given $context\ (x_1,y_1)$. In the following, both points of view will be used interchangeably.

2.2 Global Architecture of SAGG-RIAC

SAGG-RIAC is a multi-level active learning algorithm and consists in pushing the robot to perform babbling in the goal space by self-generating goals which provide a maximal competence improvement for reaching those goals. Once a goal is set, a lower level active motor learning algorithm locally explores how to reach the given self-generated goal. The SAGG-RIAC architecture is organised into 2 levels:

- A higher level of active learning which decides what to learn, sets a goal y_g ∈ Y depending on the level of achievement of previous goals, and learns at longer time scale.
- A lower level of active learning that attempts to reach the goal y_g set by the higher level and learns at shorter time scale

2.3 Lower Level Learning

The lower level is made of 2 modules. The Goal Directed Low-Level Interest Computation module guides the system toward the goal y_g and creates a model of the world that may be reused afterwards for other goals. The Goal-Directed Low Level Actions Interest Computation module measures the interest level of the goal y_g by Sim, a function representing the similarity between the final state y_f of the reaching attempt, and the actual goal y_g . The exact definition depends on the specific learning task, but Sim is to be defined in $[-\infty;0]$, such that the higher $Sim(y_g,y_f,\rho)$, the more efficient the reaching attempt is.

2.4 Higher Level Learning

The two modules of the higher level compute the interesting goals to explore, depending on the performance of the shortterm level and the previous goals already explored.

The Goal Interest Computation module relies on the feedback of the lower level to map the interest level in the task space Y. The interest $interest_i$ of a region $R_i \subset Y$ is the local competence progress, over a sliding time window of the ζ more recent goals attempted inside R_i :

$$interest_i = \left| \frac{\left(\sum\limits_{j=|R_i|-\zeta}^{|R_i|-\frac{\zeta}{2}} \gamma_{y_j}\right) - \left(\sum\limits_{j=|R_i|-\frac{\zeta}{2}}^{|R_i|} \gamma_{y_j}\right)}{\zeta} \right|$$

where $\{y_1,y_2,...,y_k\}_{R_i}$ are elements of R_i indexed by their relative time order of experimentation and γ_{y_j} is the the competence of $y_j \in R_i$ and defined with respect to the similarity between the final state y_f of the reaching attempt, and the actual goal y_i :

$$\gamma_{y_j} = \begin{cases} Sim(y_j, y_f, \rho) & \text{if } Sim(y_j, y_f, \rho) \le \varepsilon_{sim} < 0 \\ 0 & \text{otherwise} \end{cases}$$

The *Goal Self-Generation* module uses the measure of interest to split *Y* into subspaces to maximally discriminate areas

according to their levels of interest and select the region where future goals will be chosen.

The goal self-generation mechanism involves random exploration of the space in order to map the level of interest for the different subparts. This prevents it from exploring efficiently large goal spaces containing small reachable subparts because of the need for discrimination of these subparts from unreachable ones. In order to solve this problem, we propose to bootstrap intrinsic motivation with social guidance. In the following section, we review different kinds of social interactions modes then describe our algorithm SGIM-D (Socially Guided Intrinsic Motivation by Demonstration).

3 SGIM Algorithm

3.1 Formalisation of the Social Interaction

Within the problem of learning the forward and the inverse models of the mapping $M:(x_1,y_1,a)\mapsto (x_2,y_2)$, we would like to introduce the role of a human teacher to boost the learning of the means a and goal y_2 in the contexts (x_1, y_1) and set a formalisation of the case where an imitator is trying to build good world models and where paying attention to the demonstrator is one strategy for speeding up this learning. Given the model estimated by the robot M_R , and by the human teacher M_H , we can consider social interaction as a transformation $SocInter: (M_R, M_H) \mapsto (M2_R, M2_H)$. The goal of the learning is that the robot acquires a perfect model of the world, i.e. that $SocInter(M_R, M_H) = (M_{perfect}, M_{perfect})$. Social interaction is a combination of: the human teacher's behaviour or guidance $SocInter_H$ and the machine learner's behaviour $SocInter_R$. We presume a transparent communication between the teacher and the learner, i.e. the teacher can access the real visible state of the robot as a noiseless function of its internal state $visible_R(M_R)$. Let us note $visible_R$ the "perfect visible state" of the robot, i.e. the value of the visible states of the robot when its estimation of the model is perfect: $M_R = M_{perfect}$. Moreover, we postulate that the teacher is omniscient, his estimation of the model is the perfect model $M_H = M_{perfect}$. Therefore, our social interaction is a transformation $SocInter: M_R \mapsto M$.

In order to define the social interaction that we wish to consider, we need to peruse the different possibilities.

3.2 Analysis of Social Interaction Modes

First of all, let us define which type of interaction takes place, and what role we shall give to the teacher. Taking inspiration from psychology, such as the use of motherese in child development [Breazeal and Aryananda, 2002] or the importance of positive feedback [Thomaz and Breazeal, 2008], rewardlike feedback seems to be important in learning. They typically provide an estimation of a distance between the robot's visible state and its "perfect visible state" : $SocInter_H \sim$ $dist(visible_R, visible_R)$. Yet, this cheering needs to be completed by games where parents show and instruct children interesting cases and help children reach their goals. Therefore, we prefer a demonstration type of interaction. Besides, social interaction can be separated into two broad categories of social learning [Call and Carpenter, 2002]: imitation where the learner copies the specific motor patterns a, and emulation where the learner attempts to replicate goal states $y_2 \in Y$. To enable both imitation and emulation and influence the learner both from the action and goal point of view, we provide the

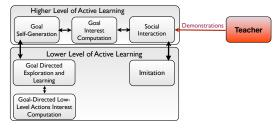


Figure 1: Structure of SGIM-D (Socially Guided Intrinsic Motivation by Demonstration). SGIM-D is organised into 2 levels.

learner with both a means and a goal examples: $SocInter_H \in A \times Y$. Indeed, the teacher who shows both a means and a goal offers the best opportunity for the learner to progress, for the learner can use both the means or the goal-driven approach.

Our next question is: when should the interaction occur? For the robot's adaptability or flexibility to the changing environment and demand from the user, interactions should take place throughout the learning process. In order to test the efficiency of our algorithm and control the way interactions occur, we choose to trigger the interaction at a constant frequency.

Lastly, to induce significative improvement of the learner, we shall provide him with demonstrations in a not yet learned subspace, in order to make the robot explore new goals and unexplored subspaces.

So as to bootstrap a system endowed with intrinsic motivation, we choose a learning by demonstration of means and goals, where the teacher introduces at regular pace a random demonstration among the unreached goals for SGIM-D.

3.3 Description of SGIM-D Algorithm

This section details how SGIM learns an inverse model in a continuous, unbounded and non-preset framework, combining both intrinsic motivation and social interaction. Our Socially Guided Intrinsic Motivation algorithm merges SAGG-RIAC as intrinsic motivation, with a learning by demonstration, as social interaction. SGIM-D includes two different levels of learning (fig. 1).

Higher Level Learning

The higher level of active learning decides which goal (x_2,y_2) is interesting to explore and contains 3 modules. The *Goal Self-Generation module* and the *Goal Interest Computation* module are as in SAGG-RIAC. The *Social Interaction* module manages the interaction with the human teacher. It interfaces the social guidance of the human teacher $SocInter_H$ with the Goal Interest Computation Module and interrupts the intrinsic motivation at every demonstration by the teacher. It first triggers an emulation effect, as it registers the demonstration (a_{demo}, y_{demo}) in the memory of the system and gives it as input to the goal interest computation module. It also triggers the imitation behaviour and sends the demonstrated action a_{demo} to the Imitation module of the lower level.

Lower Level Learning

The lower level of active learning also contains 3 modules. The Goal Directed Exploration and Learning module and the Goal Directed Low Level Actions Interest Computation module, as in SAGG-RIAC, use M_H to reach the self-generated goal (x_2,y_2) . The Imitation module interfaces with the highlevel Social Interaction module. It tries small variations to explore in the locality of a_{demo} and help address the correspondence problem in the case of a human demonstration which does not use the same parametrisation as the robot.

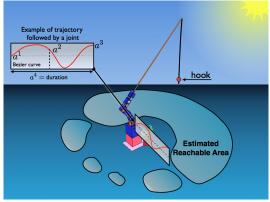


Figure 2: Fishing experimental setup. Our 6-dof robot arm manipulates a fishing rod. Each joint is controlled by a bezier curve parameterised by 4 scalars (initial, middle and final joint position and a duration). We track the position of the hook when it reaches the water surface.

The above description is detailed for our choice of SGIM by Demonstration. Such a structure remains suitable for other choices of social interaction modes, we only have to change the content of the Social Interaction module, and change the Imitation module to the chosen behaviour. Our structure, notably, can deal with cases where the intrinsically motivated part gives a feedback to the teacher, as the Goal Interest Computation module and the Social Interaction module communicate bilaterally. For instance, the case where the learner asks the teacher for demonstrations can still use this structure.

We have hitherto presented intrinsic motivation's SAGG-RIAC and analysed social learning and its different modes, to design Socially Guided Intrinsic Motivation by Demonstration (SGIM-D) that merges both paradigms, to learn a model in a continuous, unbounded and non-preset framework. In the following section we use SGIM-D to learn fishing skill.

4 Fishing Experiment

This fishing experiment focuses on the learning of inverse models in a continuous space, and deals with a very high-dimensional and redundant model. The model of a fishing rod in a simulator might be mathematically computed, but a real-world fishing rod's dynamics would be impossible to model. A learning system of such a case is therefore interesting.

4.1 Experimental Setup

Our continuous environment sets a 6 degrees-of-freedom robot arm that learns how to use a fishing rod (fig. 2), i.e. for a given goal position y_g where the hook should reach when falling into the water, which action a to perform.

In our experiment, X describes the actuator/joint positions and the state of the fishing rod. Y is a 2-D space that describes the position of the hook when it reaches the water. The robot always starts with the same initial position, x_1 and y_1 always take the same values x_{org} and y_{org} . Variable a describes the parameters of the commands for the joints. We choose to control each joint with a Bezier curve defined by 4 scalars (initial, middle and final joint position and a duration). Therefore an action is represented by 24 parameters: $a=(a^1,a^2,...a^{24})$ define the points $x=(x^1,x^2,...x^6)$ of the Bezier curve and then the joint positions made physically consistent which the robot attains sequentially . Because our experiment uses at each trial the same context (x_{org},y_{org}) , our system memorises after executing every action a only the association (a,y_2) and learns the context-free association $M: a\mapsto y_2$.

The experimental scenario sets the robot to explore the task space through intrinsic motivation when it is not inter-

rupted by the teacher. After P movements, the teacher interrupts whatever the robot is doing, and gives him an example (a_{demo}, y_{demo}) . The robot first registers that example in its memory as if it were its own. Then, the Imitation module tries to imitate the teacher with movement parameters $a_{imitate} = a_{demo} + a_{rand}$ where a_{rand} is a random movement parameter variation, so that $|a_{rand}| < \epsilon$. At the end of the imitation phase, SAGG-RIAC resumes the autonomous exploration, taking into account the new set of experience. We hereafter describe the low-level exploration, specific to this problem.

4.2 Empirical Implementation of the Low-Level Exploration

Let us first consider that the robot learns to reach a fixed goal position $y_g=(y_g^1,y_g^2)$. We first have to define the similarity function Sim with respect to the euclidian distance D:

$$Sim(y_g, y_f, y_{org}) = \begin{cases} -1 & \text{if } \frac{D(y_g, y_f)}{D(y_g, y_{org})} > 1 \\ -\frac{D(y_g, y_f)}{D(y_g, y_{org})} & \text{otherwise} \end{cases}$$

To learn the inverse model $InvModel: y \mapsto a$, we use the following optimisation mechanism which can be divided into: a exploitation regime and an exploration regime.

Exploitation Regime

The exploitation regime uses the memory to locally interpolate an inverse model. Given the high redundancy of the problem, we chose a local approach and extract the most reliable data by computing the set L of the l_{max} nearest neighbours of y_g and their corresponding movement parameters using an ANN method [Muja and Lowe, 2009] which is based on a tree split using the k-means process: $L = \{(y,a)_1,(y,a)_2,...,(y,a)_{l_{max}}\} \subset (Y\times A)^{l_{max}}$.

Then, for each element $(y,a)_l \in L$, we compute its reliability. Let K_l be the set of the k_{max} nearest neighbours of a_l chosen from the full dataset : $K_l = \{(y,a)_1,(y,a)_2,...,(y,a)_{k_{max}}\}$, and var_l is the variance of K_l . As the reliability of a movement depends both on the local knowledge and its reproductivity, we define the reliability of $(y,a)_l \in L$ as $dist(y_l,y_g)+\alpha \times var_l$, where α is a constant $(\alpha=0.5)$ in our experiment). We choose among L the smallest value, as the most reliable set $(y,a)_{best}$.

In the locality of the set $(y,a)_{best}$, we interpolate using the k_{max} elements of K_{best} to compute the action corresponding to $y_g: a_g = \sum_{k=1}^{k_{max}} coef_k a_k$ where $coef_k \sim Gaussian(dist(y_k,y_g))$ is a normalized gaussian.

Exploration Regime

The system just uses a random movement parameter to explore the space. It continuously estimates the distance between the goal y_g and the closest already reached position y_c , $dist(y_c, y_g)$. The system has a probability proportional to $dist(y_c, y_g)$ of being in the exploration regime, and the complementary probability of being in the exploitation regime.

4.3 Simulations

The experimental setup has been designed for a human teacher. Nevertheless, to test our algorithm, to control better the demonstrations of the teacher, to be able to run statistics, and as starting point, we used V-REP physical simulator with ODE physics engine, which updates every 50 ms. The noise of the control system of the 3D robot is estimated to 0.073

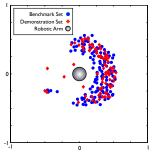


Figure 3: Maps of the benchmark points used to assess the performance of the robot, and the teaching set, used in SGIM.

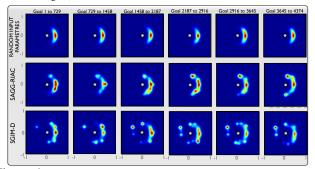


Figure 4: Histograms of the positions explored by the fishing rod inside the 2D goal space (y^1, y^2) . On each row shows the timeline of the cumulated set of points throughout 5000 random movements. Each row represents a different learning algorithm: random input parameters, SAGG RIAC and SGIM-D.

for 10 attempts of 20 random movement parameters while the reachable area spans between -1 and 1 for each dimension. Per experiment, we ran 5000 movements and assessed the performance on a 129 points benchmark set (fig. 3) every 250 movements. After several runs of random explorations and SAGG-RIAC, we determined the apparent reachable space as the set of all the reached points in the goal/task space, which makes up some 70 000 points. We then divided the space into small squares, and generated a point randomly in each square. Using a 26×16 grid, we obtained a set of 129 goal points in the task space, representative of the reachable space, and independent of the experiment data used.

Likewise, we prepared a teaching set of 27 demonstrations (fig. 3) and defined in the reachable space small squares subY. To each subY, we will choose a demonstration (a,y) so that $y \in subY$. So that the teacher gives the most useful demonstration, we compute $M_H^{-1}(subY) = \{a|M_H: a \mapsto y \in subY\}$. We tested all the movement parameters $a \in M_H^{-1}(subY)$ to choose the most reliable one a_{demo} , ie, the movement parameters that resulted in the smallest variance in the goal space $a_{demo} = min\{var(M_H(a)))\}_{a \in M_H^{-1}(subY)}$.

4.4 Experimental results

A Wide Range of Skills

We ran the experiment in the same conditions but with different learning algorithms, and plotted in fig. 4 the histogram of the positions of the fishing rod when it reaches the water surface. The 1st line of fig. 4 shows that a natural position lies around (0.5, 0) in the case of an exploration with random movement parameters. Most movements parameters map to a position of the hook around that central position. The second line of fig. 4 shows the histogram in the task space of the explored points under SAGG-RIAC algorithm throughout different timeframes. Compared to a random parameters exploration, SAGG-RIAC has increased the explored space, and most of all, explores more uniformly the explorable space. The

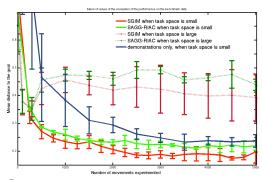


Figure 5: Evaluation of the performance of the robot under the learning algorithms: SAGG-RIAC and SGIM-D, when the task space is small or 20 times larger. We plotted the mean distance to the benchmark points over several runs of the experiment.

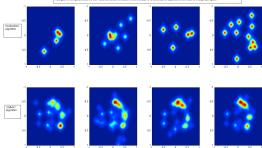


Figure 6: Histograms of the goals set by the Goal Self-Generation Module when the task space is large. The different figures correspond to the results for different runs of the experiment with SAGG-RIAC algorithm (1st row) and SGIM-D algorithm (2nd row). Both rows figures have been zoomed and centred on the reachable space

regions of interest change through time as the system finds new interesting subspaces to explore. Intrinsic motivation exploration results in a wider repertoire for the robot. Besides, Fig. 4 highlights a region around (-0.5, -0.25) that was ignored by both the random exploration and SAGG-RIAC, but was well explored by SGIM-D. This isolated subspace corresponds to a tiny subspace in the parameters space, seldom explored by the random exploration or seen by SAGG-RIAC which was focusing on the subspaces around the places it already explored. On the contrary, in SGIM, the teacher gives a demonstration that brings new competence to the robot, and triggers the system's interest to define the area as interesting.

Precision

To assess the precision of its learning, and compare its performance in large spaces, we plotted the performance of SAGG-RIAC, SGIM-D and when performing only variations of the teacher's demonstrations (with the same number of demonstrations as with SGIM-D). Fig. 5 shows the mean error for the benchmark in the case of a task space bounded close to the reachable space, and when we multiplied the size by 20. In the case of the small task space, the plots show that SGIM-D performs better than SAGG-RIAC or the learning by demonstrations alone. As expected, performance decreases when the size of the task space increases (cf. section 1). However it improves with SGIM-D, and the difference between SAGG-RIAC and SGIM-D is more important in the case of a large task space, thus the improvement is most significative when the task space size increases.

Identification of the reachable space

This difference in the performance is explained by Fig 6, which plots the histogram of the set of the self-generated goals and the subspaces explored by the robot. We can see that in the second row, most goals are within the reachable space, and cover mostly the reachable space. This means the SGIM-D

could differentiate the reachable subspaces from the unreachable subspaces. On the contrary, the first row shows goal points that appear disorganised: SAGG-RIAC has not identified which subspaces are unreachable. Demonstrations given by the teacher improved the learner's knowledge of the inverse model InvModel. We also note that the demonstrations occurred only once every 150 movements, meaning that even a slight presence of the teacher can improve significantly the performance of the autonomous exploration. In conclusion, SGIM-D improves the precision of the system with little intervention from the teacher, and helps point out key subregions to be explored. The role of SGIM-D is most significant when the size of the task space increases.

5 **Conclusion and Future Work**

Our experiment shows that SGIM learns a model of its environment, and little intervention from the teacher can improve its learning compared to demonstrations alone or SAGG-RIAC, especially in the case of a large task space. Even though the teacher is not omniscient, he can transfer his knowledge to the learner and bootstrap autonomous exploration.

Nevertheless, in this initial validation study in simulation, we made strong supposition about the teacher. He has the same motion generation rules than the robot, and is omniscient so that he teaches the robot the reachable space. A study of a non-omniscient teacher should show how his demonstrations bias the subspaces explored by the robot. Experiments with human demonstrations need to be conducted to address the problems of correspondence and biased teacher. Albeit these suppositions, our simulation indicates that SGIM-D successfully combines learning by demonstration and autonomous exploration even in an experimental setup as complex as having a continuous 24-dimension action space.

This paper introduces Socially Guided Intrinsic Motivation by Demonstration, a learning algorithm for models in a continuous, unbounded and non-preset environment, which efficiently combines social learning and intrinsic motivation. It proposes a hierarchical learning with a higher level that determines which goals are interesting either through intrinsic motivation or social interaction, and a lower-level learning that endeavours to reach it. Our framework takes advantage of the demonstrations of the teacher to explore unknown subspaces, to gain precision, and efficiently identify the reachable space from the unreachable space even in large task spaces thanks to the knowledge transfer from the teacher to the learner. It also takes advantage of the autonomous exploration to improve its performance in a wide range of tasks in the teacher's absence.

In our experiment, the robot imitates the teacher for a fixed duration before returning to emulation mode where SGIM-D takes into account the goal of this new data. However, future work on a more natural and autonomous algorithm to switch between imitation and emulation could improve the efficiency of the system.

AcknowledgmentsThis research was partially funded by ERC Grant EXPLOR-ERS 240007 and ANR MACSi.

References

- [Asada et al., 2009] Minoru Asada, Koh Hosoda, Yasuo Kuniyoshi, Hiroshi Ishiguro, Toshio Inui, Yuichiro Yoshikawa, Masaki Ogino, and Chisato Yoshida. Cognitive developmental robotics: A survey. IEEE Trans. Autonomous Mental Development, 1(1), 2009.
- [Baranes and Oudeyer, 2009] Adrien Baranes and Pierre-Yves Oudeyer. Riac: Robust intrinsically motivated active learning. In Proc. of the IEEE International Conference on Learning and Develop ment., 2009

- [Baranes and Oudeyer, 2010] Adrien Baranes and Pierre-Yves Oudeyer. Intrinsically motivated goal exploration for active motor learning in robots: A case study. In Proceedings of the IEEE/RSJ International Conference on Intelligent Robots and Systems (IROS), Taipei, Taiwan, 2010.
- [Barto et al., 2004] Andrew G. Barto, S Singh, and N. Chenatez. Intrinsically motivated learning of hierarchical collections of skills. In Proc. 3rd Int. Conf. Development Learn., pages 112-119, San Diego, CA, 2004.
- [Bishop, 2007] C.M. Bishop. Pattern recognition and machine learning. In Information Science and Statistics. Springer, 2007
- [Blumberg et al., 2002] Bruce Blumberg, Marc Downie, Yuri Ivanov, Matt Berlin, Michael Patrick Johnson, and Bill Tomlinson. Integrated learning for interactive synthetic characters. ACM Trans. Graph., 21:417-426, July 2002.
- [Breazeal and Aryananda, 2002] Cynthia Breazeal and Lijin Aryananda. Recognition of affective communicative intent in robot-directed speech. Autonomous Robots, 12:83-104, 2002. 10.1023/A:1013215010749
- [Calinon et al., 2007] Sylvain Calinon, Guenter F., and Aude Billard. On learning, representing and generalizing a task in a humanoid robot. IEEE Transactions on Systems, Man and Cybernetics, Part
- [Calinon, 2009] Sylvain Calinon. Robot Programming by Demonstration: A Probabilistic Approach. EPFL/CRC Press, 2009. EPFL Press ISBN 978-2-940222-31-5, CRC Press ISBN 978-1-4398-
- [Call and Carpenter, 2002] J. Call and M. Carpenter. Imitation in animals and artifacts, chapter Three sources of information in social learning, pages 211-228. Cambridge, MA: MIT Press., 2002.
- [Cederborg et al., 2010] T. Cederborg, M. Li, Adrien Baranes, and Pierre-Yves Oudeyer. Incremental local inline gaussian mixture regression for imitation learning of multiple tasks. In Proceedings of the IEEE/RSJ International Conference on Intelligent Robots and Systems (IROS), Taipei, Taiwan, 2010.
- [Chernova and Veloso, 2009] Sonia Chernova and Manuela Veloso. Interactive policy learning through confidence-based autonomy. Journal of Artificial Intelligence Research, 34, 2009
- [Clouse and Utgoff, 1992] J. Clouse and P. Utgoff. A teaching method for reinforcement learning, Proc. of the Nineth International Conf. on Machine Learning, 1992.
- [Cohn et al., 1996] David A. Cohn, Zoubin Ghahramani, and Michael I. Jordan. Active learning with statistical models. Journal of Artificial Intelligence Research, 4:129-145, 1996
- [Deci and Ryan, 1985] E.L. Deci and Richard M. Ryan. Intrinsic Motivation and self-determination in human behavior. Plenum Press, New York, 1985.
- [Fedorov, 1972] V. Fedorov. Theory of Optimal Experiment. Academic Press, Inc., New York, NY,
- [Kaplan et al., 2002] Frederic Kaplan, Pierre-Yves Oudeyer, E. Kubinyi, and A. Miklosi. Robotic clicker training. Robotics and Autonomous Systems, 38((3-4):197–206, 2002.
- [Kormushev et al., 2010] P. Kormushev, Sylvain Calinon, and D. G. Caldwell. Robot motor skill coordination with EM-based reinforcement learning. In Proc. IEEE/RSJ Intl Conf. on Intelligent Robots and Systems (IROS), pages 3232-3237, Taipei, Taiwan, October 2010.
- [Lopes and Oudeyer, 2010] M. Lopes and Pierre-Yves Oudeyer. Active learning and intrinsically motivated exploration in robots: Advances and challenges (guest editorial). IEEE Transactions on Autonomous Mental Development, 2(2):65-69, 2010.
- [Lopes et al., 2009] M. Lopes, F. Melo, B. Kenward, and José Santos-Victor. A computational model of social-learning mechanisms. Adaptive Behavior, 467(17), 2009.
- [Muja and Lowe, 2009] M. Muja and D.G. Lowe. Fast approximate nearest neighbors with automatic algorithm. In International Conference on Computer Vision Theory and Applications (VISAPP'09),
- [Nehaniv and Dautenhahn, 2007] Chrystopher L. Nehaniv and Kerstin Dautenhahn, editors. Imitation and Social Learning in Robots, Humans and Animals: Behavioural, Social and Communicative Dimensions, Cambridge, March 2007.
- [Oudeyer and Kaplan, 2008] Pierre-Yves Oudeyer and Frederic Kaplan. How can we define intrinsic motivations? In Proc. Of the 8th Conf. On Epigenetic Robotics., 2008
- [Oudeyer et al., 2007] Pierre-Yves Oudeyer, Frederic Kaplan, and V. Hafner. Intrinsic motivation systems for autonomous mental development. IEEE Transactions on Evolutionary Computation, 11(2):pp. 265-286, 2007.
- [Oudeyer et al., to appear] Pierre-Yves Oudeyer, Adrien Baranes, Frederic Kaplan, and Olivier Ly. Intrinsic Motivation in Animals and Machines, chapter Developmental constraints on intrinsically motivated skill learning: towards addressing high-dimensions and unboundedness in the real world.
- [Peters and Schaal, 2008] J. Peters and Stefan Schaal. reinforcement learning of motor skills with policy gradients. (4):682-97, 2008.
- [Roy and McCallum, 2001] N. Roy and A. McCallum. Towards optimal active learning through sam pling estimation of error reduction. In *Proc. 18th Int. Conf. Mach. Learn.*, volume 1, pages 143–160, 2001.
- [Ryan and Deci, 2000] Richard M. Ryan and Edward L. Deci. Intrinsic and extrinsic motivations: Classic definitions and new directions. Contemporary Educational Psychology, 25(1):54 - 67, 2000.
- [Schembri et al., 2007] M. Schembri, M. Mirolli, and Gianluca Baldassarre. Evolving internal reinforcers for an intrinsically motivated reinforcement learning robot. In Y. Demeris, B. Scasselati, and D. Mareschal, editors, Proceedings of the 6the IEEE International Conference on Development and Learning (ICDL07), 2007.
- [Schmidhuber, 2010] J. Schmidhuber. Formal theory of creativity. IEEE Transation on Autonomous Mental Development, 2(3):230-247, 2010.
- [Smart and Kaelbling, 2002] W.D. Smart and L.P. Kaelbling. Effective reinforcement learning for mobile robots,. Proceedings of the IEEE International Conference on Robotics and Automation, pages 3404-3410., 2002.
- [Thomaz and Breazeal, 2008] Andrea L. Thomaz and Cynthia Breazeal. Experiments in socially guided exploration: Lessons learned in building robots that learn with and without human teachers. Connection Science, Special Issue on Social Learning in Embodied Agents, 20(2):91–110, 2008.
- [Thomaz, 2006] Andrea L. Thomaz, Socially Guided Machine Learning, PhD thesis, MIT, 5 2006.
- [Weng et al., 2001] J. Weng, J. McClelland, A. Pentland, O. Sporns, I. Stockman, M. Sur, and E. Thelen. Autonomous mental development by robots and animals. Science, 291(599-600), 2001.