# Quantum phase transitions in the Kane-Mele-Hubbard model

M. Hohenadler, <sup>1</sup> Z. Y. Meng, <sup>2,3</sup> T. C. Lang, <sup>4</sup> S. Wessel, <sup>4</sup> A. Muramatsu, <sup>3</sup> and F. F. Assaad <sup>1</sup>

<sup>1</sup>Institut für Theoretische Physik und Astrophysik, Universität Würzburg, 97074 Würzburg, Germany
<sup>2</sup>Center for Computation and Technology, Louisiana State University, Baton Rouge, Louisiana 70803, USA
<sup>3</sup>Institut für Theoretische Physik III, Universität Stuttgart, 70550 Stuttgart, Germany
<sup>4</sup>Institute for Theoretical Solid State Physics, JARA-FIT, and JARA-HPC, RWTH Aachen University, 52056 Aachen, Germany
(Dated: October 29, 2018)

We study the two-dimensional Kane-Mele-Hubbard model at half filling by means of quantum Monte Carlo simulations. We present a refined phase boundary for the quantum spin liquid. The topological insulator at finite Hubbard interaction strength is adiabatically connected to the ground-state of the Kane-Mele model. In the presence of spin-orbit coupling, magnetic order at large Hubbard U is restricted to the transverse direction. The transition from the topological band insulator to the antiferromagnetic Mott insulator is in the universality class of the three-dimensional XY model. The numerical data suggest that the spin liquid to topological insulator and spin liquid to Mott insulator transitions are both continuous.

PACS numbers: 03.65.Vf, 71.27.+a, 71.30.+h, 75.10.-b, 75.10.Kt

#### I. INTRODUCTION

Topological insulators have attracted significant attention in recent years, <sup>1</sup> especially since their experimental realization. <sup>2</sup> Whereas the existence of the topological state and many of its consequences can be understood in terms of exactly solvable, noninteracting models, the interplay of a topological band structure and electronic correlations has become a very active field of research. The corresponding interacting models do not have general exact solutions, which has made computational methods one of the most important tools. A possible experimental route to the strongly correlated regime is based on optical lattices. <sup>3</sup>

The  $Z_2$  topological band insulator (TBI), or quantum spin-Hall insulator, closely related to the integer quantum Hall effect, 1 can be realized in the Kane-Mele (KM) model.<sup>4,5</sup> The latter describes electrons (or Dirac fermions) on the two-dimensional (2D) honeycomb lattice, with nearest-neighbor hopping and spin-orbit coupling. Originally motivated by graphene,<sup>5</sup> the spin-orbit coupling turned out to be much too small in this material for topological effects to be observable. However, the KM model and its extension, the Kane-Mele-Hubbard (KMH) model turn out to be a very useful theoretical framework. In particular, the honeycomb lattice geometry provides a direct connection to the recently discovered quantum spin liquid (QSL) phase of the Hubbard model on the same lattice.<sup>6</sup> For the latter, the Dirac spectrum with vanishing density of states at the Fermi level leads to a Mott transition at a finite critical Hubbard U, and the QSL phase lies between a semimetal and a magnetic insulator.<sup>6</sup> Finally, the symmetries of the KMH model permit the application of powerful quantum Monte Carlo (QMC) methods without a sign problem, <sup>7,8</sup> so that exact results can be obtained.

The phase diagram of the KMH model has been derived from QMC simulations,<sup>7,8</sup> and numerical results for the extent of the QSL were presented in Ref. 7. At any

nonzero spin-orbit coupling, the semimetal is replaced by the  $Z_2$  TBI. In contrast, the gapped QSL is found to be stable up to a finite critical value of the spin-orbit interaction. Finally, the magnetic transition of the Hubbard model, between the QSL and an antiferromagnetic Mott insulator (AFMI), is supplemented with a similar transition between the TBI and the AFMI in a potentially different universality class. On a qualitative level, certain aspects of the phase diagram were obtained for example in mean-field theory, <sup>9</sup> as well as with cluster methods <sup>10,11</sup> and variational QMC. <sup>12</sup>

The understanding of the KMH model is not complete. Many of the open questions are related to the perhaps most intriguing aspect of the model, namely the QSL phase. The recent results from approximate cluster methods for parameters in the QSL region of the exact phase diagram inaccurately suggest a rather complete understanding of this exotic phase. However, strictly speaking, any cluster method breaks translational symmetry, so that a true QSL phase is excluded from the outset. In this light, conclusions such as the absence of edge states, or the closing of the single-particle gap across the transition to the TBI are not surprising, as the QSL phase is replaced in these studies by a simple band insulator (a valence bond crystal). The large correlation lengths (small gaps) observed in the QSL phase in the Hubbard model<sup>6</sup> highlight the necessity of careful interpretation of the results obtained by cluster approximations in the context of the OSL. Interesting connections between TBIs and QSLs are discussed in Ref. 13.

The purpose of this paper is threefold. First, we present a much more detailed account of the QMC calculations underlying the phase diagram shown in Ref. 7. Second, we extend the number of points in parameter space and the observables calculated, in order to provide additional insight. We also present a refined phase boundary for the QSL phase. Third, we use the QMC method to investigate the quantum phase transitions, especially in the light of recent theoretical predictions. <sup>14,15</sup>

We show that the TBI–AFMI transition is in the expected 3D XY universality class, and provide evidence for the continuous nature of the QSL–TBI and the QSL–AFMI quantum phase transitions. In contrast to earlier work,<sup>7</sup> we only consider bulk properties. We also provide an overview of recent work on correlation effects in topological insulators with a focus on the KMH model.

The paper is organized as follows. In Sec. II we briefly review the model. Details about the QMC method are presented in Sec. III. Section IV contains our numerical results, beginning with the refined phase diagram, and followed by a detailed account of the various quantum phase transitions. We end with conclusions and an overview of open questions in Sec. V.

#### II. MODEL

The Hamiltonian of the KMH model can be written in the form  $H = H_{\text{KM}} + H_U$ , where

$$H_{\rm KM} = -t \sum_{\langle i,j \rangle} c_i^{\dagger} c_j + i \lambda \sum_{\langle \langle i,j \rangle \rangle} \nu_{ij} c_i^{\dagger} \sigma^z c_j ,$$

$$H_U = \frac{U}{2} \sum_{i} (c_i^{\dagger} c_i - 1)^2 . \tag{1}$$

Here  $c_{\boldsymbol{i}}^{\dagger} = \left(c_{\boldsymbol{i},\uparrow}^{\dagger}, c_{\boldsymbol{i},\downarrow}^{\dagger}\right)$  is a spinor of electron creation operators,  $\boldsymbol{i}$  is the position of a lattice site on the honeycomb lattice,  $\langle i, j \rangle$  denotes a pair of nearest neighbors, and  $\langle\langle i,j\rangle\rangle$  is a pair of next-nearest-neighbor lattice sites;  $\sigma^z$ is a Pauli matrix, and  $\nu_{ij} = \pm 1$  depending on whether the hopping path defined by the nearest-neighbor bonds connecting sites i and j bends to the right or to the left. The complex next-nearest-neighbor hopping term in Eq. (1) can be related to the spin-orbit interaction in graphene and accounts for a spin-dependent staggered magnetic field.<sup>5</sup> The choice of writing the interaction term  $H_U$  in an SU(2) invariant form is related to previous work on the Hubbard model on the honeycomb lattice, 6 in which it was essential to build this symmetry into the QMC method, see also Sec. III. In the presence of the spinorbit term, the SU(2) spin rotation symmetry is reduced to a U(1) symmetry. Throughout this work, we use periodic boundary conditions so that there are no edges, and take t as the unit of energy. The number of unit cells in each direction is denoted by L, the total number of unit cells is  $L^2$ , and the total number of lattice sites is  $N=2L^2$ . The lattice sizes used satisfy L=3l with linteger, and range from L=3 to L=18. We exclusively consider the case of a half-filled band.

A possible Rashba term is neglected from the outset, because it would cause a sign problem in the QMC simulations. However, a small but finite Rashba coupling does not destroy the TBI state of the KM model.<sup>4</sup> The noninteracting case U=0 has been solved in the original paper by Kane and Mele.<sup>4</sup> Most importantly, the groundstate is a  $Z_2$  TBI for any finite spin-orbit coupling  $\lambda$ . The KM model is closely related to a spinless model proposed by

Haldane which shows a quantum Hall effect and breaks time reversal invariance (TRI).  $^{16}$  Combining two copies of the Haldane model gives the KM model exhibiting the quantum spin-Hall effect and preserving TRI.  $^{4,13}$ 

Hamiltonian (1) has been studied by means of mean-field and analytical approaches, 9,17–20 QMC simulations, 7,8,12 the variational cluster approach, 10 cluster dynamical mean-field theory, 11 and field theory. 14,15 A more detailed discussion of previous results will be given in Sec. IV.

#### III. METHOD

We employ a projective auxiliary-field determinant QMC algorithm similar to Ref. 6, which has previously been applied to the KMH model.<sup>7,8</sup> The method is based on the relation

$$\langle \Psi_0 | O | \Psi_0 \rangle = \lim_{\theta \to \infty} \frac{\langle \Psi_{\rm T} | e^{-\theta H/2} O e^{-\theta H/2} | \Psi_{\rm T} \rangle}{\langle \Psi_{\rm T} | e^{-\theta H} | \Psi_{\rm T} \rangle}$$
 (2)

for the expectation value of an operator O, with a trial wave function  $|\Psi_{\rm T}\rangle$  that is required to be nonorthogonal to the groundstate  $|\Psi_0\rangle$ . It is beyond the scope of this article to describe the details of the algorithm, and the interested reader is referred to Ref. 21. Instead, we concentrate on aspects specific to the calculations presented here, namely the choice of the trial wave function, the Hubbard-Stratonovich (HS) transformation, and the absence of the minus-sign problem for a half-filled band.

#### A. Trial wave function

In order to simplify the implementation, the trial wave function is taken to be a single Slater determinant, and can hence always be written in terms of the groundstate of a single-particle Hamiltonian  $H_{\rm T}$ . There are many possible choices for  $|\Psi_{\rm T}\rangle$ . One can for example decide to optimize the overlap with the groundstate at the expense of symmetries.<sup>22</sup> Here we have preserved symmetries, and have chosen  $|\Psi_{\rm T}\rangle$  to be the groundstate of the KM model, which is defined by the first line of Eq. (1). For  $\lambda \neq 0$ , the groundstate of the noninteracting problem at half filling is insulating. Hence, the trial wave function is nondegenerate and has all the symmetries of the Hamiltonian. At  $\lambda = 0$ , the situation is more delicate. For the considered lattice sizes, L=3l, the two nonequivalent Dirac points are located at the Fermi surface, and the groundstate of the noninteracting model at half filling is four-fold degenerate in each spin sector. We lift this degeneracy by means of a twist in the boundary condition in  $H_{\rm T}$  in the direction  $\boldsymbol{a}_1 = (1,0),$ 

$$H_{\rm T} = -t \sum_{\langle i,j \rangle} c_{i}^{\dagger} c_{j}^{\dagger} \exp \left[ \frac{2\pi i}{\Phi_{0}} \int_{i}^{j} \mathbf{A} \cdot d\mathbf{l} \right] , \qquad (3)$$

with  $A = \Phi a_1/L$ . The twist preserves translation symmetry, so that the total momentum remains a good quantum number. In particular, for an infinitesimal twist, the groundstate has vanishing total momentum. Because finite values of  $\Phi$  lead to a breaking of the  $C_3$  lattice symmetry, the trial wave function cannot be classified according to the irreducible representation of this group at  $\lambda = 0$ . After lifting possible degeneracies,  $|\Psi_{\rm T}\rangle$  corresponds to the nondegenerate groundstate of  $H_{\rm T}$ . This implies the relation

$$\lim_{\Theta \to \infty} e^{-\Theta(H_{\rm T} - E_{\rm T})} = |\Psi_{\rm T}\rangle\langle\Psi_{\rm T}|, \qquad (4)$$

where  $E_{\rm T}$  is the corresponding groundstate energy.

#### B. Hubbard-Stratonovich transformation

We choose a HS transformation of the Hubbard term  $H_U$  that couples to the total density  $n_i = n_{i\uparrow} + n_{i\downarrow}$ , thereby conserving the SU(2) spin symmetry for every field configuration. In principle, HS transformations that couple to the z-component of spin are also possible. However, at low temperatures, it is often difficult to restore the  $\lambda = 0$  SU(2) spin symmetry of the total Hamiltonian by stochastic sampling. An SU(2) spin symmetric transformation was previously used in Refs. 23,24.

After a Trotter decomposition with imaginary time step  $\Delta \tau$  to isolate the interaction term, our HS transformation for a general operator O reads

$$e^{-\Delta\tau O^2} = \sum_{l=\pm 1,\pm 2} \gamma(l) e^{i\sqrt{\Delta\tau}\,\eta(l)O} + \mathcal{O}(\Delta\tau^4)\,, \quad (5)$$

with the two functions  $\gamma(l)$  and  $\eta(l)$  of the auxiliary field l (with  $l=\pm 1,\pm 2$ ) taking on the values

$$\gamma(\pm 1) = (1 + \sqrt{6}/3)/4, \qquad \eta(\pm 1) = \pm \sqrt{2(3 - \sqrt{6})},$$
  
$$\gamma(\pm 2) = (1 - \sqrt{6}/3)/4, \qquad \eta(\pm 2) = \pm \sqrt{2(3 + \sqrt{6})}.$$
  
(6)

Equation (5) is an approximation to the Gaussian integral and introduces an overall systematic error of the order  $\Delta \tau^3$ , which is negligible in comparison to the Trotter error of order  $\Delta \tau^2$ . The major advantage of this approximation is that we can avoid using continuous auxiliary fields while retaining spin rotation symmetry. For the Hubbard interaction, we have  $O = \sqrt{U/2}(n_{\uparrow} + n_{\downarrow} - 1)$  and it is understood that the HS fields acquire space and time indices,  $l \mapsto l_{i,\tau}$ .

## C. Absence of a sign problem

We prove the absence of the minus-sign problem for the *projective* QMC method at half filling. With the Trotter decomposition, choice of trial wave function and HS transformation, the denominator of Eq. (2) factors into spin-up and spin-down determinants,

$$\langle \Psi_{\mathrm{T}} | \prod_{\tau=1}^{L_{\tau}} e^{-\Delta \tau H_{\mathrm{KM}}} e^{-\Delta \tau H_{U}} | \Psi_{\mathrm{T}} \rangle = \mathrm{Tr} \left[ \lim_{\Theta \to \infty} e^{-\Theta(H_{\mathrm{T}} - E_{\mathrm{T}})} \prod_{\tau=1}^{L_{\tau}} e^{-\Delta \tau H_{\mathrm{KM}}} e^{-\Delta \tau H_{U}} \right] = \lim_{\Theta \to \infty} \sum_{\{l_{i,\tau}\}} \prod_{\sigma} \prod_{\tau=1}^{L_{\tau}} \prod_{\mathbf{i}} \gamma(l_{\mathbf{i},\tau}) W_{\sigma},$$

$$(7)$$

where we have used Eq. (4) to introduce a trace,  $\{l_{i,\tau}\}$  denotes an auxiliary-field configuration, and with the weights

$$W_{\sigma} = \operatorname{Tr}\left[e^{\Theta E_{\mathrm{T}}} \exp\left\{-\Theta \sum_{ij} c_{i\sigma}^{\dagger} [h_{\mathrm{T}}(\Phi)]_{ij} c_{j\sigma}\right\} \prod_{\tau=1}^{L_{\tau}} \exp\left\{-\Delta \tau \sum_{ij} c_{i\sigma}^{\dagger} \left(A_{t} + A_{\lambda,\sigma}\right)_{ij} c_{j\sigma}\right\} \times \exp\left\{i\sqrt{\Delta \tau U/2} \sum_{i} \eta(l_{i,\tau}) (n_{i\sigma} - 1/2)\right\}\right].$$
(8)

Here we introduced the notation  $H_{\rm T} = \sum_{ij\sigma} c_{i\sigma}^{\dagger} [h_{\rm T}(\Phi)]_{ij} c_{j\sigma}$  and  $H_{\rm KM} = \sum_{ij\sigma} c_{i\sigma}^{\dagger} (A_t + A_{\lambda,\sigma})_{ij} c_{j\sigma}$ . Proving the absence of a negative sign problem at half filling amounts to showing that  $W_{\uparrow}^* = W_{\downarrow}$ . Since the trace in Eq. (8) is

over one spin sector, we drop the spin index on the fermion operators to lighten the notation and obtain

$$W_{\uparrow}^{*} = \operatorname{Tr}\left[e^{\Theta E_{T}} \exp\left\{-\Theta \sum_{ij} c_{i}^{\dagger} [h_{T}^{*}(\Phi)]_{ij} c_{j}\right\} \prod_{\tau=1}^{L_{\tau}} \exp\left\{-\Delta \tau \sum_{ij} c_{i}^{\dagger} (A_{t}^{*} + A_{\lambda,\uparrow}^{*})_{ij} c_{j}\right\} \right.$$

$$\times \exp\left\{-i \sqrt{\Delta \tau U/2} \sum_{i} \eta(l_{i,\tau}) (n_{i} - 1/2)\right\}\right]$$

$$= \operatorname{Tr}\left[e^{\Theta E_{T}} \exp\left\{-\Theta \sum_{ij} c_{i} [h_{T}^{*}(\Phi)]_{ij} (-1)^{i+j} c_{j}^{\dagger}\right\} \prod_{\tau=1}^{L_{\tau}} \exp\left\{-\Delta \tau \sum_{ij} c_{i} (A_{t}^{*} + A_{\lambda,\uparrow}^{*})_{ij} (-1)^{i+j} c_{j}^{\dagger}\right\} \right.$$

$$\times \exp\left\{i \sqrt{\Delta \tau U/2} \sum_{i} \eta(l_{i,\tau}) (1 - n_{i} - 1/2)\right\}\right].$$

$$(9)$$

The second line follows from the canonical transformation  $c_i \to (-1)^i c_i^{\dagger}$ , where the phase factor  $(-1)^i$  takes the value 1 (-1) on sublattice A (B). The Hamiltonian  $H_{\rm T}$  which generates the trial wave function has nonvanishing matrix elements only between sites on opposite sublattices. Hence  $(-1)^{i+j} = -1$  and

$$c_{\boldsymbol{i}}[h_{\mathrm{T}}^{*}(\boldsymbol{\Phi})]_{\boldsymbol{i}\boldsymbol{j}}(-1)^{\boldsymbol{i}+\boldsymbol{j}}c_{\boldsymbol{j}}^{\dagger} = c_{\boldsymbol{j}}^{\dagger}[h_{\mathrm{T}}^{*}(\boldsymbol{\Phi})]_{\boldsymbol{i}\boldsymbol{j}}c_{\boldsymbol{i}} = c_{\boldsymbol{j}}^{\dagger}[h_{\mathrm{T}}(\boldsymbol{\Phi})]_{\boldsymbol{j}\boldsymbol{i}}c_{\boldsymbol{i}}. \tag{10}$$

Similarly, for the hopping term,

$$c_{\boldsymbol{i}}(A_t^*)_{\boldsymbol{i}\boldsymbol{j}}(-1)^{\boldsymbol{i}+\boldsymbol{j}}c_{\boldsymbol{j}}^{\dagger} = c_{\boldsymbol{j}}^{\dagger}(A_t)_{\boldsymbol{j}\boldsymbol{i}}c_{\boldsymbol{i}}.$$
 (11)

Since the spin-orbit term involves hopping between sites on the same sublattice, we have

$$\begin{aligned} c_{\boldsymbol{i}}(A_{\lambda,\uparrow}^*)_{\boldsymbol{i}\boldsymbol{j}}(-1)^{\boldsymbol{i}+\boldsymbol{j}}c_{\boldsymbol{j}}^{\dagger} &= -c_{\boldsymbol{j}}^{\dagger} \left(A_{\lambda,\uparrow}\right)_{\boldsymbol{j}\boldsymbol{i}} c_{\boldsymbol{i}} \\ &= c_{\boldsymbol{j}}^{\dagger} \left(A_{\lambda,\downarrow}\right)_{\boldsymbol{i}\boldsymbol{i}} c_{\boldsymbol{i}}. \end{aligned} \tag{12}$$

Using Eqs. (10)–(12), one sees that indeed

$$W_{\uparrow}^* = W_{\downarrow} \,, \tag{13}$$

so that no sign problem exists at the particle-hole symmetric point of the KMH model in the present formulation of the QMC algorithm.<sup>7</sup> The underlying reason is time reversal symmetry, which implies  $A_{\lambda,\downarrow} = -A_{\lambda,\uparrow}$ .

#### D. Measurements

For a given auxiliary-field configuration, we have to solve a free-electron Hamiltonian with external fields that vary in time and space. Consequently, Wick's theorem holds, and it is sufficient to compute the single-particle Green functions

$$G_{\sigma}(\boldsymbol{i}, \boldsymbol{j}, \tau, \tau') = -\langle \Psi_{0} | Tc_{\boldsymbol{i}, \sigma}(\tau) c_{\boldsymbol{i}, \sigma}^{\dagger}(\tau') | \Psi_{0} \rangle \qquad (14)$$

to calculate arbitrary correlation functions. For the calculation of  $G_{\sigma}$  we have followed Ref. 25. The single-particle gap  $\Delta_{\rm sp}$  at the Dirac point and the (staggered) spin gap  $\Delta_{\rm s}$  at q=0 are extracted from fits to the corresponding Green functions.<sup>6</sup>

#### E. Projection parameter and Trotter discretization

The projective algorithm involves two numerical parameters, namely the projection parameter  $\theta$  and the Trotter time step  $\Delta \tau$ . Both parameters were chosen such that their influence on the results is smaller than the statistical errors. Explicitly, we used  $\Delta \tau t = 0.05$  or 0.1, and  $\theta t = 40$ –60.

#### IV. RESULTS

In order to better orient the discussion, we first present the phase diagram of the KMH model in Sec. IV A together with a review of recent work, before elaborating on the various quantum phase transitions.

### A. Phase diagram

Figure 1 shows the groundstate phase diagram of the KMH model, as obtained from QMC simulations. In addition to the three phases of the Hubbard model on the honeycomb lattice, the spin-orbit coupling introduces a  $Z_2$  TBI. The gapless SM phase exists only at  $\lambda=0$ . Whereas the TBI and the QSL phase are fully gapped (finite single-particle gap  $\Delta_{\rm sp}$  and spin gap  $\Delta_{\rm s}$ ), the magnetic phase has  $\Delta_{\rm sp}>0$  but  $\Delta_{\rm s}=0$ . Here all gaps refer to the bulk, and are not to be confused with the metallic, gapless edge states of the TBI phase of the KMH model.

To the best of our knowledge, the QSL phase is characterized by the absence of any local order parameter which would reflect a broken-symmetry state. It can hence be regarded as a genuine Mott insulating state, which should be stable with respect to small perturbations such as spin-orbit coupling. In the case of an odd number of electrons per unit cell, the generalization of the Lieb-Schultz-Mattis theorem to two dimensions<sup>26</sup> suggests the presence of topological order in the most general sense. Since the half-filled honeycomb lattice has two electrons per unit cell, this topological ordering still has

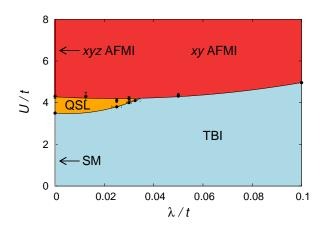


FIG. 1: (Color online) Groundstate phase diagram of the Kane-Mele-Hubbard model as obtained from QMC simulations. The four phases are a  $Z_2$  topological band insulator (TBI) with nonzero single-particle (spin) gap  $\Delta_{\rm sp}>0$  ( $\Delta_{\rm s}>0$ ), a semimetal (SM,  $\Delta_{\rm sp}=\Delta_{\rm s}=0$ ) existing at  $\lambda=0$ , a quantum spin liquid (QSL,  $\Delta_{\rm sp}>0$ ,  $\Delta_{\rm s}>0$ ), and an antiferromagnetic Mott insulator (AFMI,  $\Delta_{\rm sp}>0$ ,  $\Delta_{\rm s}=0$ ). Magnetic order in the z direction exists in the AFMI at  $\lambda=0$ , but can be excluded for  $\lambda/t\geq 0.002$  and all values of U/t shown. Lines are quadratic fits to the QMC data points.

to be numerically demonstrated or refuted. The underlying  $SU(2) \times SU(2)/Z_2$  symmetry of the Hubbard model on the honeycomb lattice has led to the prediction of a  $Z_2 \times Z_2$  QSL with mutual spin-charge statistics.<sup>27</sup> Sublattice pairing states have been put forward by various authors to account for the QSL phase. 28,29 A canonical consequence of the above topologically ordered phases is that, assuming a continuous phase transition, the magnetically ordered phase would not be a simple Néel state, thus leading to conjectures that can be tested numerically.<sup>28,29</sup> Finally, in the presence of spin-orbit coupling, the possibility of the emergence of a topological Mott insulating phase, in which the spinons carry the topological character of the phase, remains. 30,31 For the KMH model, recent theoretical suggestions include a  $\mathbb{Z}_2$  $QSL^{15}$  and a chiral  $QSL^{20}$ 

The boundary of the magnetic phase is obtained from the onset of long-range antiferromagnetic order in the xy plane. Longitudinal order, present at  $\lambda=0$ , can be excluded in Fig. 1 for all U/t and for  $\lambda/t \geq 0.002$ , so that the xyz AFMI phase is confined to a very small (possibly infinitesimal) interval starting at  $\lambda=0$ . The SM-TBI transition is evinced by the simultaneous opening of a single-particle and a spin gap, which as a function of  $\lambda$  closely follow the U=0 results. The QSL-TBI transition for intermediate Hubbard U and small  $\lambda$  turns out to be the most difficult and perhaps most interesting case, with the critical values extracted from a cusp (consistent with a closing) of the single-particle gap  $\Delta_{\rm sp}$  and the spin gap  $\Delta_{\rm s}$ . A more detailed discussion is given below.

Our numerical results suggest that the TBI phase at finite U is adiabatically connected to the TBI state of the

KM model (U=0). Similarly, the QSL phase is stable over a finite range of  $\lambda$ , in accordance with theoretical predictions. Except for the smaller range of spin-orbit couplings compared to Ref. 7, which is chosen here to highlight the structure of the phase diagram around the QSL, we have obtained a number of additional points for the phase boundary of the QSL. The refined QSL phase boundary reveals a direct magnetic transition between the QSL and the AFMI phase at finite  $\lambda$ . Our numerical data suggest the existence of a multicritical point where the QSL, TBI and AFMI phases meet. The estimated location of this point is  $(\lambda_{\rm c}, U_{\rm c}) \approx (0.035t, 4.2t)$ .

Let us compare the phase diagram in Fig. 1 to other work. The magnetic phase boundary was calculated using mean-field theory. 9 In that work, a transition from the TBI to an AFMI phase is observed, with the critical U increasing with increasing  $\lambda$  and comparable to the band width. However, the numerical values differ by up to a factor of two. The phase diagram from unbiased QMC simulations was presented by three of us. At that time, only one point on the QSL-TBI phase boundary was available, and the suggested dome-like structure of the QSL phase was based on the fact that the spin gap takes on its maximum around U/t = 4, in the middle of the  $\lambda = 0$  QSL phase. Soon after this work, QMC results for the phase diagram were published by Zheng et al.<sup>8</sup> Except for the absence of the QSL-TBI phase boundary, their phase diagram is compatible with previous<sup>7</sup> and current results (Fig. 1). The line  $\lambda/t = 0.1$  was studied by Yamaji and Imada using variational QMC simulations, <sup>12</sup> although with rather large quantitative differences concerning the location of the TBI-AFMI transition. The phase diagram has also been calculated using the variational cluster approach, 10 and cluster dynamical meanfield theory. 11 Apart from the fact that a true QSL phase is not accessible in any cluster calculation, the overall structure of the phase diagram in these works is consistent with Fig. 1. The quantitative phase boundaries seem to be slightly more accurate in the cluster dynamical mean-field case. <sup>11</sup> Both papers show a "QSL"-TBI phase boundary whose shape is in accordance with our refined phase diagram in Fig. 1.

Lee<sup>14</sup> and Griset and Xu<sup>15</sup> have recently made predictions about the nature of some of the phase transitions. In both works, the TBI–AFMI transition is argued to be in the 3D XY universality class, as already hinted at in Ref. 7. Griset and Xu further suggest that both the QSL–AFMI and the QSL–TBI transitions could be first order quantum phase transitions.<sup>15</sup> They also highlight the possibility of an additional, nematic order-disorder transition inside the AFMI at  $\lambda=0$ , instead of a proposed chiral AF order-disorder transition in the Hubbard model<sup>29</sup> that should persist also at  $\lambda>0$ .<sup>15</sup> The phase diagram of the KMH model has also been calculated using analytical methods.<sup>19,20</sup>

With the number of phases and their boundaries being rather well established, the important open questions about the phase diagram concern the nature of the QSL

and AFMI phases, and of the various phase transitions. The structure of the phase diagram implies the existence of several distinct quantum phase transitions: SM–TBI, TBI–AFMI, QSL–AFMI, and QSL–TBI. The remaining SM–QSL transition only occurs at  $\lambda=0$ , and has been studied in detail before.<sup>6</sup> We discuss each of these transitions below.

The remainder of this section is organized as follows. We first consider the SM–TBI transition (at fixed U/t=2, see Fig. 1) and the TBI–AFMI transition (at fixed  $\lambda/t=0.1$ ), for which we can provide a fairly complete picture. From this we move on to the QSL–AFMI transition (considering  $\lambda/t=0.0125$ ), and finally the QSL–TBI transition (at U/t=4).

#### B. Semimetal to topological insulator transition

We begin with the SM-TBI transition. To this end, we keep U/t=2 fixed. In the absence of interactions, the spin-orbit term breaks the sublattice symmetry and generates a mass gap as well as a topological band structure. Due to the underlying U(1) spin symmetry, the band structure corresponds to two Haldane models with Chern numbers of opposite sign in the two spin sectors.<sup>4</sup>

Figure 2(a) shows QMC results for the single-particle gap  $\Delta_{\rm sp}$  and the spin gap  $\Delta_{\rm s}$  as a function of  $\lambda$  at U/t=2. Starting in the SM phase at  $\lambda=0$ , where both gaps are zero,  $\Delta_{\rm sp}$  and  $\Delta_{\rm s}$  become nonzero for any finite  $\lambda$ , and increase with increasing spin-orbit coupling. The QMC results at U/t=2 closely follow the corresponding gaps for the noninteracting case  $U=0,^5$   $\Delta_{\rm sp}=3\sqrt{3}\lambda$  and  $\Delta_{\rm s}=2\Delta_{\rm sp}$ . Interaction effects manifest themselves as a minor suppression of both gaps compared to their noninteracting values, especially at larger  $\lambda/t$ , and by the spin gap falling below  $2\Delta_{\rm sp}$ .

From these results, we draw the following conclusions. First, the SM phase of the Hubbard model is unstable at finite  $\lambda$ , and hence only exists for  $\lambda=0$ , as indicated in Fig. 1. Second, the very small deviations in the dependence of the gaps on  $\lambda$  compared to the noninteracting case suggest that the TBI phase at U>0 is essentially the same as at U=0, provided U remains small enough to avoid the magnetic transition. This finding suggests that the two states are adiabatically connected. The minor role of bulk interactions inside the TBI phase may be regarded as a consequence of the single-particle energy gap, and has been exploited to develop an effective model of the helical edges with a Hubbard U only at the edge sites of a ribbon. 7,32

The results for  $\Delta_{\rm sp}$  and  $\Delta_{\rm s}$  in Fig. 2(a) are obtained from finite-size scaling, as shown for selected values of  $\lambda/t$  in Figs. 2(b) and (c). Whereas  $\Delta_{\rm sp}$  shows the familiar monotonic decrease with increasing system size, the spin gap reveals an unusual finite-size scaling behavior. Deep in the TBI phase [e.g., the top curve in Fig. 2(c) corresponding to  $\lambda/t = 0.03$ ],  $\Delta_{\rm s}$  systematically increases with increasing system size L. For small  $\lambda$  (for example,

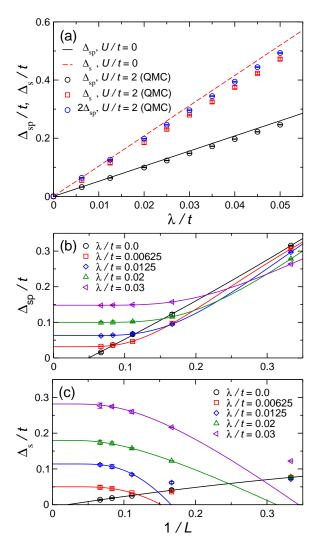


FIG. 2: (Color online) (a) Single-particle gap  $\Delta_{\rm sp}$ ,  $2\Delta_{\rm sp}$  and spin gap  $\Delta_{\rm s}$  as a function of  $\lambda$  at U/t=2, across the SM–TBI transition. The QMC results are obtained from finite-size extrapolation using the fitting function Eq. (21) at  $\lambda=0$  and Eq. (20) for  $\lambda>0$ . The numerical results shown as symbols agree well with the corresponding gaps of the KM model (U=0),  $^5\Delta_{\rm sp}=3\sqrt{3}\lambda$  and  $\Delta_{\rm s}=2\Delta_{\rm sp}$ , revealing the adiabatic connection between the TBI at U=0 and at U>0. (b) Finite-size scaling of the single-particle gap at selected values of  $\lambda/t$ . (c) Finite-size scaling of the spin gap; for  $\lambda>0$ , we neglect the L=3 results in the extrapolation.

 $\lambda/t=0.0125$ ) and small L, the scaling behavior is more complex, and only the system sizes beyond the crossover have been used in the extrapolation. The increase of  $\Delta_{\rm s}$  with increasing L is a correlation effect; the spin gap is independent of L for U=0. The observed increase of  $\Delta_{\rm s}$  with system size can be reproduced using first-order perturbation theory in U.

A possible physical explanation is inspired by the observation that for small L,  $\Delta_{\rm s}(L) < 2\Delta_{\rm sp}(L)$ , see Figs. 2(b) and (c). In contrast, the extrapolated values almost match the relation for the noninteracting

case,  $\Delta_{\rm s}\approx 2\Delta_{\rm sp}$ , as shown in Fig. 2(a). The strongly suppressed spin gap for small system sizes indicates pronounced particle-hole binding, driven by correlation-induced magnetic fluctuations. If the length scale of these fluctuations, which are a precursor of the magnetic transition at  $U_{\rm c}$ , exceeds the system size, the spin gap is expected to be suppressed similar to the magnetic phase where  $\Delta_{\rm s}\to 0$  as  $L\to\infty$ . Increasing L beyond the correlation length will restore the behavior expected for the weakly or noninteracting TBI phase. We will see below (Fig. 9) that for larger U/t=4, the spin gap is suppressed to values much below  $2\Delta_{\rm sp}$  even in the thermodynamic limit. Although a complete understanding of this effect is currently missing, we regard the unusual spin gap scaling as a signature of a correlated TBI.

# C. Topological insulator to antiferromagnet transition

At large U/t, the TBI phase of the half-filled KMH model undergoes a transition to an AFMI, and TRI is spontaneously broken.<sup>9</sup> In the strong-coupling limit,  $U/t \gg 1$ , the charge degrees of freedom are frozen and one can derive an effective spin model with antiferromagnetic nearest-neighbor Heisenberg exchange  $J = 4t^2/U$ that promotes isotropic magnetic order in the xy and zdirections. The spin-orbit term of the KMH model reduces the SU(2) spin symmetry of the Hubbard model to a U(1) symmetry corresponding to conservation of the total z-component of spin. Second-order perturbation theory gives an exchange interaction  $J' = 4\lambda^2/U$ between next-nearest neighbors. Importantly, the exchange is antiferromagnetic in the longitudinal direction,  $J'S_{i}^{z}S_{i}^{z}$ , but ferromagnetic in the transverse direction,  $-J'(S_i^x S_j^x + S_i^y S_j^y)$ . Combining all the exchange terms, magnetic order in the z direction becomes frustrated, and the system favors an easy-plane Néel state. The so-called KM-Heisenberg model was recently studied analytically.<sup>20</sup>

From the above considerations, xy order is expected both for  $\lambda = 0$  and  $\lambda \neq 0$ . Hence, the phase boundary of the AFMI phase can be determined from the onset of transverse long-range magnetic order by monitoring the transverse structure factor

$$S_{\rm AF}^{xy} \equiv \sum_{\alpha} [S_{\rm AF}^{xy}]^{\alpha\alpha} , \qquad (15)$$

$$[S_{\rm AF}^{xy}]^{\alpha\beta} = \frac{1}{L^2} \sum_{rr'} (-1)^{\alpha} (-1)^{\beta} \langle \Psi_0 | S_{r\alpha}^+ S_{r'\beta}^- + S_{r\alpha}^- S_{r'\beta}^+ | \Psi_0 \rangle .$$

Here r,r' denote unit cells,  $\alpha,\beta\in\{A,B\}$  are sublattice indices,  $(-1)^{\alpha}=1$  (-1) for  $\alpha=A$  (B), and we have taken the trace of the corresponding  $2\times 2$  matrix of the structure factor. The quantity  $S_{\rm AF}^{xy}/N$  (with  $N=2L^2$ ) extrapolates to zero below  $U_{\rm c}(\lambda)$ , but takes on a finite value in the thermodynamic limit for  $U\geq U_{\rm c}(\lambda)$ , which is inside the AFMI phase of Fig. 1.<sup>7,8</sup> It is also related to the transverse magnetization via  $m_{xy}^2=S_{\rm AF}^{xy}/N$ .

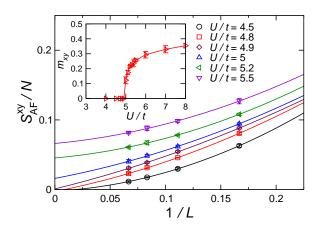


FIG. 3: (Color online) Finite-size scaling of the rescaled magnetic structure factor  $S_{\rm AF}^{xy}/N$  defined in Eq. (15) at  $\lambda/t=0.1$  for different values of U/t, across the TBI–AFMI transition. The curves (representing polynomial fits) extrapolate to zero for U/t < 4.9, and to a finite value for  $U/t \geq 5.0$ , giving the critical value  $U_{\rm c}/t=4.95(5)$ . A more accurate estimate  $U_{\rm c}/t=4.96(4)$  is obtained from Fig. 5(a). The inset shows the order parameter  $m^{xy}$  as obtained from extrapolation to the thermodynamic limit.

Numerical results for  $\lambda/t = 0.1$  are shown in Fig. 3; the transition is most obvious from the extrapolated order parameter shown in the inset. The extrapolation of  $S_{AF}^{xy}/N$  in system size gives a critical value  $U_c/t =$ 4.95(5). This value agrees with the slightly more accurate estimate  $U_c/t = 4.96(4)$  which follows from the intersect of curves for different system sizes in Fig. 5(a). However, this scaling analysis (see below for more details) relies on the knowledge of the universality class of the transition. By performing calculations at different  $\lambda/t$ , we can determine the magnetic phase boundary, and we find good agreement with previous exact simulations at  $\lambda = 0^6$  and  $\lambda > 0.7^{8}$  Our QMC results (not shown) further exclude the presence of longitudinal magnetic order along the entire TBI-AFMI phase boundary in Fig. 1 and up to U/t = 8.

The TBI–AFMI transition is also reflected in the single-particle gap. Because the onset of long-range magnetic order at the TBI–AFMI transition spontaneously breaks TRI, the transition from the TBI to the nonadiabatically connected AFMI can in principle occur without closing any excitation gaps. Instead, the transition manifests itself in  $\Delta_{\rm sp}$  as a cusp at  $U_{\rm c}/t=4.95(5)$ , visible in Fig. 4(a). The results are for the same value of  $\lambda/t=0.1$  considered in Fig. 3. A similar signature can be reproduced already on the mean-field level, although with only a kink instead of a cusp at the critical point. Results for the gap and the mean-field order parameter are presented in the inset of Fig. 4(a). Figure 4(a) also shows the closing of the spin gap  $\Delta_{\rm s}$  at  $U_{\rm c}$ ; the results were obtained from the finite-size scaling shown in the inset of Fig. 6(a).

In Fig. 4(b), we present numerical data for the energy

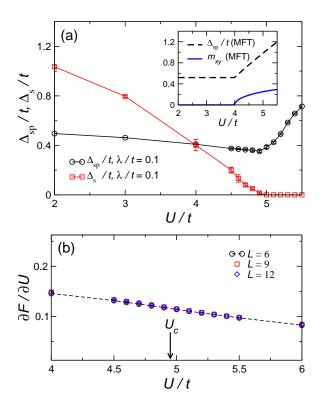


FIG. 4: (Color online) (a) Single-particle gap  $\Delta_{\rm sp}$  and spin gap  $\Delta_{\rm s}$  as a function of U at  $\lambda/t=0.1$ . The values shown were obtained from an extrapolation to the thermodynamic limit. The dip in  $\Delta_{\rm sp}$  and the closing of  $\Delta_{\rm s}$  are consistent with  $U_{\rm c}/t=4.95(5)$ . The inset shows the mean-field results for the single-particle gap and the magnetic order parameter. (b) Energy derivative with respect to U [Eq. (16)] across the TBI-AFMI transition at  $\lambda/t=0.1$  [ $U_{\rm c}/t=4.95(5)$ ].

derivative

$$\frac{\partial F}{\partial U} = \langle \frac{1}{2} \sum_{i} (c_{i}^{\dagger} c_{i} - 1)^{2} \rangle, \qquad (16)$$

corresponding to the expectation value of the interaction term or, equivalently, the average double occupation, at  $\lambda/t = 0.1$ . The continuous variation of this quantity across  $U_c/t = 4.95(5)$  suggests a continuous transition.

Having established the phase boundary of the magnetic transition at large U/t, we now consider the universality class. Given the remaining U(1) spin symmetry in the presence of spin-orbit coupling, the transition is expected to be in the 3D XY universality class. An intuitive picture is based on local magnetic moments, which already exist in the magnetically disordered phase for U>0, and order at  $U_c$ . The onset of phase coherence at  $U=U_c$  corresponds to a U(1) symmetry breaking. This scenario is in accordance with the behavior of the spin gap  $\Delta_s$  in Fig. 4. The excitons are massive in the disordered phase  $(U<U_c)$ , but condense in the ordered phase  $(U\ge U_c)$  where  $\Delta_s=0$ .

The conjectured 3D XY universality can be tested us-

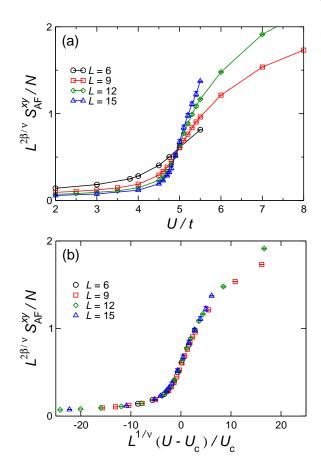


FIG. 5: (Color online) Rescaled transverse magnetic structure factor  $S_{\rm AF}^{xy}/N$  defined in Eq. (15) as a function of U at  $\lambda/t=0.1$ , for different lattice sizes L. Assuming the scaling form (17), (a) shows  $L^{2\beta/\nu}S_{\rm AF}^{xy}/N$ . The intersection of curves for different system sizes yields  $U_{\rm c}/t=4.96(4)$  for the critical point. (b) The scaling collapse obtained by plotting  $L^{2\beta/\nu}S_{\rm AF}^{xy}/N$  as a function of  $L^{1/\nu}(U-U_{\rm c})/U_{\rm c}$ . The QMC data are fully consistent with the critical exponents z=1,  $\nu=0.6717(1)$  and  $\beta=0.3486(1)$  of the 3D XY model.<sup>33</sup>

ing the zero-temperature, finite-size scaling forms

$$S_{AF}^{xy}/N = L^{-2\beta/\nu} f_1[(U - U_c)L^{1/\nu}]$$
 (17)

and

$$\Delta_{\rm s}/t = L^{-z} f_2[(U - U_{\rm c})L^{1/\nu}].$$
 (18)

Here  $f_1$  and  $f_2$  are dimensionless functions. The relevant critical exponents for the 3D XY model are  $z=1, \nu=0.6717(1)$  and  $\beta=0.3486(1)$ .<sup>33</sup>

Using the same value  $\lambda/t = 0.1$  as before, we show in Fig. 5(a)  $L^{2\beta/\nu}S_{\rm AF}^{xy}/N$  as a function of U for different system sizes L. If the scaling form Eq. (17) with the critical exponents of the 3D XY model is correct, we expect to see an intersect of curves for different L at  $U = U_{\rm c}$ . As shown in Fig. 5(a), this prediction is indeed borne out by the QMC data, and we deduce  $U_{\rm c}/t = 4.96(4)$ , in agreement with Fig. 3. Replotting  $L^{2\beta/\nu}S_{\rm AF}^{xy}/N$  as a function of  $L^{1/\nu}(U - U_{\rm c})/U_{\rm c}$  in Fig. 5(b) produces a

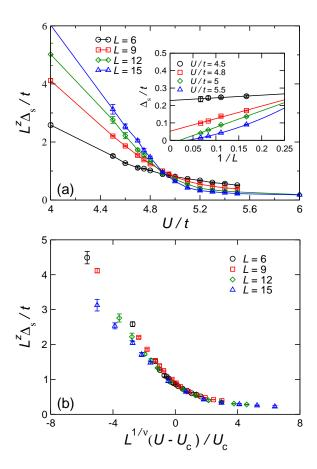


FIG. 6: (Color online) Spin gap  $\Delta_{\rm s}$  as a function of U at  $\lambda/t=0.1$ , for different lattice sizes L. Given the scaling form Eq. (18), (a) shows  $L^z\Delta_{\rm s}$ . The intersection of curves for different L gives  $U_{\rm c}/t=4.96(4)$ , consistent with Fig. 5(a). The inset shows the finite-size scaling of  $\Delta_{\rm s}$ . (b) Scaling collapse obtained by plotting  $L^z\Delta_{\rm s}$  as a function of  $L^{1/\nu}(U-U_{\rm c})/U_{\rm c}$ . The QMC data are consistent with the 3D XY exponents  $z=1,\ \nu=0.6717(1)$  and  $\beta=0.3486(1).^{33}$ 

clean scaling collapse onto a single curve. Figure 5 hence demonstrates that the assumption of 3D XY behavior is fully consistent with the QMC data.

Figure 6 shows a similar analysis for the spin gap  $\Delta_s$ , using the scaling form (18). Although the statistical quality of the data is not quite as good as for the structure factor, we again find satisfactory scaling (in particular, there is no noticeable drift of the intersect with increasing L) and the same  $U_c$  using the 3D XY critical exponents.

Based on the existence of a U(1) spin symmetry throughout the TBI phase, we expect the 3D XY behavior found at  $\lambda/t=0.1$  to be generic for this transition, in agreement with previous predictions.<sup>7,14,15</sup> The finite-size corrections to the 3D XY scaling behavior become more pronounced on approaching the possible multicritical point, as verified explicitly for  $\lambda/t=0.05$ . According to Griset and Xu,<sup>15</sup> the observed 3D XY behavior at  $\lambda>0$  suggests the absence of a chiral AF order-disorder transition inside the AFMI phase even for  $\lambda=0.^{29}$ 

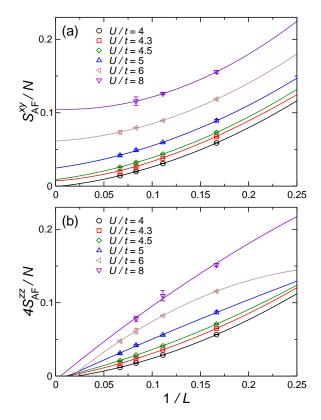


FIG. 7: (Color online) (a) Finite-size scaling of the rescaled magnetic structure factor  $S_{\rm AF}^{xy}/N$  defined in Eq. (15) at  $\lambda/t=0.0125$  for different values of U/t, across the QSL–AFMI transition. The data suggest a magnetic transition at  $U_c/t=4.3(2)$ . Lines correspond to polynomial fits. (b) Same as in (a) but showing the longitudinal structure factor  $S_{\rm AF}^{zz}$  defined in Eq. (19). In contrast to (a), there is no long-range order over the range of U/t values considered.

#### D. Spin liquid to antiferromagnet transition

The refined phase boundary of the QSL phase shown in Fig. 1 establishes the existence of a QSL-AFMI transition at finite  $\lambda$ , in addition to the  $\lambda = 0$  transition studied before.<sup>6</sup> Since the present work is concerned with the KMH model, we only consider finite values  $\lambda > 0$  here.

The simple picture of the magnetic transition as an ordering transition of magnetic moments (or exciton condensation) discussed in the context of the TBI–AFMI transition cannot straightforwardly be applied to the QSL–AFMI transition. For example, a  $Z_2$  spin liquid exhibits charge fractionalization, and therefore has no well-defined magnetic modes. Fractionalization could lead to an unusually large anomalous dimension.<sup>34</sup> On the other hand, if the QSL phase was adiabatically connected to a simple band insulator (without charge fractionalization), the transition is again expected to be of the 3D XY type, similar to the TBI–AFMI transition.

Due to the small size of the spin gap in the QSL phase, the extrapolation of the order parameter (15) to the thermodynamic limit is much more delicate than for the TBI- AFMI transition. In particular, a scaling analysis along the lines of Figs. 5 and 6 is not conclusive with the currently available system sizes.

We first address the question of longitudinal magnetic order. The phase diagram presented by Yu et al., 10 based on results from the variational cluster approach, shows an extended region inside the AFMI phase in which the authors claim that magnetic order exists both in the xy plane and in the z direction. For  $\lambda = 0$ , this region is argued to extend all the way to the QSL-AFMI phase boundary, leading to a simultaneous onset of transverse and longitudinal order at  $U_c$ . At  $\lambda > 0$ , Yu et al.<sup>10</sup> find a transition from the TBI to an xy ordered AFMI at  $U_c$ , and an onset of z order at even larger values of U. Hence, for  $\lambda > 0$ , there would be an additional crossover (no symmetry breaking) inside the AFMI phase. Whereas zorder is known to exist in the Hubbard model ( $\lambda = 0$ ), this result is surprising in the light of the strong-coupling picture mentioned above, in which antiferromagnetic correlations in the z direction are frustrated by the interplay of hopping t and spin-orbit coupling  $\lambda$ .

To clarify the situation, we use unbiased QMC simulations and calculate the transverse structure factor [Eq. (15)] as well as the longitudinal structure factor

$$S_{\rm AF}^{zz} \equiv \sum_{\alpha} [S_{\rm AF}^{zz}]^{\alpha\alpha} , \qquad (19)$$

$$[S_{\rm AF}^{zz}]^{\alpha\beta} = \frac{1}{L^2} \sum_{rr'} (-1)^{\alpha} (-1)^{\beta} \langle \Psi_0 | S_{r\alpha}^z S_{r'\beta}^z | \Psi_0 \rangle ,$$

at  $\lambda/t = 0.0125$ . The results are shown in Fig. 7. The onset of transverse magnetic order is visible from the finitesize extrapolation of  $S_{\rm AF}^{xy}/N$  depicted in Fig. 7(a), and the critical value  $U_{\rm c}/t=4.3(2)$  is shown in the phase diagram in Fig. 1. However, as revealed by Fig. 7(b), there is no long-range order in the longitudinal direction even for large values of U/t = 8. We have carried out simulations down to  $\lambda/t = 0.002$ , where longitudinal order would be most favorable, but found no z order for the U range shown in Fig. 1. Hence, an extended region of z order as suggested by Ref. 10 does not exist, and the phase diagram is instead given by Fig. 1, with a very narrow, possibly infinitesimal, region of coexisting longitudinal and transverse order near  $\lambda = 0$ . The discrepancy between our exact numerical results and those of the variational cluster approach is most likely a consequence of the very small cluster sizes used for the latter. Although the strong-coupling picture with exchange constants J, J' is not justified for intermediate U, the frustration in the z direction qualitatively explains the absence of longitudinal order found numerically. The purely inplane magnetic order agrees with field-theory predictions for the KMH model.<sup>15</sup>

Using field theory arguments, Griset and Xu<sup>15</sup> suggested the possibility that the QSL–AFMI transition could be first order. To test this hypothesis, we show in Fig. 8(a) the energy derivative  $\partial F/\partial U$  [Eq. (16)]. We do not find any sign of discontinuous behavior near  $U_c$ ,

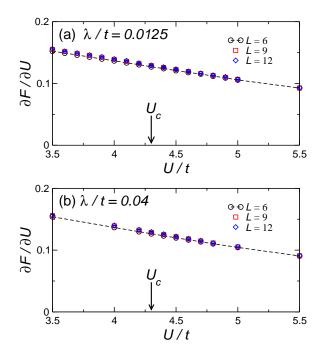


FIG. 8: (Color online) Energy derivative with respect to U [Eq. (16)] across the QSL–AFMI transition at  $\lambda/t=0.0125$  [ $U_{\rm c}/t=4.3(2)$ ], and at  $\lambda/t=0.04$  [ $U_{\rm c}/t=4.3(2)$ ], close to the multicritical point. There are no signs of a first-order transition.

which suggests that the transition is continuous. However, we cannot exclude the possibility of a weakly first-order transition. We have also calculated  $\partial F/\partial U$  at  $\lambda/t = 0.04$  (close to the multicritical point) and found no signature of discontinuous behavior, see Fig. 8(b).

#### E. Spin liquid to topological insulator transition

A characteristic feature of both the QSL and the TBI phase is the absence of broken symmetries. Therefore, the QSL–TBI transition cannot be tracked by a local order parameter. In previous work,<sup>7</sup> the critical point  $\lambda_c$  at U/t=4 was determined from the behavior of the single-particle gap. Here we discuss the underlying procedure in detail, present new results with improved resolution of the critical point and based on larger system sizes up to L=18, and refine the phase boundary by determining the critical point at two other values of U/t. Moreover, we show numerical results for the spin gap, and address the possibility of a first-order transition.

Figure 9(a) shows the single-particle gap  $\Delta_{\rm sp}$  as a function of  $\lambda$  at U/t=4. The data points are obtained from extrapolation to the thermodynamic limit, as illustrated in the inset. Deep in the TBI phase  $(\lambda > \lambda_{\rm c})$ , we use the fitting function  $(\alpha = {\rm sp, s})$ 

$$\Delta_{\alpha}(L)/t = a + e^{-L/\xi_{\alpha}} (b/L + c/L^2), \qquad (20)$$

with a correlation length  $\xi_{\alpha}$ . On approaching  $\lambda_{c}$  from above, the correlation length set by the single-particle

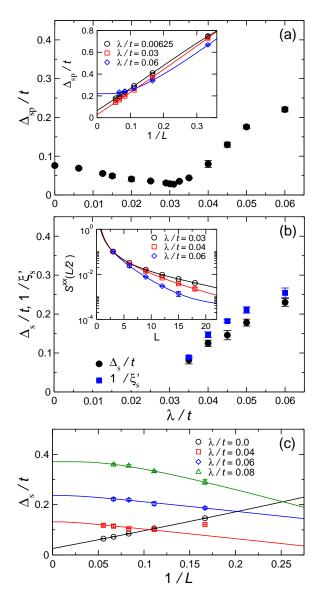


FIG. 9: (Color online) (a) Single-particle gap  $\Delta_{\rm sp}$  and (b) spin gap  $\Delta_{\rm s}$  and inverse spin correlation length  $1/\xi_{\rm s}'$  as a function of  $\lambda$  at U/t=4, across the QSL–TBI transition.  $\Delta_{\rm sp}$  is obtained from finite-size scaling using Eq. (20) for  $\lambda/t \geq 0.045$  and Eq. (21) for  $\lambda/t < 0.045$ . The cusp defines the critical coupling  $\lambda_{\rm c}/t=0.030(1)$ . The inset in (a) shows the scaling for selected values of  $\lambda/t$ .  $\Delta_{\rm s}$  is obtained from finite-size scaling using Eq. (20), see (c).  $\xi_{\rm s}'$  is extracted from fits to the spin-spin correlation function defined in Eq. (22) at r=L/2, see inset in (b).

gap,  $\xi_{\rm sp}$ , increases and exceeds L/2=9 (L=18 being our largest system size) for  $\lambda/t\approx 0.04$ . For  $\lambda/t$  smaller than 0.04, we use

$$\Delta_{\alpha}(L)/t = a + b/L + c/L^2. \tag{21}$$

As a function of  $\lambda$ , the extrapolated single-particle gap in Fig. 9(a) initially decreases when starting from the QSL at  $\lambda = 0$ , reveals a cusp centered at  $\lambda_{\rm c}/t = 0.030(1)$ , and increases rather quickly with increasing  $\lambda$  for  $\lambda > \lambda_{\rm c}$ . As

in previous work,<sup>7</sup> we take the location of the cusp to define the critical point  $\lambda_{\rm c}$  of the QSL–TBI transition. We will argue below that the data are consistent with a closing of the gap at  $\lambda_{\rm c}$ , and that the cusp is a result of finite-size effects. For  $\lambda/t \geq 0.045$ , the larger system sizes now available result in larger values of  $\Delta_{\rm sp}$  compared to previous work.<sup>7</sup>

A similar analysis can be carried out for the spin gap  $\Delta_{\rm s}$  using Eq. (20) for  $\lambda > \lambda_{\rm c}$ . Similar to the SM–TBI transition discussed above, the spin gap shows an unusual finite-size scaling inside the TBI phase, as shown in Fig. 9(c). The system sizes required to see saturation (i.e., the magnetic correlation lengths) are significantly larger at U/t=4 than at U/t=2, cf. Fig. 2(c). The extrapolated values of  $\Delta_{\rm s}$  for  $\lambda > \lambda_{\rm c}$  are shown in Fig. 9(b). Comparing  $\Delta_{\rm sp}$  and  $\Delta_{\rm s}$  [Figs. 9(a) and 9(b)], we see that in contrast to U/t=2 [Fig. 2(a)] we have  $\Delta_{\rm s} < 2\Delta_{\rm sp}$  in the TBI phase at U/t=4. The suppressed spin gap indicates substantial particle-hole binding. In the QSL phase, the small values of the spin gap make an accurate determination very challenging;  $\Delta_{\rm s}$  is largest at  $\lambda=0$ , where it was previously determined as  $\Delta_{\rm s}/t=0.023(5)$ .

Figure 9(b) reveals that the behavior of the spin gap for  $\lambda > \lambda_c$  is very similar to that of  $\Delta_{\rm sp}$ . As a consistency check, we also show the inverse spin correlation length  $\xi_{\rm s}$ . Assuming the form

$$S^{xx}(r) = \langle S_{\mathbf{r}}^x S_{\mathbf{0}}^x \rangle = e^{-r/\xi_{s}'} (a/r + b/r^2)$$
 (22)

for the real-space transverse spin-spin correlation function, and taking the largest available distance r=L/2 for each system size [see inset of Fig. 9(b)], the dependence of  $1/\xi_{\rm s}'$  on  $\lambda$  is in good agreement with  $\Delta_{\rm s}$  and  $\Delta_{\rm sp}$ . We only show the values  $\xi_{\rm s}' \leq L/2$ .

We only show the values  $\xi_s' \leq L/2$ . For a noninteracting  $Z_2$  TBI, there is a simple relation between the excitation gaps in the single-particle sector and, e.g., in the spin and particle-hole channels. In the presence of (strong) interactions, these relations may be modified, and we indeed find  $\Delta_{\rm s} < 2\Delta_{\rm sp}$  in the TBI phase above the QSL–TBI transition, as well as in the QSL phase at  $\lambda=0.6$  The argument that  $\Delta_{\rm sp}$  has to close across a transition that involves a change of the topological index<sup>1</sup> holds only for the noninteracting case. In general, it is not clear which excitation gaps (one or more) close if the states on either side of the transition are not adiabatically connected. For example, in the interacting Haldane model,  $^{35}$  there is an exact degeneracy of the three lowest states at the TBI to charge density wave transition. As a result, the first and second excitation gaps  $(E_1 - E_0 \text{ and } E_2 - E_0)$  close, but the single-particle gap  $\Delta_{\rm sp}$  shows only a cusp at the critical point.

As argued in previous work,<sup>7</sup> the results for  $\Delta_{\rm sp}$  are consistent with a vanishing of the single-particle gap at  $\lambda_{\rm c}$ . Furthermore, the results in Fig. 9 reveal that  $\Delta_{\rm sp}$  and  $\Delta_{\rm s}$  behave very similar on approaching  $\lambda_{\rm c}$  from above, and we may therefore expect to see a simultaneous closing of  $\Delta_{\rm sp}$  and  $\Delta_{\rm s}$ . Such a gap closing suggests different Chern numbers for the TBI and QSL phases. Additionally, the quick, almost linear opening of the gaps

for  $\lambda > \lambda_{\rm c}$  is reminiscent of Fig. 2(a) for the SM–TBI transition, suggesting that a non-TBI phase (the QSL) exists at small values of  $\lambda$ , and that a transition to the TBI phase takes place at  $\lambda_{\rm c} > 0$ . This picture confirms the expectation that the fully gapped QSL phase should be stable under a small perturbation in the form of the spin-orbit term.

We attribute the small but nonzero values of the gaps at  $\lambda_c$  to finite-size effects. Although we used the same range of system sizes (up to L = 18) as for  $\lambda = 0.6$ the larger correlation lengths in the present case, especially in the spin channel, make the analysis significantly harder. On approaching  $\lambda_c$  from above, the correlation lengths exceed the largest distance available on the clusters used. If we consider only the data points for which the correlation lengths fit on the largest system, i.e. the range  $\lambda/t \geq 0.045$  in Figs. 9(a) and 9(b), the functional form of  $\Delta_{\rm sp}$ ,  $\Delta_{\rm s}$  and  $1/\xi_{\rm s}'$  strongly suggests a closing of the gaps very close to  $\lambda_c/t = 0.030(1)$ . The fact that the finite-size scaled gaps in Figs. 9(a) and 9(b) saturate at a finite value close to  $\lambda_c$  is therefore likely to be a result of insufficiently large system sizes. The latter require that we switch to the polynomial fitting function (21) close to  $\lambda_c$  for  $\Delta_{sp}$ , and do not permit a reliable calculation of  $\Delta_s$  or  $\xi_s'$  close to  $\lambda_c$ . The question if the gaps close or not cannot be answered using approximate cluster calculations, 10,11 because such methods are not capable of describing a true QSL phase.

To determine the shape of the QSL phase boundary, we have calculated the single-particle gap for two other values of U/t. The critical values  $\lambda_{\rm c}$  are again defined by the location of the cusp in  $\Delta_{\rm sp}$ . We find  $\lambda_{\rm c}/t=0.025(2)$  for U/t=3.8 and  $\lambda_{\rm c}/t=0.032(2)$  for U/t=4.1.

Recent theoretical work based on a 1/N expansion predicts the possibility of a first-order QSL-TBI transition.<sup>15</sup> To test this prediction, we show in Fig. 10 the quantity

$$\frac{\partial F}{\partial \lambda} = \langle i \sum_{\langle \langle i, j \rangle \rangle} \nu_{ij} c_i^{\dagger} \sigma^z c_j \rangle, \qquad (23)$$

corresponding to the expectation value of the spin-orbit term in Eq. (1). For the range of system sizes, and on the very fine grid of  $\lambda$  values, there is no sign of a discontinuity. Again, we cannot rule out the possibility of a weakly first-order transition.

#### V. CONCLUSIONS AND OUTLOOK

Using exact quantum Monte Carlo simulations, we have obtained the phase diagram of the Kane-Mele-Hubbard model (Fig. 1). For weak Hubbard interaction, the system is either a semimetal (SM) (at zero spin-orbit coupling,  $\lambda=0$ ) or a topological band insulator (TBI). The latter is adiabatically connected to the noninteracting groundstate of the Kane-Mele model, as evinced by the almost identical dependence of the single-particle and

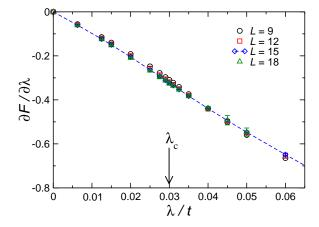


FIG. 10: (Color online) Energy derivative with respect to  $\lambda$  [Eq. (23)], across the QSL–TBI transition at U/t = 4. There is no sign of a discontinuity at  $\lambda_c/t = 0.030(1)$ .

spin gaps on  $\lambda$ . We have presented evidence for substantial particle-hole binding in the TBI phase for small systems or large Hubbard interaction. For intermediate Hubbard U, the model supports a quantum spin liquid (QSL) phase at small  $\lambda$  and a TBI phase at large  $\lambda$ . At large U, long-range magnetic order breaks time reversal invariance, and the system becomes an antiferromagnetic Mott insulator (AFMI). In the presence of spin-orbit coupling, magnetic order is restricted to the xy plane.

As previously suggested,<sup>7,14,15</sup> the magnetic TBI–AFMI transition can be understood as a condensation of magnetic excitons. A scaling analysis of the magnetization and the spin gap provides clear evidence for the 3D XY nature of the transition. The onset of long-range order coincides with the closing of the spin gap, whereas the single-particle gap stays finite but shows a cusp at the critical point. In contrast to theoretical predictions, the corresponding transition between the QSL and the AFMI appears to be continuous.

The QSL–TBI transition manifests itself as a cusp in the single-particle and spin gap. The numerical data are compatible with a complete closing of the gaps, but a definite conclusion is complicated by restrictions in lattice sizes. The independently deduced inverse spin correlation length is consistent with this picture, thereby suggesting that the QSL and TBI phases are not adiabatically connected. Finally, we find no sign of a predicted first-order transition.

There remain a number of interesting open issues, including a characterization of the QSL phase, resolving the possible closing of the spin and single-particle gap across the QSL–TBI transition, and the universality class of the QSL–AFMI transitions both at  $\lambda=0$  and  $\lambda>0$ . Understanding the universality would provide important insight about the nature of the QSL phase, including the possible existence of fractionalization. All these questions require significantly larger system sizes and hence massively parallel computers and will be addressed in future work.

#### Acknowledgments

We thank G. Fiete, A. Ruegg, C. Varney and C. Xu for useful discussions. We acknowledge support from the DFG Grants No. FOR1162, SFB/TRR21 and WE 3639/2-1. This research was supported in part by the National Science Foundation under Grant No. NSF PHY0551164 and the NSF EPSCoR Cooperative Agree-

ment No. EPS-1003897 with additional support from the Louisiana Board of Regents. Z.Y.M. acknowledges the hospitality of the Institute of Physics and KITPC at the Chinese Academy of Sciences. We are grateful to LRZ Munich, NIC Jülich, the Jülich Supercomputing Centre and HLR Stuttgart for generous allocation of computer time.

- <sup>1</sup> M. Z. Hasan and C. L. Kane, Rev. Mod. Phys. **82**, 3045 (2010).
- <sup>2</sup> M. König, S. Wiedmann, C. Brüne, A. Roth, H. Buhmann, L. W. Molenkamp, X.-L. Qi, and S.-C. Zhang, Science 318, 766 (2007).
- <sup>3</sup> B. Béri and N. R. Cooper, Phys. Rev. Lett. **107**, 145301 (2011).
- <sup>4</sup> C. L. Kane and E. J. Mele, Phys. Rev. Lett. **95**, 146802 (2005).
- <sup>5</sup> C. L. Kane and E. J. Mele, Phys. Rev. Lett. **95**, 226801 (2005).
- <sup>6</sup> Z. Y. Meng, T. C. Lang, S. Wessel, F. F. Assaad, and A. Muramatsu, Nature **464**, 847 (2010).
- <sup>7</sup> M. Hohenadler, T. C. Lang, and F. F. Assaad, Phys. Rev. Lett. **106**, 100403 (2011).
- <sup>8</sup> D. Zheng, G.-M. Zhang, and C. Wu, Phys. Rev. B 84, 205121 (2011).
- $^9$  S. Rachel and K. Le Hur, Phys. Rev. B  $\bf 82,\,075106$  (2010).
- <sup>10</sup> S.-L. Yu, X. C. Xie, and J.-X. Li, Phys. Rev. Lett. **107**, 010401 (2011).
- <sup>11</sup> W. Wu, S. Rachel, W.-M. Liu, and K. Le Hur, arXiv:1106.0943v1.
- <sup>12</sup> Y. Yamaji and M. Imada, Phys. Rev. B **83**, 205122 (2011).
- G. A. Fiete, V. Chua, X. Hu, M. Kargarian, R. Lundgren, A. Ruegg, J. Wen, and V. Zyuzin, arXiv:1106.0013v2.
- <sup>14</sup> D.-H. Lee, Phys. Rev. Lett. **107**, 166806 (2011).
- <sup>15</sup> C. Griset and C. Xu, Phys. Rev. B **85**, 045123 (2012).
- <sup>16</sup> F. D. M. Haldane, Phys. Rev. Lett. **61**, 2015 (1988).
- <sup>17</sup> D. Soriano and J. Fernández-Rossier, Phys. Rev. B **82**, 161302 (2010).
- <sup>18</sup> J. Goryo and N. Maeda, J. Phys. Soc. Jpn. **80**, 044707

(2011).

- <sup>19</sup> J. Wen, M. Kargarian, A. Vaezi, and G. A. Fiete, Phys. Rev. B **84**, 235149 (2011).
- <sup>20</sup> A. Vaezi, M. Mashkoori, and M. Hosseini, arXiv:1110.0116v2.
- <sup>21</sup> F. F. Assaad and H. G. Evertz, Lect. Notes Phys. **739**, 277 (2008).
- <sup>22</sup> N. Furukawa and M. Imada, J. Phys. Soc. Jpn. **60**, 3669 (1991).
- <sup>23</sup> F. F. Assaad and M. Imada, Eur. Phys. J. B **10**, 595 (1999).
- <sup>24</sup> S. Capponi and F. F. Assaad, Phys. Rev. B **63**, 155114 (2001).
- <sup>25</sup> M. Feldbacher and F. F. Assaad, Phys. Rev. B **63**, 073105 (2001).
- <sup>26</sup> M. B. Hastings, Phys. Rev. B **69**, 104431 (2004).
- <sup>27</sup> C. Xu, Phys. Rev. B **83**, 024408 (2011).
- <sup>28</sup> B. K. Clark, D. A. Abanin, and S. L. Sondhi, Phys. Rev. Lett. **107**, 087204 (2011).
- <sup>29</sup> Y.-M. Lu and Y. Ran, Phys. Rev. B **84**, 024420 (2011).
- <sup>30</sup> D. Pesin and L. Balents, Nat. Phys. **6**, 376 (2010).
- <sup>31</sup> A. Rüegg and G. A. Fiete, Phys. Rev. B **84**, 201103 (2011).
- <sup>32</sup> M. Hohenadler and F. F. Assaad, Phys. Rev. B 85, 081106(R) (2012).
- <sup>33</sup> M. Campostrini, M. Hasenbusch, A. Pelissetto, and E. Vicari, Phys. Rev. B **74**, 144506 (2006).
- <sup>34</sup> S. V. Isakov, R. G. Melko, and M. B. Hastings, Science 335, 193 (2012).
- <sup>35</sup> C. N. Varney, K. Sun, M. Rigol, and V. Galitski, Phys. Rev. B 84, 241105 (2011).