arXiv:1110.2182v1 [astro-ph.CO] 10 Oct 2011

Supersonic baryon-CDM velocities and CMB B-mode polarization

Simone Ferraro,¹ Kendrick M. Smith,¹ and Cora Dvorkin^{2,3,4}

¹Princeton University Observatory, Peyton Hall, Ivy Lane, Princeton, NJ 08544 USA

²Kavli Institute for Cosmological Physics, Enrico Fermi Institute, University of Chicago, Chicago, IL 60637

³Department of Physics, University of Chicago, Chicago, IL 60637

⁴School of Natural Sciences, Institute for Advanced Study, Princeton, NJ 08540

(Dated: November 12, 2018)

It has recently been shown that supersonic relative velocities between dark matter and baryonic matter can have a significant effect on formation of the first structures in the universe. If this effect is still non-negligible during the epoch of hydrogen reionization, it generates large-scale anisotropy in the free electron density, which gives rise to a CMB B-mode. We compute the B-mode power spectrum and find a characteristic shape with acoustic peaks at $\ell \approx 200, 400, \ldots$. The amplitude of this signal is a free parameter which is related to the dependence of the ionization fraction on the relative baryon-CDM velocity during the epoch of reionization. However, we find that the B-mode signal is undetectably small for currently favored reionization models in which hydrogen is reionized promptly at $z \sim 10$, although constraints on this signal by future experiments may help constrain models in which partial reionization occurs at higher redshift, e.g. by accretion onto primordial black holes.

PACS numbers:

I. INTRODUCTION

It was recently realized [1] that supersonic relative velocities between baryons and cold dark matter can have a significant effect on formation of the first structures in the universe. The physics can be described intuitively as follows.

The baryon-CDM relative velocity $v_{bc}(\mathbf{x})$ is coherent on scales smaller than a few comoving Mpc (Fig. 1). Let us imagine dividing the universe into subregions of this size, with a constant value of v_{bc} in each subregion. As shown in [1], the baryon-CDM flow will suppress growth of perturbations whose comoving wavenumber k is larger than the freestreaming scale $k_{FS} = aH/v_{bc}$. Equivalently, a mode is suppressed if its wavelength is less than the distance that the baryon-CDM flow travels in a Hubble time.

Perturbations whose wavenumber k is larger than the Jeans scale $k_J = aH/c_s$, where c_s is the baryon sound speed, are additionally suppressed by the usual Jeans mechanism (pressure support). For large k, Jeans suppression dominates (by an extra factor of k in the equations of motion) over the v_{bc} suppression. Therefore, the v_{bc} suppression is important on a window of scales given by $k_{FS} \leq k \leq k_J$, illustrated in Fig. 2. The size (k_J/k_{FS}) of this window is equal to $\mathcal{M} = v_{bc}/c_s$, the Mach number of the flow, so the existence of a range of scales where the v_{bc} suppression dominates is equivalent to a supersonic flow. For $z \leq 100$, a typical Mach number is $\mathcal{M} = \langle v_{bc}^2 \rangle^{1/2}/c_s \approx 1.5$, so there exists a range of scales where v_{bc} suppression is an order unity effect.

The first stars in the universe are predicted to form at redshift $z \sim 30$, in dark matter halos with typical mass $M \sim 10^6 M_{\odot}$. The abundance of such halos depends sensitively on the amplitude of perturbations on a broad range of scales near characteristic wavenumber

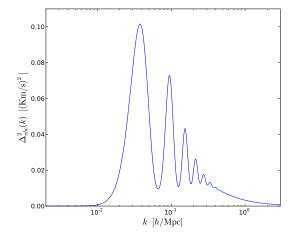


FIG. 1: Power spectrum of the baryon-CDM relative velocity field v_{bc} at z = 10.5. The power spectrum drops sharply for $k \gtrsim 1 h \text{ Mpc}^{-1}$, indicating that the baryon-CDM flow is coherent on scales larger than a megaparsec. The shape of the power spectrum is roughly independent of z (for $z \leq 100$), but its amplitude varies as $\Delta^2_{vbc}(k) = k^3 P_{vbc}(k)/2\pi^2 \propto (1+z)^2$, with RMS velocity $\langle v_{bc}^2 \rangle^{1/2} = 0.36 \text{ Km/s at } z = 10.5$.

 $k = (4\pi\rho_m/3M)^{1/3} \sim 80h \text{ Mpc}^{-1}$. This range of scales is broad enough that there is some overlap with the range $k_{FS} \leq k \leq k_J$ where v_{bc} suppression is important, and so the abundance of the first stars is sensitive to the local value of v_{bc} . For larger halo masses, the overlap of scales decreases rapidly, and v_{bc} suppression is less important.

If we spatially average over a large region of the universe, then the overall effect of the baryon-CDM flow is to delay the formation of the first bound structures. What is more distinctive is that the effect is inhomogeneous: the halo abundance will depend on the local value of v_{bc} . Since the power spectrum of the v_{bc} field has a differ-

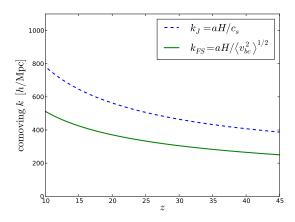


FIG. 2: Redshift evolution of length scales relevant for the v_{bc} effect. As described in the text, the baryon-CDM flow suppresses structure formation on a range of scales given by $k_{FS} \leq k \leq k_J$. This makes the abundance of halos of mass $\leq 10^6 M_{\odot}$ sensitive to the local value of v_{bc} , but the effect decreases quickly with increasing halo mass.

ent shape than the usual contributions to the halo power spectrum (i.e. a Poisson term and a term proportional to the matter power spectrum), this makes the v_{bc} effect qualitatively new, e.g. it was shown in [2] that the v_{bc} effect can shift the apparent scale of the baryon acoustic peak in the halo two-point function.

At redshift $z \sim 30$, the abundance of halos (or stars) is significantly modulated by the local value of v_{bc} . What is less clear (and a critical question for the phenomenology) is whether the effect "survives" to lower redshift: if we inspect the universe at z = 10, can we still tell the difference between a low- v_{bc} and a high- v_{bc} region? The gravitational suppression mechanism described above suggests that the abundance of the largest halos is relatively unaffected by v_{bc} : the scales which are suppressed by v_{bc} are smaller than the scales which are relevant for spherical collapse of these halos (Fig. 2). However, the number (or total luminosity) of luminous objects such as galaxies could depend on v_{bc} , due to a variety of possible feedback effects. An example of positive feedback would be metal enrichment of the intergalactic medium: in a large- v_{bc} region, formation of the first stars is suppressed, leading to lower IGM metallicity, which further suppresses star formation at later times since it will be harder for gas to cool via atomic lines. In the opposite direction, an example of negative feedback would be heating of the IGM by starlight: in a large- v_{bc} region with fewer stars at $z \sim 30$, the IGM will be colder than average, which makes it easier for clouds of gas to overcome pressure support and collapse gravitationally, leading to increased star formation at later times.

It is also interesting to take an agnostic approach to the question of whether the v_{bc} effect survives to low redshift (i.e. treating the size of the effect as a free parameter), and study the potential impact on various cosmological

observables. For example, a recent paper [2] considered the possibility that the v_{bc} effect survives long enough to affect galaxy abundance at redshifts $z \leq 5$. Here, we will study the analogous possibility that the v_{bc} effect survives long enough to affect the hydrogen ionization fraction during the epoch of reionization ($z \sim 10$), and compute the CMB B-mode which is generated. In particular, we would like to understand whether large-scale B-modes sourced by the v_{bc} effect can significantly contaminate the gravity wave signal at $\ell \approx 50$, since this will be a primary scientific target for polarization experiments in the near future.

II. B-MODE CALCULATION

We assume that the mean ionization fraction $x_e(z)$ at redshift z depends weakly on the local value of v_{bc} . By rotation invariance, x_e can only depend on v_{bc}^2 ; it is convenient to change variables by defining the field

$$\eta(\mathbf{r}) = \frac{v_{bc}^2(\mathbf{r}, z)}{\langle v_{bc}^2(z) \rangle} - 1 \tag{1}$$

which is normalized to have zero mean, and is (to an excellent approximation) independent of redshift as implied by the notation.

We will assume that the v_{bc} effect is small at $z \sim 10$, so that the ionization fraction $x_e(z)$ can be linearized in η :

$$x_e(\mathbf{r}, z) = \bar{x}_e(z) \left(1 + b_{xe}(z)\eta(\mathbf{r})\right) \tag{2}$$

where we have introduced a free parameter $b_{xe}(z)$ which parameterizes the size of the v_{bc} effect at redshift z. Intuitively, $b_{xe}(z)$ is the mean fractional change in $x_e(z)$ produced by a 1 σ fluctuation in the local value of v_{bc} . The CMB optical depth in direction $\hat{\mathbf{n}}$ is given by

$$\tau(\widehat{\mathbf{n}}) = n_{e,0}\sigma_T \int dz \, \frac{(1+z)^2}{H(z)} x_e(\chi(z)\widehat{\mathbf{n}}, z) \tag{3}$$

where $n_{e,0}$ is the comoving electron density at redshift zero, σ_T is the Thomson scattering cross section, and $\chi(z)$ is the comoving distance to redshift z in the assumed flat cosmology. In the model (2), the angular power spectrum of the τ field is given (in the Limber approximation) by

$$\frac{\ell^2 C_\ell^{\tau\tau}}{2\pi} = \int dz \, H(z) \left(\frac{d\bar{\tau}}{dz}\right)^2 b_{xe}^2(z) \left(\frac{k^2 P_\eta(k)}{2\pi}\right)_{k=\ell/\chi(z)} \tag{4}$$

Note that we are only considering new contributions to $C_{\ell}^{\tau\tau}$ due to variations in the ionization fraction due to the v_{bc} effect; the full power spectrum contains additional terms (e.g. a "one-bubble" term arising from Poisson statistics of individual HII regions) not considered here [3].

Linear CMB polarization is generated by Thomson scattering of CMB photons by free electrons. If reionization is spatially homogeneous, then the combination of rotation and parity invariance implies that only E-mode polarization is generated. The CMB B-mode power spectrum generated by inhomogeneous reionization is a sum of scattering and screening terms [4–6]; these correspond respectively to generation of new linear polarization via Thomson scattering by free electrons, and screening of the primary E-mode by inhomogeneities in the optical depth.

$$C_{\ell}^{BB} = C_{\ell}^{B_{\rm sca}} + C_{\ell}^{B_{\rm scr}} \tag{5}$$

$$C_{\ell}^{B_{\rm sca}} = \frac{3}{100} e^{-2\tau_{\rm eff}} Q_{\rm rms}^2 C_{\ell}^{\tau\tau}$$
(6)

$$C_{\ell}^{B_{\rm scr}} = e^{-2\tau_{\rm eff}} \sum_{\ell'\ell''} \frac{1 - (-1)^{\ell + \ell' + \ell''}}{2} \frac{(2\ell' + 1)(2\ell'' + 1)}{4\pi} \\ \times \left(\begin{array}{cc} \ell & \ell' & \ell'' \\ -2 & 2 & 0 \end{array} \right)^2 C_{\ell'}^{EE(rec)} C_{\ell''}^{\tau\tau} \tag{7}$$

where $\tau_{\rm eff} \approx 0.09$ is the effective optical depth to reionization and $Q_{\rm rms} = 17.7 \ \mu {\rm K}$ is the RMS temperature quadrupole during matter domination.

For calculating the B-mode power spectrum at the $\approx 10\%$ level, we can make the approximation that the comoving distance $\chi(z)$ is constant over the range of redshifts which contribute to the integral in (4). We can then factor $C_{\ell}^{\tau\tau}$ as the product of a parameter α which depends on reionization history and the bias parameter $b_{xe}(z)$, and a template shape in ℓ which depends only on cosmological parameters:

$$C_{\ell}^{\tau\tau} \approx \alpha C_{\ell}^{\text{templ}} \tag{8}$$

$$\alpha = \int dz \frac{H(z)}{H_0} \left(\frac{d\bar{\tau}}{dz}\right)^2 b_{xe}^2(z) \tag{9}$$

$$\frac{\ell^2 C_{\ell}^{\text{templ}}}{2\pi} = H_0 \left(\frac{k^2 P_{\eta}(k)}{2\pi}\right)_{k=\ell/\chi_{\text{rei}}}$$
(10)

To complete the calculation of the B-mode power spectrum, we need to compute the power spectrum $P_{\eta}(k)$. The two-point correlation function of the vector field v_{bc}^{i} is given by:

$$\langle v_{bc}^i(\mathbf{k})^* v_{bc}^j(\mathbf{k}') \rangle = \frac{k^i k^j}{k^2} P_{vbc}(k) (2\pi)^3 \delta^3(\mathbf{k} - \mathbf{k}') \quad (11)$$

where i, j are spatial indices and $P_{vbc}(k)$ is the relative velocity power spectrum, which can be computed using CAMB [7]. From the definition (1) of η , the power spectrum $P_{\eta}(k)$ is a four-point function in v_{bc} which can be computed straightforwardly using (11) and Wick's theorem. The result can be presented either in Fourier space,

$$P_{\eta}(k) = \frac{1}{4\pi^{2}k \langle v_{bc}^{2} \rangle^{2}} \int_{0}^{\infty} dk_{1} \int_{\max(k_{1},|k-k_{1}|)}^{k+k_{1}} dk_{2} \\ \times \frac{(k^{2}-k_{1}^{2}-k_{2}^{2})^{2}}{k_{1}k_{2}} P_{vbc}(k_{1}) P_{vbc}(k_{2})$$
(12)

or equivalently in position space as

$$P_{\eta}(k) = 4\pi \int dr \, r^2 j_0(kr) \left(6\psi_0(r)^2 + 3\psi_2(r)^2 \right) \quad (13)$$

where the correlation functions $\psi_0(r)$, $\psi_2(r)$ are defined by:

$$\psi_0(r) = \frac{1}{3\langle v_{bc}^2 \rangle} \int \frac{k^2 \, dk}{2\pi^2} P_{vbc}(k) j_0(kr) \tag{14}$$

$$\psi_2(r) = -\frac{2}{3\langle v_{bc}^2 \rangle} \int \frac{k^2 dk}{2\pi^2} P_{vbc}(k) j_2(kr) \qquad (15)$$

In Fig. 3, we show the B-mode power spectrum for a fiducial reionization model defined as follows. The reionization history $x_e(z)$ is given by the CAMB parameterization, with reionization width $\Delta z = 1.5$, central redshift $z_{\rm rei} = 10.5$, and total optical depth $\tau = 0.09$. To get a sense for the order of magnitude of α , if $b_{xe}(z)$ is constant in z, then $\alpha = 0.0086b_{xe}^2$. In [8], the value of b_{xe}^2 at $z \sim 10$ is predicted to be ≈ 0.01 (this value is consistent with the first attempts to include the v_{bc} effect in simulations [9–12]), so we will take $\alpha = 8.6 \times 10^{-5}$ as our fiducial value.

For this fiducial reionization model, we find that the total B-mode power spectrum generated by baryon-CDM relative velocities is small (roughly 0.14 μ K-arcmin on large scales). The scattering power spectrum $C_{\ell}^{B_{\rm sca}}$ has acoustic peaks at values of ℓ which are multiples of $\ell_* = \pi \chi_{\rm rei}/s_{\rm BAO}$, where $\chi_{\rm rei} \approx 9800$ Mpc is the angular diameter distance to reionization and $s_{\rm BAO} \approx 150$ Mpc is the baryon acoustic scale.

There is one additional effect which has not been included in our B-mode calculation: high- ℓ damping due to freestreaming. Our model (2) allows the mean ionization fraction x_e at position **r** to depend on the velocity $v_{bc}(\mathbf{r})$ at the same point **r**; in reality it will also depend on nearby values of v_{bc} since the mean free path of reionizing photons is nonzero. The qualitative effect will be to suppress the power spectra $C_{\ell}^{B_{sca}}, C_{\ell}^{B_{scr}}$ on scales $\ell \gtrsim (\chi_{rei}/\lambda) \approx 1000$, where $\lambda \approx 10$ Mpc is the characteristic size of HII regions during reionization, but a precise calculation of the damping tail will depend on model-dependent details.

III. OBSERVATIONAL PROSPECTS AND DISCUSSION

To forecast detectability of the CMB B-modes produced by the v_{bc} effect, we consider several observational

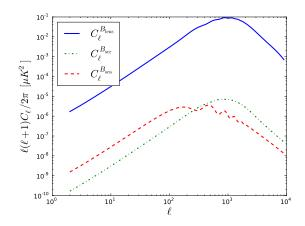


FIG. 3: B-mode power spectra $C_{\ell}^{B_{\rm sca}}$ and $C_{\ell}^{B_{\rm scr}}$ generated by baryon-CDM relative velocities, with the lensing B-mode power spectrum shown for comparison. For $\ell \geq 1000$, the B-mode power spectra $C_{\ell}^{B_{\rm sca}}, C_{\ell}^{B_{\rm scr}}$ will be additionally suppressed (beyond what is shown here) by photon freestreaming during the epoch of reionization. For $\ell \leq 1000$, these power spectra have shapes which are roughly independent of the reionization model, but the overall amplitude α is a free parameter. In the figure, we used $\alpha = 8.6 \times 10^{-5}$, corresponding to the fiducial reionization model described in the text.

scenarios. The 1σ error on α is given by

$$\sigma(\alpha) = \left[\frac{f_{\rm sky}}{2} \sum_{\ell} (2\ell+1) \left(\frac{\partial C_{\ell}^{B_{\rm lens}}/\partial\alpha}{C_{\ell}^{BB} + N_{\ell}^{BB}}\right)^2\right]^{-1/2}$$
(16)

where $C_{\ell}^{B_{\text{lens}}}$ is the lensing B-mode power spectrum and N_{ℓ}^{BB} is the noise power spectrum of the experiment.

For a lensing-limited experiment (i.e. $N_{\ell}^{BB} \ll C_{\ell}^{B_{\text{lens}}}$) with $f_{\text{sky}} = 0.7$ and $\ell_{\text{max}} = 1000$, we find $\sigma(\alpha) = 8.6 \times 10^{-4}$. This forecast effectively treats the lensing Bmode as an extra source of noise and could potentially be improved by incorporating delensing techniques (e.g. [13– 15]) which statistically separate the lensing B-mode from other components. Using the forecasting methodology from [16], we find that the statistical error can be improved to $\sigma(\alpha) = 7.5 \times 10^{-4}$, 2.7×10^{-4} , or 1.3×10^{-4} , assuming a Gaussian beam with $\theta_{\text{FWHM}} = 3'$ and polarization noise level $\Delta_P = 3$, 1, or $0.25 \ \mu$ K-arcmin respectively. In all cases, the statistical error $\sigma(\alpha)$ is larger than the value $\alpha_{\text{fid}} = 8.6 \times 10^{-5}$, indicating that no statistically significant detection of the v_{bc} signal is possible in our fiducial reionization model.

The basic reason that the v_{bc} B-mode is small in our fiducial model is that we have assumed that reionization

is dominated by stars at $z \lesssim 10,$ and that the abundance of these sources depends weakly on the local value of v_{bc} (i.e. b_{xe} is small at these redshifts). A larger B-mode may be generated if b_{xe} can become large. For example, if positive feedback mechanisms (such as metal enrichment of the IGM) help the v_{bc} effect survive to $z \sim 10$, then b_{xe} may be enhanced, leading to a larger signal. Models of reionization in which high redshifts contribute non-negligible optical depth should also lead to increased b_{xe} . For example, scenarios where X-ray emission from primordial black holes ionize the universe by a few percent at redshift ~ 100 have been considered e.g. in [17]. Although a quantitative study is beyond the scope of this paper, the bias parameter b_{xe} could be as large as order unity in these models, since the Hoyle-Bondi rate for accretion of gas onto a black hole is proportional to $(v_{bc}+c_s)^{-3/2}$, and v_{bc} and c_s are of the same order of magnitude (so that statistical fluctuations in v_{bc} lead to order-unity variations in the accretion rate).

In conclusion, although optical depth anisotropy sourced by baryon-CDM relative velocities generates a CMB B-mode in principle, we find that the amplitude is likely to be unobservably small, if currently favored reionization models are correct. On the other hand, no new data analysis is required to fit for the amplitude α of the v_{bc} B-mode (one simply fits a multiple of a fixed template shape to the estimated power spectrum), so estimating α from future B-mode measurements may be a useful test of the assumptions underlying these models. In any case, since the acoustic features at $\ell = 200, 400, \ldots$ are on different scales than the ones which are relevant for gravity waves ($\ell \leq 10$ and $\ell \approx 50$), the B-mode power spectrum calculated here cannot be a contaminant for the gravity wave signal, even in a reionization model where its amplitude is large.

Acknowledgements. We thank Renyue Cen, Dan Grin, Jerry Ostriker, and David Spergel for useful discussions. SF was supported by the Martin Schwarzschild Fund in Astronomy at Princeton University. KMS was supported by a Lyman Spitzer fellowship in the Department of Astrophysical Sciences at Princeton University. CD was supported by the Kavli Institute for Cosmological Physics (KICP) at the University of Chicago through grants NSF PHY-0114422 and NSF PHY-0551142 and an endowment from the Kavli Foundation and its founder Fred Kavli. CD is additionally supported by the Institute for Advanced Study through the NSF grant AST-0807444 and the Raymond and Beverly Sackler Funds.

- D. Tseliakhovich and C. Hirata, Phys. Rev. D82, 083520 (2010).
- [2] J. Yoo, N. Dalal, and U. Seljak, JCAP **1107**, 018 (2011).
- [3] M. J. Mortonson and W. Hu, Astrophys.J. 657, 1 (2007).

- [4] W. Hu, Astrophys. J. **529**, 12 (2000).
- [5] C. Dvorkin and K. M. Smith, Phys. Rev. D79, 043003 (2009).
- [6] C. Dvorkin, W. Hu, and K. M. Smith, Phys.Rev. D79, 107302 (2009).
- [7] A. Lewis, A. Challinor, and A. Lasenby, Astrophys. J. 538, 473 (2000).
- [8] N. Dalal, U.-L. Pen, and U. Seljak, JCAP 1011, 007 (2010).
- [9] U. Maio, L. Koopman, and B. Ciardi, (2010).
- $\left[10\right]$ A. Stacy, V. Bromm, and A. Loeb, (2010).
- [11] T. Greif, S. White, R. Klessen, and V. Springel, (2011).

- [12] S. Naoz, N. Yoshida, and N. Y. Gnedin, (2011).
- [13] L. Knox and Y.-S. Song, Phys. Rev. Lett. 89, 011303 (2002).
- [14] M. Kesden, A. Cooray, and M. Kamionkowski, Phys. Rev. Lett. 89, 011304 (2002).
- [15] C. M. Hirata and U. Seljak, Phys. Rev. D68, 083002 (2003).
- [16] K. M. Smith et al., (2010), preprint, arXiv/1010.0048.
- [17] M. Ricotti, J. P. Ostriker, and K. J. Mack, Astrophys. J. 680, 829 (2008).