

LHCb time-dependent results

MARTA CALVI

University of Milano-Bicocca, Milano, I-20126 Italy

On behalf of the LHCb Collaboration

Abstract

This review reports preliminary results of time-dependent measurements of decays of B^0 mesons and B_s^0 mesons coming from the analysis of about 36 pb^{-1} of data collected by the LHCb experiment during the 2010 run of the Large Hadron Collider at $\sqrt{s} = 7 \text{ TeV}$.

PRESENTED AT

The Ninth International Conference on
Flavor Physics and CP Violation
(FPCP 2011)
Maale Hachamisha, Israel, May 23–27, 2011

1 Introduction

LHCb is a single arm forward detector at the Large Hadron Collider which covers the region of pseudorapidity $2 < \eta < 5$ where the production of $b\bar{b}$ pairs from pp collisions at $\sqrt{s} = 7$ TeV is copious. A cross section $\sigma(pp \rightarrow b\bar{b}X) \sim 290 \mu\text{b}$ has been recently measured [1].

A full description of the LHCb detector can be found in [2]. It is worthwhile to summarize the main aspects of the performance which are crucial for the time-dependent measurements presented here: an efficient trigger for leptonic and hadronic decay modes (with efficiency of about 94% and 60% respectively) an excellent resolution for tracking and vertexing (eg. a resolution on the impact parameter with respect to the primary vertex $\sigma_{IP}^x \sim 15 \mu\text{m}$) and good particle identification from the RICH detectors, Calorimeters and Muon Chambers.

During the first run of LHC in 2010, LHCb collected about 36 pb^{-1} of data. The preliminary results related to time-dependent analyses of B^0 and B_s^0 meson decays are presented in the following.

2 Constraint on the B_s^0 mixing phase ϕ_s

For a final state f equal to its CP conjugate ($f = \bar{f}$), a CP violating phase arises from the interference between B_s^0 decay to f either directly or via B_s^0 - \bar{B}_s^0 oscillation, producing a difference in the proper-time distributions of B_s^0 mesons and \bar{B}_s^0 mesons. The $B_s^0 \rightarrow J/\psi(\mu\mu)\phi(KK)$ decay is considered the golden mode for measuring this type of CP violation. Within the Standard Model (SM) this decay is dominated by $\bar{b} \rightarrow \bar{c}c\bar{s}$ quark level transitions, neglecting QCD penguin contribution the phase is: $\phi_s^{\text{SM}} = -2\beta_s$, where $\beta_s = \arg(-V_{ts}V_{tb}^*/V_{cs}V_{cb}^*)$. Global fits to experimental data give a small and precise value $2\beta_s = (-0.0363 \pm 0.0017)$ rad [3]. New particles could contribute to the mixing box diagram modifying the SM prediction, adding a new phase [4]. Recent results from experiment at Tevatron give hints of deviations of ϕ_s from the SM predicted value [5], with an uncertainty on ϕ_s of about 0.5 rad.

The precise determination of ϕ_s is one of the key goals of the LHCb experiment. This measurement has been carefully prepared with a series of intermediate studies to prove the capability of LHCb to perform a clean signal selection for $B \rightarrow J/\psi X$ channels, to control the proper-time and the angular acceptance and resolutions and to have a correct determination of the flavour of the B mesons at production. All these steps will be briefly summarised in the following.

A decay-time unbiased di-muon trigger is used to select all $B \rightarrow J/\psi X$ channels in a similar way. Low background remains after the additional requirements on the proper-time $t > 0.3$ ps, which removes mainly events with a prompt $J/\psi(\mu\mu)$. As an example the mass distribution of the selected $B^0 \rightarrow J/\psi K^{*0}$ and $B_s^0 \rightarrow J/\psi \phi$ events are

shown in Fig. 1; the mass resolution are 7 and 8 MeV/ c^2 respectively.

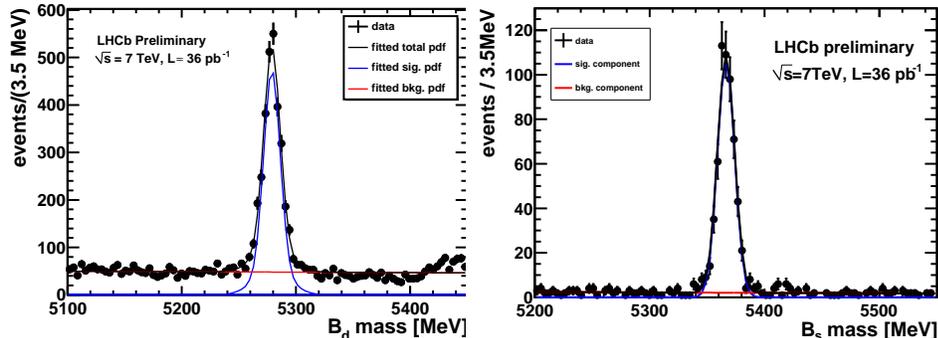


Figure 1: Invariant mass distribution of selected $B^0 \rightarrow J/\psi K^{*0}$ (left) and $B_s^0 \rightarrow J/\psi \phi$ (right) events.

An average proper-time resolution of about 50 ps is determined on data, using prompt J/ψ events. The lifetimes of several b-hadron species have been measured, the results shown in Table 1 [6] are all compatible with world averages [7]. The current systematic uncertainties are conservative estimates dominated by the uncertainty in the time dependence of the reconstruction efficiency.

Channel	Lifetime (ps)	Yield
$B^+ \rightarrow J/\psi K^+$	$1.689 \pm 0.022 \pm 0.047$	6741 ± 85
$B^0 \rightarrow J/\psi K^{*0}$	$1.512 \pm 0.032 \pm 0.042$	2668 ± 58
$B^0 \rightarrow J/\psi K_S^0$	$1.558 \pm 0.056 \pm 0.022$	838 ± 31
$B_s^0 \rightarrow J/\psi \phi$	$1.447 \pm 0.064 \pm 0.056$	570 ± 24
$\Lambda_b \rightarrow J/\psi \Lambda$	$1.353 \pm 0.108 \pm 0.035$	187 ± 16

Table 1: Signal event yields and lifetimes of different b-hadrons. The first uncertainty is statistical and the second is systematic. LHCb preliminary results from 36 pb^{-1} .

The decay $B_s^0 \rightarrow J/\psi \phi$ is a pseudo-scalar to vector-vector transition whose final state is a superposition of three possible states with relative orbital angular momentum between the vector mesons $\ell = 0, 1, 2$. In order to disentangle statistically the three components an angular analysis of the decay product distributions is required. The three angles $\Omega = \{\theta, \varphi, \psi\}$ defined in the transversity basis are used, as in [11]. The decay can be described by three time-dependent amplitudes, at $t = 0$ $A_0(0)$ and $A_{\parallel}(0)$ are CP-even while $A_{\perp}(0)$ is CP-odd. The differential decay rate depends on several physics parameters: the B_s^0 decay width Γ_s , the decay width difference between the two B_s^0 mass eigenstates $\Delta\Gamma_s$, the mixing frequency Δm_s , the CP violating phase ϕ_s the relative phases and magnitudes of the three angular transversity amplitudes. It should be noted that the dependence on ϕ_s is present in several terms, but for small

ϕ_s values, around the SM value, the main sensitivity comes from terms proportional to $\sin \phi_s$. Most of these terms are multiplied by $\sin(\Delta m_s t)$, hence information on ϕ_s is mainly obtained from observation of the amplitude of the fast B_s^0 oscillations in the time distribution. These terms have opposite sign between B_s^0 and \bar{B}_s^0 , therefore the analysis benefits significantly from determining the flavour of the initial mesons (flavour tagging).

However, given the additional complication introduced by the tagging procedure, and the small number of tagged events, a first analysis is performed without using this information (*untagged analysis*). In this case CP violation is ignored, but from the study of the final state angular distributions as a function of proper-time the other physics parameters are determined. Due to the forward geometry of the LHCb detector the reconstruction efficiency for the final state particles is a non-trivial function of the decay angles, hence understanding the angular acceptance is an important ingredient of this measurement. The angular acceptance has been studied with Monte Carlo simulated events, the maximum deviation with respect to the generated angular distributions results are within about $\pm 5\%$. Results of the likelihood fit to the mass, proper-time and angular distributions are shown in Table 2 and Fig. 2 [8].

Parameter	Result
Γ_s [ps ⁻¹]	$0.680 \pm 0.034 \pm 0.027$
$\Delta\Gamma_s$ [ps ⁻¹]	$0.084 \pm 0.112 \pm 0.021$
$ A_\perp ^2$	$0.279 \pm 0.057 \pm 0.014$
$ A_0 ^2$	$0.532 \pm 0.040 \pm 0.028$
$\cos \delta_\parallel$	$-1.24 \pm 0.27 \pm 0.09$

Table 2: Parameters extracted from the fit to the $B_s^0 \rightarrow J/\psi\phi$ events in the untagged analysis. The first uncertainty is statistical and the second is systematic. LHCb preliminary results from 36 pb⁻¹.

The $B^0 \rightarrow J/\psi K^{*0}$ decay channel provides a valuable check for the $B_s^0 \rightarrow J/\psi\phi$ angular analysis since it is also a pseudo-scalar to vector-vector decay which occurs via similar (parity-odd and parity-even) decay amplitudes which are already well measured [9]. The final state is in this case flavour specific, with the kaon charge identifying the flavour of the decaying neutral B meson. A full fit to the mass, proper-time and angular distributions is performed to determine the polarisation amplitudes $A_\parallel(0)$, $A_\perp(0)$ and the related strong phases δ_\parallel and δ_\perp for the decay. Results are shown in Table 3 and Fig. 3 [8]. They are in agreement with previous measurements, even if, with the present event sample, not yet competitive with them.

In a second $B_s^0 \rightarrow J/\psi\phi$ analysis flavour tagging is used (*tagged analysis*). In LHCb the flavour of the B meson at production is determined by several algorithms, the opposite side (OS) taggers uses four different signatures, namely high p_T muons,

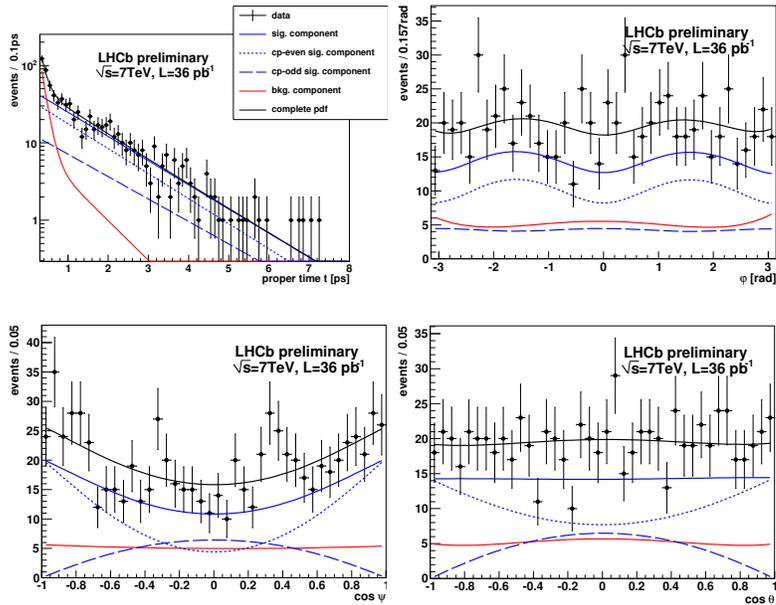


Figure 2: Fitted PDF projected on the the proper-time and the transversity angles compared to the data distributions for the selected $B_s^0 \rightarrow J/\psi\phi$ candidates (untagged analysis). Shown are the total PDF, the PDFs for signal, the PDFs for the CP-even and CP-odd signal components and the total background PDF.

Parameter	Result
$ A_{\parallel} ^2$	$0.252 \pm 0.020 \pm 0.016$
$ A_{\perp} ^2$	$0.178 \pm 0.022 \pm 0.017$
δ_{\parallel} (rad)	$-2.87 \pm 0.11 \pm 0.010$
δ_{\perp} (rad)	$3.02 \pm 0.10 \pm 0.007$

Table 3: Parameters extracted the fit to the selected $B^0 \rightarrow J/\psi K^{*0}$ events. The first uncertainty is statistical and the second is systematic. LHCb preliminary results from 36 pb^{-1} .

electrons and kaons and the charge of an inclusively reconstructed secondary vertex. The same side (SS) taggers use kaons and pions for B_s^0 or B^0 and B^+ mesons, respectively. The algorithms have been optimized on data for the maximum tagging power ϵD^2 , where ϵ is the tagging efficiency, $D = 1 - 2\omega$ is the dilution and ω the mistag. $B^+ \rightarrow J/\psi K^+$ and $B^0 \rightarrow D^{*-} \mu^+ \nu_{\mu}$ have been used as control channels for the OS taggers [10]. The tagging power is enhanced by using in the fits a per-event mistag probability, this is obtained by the combination of the different taggers and is calibrated on data, using $B^+ \rightarrow J/\psi K^+$ events, and validated on $B^0 \rightarrow J/\psi K^{*0}$. The

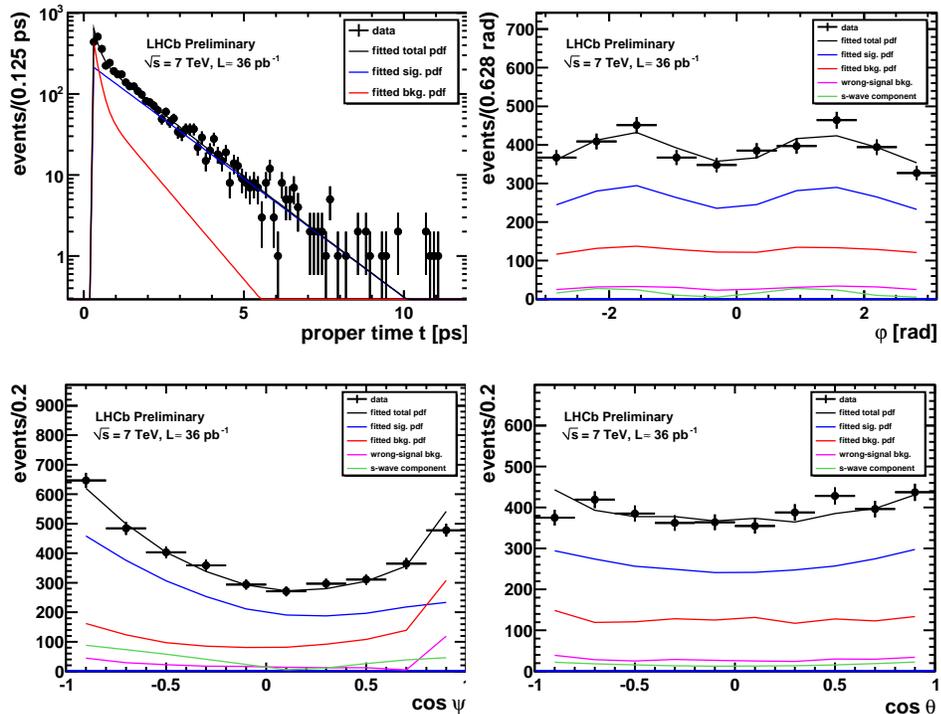


Figure 3: Fitted PDF projected on the the proper-time and the transversity angles compared to the data distributions for the selected $B^0 \rightarrow J/\psi K^{*0}$ candidates.

tagging power for $B_s^0 \rightarrow J/\psi \phi$ events is found to be $\epsilon D^2 = 2.2 \pm 0.5 \%$, where the uncertainty is dominated by the statistical fluctuations in the control channel. To calibrate the SS kaon tagger $B_s^0 \rightarrow D_s^- \pi^+$ events are used, but the data sample from the 2010 run is too small and so this tagger has not been considered for the time being.

For the tagged analysis events selected by a displaced track trigger (decay-time biased) have been also used, for a total sample of 757 ± 28 signal events ($t > 0.3$ ps) [12]. The time acceptance for the decay-time biased events is obtained from data using the time distribution of events which pass both trigger conditions. The result of the fit is presented as two-dimensional confidence level regions in the $\Delta\Gamma_s - \phi_s$ plane obtained using a likelihood ratio ordering, following the prescription of Feldman and Cousins [13]. Fig. 4 shows the 68.3%, 90% and 95% confidence level contours in the $\Delta\Gamma_s - \phi_s$ plane. With current event yields systematic uncertainties were found to have only a small effect on the contours. Therefore the contours include only the statistical uncertainties, with the exception of the uncertainties due to flavour tagging calibration parameters and mixing frequency, which were floated in the fit. When projecting the confidence level contours onto one dimension it results $-2.7 < \phi_s < 0.5$ rad at 68% CL. Substantial improvements are expected in the determination of ϕ_s with the larger

2011 data sample and the use of SS kaon tagging.

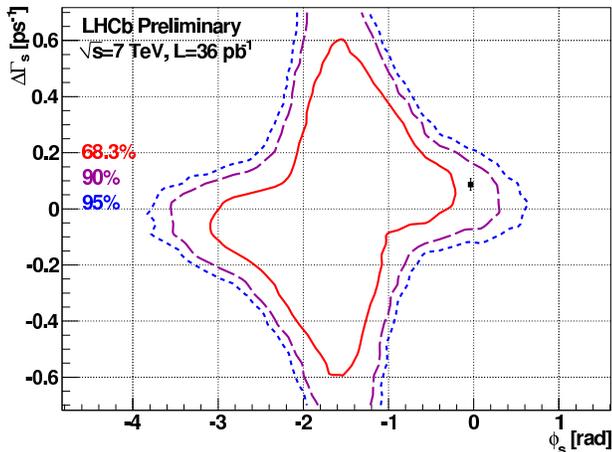


Figure 4: Feldman and Cousins regions in the $\Delta\Gamma_s - \phi_s$ plane. The CL at the SM point (black square) is 0.785 which corresponds to a deviation of 1.2σ .

The flavour tagging is used also in the measurement of time-dependent CP violation in $B^0 \rightarrow J/\psi K_S^0$ decays [14]. The preliminary result is $\sin 2\beta \simeq S = 0.53_{-0.29}^{+0.28} \pm 0.07$, where the first uncertainty is statistical and the second is systematic. The data sample is currently too small for a measurement competitive with B factories, but it adds a valid demonstration of LHCb capability in time-dependent CP analysis. Moreover, with the integrated luminosity foreseen over the coming few years LHCb will be able to make a precise determination of this important parameter.

3 Measurement of the B_s^0 oscillation frequency

For the measurement of the B_s^0 oscillation frequency a total of 1350 B_s^0 signal candidates are reconstructed in four different B_s^0 decay modes, as indicated in Table 4 [15]. The invariant mass distributions of two of these modes are shown in Fig. 5. The four modes are analysed individually but a single set of physical parameters, namely B_s^0 mass, lifetime and mixing frequency, is determined in a common fit to mass and proper-time distributions of all modes. The true proper-time is smeared by detector resolution σ_t , and good proper-time resolution is crucial for resolving fast B_s^0 oscillations. In this analysis the event-per-event resolution σ_t is used, it is calibrated on data using B_s^0 candidates formed by a prompt D_s^- and a pion, obtaining an average proper-time resolutions of 44 and 36 fs for $B_s^0 \rightarrow D_s^- \pi^+$ and $B_s^0 \rightarrow D_s^- \pi^+ \pi^- \pi^+$ decays, respectively. OS flavour taggers are used with a total tagging power of $\epsilon D^2 = 3.8 \pm 2.1\%$.

decay mode	# signal candidates
$B_s \rightarrow D_s^-(\phi\pi^-)\pi^+$	515 ± 25
$B_s \rightarrow D_s^-(K^*K)\pi^+$	338 ± 27
$B_s \rightarrow D_s^-(K^+K^-\pi^-)\pi^+$	283 ± 27
$B_s \rightarrow D_s^-(K^+K^-\pi^-)3\pi$	245 ± 46

Table 4: Number of B_s^0 signal candidates.

The mixing frequency is measured as $\Delta m_s = 17.63 \pm 0.11 \pm 0.04 \text{ ps}^{-1}$ with a 4.2σ significance. Fig. 5 shows the likelihood profile as a function of Δm_s and the mixing asymmetry for signal B_s^0 candidates as a function of proper-time.

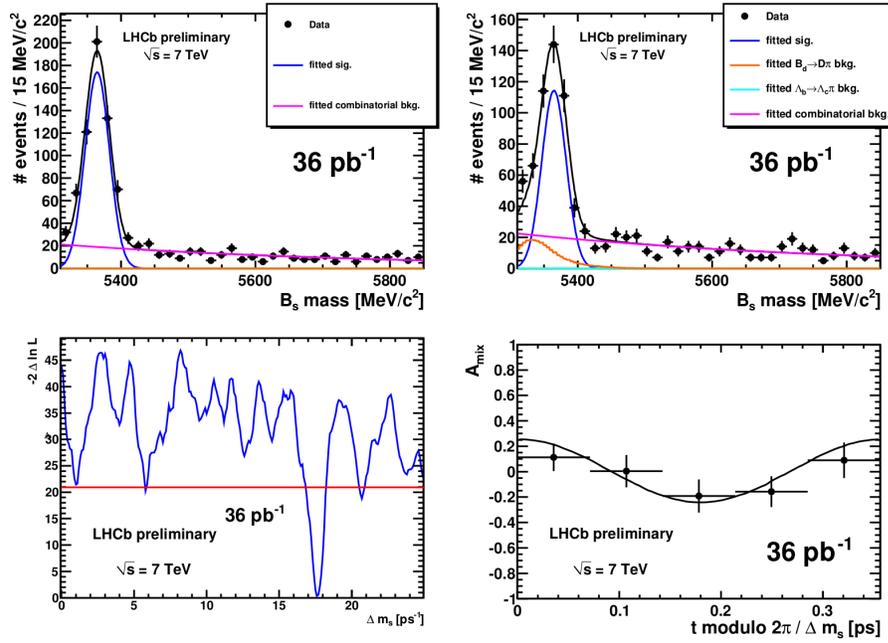


Figure 5: Top: fit to the mass distributions of $B_s \rightarrow D_s^-(\phi\pi^-)\pi^+$ (left) and $B_s \rightarrow D_s^-(K^*K)\pi^+$ (right) events. Bottom left: likelihood scan for Δm_s the line indicates the likelihood value evaluated in the limit of infinite mixing frequency. Bottom right: mixing asymmetry for signal B_s^0 candidates as a function of proper-time modulo $2\pi/\Delta m_s$.

4 Measurement of $B_s^0 \rightarrow K^+K^-$ lifetime

Two-body charmless B decays offer a rich phenomenology to explore the phase structure of the CKM matrix and to search for manifestations of New Physics beyond the SM. The lifetime of the decay $B_s^0 \rightarrow K^+K^-$ is of considerable theoretical interest to discover NP. This decay channel is particularly suitable to measure with the LHCb experiment due to its powerful pion, kaon and proton identification capabilities. The proper time distribution of the untagged $B_s^0 \rightarrow K^+K^-$ decay is given by

$$\hat{\Gamma}(B_s^0 \rightarrow K^+K^-) \equiv R_H e^{-\Gamma_H t} + R_L e^{-\Gamma_L t}, \quad (1)$$

where R_H and R_L are the fractions of the heavy (Γ_H) and light (Γ_L) states contributing to the $B_s^0 \rightarrow K^+K^-$ decay. $\hat{\Gamma}(B_s^0 \rightarrow K^+K^-)$ is primarily sensitive to the width of the short-lived light state of the B_s^0 .

Comparing the measurement with a lifetime obtained from a flavour specific decay allows $\Delta\Gamma_s$ and $\Delta\Gamma_s/2\Gamma_s$ to be extracted inside the SM. Any NP effects in $B_s^0 \rightarrow K^+K^-$ will lead to a reduction in the measured $\Delta\Gamma_s$ from the SM value [16].

Two measurements of the lifetime have been performed with first LHCb data [17]. The selection procedure of the sample of B mesons decaying into two hadrons makes minimum requirements on the flight distance of the B meson, as a consequence it tends to reject candidates which decay after a short proper time. Two independent data-driven approaches have been developed to compensate for the resulting bias. One extracts the acceptance function from the data, and then applies this acceptance correction to obtain a measurement of the $B_s^0 \rightarrow K^+K^-$ lifetime. The other method cancels the selection bias by taking a ratio of the $B_s^0 \rightarrow K^+K^-$ and $B^0 \rightarrow K^+\pi^-$ proper decay time distributions, exploiting the fact that the two channels have very similar decay topologies. The $B_s^0 \rightarrow K^+K^-$ lifetime is then extracted, using the world average measurement of the $B^0 \rightarrow K^+\pi^-$ lifetime as input. The results of the two measurements are in good agreement and are combined. The lifetime is measured as $\tau_{B_s} = 1.440 \pm 0.096 \pm 0.010$ ps where the first uncertainty is statistical and the second is systematic. It represents the world best precision on this quantity.

5 Conclusion

Excellent performance of LHCb in time-dependent measurements have been proved on 2010 data. All the steps towards a ϕ_s measurement with $B_s^0 \rightarrow J/\psi\phi$ decays have been completed and the world best determination of the mixing phase is expected with 2011 LHCb data. The preliminary measurement of the mixing frequency Δm_s in $B_s^0 \rightarrow D_s^- \pi^+$ decays has been obtained with a precision competitive with existing results. Many other decay modes of B mesons are under study which will provide precise measurements of CP violation and constraints on NP models.

References

- [1] R. Aaij *et al.* The LHCb Collaboration, “Measurement of $\sigma(pp \rightarrow b\bar{b}X)$ at $\sqrt{s} = 7$ TeV in the forward region” Phys. Lett. B 694 (2010) 209-216
- [2] A. A. Alves *et al.* [LHCb Collaboration], “The LHCb Detector at the LHC”, JINST 3 (2008) S08005.
- [3] J. Charles *et al.* (CKMfitter group), Eur. Phys. J. C41, 1-131 (2005), hep-ph/0406184, updated results and plots available at <http://ckmfitter.in2p3.fr/>
- [4] See for example:
Z. Ligeti, M. Papucci and G. Perez, “Implications of the measurement of the $B_s^0-\bar{B}_s^0$ mass difference”, Phys. Rev. Lett. 97, 101801 (2006).
U. Nierste, “Bounds on new physics from B_s^0 mixing”, Int. J. Mod. Phys. 22, 5986 (2008);
A. Lenz, “Unparticle physics effects in B_s^0 mixing”, Phys. Rev. D 76, 065006 (2007);
R. Fleischer, “CP Violation and B Physics at the LHC”. arXiv:hep-ph/0703112v2 (2007).
- [5] The CDF Collaboration, public note CDF/ANAL/BOTTOM/PUBLIC/10206 (2010). The D0 Collaboration, D0 Conference note 6098-CONF (2010).
- [6] The LHCb Collaboration, “ b -hadron lifetime measurements with exclusive $B \rightarrow J/\psi X$ decays reconstructed in the 2010 data”, LHCb-CONF-2011-001.
- [7] K. Nakamura *et al.* (Particle Data Group), “The Review of Particle Physics”, J. Phys. G 37 075021 (2010)
- [8] The LHCb Collaboration, “Flavour-untagged angular analysis of $B^0 \rightarrow J/\psi K^{*0}$ and $B_s^0 \rightarrow J/\psi \phi$ decays”, LHCb-CONF-2011-002.
- [9] V. Abazov *et al.* (D0 Collaboration), Phys. Rev. Lett.,102,3 032001 (2009).
CDF Collaboration, public note 8950.
B. Aubert (BABAR Collaboration) Phys. Rev. D76,3 031102 (2007).
R. Itoh *et al.* (The Belle Collaboration) Phys. Rev. Lett 95 091601(2005).
- [10] The LHCb Collaboration, “Optimization and Calibration of the Tagging performances using 2010 data”, LHCb-CONF-2011-003.
- [11] *Roadmap for selected key measurements of LHCb*, The LHCb Collaboration, B. Adeva *et al.*, arXiv:0912.4179v2 [hep-ex]

- [12] The LHCb Collaboration, “Tagged time dependent analysis of $B_s^0 \rightarrow J/\psi\phi$ decays with the 2010 data”, LHCb-CONF-2011-006.
- [13] G. J. Feldman and R. D. Cousins, “A Unified Approach to the Classical Statistical Analysis of Small Signals”, Phys. Rev. D 57, 3873 (1998).
- [14] The LHCb Collaboration, “Search for CP violation in $B^0 \rightarrow J/\psi K_S^0$ decays with first LHCb data”, LHCb-CONF-2011-004.
- [15] The LHCb Collaboration, “Measurement of Δm_s in the decay $B_s^0 \rightarrow D_s^-(K^+K^-\pi^-)(3)\pi$ ”, LHCb-CONF-2011-005.
- [16] Y. Grossman, “The B_s^0 width difference beyond the standard model”, Phys. Lett. B **380** (1996) 99
- [17] The LHCb Collaboration, “Measurement of the effective $B_s^0 \rightarrow K^+K^-$ Lifetime”, LHCb-CONF-2011-018.