MEASUREMENTS OF THE PROPERTIES OF THE TOP QUARK

O. Brandt on behalf of the CDF and D0 Collaborations
II. Physikalisches Institut, Friedrich-Hund-Platz 1,
Göttingen, Germany

We review recent measurements of the properties of the top quark: the decay width of the top quark, of spin correlations between the top and the antitop quarks in $t\bar{t}$ production, the W boson helicity in top decays, the strong colour flow in $t\bar{t}$ events, and the asymmetry of $t\bar{t}$ production due to the strong colour charge. The measurements are performed on data samples of up to 5.4 fb⁻¹ of integrated luminosity acquired by the CDF and D0 collaborations in Run II of the Fermilab Tevatron $p\bar{p}$ collider at a centre-of-mass energy of $\sqrt{s} = 1.96$ TeV.

PACS 14.65.Ha - Top quarks.

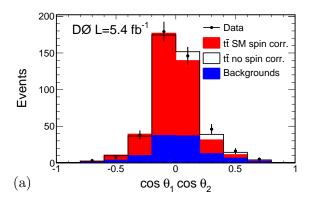
1 Introduction

The pair-production of the top quark was discovered in 1995 by the CDF and D0 experiments 1 at the Fermilab Tevatron proton-antiproton collider. Observation of the electroweak production of single top quarks was presented only two years ago 2 . The large top quark mass 3 and the resulting Yukawa coupling of about 0.996 ± 0.006 indicates that the top quark could play a crucial role in electroweak symmetry breaking. Precise measurements of the properties of the top quark provide a crucial test of the consistency of the standard model (SM) and could hint at physics beyond the SM. Only a small fraction of those measurements will be presented in the following, while their full listing can be found in Refs. 4,5 .

At the Tevatron, top quarks are mostly produced in pairs via the strong interaction. At the time of the conference, about 9.5 fb⁻¹ of integrated luminosity per experiment were recorded by CDF and DØ, which corresponds to about 70k produced $t\bar{t}$ pairs. In the framework of the SM, the top quark decays to a W boson and a b quark nearly 100% of the time, resulting in a $W^+W^-b\bar{b}$ final state from top quark pair production. Thus, $t\bar{t}$ events are classified according to the W boson decay channels as "dileptonic", "all–jets", or "lepton+jets". More details on the channels and their experimental challenges can be found in Ref. ⁶, while the electroweak production of single top quarks is reviewed in Ref. ⁷.

2 Measurement of the decay width of the top quark

The D0 collaboration extracted the total decay width of the top quark 8 , $\Gamma_t = \Gamma_{t \to Wb}/\mathcal{B}_{t \to Wb}$, from the partial decay width $\Gamma_{t \to Wb}$ measured using the t-channel cross section for single top quark production, and from the branching fraction $\mathcal{B}_{t \to Wb}$ measured in $t\bar{t}$ events using up to 2.3 fb⁻¹ of integrated luminosity. This extraction is made under the assumption that the electroweak coupling in top quark production is identical to that in the decay. In this spirit, only the t-channel single top-quark production cross-section was used, since contributions from physics



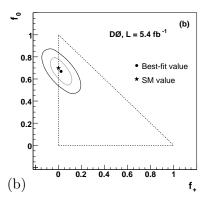


Figure 1: (a) The distribution in $\cos \theta_1 \cos \theta_2$ for the entire dilepton sample with a dataset of 5.4 fb⁻¹ at D0. The summed $t\bar{t}$ signal with (without) NLO QCD spin correlations is shown as a red (open) histogram. (b) The result of the model-independent W boson helicity fit with a dataset of 5.4 fb⁻¹ at D0. The ellipses indicate the 68% and 95% CL contours.

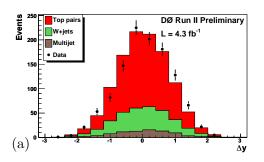
beyond the SM are expected to have different effects on t- and s-channels. Another theoretical input is the validity of next-to-leading order (NLO) calculations of $\Gamma^{\rm SM}_{t\to Wb}$ and $\sigma^{\rm SM}_{t-{\rm channel}}$, which enter the calculation as follows: $\Gamma_t = \frac{\sigma_{t-{\rm channel}}}{\mathcal{B}_{t\to Wb}} \times \frac{\Gamma^{\rm SM}_{t\to Wb}}{\sigma^{\rm SM}_{t-{\rm channel}}}$. Properly taking into account all systematic uncertainties and their correlations among the measurements of $\Gamma_{t\to Wb}$ and $\sigma_{t-{\rm channel}}$, D0 finds $\Gamma_t = 1.99^{+0.69}_{-0.55}$ GeV, which translates into a top-quark lifetime of $\tau_t = (3.3^{+1.3}_{-0.9}) \times 10^{-25}$ s, in agreement with the SM expectation. This constitutes the world's most precise indirect determination of Γ_t to date. CDF has performed a direct measurement of Γ_t , and set a limit $\Gamma_t < 7.6$ GeV at 95% confidence level (CL) 9.

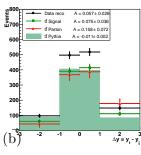
3 Measurement of spin correlations between top and antitop quarks

While the top quarks are unpolarised in $t\bar{t}$ production at hadron colliders, the orientation of their spins is correlated. In contrast to other quarks, this correlation is not affected by fragmentation due to the short life time of the top quark, and is thus reflected in its decay products. The spin correlation is defined as $C \equiv \frac{N_{\uparrow\uparrow\uparrow} + N_{\downarrow\downarrow} - N_{\uparrow\downarrow} - N_{\downarrow\uparrow}}{N_{\uparrow\uparrow} + N_{\downarrow\downarrow} + N_{\uparrow\downarrow} + N_{\downarrow\uparrow}}$ with -1 < C < +1, and depends on the choice of the spin quantisation axis, which, for the measurements presented here, is defined by the direction of the incoming proton beam ("beamline axis"). D0 performed a measurement of C in the dilepton channel using 5.4 fb⁻¹ of data C0 by analysing the distribution C1 by analysing the distribution C2 distribution C3. Here, C4 are the angles between the three-momenta of C4 (resp. C7) in the C4 (resp. C7) in the C5 rest frames and the quantisation axis. CDF performed a similar measurement in the lepton+jets final states using 5.3 fb⁻¹ of data C4, and found C5 a similar measurement in the lepton+jets final states using 5.3 fb⁻¹ of data C5. The above analyses are complementary to the LHC, where the C6 production mechanism dominates, and a much smaller C6 is expected.

4 Measurement of W boson helicity in $t\bar{t}$ events

In the SM, the top quark decays into a W boson and a b quark with a probability of > 99.8%, where the on-shell W boson can be in a left-handed, longitudinal, and right-handed helicity state. A NLO calculation within the SM of the corresponding helicity fractions predicts $f_{-} = 0.301$, $f_{0} = 0.698$, and $f_{+} = 4.1 \times 10^{-4}$, respectively. A significant deviation from the SM expectation would indicate a contribution from new physics. D0 has measured the f_{0} and f_{+} helicity fractions in dilepton and lepton+jets final states using up 5.4 fb⁻¹ of data ¹². A model-independent fit to the distribution in $\cos \theta^{*}$, where θ^{*} is the angle between the three-momentum





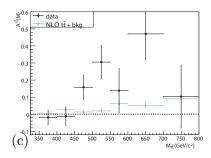


Figure 2: (a) The distribution in Δy for data and signal plus background fit to the discriminant with a dataset of 4.3 fb⁻¹ at D0. (b) The distribution in Δy for all correction levels with a dataset of 5.3 fb⁻¹ at CDF. The corresponding $A_{\rm fb}$ values are summarised in the legend. (c) The distribution in $A_{\rm fb}$ in the $t\bar{t}$ rest frame versus $M_{t\bar{t}}$ is shown for 5.3 fb⁻¹ of CDF data and MCNLO $t\bar{t}$ signal plus background.

of the top quark and the down-type fermion, yields $f_0 = 0.669 \pm 0.102$ and $f_+ = 0.023 \pm 0.053$ as shown in Fig. 1 (b), in agreement with the SM expectation. CDF performed a similar model-independent measurement in dilepton events using 4.8 fb⁻¹ of data, and found $f_0 = 0.78 \pm 0.21$ and $f_+ = -0.12 \pm 0.12$ ¹³.

5 Measurement of the strong colour flow in $t\bar{t}$ events

At leading order in α_s , the strong colour charge can be traced from final to initial state partons, i.e. final state partons originating from the same initial state parton are "colour-connected". The potential energy of this colour-connection string is released in form of hadroproduction, and can be detected in the calorimeter. This can serve to separate processes which otherwise appear similar, like e.g. the decay of the Higgs boson and $g \to b\bar{b}$ production, which correspond to a colour singlet and octet, respectively. D0 performed the first measurement of the colour representation of the hadronically decaying W bosons in $t\bar{t}$ events in the lepton+jets channel ¹⁴. Using calorimeter-based topological observables and a dataset corresponding to 5.3 fb⁻¹, D0 finds a fraction of W bosons in colour-singlet configuration of 0.56 \pm 0.42, in agreement with the SM.

6 Measurement of the strong colour charge production asymmetry in $t\bar{t}$ events

In the SM, the pair production of top quarks in $p\bar{p}$ collisions at LO is symmetric under charge conjugation. NLO calculations predict a small forward-backward asymmetry $A_{\rm fb}$ of the order of 5% in the $t\bar{t}$ rest frame, which is due to a negative contribution from the interference of diagrams for initial and final state radiation, and a (larger) positive contribution from the interference of box and tree-level diagrams. A common definition for such an asymmetry is $A_{\rm fb} \equiv \frac{N^{\Delta y>0} - N^{\Delta y<0}}{N^{\Delta y>0} + N^{\Delta y>0}}$, where $\Delta y \equiv y_t - y_{\bar{t}}, y_t \ (y_{\bar{t}})$ is the rapidity of the $t \ (\bar{t})$ quark, and $y = \frac{1}{2} \ln \frac{E + p_z}{E - p_z}$.

D0 measured $A_{\rm fb}$ in the $t\bar{t}$ rest frame in lepton+jets final states on a dataset corresponding

D0 measured $A_{\rm fb}$ in the $t\bar{t}$ rest frame in lepton+jets final states on a dataset corresponding to 4.3 fb⁻¹ using $t\bar{t}$ event candidates fully reconstructed with a kinematic fitter, and found $A_{\rm fb} = 8\% \pm 4\%$ ¹⁵. D0's result, shown in Fig. 2 (a), is about 2 standard deviations (SD) away from the MC@NLO ¹⁶ prediction of $1 \pm 2\%$. A similar measurement was performed by CDF in lepton+jets final states ¹⁷, where additional tests for invariance under charge and parity conjugation are carried out, and the distribution in $A_{\rm fb}$, shown in Fig. 2 (b), is corrected back to parton level. After all corrections, CDF finds $A_{\rm fb} = 16\% \pm 7\%$, which is about 1.5 SD away from the MC@NLO prediction of $6\% \pm 1\%$. CDF also investigated the dependence of $A_{\rm fb}$ on the invariant mass of the $t\bar{t}$ system, $M_{t\bar{t}}$, which is compared to the prediction of MC@NLO plus backgrounds in Fig. 2 (c). Motivated by the resolution in $M_{t\bar{t}}$, CDF measures $A_{\rm fb}$ in two bins of $M_{t\bar{t}} < 450$ GeV and $M_{t\bar{t}} > 450$ GeV. CDF finds that $A_{\rm fb} = 48\% \pm 11\%$ at parton level and

after all corrections in the $M_{t\bar{t}} > 450$ GeV bin is > 3 SD away from the NLO SM prediction of $A_{\rm fb} = 9\% \pm 1\%$. Another measurement, carried out by CDF in the dilepton channel using 5.1 fb⁻¹ of data, yields $A_{\rm fb} = 42\% \pm 16\%$ parton level after all corrections ¹⁸, which is about 2.5 SD away from the SM NLO prediction. The above results indicate tension between the measurement and the NLO SM prediction. Several mechanisms originating from new physics contributions have been suggested to explain this discrepancy, however, it has been pointed out that non-vanishing and acceptance-dependent contributions at higher orders in α_s within the SM could play an important role in understanding these findings.

7 Conclusions

Several measurements of key properties of the top quark were presented, most of which are in good agreement with the SM expectations. The forward-backward asymmetry $A_{\rm fb}$ of $t\bar{t}$ production displays notable tension between the measurements and the SM NLO calculations. Both CDF and D0 expect to acquire about 12 fb⁻¹ of data by the end of Run II of the Tevatron in September 2011, and we are looking forward to updates of the exciting measurements presented here with the full dataset.

Acknowledgments

I would like to thank my collaborators from the CDF and D0 experiments for their help in preparing this article. I also thank the staffs at Fermilab and collaborating institutions, as well as the CDF and D0 funding agencies.

References

- 1. F. Abe *et. al.* (CDF Coll.), Phys. Rev. Lett. **74**, 2626 (1995), S. Abachi *et. al.* (D0 Coll.), Phys. Rev. Lett. **74**, 2632 (1995).
- T. Aaltonen et. al. (CDF Coll.), Phys. Rev. Lett. 103, 092001 (2009), V. M. Abazov et. al. (D0 Coll.), Phys. Rev. Lett. 103, 092002 (2009).
- 3. Z. Ye, these proceedings.
- 4. http://www-cdf.fnal.gov/physics/new/top/public_mass.html
- 5. http://www-d0.fnal.gov/Run2Physics/WWW/results/top.htm, http://www-d0.fnal.gov/Run2Physics/WWW/documents/Run2Results.htm.
- 6. S. Amerio, these proceedings.
- 7. V. Bazterra, these proceedings.
- 8. V. M. Abazov et. al. (D0 Coll.), Phys. Rev. Lett. **106**, 022001 (2011).
- 9. T. Aaltonen et. al. (CDF Coll.), Phys. Rev. Lett. 105, 232003 (2010).
- V. M. Abazov *et. al.* (D0 Coll.), Fermilab-Pub-11/052-E, submitted to Phys. Rev. Lett. B, arXiv:1103.1871 [hep-ex] (2011).
- 11. T. Aaltonen et. al. (CDF Coll.), CDF Conf. Note 10211 (2010).
- 12. V. M. Abazov et. al. (D0 Coll.), Phys. Rev. D 83, 032009 (2011).
- 13. T. Aaltonen et. al. (CDF Coll.), CDF Conf. Note 10333 (2010).
- 14. V. M. Abazov et. al. (D0 Coll.), Phys. Rev. D 83, 092002 (2011).
- 15. V. M. Abazov et. al. (D0 Coll.), D0 Conf. Note 6062 (2010).
- S. Frixione and B.R. Webber, JHEP 0206, 029 (2002), S. Frixione, P. Nason and B.R. Webber, JHEP 0308 007 (2003).
- 17. T. Aaltonen et. al. (CDF Coll.), Fermilab-Pub-10-525-E, submitted to PRD, arXiv:1101.0034 [hep-ex] (2010).
- 18. T. Aaltonen et. al. (CDF Coll.), CDF Conf. Note 10436 (2011).