Eccentricity and elliptic flow in pp collisions at the LHC

E Avsar^a, Y Hatta^b, C Flensburg^c, J -Y Ollitrault^d and T Ueda^e

- ^a 104 Davey Lab, Penn State University, University Park, 16802 PA, USA
- b Graduate School of Pure and Applied Sciences, University of Tsukuba, Tsukuba, Ibaraki 305-8571, Japan
- ^c Dept. of Theoretical Physics, Sölvegatan 14 A, S223 62 Lund, Sweden
- d CNRS, URA2306, IPhT, Institut de physique théorique, CEA Saclay, F-91191 Gif-sur-Yvette, France
- e Institut für Theoretische Teilchenphysik, Karlsruhe Institute of Technology (KIT), D-76128 Karlsruhe, Germany

E-mail: hatta@het.ph.tsukuba.ac.jp

Abstract. High-multiplicity proton–proton collisions at the LHC may exhibit collective phenomena such as elliptic flow. We study this issue using DIPSY, a brand–new Monte Carlo event generator which features almost–NLO BFKL dynamics and describes the transverse shape of the proton including all fluctuations. We predict the eccentricity of the collision as a function of the multiplicity and estimate the magnitude of elliptic flow. We suggest that flow can be signaled by a sign change in the four–particle azimuthal correlation.

The observation of high–multiplicity events in pp collisions at the LHC opens up an interesting possibility that the collective flow, usually discussed in the context of nucleus collisions, may be realized in the final state of pp collisions [1]. Indeed, highest multiplicity events in the 7 TeV pp run have $dN_{ch}/d\eta \sim 40$ which is comparable to semi–central Cu–Cu collisions at RHIC, and flow has been observed in the latter. In this contribution we study some key questions about the possibility to observe elliptic flow [2] in pp using DIPSY—a recently released Monte Carlo event generator [3]. More details can be found in [4]. For related works, see, [5, 6, 7].

Firstly, one should bear in mind that high–multiplicity pp collisions and nucleus collisions with the same multiplicity are vastly different. In particular, the former are rare fluctuations in the broad N_{ch} distribution while the latter refer to average events at fixed centrality. There are several sources of multiplicity fluctuations in pp: (i) Impact parameter fluctuation—Unlike in nucleus collisions, in pp collisions it is not possible to determine the impact parameter for each event. High multiplicity events mostly come from collisions with small impact parameter. (ii) Intrinsic fluctuation of the proton's wavefunction—Protons at the LHC undergo the QCD evolution to become a dense system of small–x gluons. Since the QCD evolution is stochastic, there are large event–by–event fluctuations in the gluon number. High multiplicity events arise

from protons with an unusually large occupation number of gluons. (iii) Fluctuation in the collision process—In a single high–multiplicity pp event, there are many (more than 10) gluon–gluon scatterings. The number of subcollisions fluctuates due to the probabilistic nature of collisions (partonic cross section). (iv) Fluctuation in the final state parton showering—High multiplicity events typically contain several jets, and the fragmentation of jets is a stochastic process.

At first, point (i) seems to be a fatal blow to any hope of observing elliptic flow v_2 in pp. Naively, in central collisions the eccentricity would be very small, hence small, unobservable v_2 . However, this may be solved by point (ii). The QCD evolution generates fluctuations not only in the gluon number, but also in the transverse distribution of gluons because the gluon splitting probability depends on the transverse coordinates.‡ This makes it possible to have a sizable participant eccentricity even in central collisions

$$\epsilon_{\text{part}} \equiv \frac{\sqrt{(\sigma_y^2 - \sigma_x^2)^2 + 4\sigma_{xy}^2}}{\sigma_y^2 + \sigma_x^2},\tag{1}$$

where $\sigma_{x,y}$ are the variances of x and y coordinates of liberated gluons. [By 'liberated gluons' we mean gluons which actually interacted as well as those in the underlying events.] We have computed (1) using DIPSY [3, 8], a new event generator which takes into account all the points (i)–(iv) above. It is based on the QCD dipole model [9] which is the coordinate space formulation of the BFKL evolution, and therefore captures the correct transverse dynamics of small–x gluons. In addition to the leading–order BFKL, DIPSY features a dominant part of the next–to–leading corrections, energy conservation, and saturation effects. Thanks to this, the energy dependence of observables is a prediction in DIPSY. Once the parameters have been fixed at one value of energy, there is no ad hoc re-tuning of parameters at different energies.

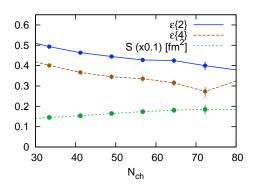
The result for the eccentricity $\epsilon\{2\} \equiv \sqrt{\langle \epsilon_{\rm part}^2 \rangle}$ and $\epsilon\{4\} \equiv (2\langle \epsilon_{\rm part}^2 \rangle^2 - \langle \epsilon_{\rm part}^4 \rangle)^{1/4}$ as well as the interaction area $\langle S \rangle$ at 7 TeV is plotted in Fig. 1 (left) as a function of N_{ch} within the ALICE acceptance $|\eta| < 0.9$. [$\langle ... \rangle$ denotes event—by—event averaging in a given multiplicity bin.] We see that the eccentricity is about 30–40% in the highest multiplicity region. This is similar to the value in semi-central nucleus collisions at RHIC and the LHC.

Next we give an estimate v_2 . In nucleus collisions, v_2 and ϵ are roughly proportional

$$v_2\{2\} = \epsilon\{2\} \left(\frac{v_2}{\epsilon}\right)_{\text{hydro}} \frac{1}{1 + \frac{\lambda}{K_0} \frac{\langle S \rangle}{\langle \frac{dN}{ds} \rangle}},$$
 (2)

where λ/K_0 is a certain parameter fitted to experimental data [10]. This empirical formula works both at RHIC and at the LHC, and both for Au–Au and Cu–Cu at RHIC although they differ in size by a factor of two. The latter supports the general argument that the applicability of hydrodynamics is controlled by the dimensionless

‡ Previous works considered the fluctuation of 'hot spots' [6] and 'flux tubes' [7]. There the transverse distribution of these objects was assumed to be random. In our case the transverse distribution of gluons is not random, but governed by the QCD evolution.



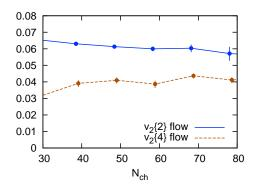


Figure 1. Predictions for the eccentricity and the interaction area $S(\times 0.1)[\text{fm}^2]$ (left) and elliptic flow (right) versus the charged multiplicity in the interval $|\eta| < 0.9$ at $\sqrt{s} = 7$ TeV.

parameter $\alpha \equiv \frac{\lambda}{K_0} \frac{S}{dN/d\eta}$ rather than the system size, and the necessary condition $\alpha < 1$ is well satisfied in high–multiplicity pp events. We thus expect that (2) gives a reasonable estimate of v_2 even in pp collisions. The result for $v_2\{2\}$ and $v_2\{4\}$ are plotted in Fig. 1 (right). [In this calculation we actually used a slightly improved version of (2), see, [4].] Elliptic flow is about 6%, comparable to the value found at the LHC.

Is it possible to observe the flow contribution $v_2 \sim 6\%$? Experimentally, $v_2\{2,4\}$ are measured from the azimuthal angle correlation

$$v_2^2\{2\} = \langle \cos(2(\phi_i - \phi_j))\rangle, \qquad (3)$$

$$v_2^4\{4\} = 2(v_2\{2\})^4 - \langle \cos(2(\phi_i + \phi_j - \phi_k - \phi_l)) \rangle.$$
(4)

They differ from the genuine v_2 by the so-called nonflow contribution $(v_2\{n\})^n = v_2^n + \delta_n$ where δ_n is the *n*-particle correlations not associated with flow. In nucleus–nucleus collisions, they are relatively innocuous because they scale with the multiplicity as $\delta_n \sim 1/N_{ch}^{n-1}$. In pp collisions, however, one expects significant nonflow contributions from various initial and final state effects, and the ALICE collaboration has indeed found a much slower decrease in N_{ch} [11]. This slow decrease is also observed in Monte-Carlo simulations, meaning that the isolation of the flow contribution v_2^n could be difficult for small values of n. In the highest multiplicity bins, $v_2\{2\} \approx 0.13$ [11] which is twice as large as the flow contribution. This implies that the two-particle correlation is dominated by nonflow effects.

We are thus led to turn to higher order cumulants $v_2\{n\}$ with $n \geq 4$ which are by definition insensitive to two–particle nonflow correlations. Actually, the ALICE collaboration has also measured $v_2\{4\}$ [11]. It turns out that the magnitude of $v_2\{4\}$ in the data is still larger than our flow prediction, but very interestingly, it has the 'wrong' sign—the rhs of (4) is negative! The same phenomena can be seen in PYTHIA and DIPSY (without flow effects), see Fig. 2. On the other hand, in the flow scenario $(v_2\{4\})^4$ is positive. [Note, however, that the statistical error bars on the preliminary measured $(v_2\{4\})^4$ [11] are an order of magnitude larger than the value we predict

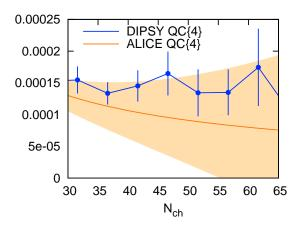


Figure 2. The DIPSY result for the fourth cumulant of the nonflow correlation $QC\{4\} \equiv -(v_2\{4\})^4$ compared with a rough parametrization of the preliminary ALICE data [11].

from flow.] We thus propose to look for this sign change in experiment as a possible signature of flow: If there is flow in the large N_{ch} region, then the fourth order cumulant (4), which is negative in the absence of flow, will decrease in magnitude and eventually turn positive.

References

- [1] CMS Collaboration, JHEP09(2010)091 [arXiv:1009.4122 [hep-ex]].
- [2] J. Y. Ollitrault, Phys. Rev. D 46, 229 (1992).
- [3] C. Flensburg, G. Gustafson and L. Lonnblad, arXiv:1103.4321 [hep-ph].
- [4] E. Avsar, C. Flensburg, Y. Hatta, J. Y. Ollitrault and T. Ueda, arXiv:1009.5643 [hep-ph], to appear in Physics Letters B.
- [5] B. Z. Kopeliovich, A. H. Rezaeian and I. Schmidt, Phys. Rev. D 78, 114009 (2008) [arXiv:0809.4327 [hep-ph]]; M. Luzum and P. Romatschke, Phys. Rev. Lett. 103, 262302 (2009) [arXiv:0901.4588 [nucl-th]]; I. Bautista, L. Cunqueiro, J. D. de Deus and C. Pajares, J. Phys. G 37, 015103 (2010) [arXiv:0905.3058 [hep-ph]]; S. K. Prasad, V. Roy, S. Chattopadhyay and A. K. Chaudhuri, Phys. Rev. C 82, 024909 (2010) [arXiv:0910.4844 [nucl-th]]; D. d'Enterria, et al., Eur. Phys. J. C 66, 173 (2010) [arXiv:0910.3029 [hep-ph]]; P. Bozek, Acta Phys. Polon. B 41, 837 (2010) [arXiv:0911.2392 [nucl-th]]; G. Ortona, G. S. Denicol, Ph. Mota and T. Kodama, arXiv:0911.5158 [hep-ph]; D. M. Zhou, et al., Nucl. Phys. A 860, 68 (2011) [arXiv:1012.1931 [nucl-th]].
- [6] J. Casalderrey-Solana and U. A. Wiedemann, Phys. Rev. Lett. **104**, 102301 (2010) [arXiv:0911.4400 [hep-ph]].
- [7] T. Pierog, S. Porteboeuf, I. Karpenko and K. Werner, arXiv:1005.4526 [hep-ph].
- [8] E. Avsar, G. Gustafson and L. Lönnblad, JHEP 0701, 012 (2007) [arXiv:hep-ph/0610157]; JHEP 0701, 012 (2007) [arXiv:hep-ph/0610157].
- [9] A. H. Mueller, Nucl. Phys. B 415, 373 (1994).
- [10] H. J. Drescher, A. Dumitru, C. Gombeaud and J. Y. Ollitrault, Phys. Rev. C 76, 024905 (2007) [arXiv:0704.3553 [nucl-th]].
- [11] A. Bilandzic [ALICE Collaboration], AIP Conf. Proc. **1343**, 465 (2011); A. Bilandzic, talk given at 'Quark Confinement and the Hadron Spectrum IX'.