DYNAMIC TRANSITIONS AND PATTERN FORMATIONS FOR CAHN-HILLIARD MODEL WITH LONG-RANGE REPULSIVE INTERACTIONS

HONGHU LIU, TAYLAN SENGUL, SHOUHONG WANG, AND PINGWEN ZHANG

ABSTRACT. The main objective of this article is to study the order-disorder phase transition and pattern formation for systems with long-range repulsive interactions. The main focus is on the Cahn-Hilliard model with a nonlocal term in the corresponding energy functional, representing the long-range repulsive interaction. First, we show that as soon as the linear problem loses stability, the system always undergoes a dynamic transition to one of the three types, forming different patterns/structures. The types of transition are then dictated by a nondimensional parameter, measuring the interactions between the long-range repulsive term and the quadratic and cubic nonlinearities in the model. The derived explicit form of this parameter offers precise information for the phase diagrams. Second, we obtain a novel and explicit pattern selection mechanism associated with the competition between the long-range repulsive interaction and the short-range attractive interactions. In particular, the hexagonal pattern is unique to the long-range interaction, and is associated with a novel two-dimensional reduced transition equations on the center manifold generated by the unstable modes, consisting of (degenerate) quadratic terms and non-degenerate cubic terms. Finally, explicit information on the metastability and basin of attraction of different disordered/ordered states and patterns are derived as well.

Contents

1. Introduction	2
2. A Dynamic Phase Transition Model for Diblock Copolymer Melts	4
3. Principle of Exchange of Stability	7
4. Dynamic Phase Transition and Pattern Formation	8
4.1. Transitions to LAM Patterns	8
4.2. Transitions to HPC Patterns.	10
4.3. Transitions to Squares and Spheres	11
5. Proofs of Main Theorems	13
References	20

Key words and phrases. Cahn-Hilliard model with long-range repulsive interactions, diblock copolymer melts, dynamic transition theory, pattern formation, hexagonal patterns, metastability, phase diagrams.

The work was supported in part by the Office of Naval Research and by the National Science Foundation.

1. INTRODUCTION

Many systems in nature can be modeled through the inclusion of long-range interactions, examples including uniaxial ferromagnetic films, Langmuir monolayers, block copolymers, and cholesteric liquid crystals. New features appear in the phase transition in such systems where long-range repulsive interactions compete with the short-range attractive interactions. Competing interactions can lead to the emergence of modulated phases, where a particular pattern and wavelength are selected [9, 26]. In this paper, we will concentrate on the effects of such an interaction on the phase transition in the diblock copolymer melts.

A diblock copolymer is a linear chain macromolecule composed of two subchains of chemically distinct repeat monomers joined covalently to each other. One of the subchains is formed of type-A monomers, and the other of type-B monomers. Diblock copolymer melts have been studied for decades by polymer chemists due in large part to their ability to assemble into various ordered structures at low temperatures. However, unlike many other binary systems, e.g. polymer blends or polymer solutions, in which macroscopic transition occurs, the phase transition here is on a mesoscopic scale where the microdomains of A-rich and B-rich regions emerge, and the domains observed have highly regular periodic structures such as lamellae (LAM), hexagonally packed cylinders (HPC), spheres, double bicontinuous gyroid (DG), and Fddd patterns [2, 3, 14].

Through decades of experimental and theoretical investigations, a number of elegant theories have been developed to describe the behavior of diblock copolymer melts. Most of them are based on mean field approximation; see among many others [1, 2, 3, 7, 11, 14, 15, 24]. Also, the classical phase diagram predicted by mean field theories or constructed by experiments indicates several regimes for the phase separation; see [20, 11, 16] and references therein.

The main objective of this article is to study the phase transition and pattern formation associated with the order-disorder transition (ODT) of noncrystalline diblock copolymer melts and to analyze the effects of the long-range repulsive interactions on the phase transitions.

The modeling is based on the following considerations. First, for simplicity, we neglect the polydispersity effect, i.e., each polymer in the melt has the same polymerization number N and the same number of type-A monomers. Also, we assume that both types of monomers share the same Kuhn statistical length l, which measures the statistical distance between two adjacent monomers in the same subchain. The model we adopt is based on a density functional theory (DFT), proposed by Ohta and Kawasaki [23]. The DFT leads to the free energy functional with a nonlocal term measuring the long-range interaction. Using the time-dependent Ginzburg-Landau theory for equilibrium phase transition [19, 17], a modified Cahn-Hilliard equation revealing the ODT is obtained, and is also called Ohta-Kawasaki model.

The mathematical analysis of the model is carried out using the dynamic transition theory developed recently by Ma and Wang [17, 18]. The main philosophy of this theory is to search for the full set of transition states, giving a complete characterization on stability and transition. The set of transition states is often represented by a local attractor. Following this philosophy, the dynamic transition theory is developed to identify the transition states and to classify them both dynamically and physically. One important ingredient of the theory is the introduction of a new classification scheme of transitions, with which phase transitions are classified into three types: Type-I, Type-II and Type-III. In more mathematically intuitive terms, they are called continuous, jump and mixed transitions respectively. Basically, as the control parameter passes the critical threshold, the transition states stay in a close neighborhood of the basic state for a Type-I transition, are outside of a neighborhood of the basic state for a Type-II (jump) transition. For the Type-III transition, a neighborhood is divided into two open regions with a Type-I transition in one region, and a Type-II transition in the other region.

We now describe briefly the main results obtained in this article. Here we indicate only briefly the physical significance of the results, and more detailed physical conclusions will be addressed in a separate article.

First, we show that as soon as the linear problem loses stability, the system always undergoes a dynamic transition to one of the three types, forming different patterns/structure. The types of transition are then dictated by a nondimensional parameter, measuring the interactions between the long-range repulsive term and the quadratic and cubic nonlinearities in the model. For example, in the LAM and HPC cases, this parameter is given by

$$B \simeq \gamma_3 - \frac{8}{27} \frac{\gamma_2^2}{\sqrt{\sigma}};$$

see (4.1) and (4.3) for the exact formula. B > 0 indicates first order transitions, and B < 0 implies second-order transitions.

Second, the long-range interaction (σu term in the equation) plays an essential role in pattern selection. In particular, there are three unique features caused by this long-range interaction term, which are not present in the phase transition dynamics and pattern formations described by the classical Cahn-Hilliard model [19]. The first one is a novel pattern selection mechanism associated with the competition between the long-range repulsive interaction and the short-range attractive interactions, which leads to patterns like LAM, HPC, etc, as mentioned before. The second unique feature is that the scale of the spatial patterns emerging from the transition have nanoscale rather than macroscale periods, determined by the parameter σ , which measures the strength of the long-range interaction. Finally, the long-range interaction causes the periodic structure of the transition solutions to be very sensitive to the system parameters, which can be seen from a precise pattern selection criterion (3.6).

Third, an important technical ingredient of the study is the reduction of the partial differential equation model to the center manifold generated by the first unstable modes. Then the reduced transition equations are a finite-dimensional dynamic system, and are analyzed carefully following the idea and philosophy of the dynamic transition theory. Different from many other dynamic transition problems we have encountered, in the HPC case, the reduced transition equations are a two-dimensional dynamical system, consisting of (degenerate) quadratic terms and non-degenerate cubic terms. This unique feature of the reduced system is caused directly by the introduction of the long-range interaction term in the model.

Fourth, in the HPC case, the dynamic transition is a mixed type, Type-III. The HPC structure is represented by the local attractor for the continuous transition part of the Type-III transition. Furthermore, these hexagonal patterns are metastable. Namely, the original system undergoes a dynamic transition either to the hexagonal structure or to some more complicated far away patterns depicted by the jump transition part of the Type-III transition. This article is organized as follows. In Section 2, a Cahn-Hilliard type equation incorporating long range interactions is derived based on the DFT theory. The linear problem of this equation is presented in Section 3, and the phase transition and pattern formation are studied in Section 4. Section 5 is devoted to the proofs of the main theorems.

2. A Dynamic Phase Transition Model for Diblock Copolymer Melts

Let u_A and u_B be the fraction of monomer number densities of type A and type B respectively. Since copolymer melt is highly incompressible, we have $u_A + u_B = 1$. In the disordered state, $u_A = a$ is a constant. The free energy functional in terms of u_A derived from the DFT has the following form:

(2.1)
$$F(u_A) = \int_{\Omega} \frac{\mu}{2} |\nabla u_A|^2 + f(u_A) + \frac{\sigma_d}{2} (-\Delta)^{-\frac{1}{2}} (u_A - a) \cdot (-\Delta)^{-\frac{1}{2}} (u_A - a) \, \mathrm{d}x + F_0.$$

Here F_0 is a constant, and the coefficients μ and σ_d are:

(2.2)
$$\mu = \frac{kTl^2}{12a(1-a)}, \quad \sigma_d = \frac{9kT}{l^2N^2a^2(1-a)^2},$$

where l is the Kuhn statistical length as mentioned before, k is the Boltzman constant, and N is the total number of monomers in each diblock copolymer chain.

For the energy term $f(u_A)$, we use the following Flory-Huggins formulation for the Gibbs free energy of mixing: ¹

(2.3)
$$f(u_A) = kT\left[\frac{u_A}{N_A}\ln u_A + \frac{1-u_A}{N_B}\ln(1-u_A) + \chi u_A(1-u_A)\right],$$

where N_A and N_B are the number of type-A and type-B monomers in a diblock copolymer chain respectively, and χ is the Flory-Huggins parameter which measures the incompatibility between type-A and type-B monomers. This expression was first derived to describe the free energy of polymer solutions and polymer blends [8, 10, 13, 27].

The first term in (2.1) represents the interfacial free energy, the second one measures the bulk energy of the mixing, and the third term reflects the long range interaction caused by the connectivity of the monomers in a chain, where $(-\Delta)^{-1/2}$ is a fractional power of the Laplace operator under zero flux boundary condition; see [6] for more details.

We note that the original formula derived in Ohta and Kawasaki [23] was given for the whole space, the expression on a bounded domain first appeared in Nishiura and Ohnishi [21], and the exact expression of the coefficients that we adopt here follows Choksi and Ren [6].

The equation governing the dynamical behavior of the model can be derived as follows.

Let J be the flux of type-A monomers. Then

$$J = -m\nabla(\mu_A - \mu_B),$$

¹In [6, 21], the energy term $f(u_A)$ ($W(u_A)$ in their notation) is a double well function with global minima at $u_A = 0$ and $u_A = 1$, typically of the form $4u_A^2(u_A - 1)^2$. The variable is $u = u_A - u_B$. Under this notation, the typical expression of W(u) is $1/4(u^2 - 1)^2$, which is the one given in [21].

where m is the mobility measuring the strength of diffusion (see [22, 4]), and μ_A and μ_B are the chemical potentials per monomer of Type-A and Type-B monomers respectively, which satisfy

$$\mu_A - \mu_B = \frac{\delta}{\delta u_A} F(u_A),$$

where $\delta F(u_A)/\delta u_A$ is the variational derivative of $F(u_A)$. See Reichl [25], Novich-Cohen and Segel [22] and Ma and Wang [19].

By conservation of mass, we obtain

(2.4)
$$\frac{\partial u_A}{\partial t} = -\nabla J = -\nabla (-m\nabla \frac{\delta F(u_A)}{\delta u_A}).$$

We assume for simplicity that m is a positive constant. Then (2.4) is reduced to

(2.5)
$$\frac{\partial u_A}{\partial t} = m\Delta \frac{\delta F(u_A)}{\delta u_A}.$$

Now let $u = u_A - a$. Using (2.1) and approximating the f term in (2.3) by its Taylor expansion about u = 0 up to the fourth order, we obtain the following equation for u from (2.5):

(2.6)
$$\frac{\partial u}{\partial t} = m[-\mu\Delta^2 u + \Delta(b_1u + b_2u^2 + b_3u^3) - \sigma_d u],$$
$$\int_{\Omega} u(x,t) \, \mathrm{d}x = 0,$$

where b_1 , b_2 , and b_3 are as follows:

(2.7)
$$b_{1} = \frac{kT}{N} \Big[\frac{a^{2} + (1-a)^{2}}{a^{2}(1-a)^{2}} - 2\chi N \Big],$$
$$b_{2} = \frac{kT}{2N} \frac{a^{3} - (1-a)^{3}}{a^{3}(1-a)^{3}},$$
$$b_{3} = \frac{kT}{3N} \frac{a^{4} + (1-a)^{4}}{a^{4}(1-a)^{4}}.$$

The second equation in (2.6) is due to the fact that the copolymer melt system has no material exchange with the external environment. The equation (2.6) is supplemented with Neumann and no-flux boundary conditions:

(2.8)
$$\frac{\partial u}{\partial n} = \frac{\partial \Delta u}{\partial n} = 0 \text{ on } \partial\Omega,$$

and for simplicity, we consider the spatial domain to be a bounded rectangular domain, i.e. $\Omega=\prod_{i=1}^3(0,L_i^d).$

We start with the non-dimensional form of (2.6). Let

$$\begin{split} x &= dx', \qquad t = \frac{d^4}{m\mu}t', \quad u = u', \qquad \lambda = -\frac{d^2b_1}{\mu}, \\ \gamma_2 &= \frac{d^2b_2}{\mu}, \quad \gamma_3 = \frac{d^2b_3}{\mu}, \quad \sigma_d = \frac{\mu}{d^4}\sigma, \end{split}$$

where d is a typical length scale related to the domain Ω . By (2.2) and (2.7), we have:

(2.9)
$$\lambda = \frac{12d^2a(1-a)}{l^2} \Big[2\chi - \frac{a^2 + (1-a)^2}{Na^2(1-a)^2} \Big],$$

(2.10)
$$\gamma_2 = \frac{6d^2[a^3 - (1-a)^3]}{l^2 N a^2 (1-a)^2},$$

(2.11)
$$\gamma_3 = \frac{4d^2[a^4 + (1-a)^4]}{l^2 N a^3 (1-a)^3},$$

(2.12)
$$\sigma = \frac{108d^4}{l^4 N^2 a(1-a)}.$$

With the above non-dimensional variables and parameters, the equation (2.6) together with the Neumann and no-flux boundary conditions and initial condition can be rewritten as follows (omitting the primes):

(2.13)

$$\frac{\partial u}{\partial t} = -\Delta^2 u - \lambda \Delta u + \Delta (\gamma_2 u^2 + \gamma_3 u^3) - \sigma u,$$

$$\int_{\Omega} u(x,t) \, \mathrm{d}x = 0,$$

$$\frac{\partial u}{\partial n} = \frac{\partial \Delta u}{\partial n} = 0 \quad \text{on } \partial\Omega,$$

$$u(0) = \psi,$$

where $\Omega = \prod_{i=1}^{3} (0, L_i)$, and $L_i = L_i^d/d$, $1 \le i \le 3$. For the mathematical set-up, let

$$H = \left\{ u \in L^{2}(\Omega) \mid \int_{\Omega} u \, \mathrm{d}x = 0 \right\},$$

$$H_{1} = \left\{ u \in H^{4}(\Omega) \cap H \mid \frac{\partial u}{\partial n} = \frac{\partial \Delta u}{\partial n} = 0 \text{ on } \partial\Omega \right\}.$$

We define the operators $L_{\lambda} = -A + B_{\lambda}$ and $G: H_1 \rightarrow H$ by

.

(2.14)
$$Au = \Delta^2 u,$$
$$B_{\lambda}u = -\lambda\Delta u - \sigma u,$$
$$G(u) = \gamma_2 \Delta u^2 + \gamma_3 \Delta u^3.$$

Thus, equation (2.13) is equivalent to the following operator equation:

(2.15)
$$\frac{\mathrm{d}u}{\mathrm{d}t} = L_{\lambda}u + G(u),$$
$$u(0) = \psi.$$

It is well known that the Cahn-Hilliard equation can be viewed as a gradient flow with respect to H^{-1} . This is also true for our equation (2.13). Thus the existence and uniqueness of solution to (2.13) and existence of global attractors can be proven in a standard fashion.

3. PRINCIPLE OF EXCHANGE OF STABILITY

In this section, we consider the eigenvalue problem of the linear part of equation (2.15). Let ρ_K , e_K be the eigenvalues and eigenfunctions of the following eigenvalue problem:

(3.1)
$$\begin{aligned} & -\Delta e_K = \rho_K e_K, \\ & \frac{\partial e_K}{\partial n} = 0 \quad \text{on } \partial\Omega, \\ & \int_{\Omega} e_K \mathrm{d}x = 0. \end{aligned}$$

Because of the Neumann boundary condition, ρ_K and e_K must have the following form:

(3.2)

$$\rho_K = |K|^2,$$

$$e_K = \cos(\frac{k_1 \pi x_1}{L_1}) \cos(\frac{k_2 \pi x_2}{L_2}) \cos(\frac{k_3 \pi x_3}{L_3}),$$

where K is chosen from the following permissible set \mathcal{P} :

(3.3)
$$\mathcal{P} = \left\{ \left(\frac{k_1 \pi}{L_1}, \frac{k_2 \pi}{L_2}, \frac{k_3 \pi}{L_3} \right) \mid k_i \in \overline{\mathbb{Z}^-}, 1 \le i \le 3, \sum_{i=1}^3 k_i^2 \ne 0 \right\},\$$

and

(3.4)
$$|K|^2 = \pi^2 \sum_{i=1}^3 k_i^2 / L_i^2.$$

It is clear that the linear operator $L_{\lambda} = -A + B_{\lambda}$ defined by (2.14) with (2.8) has the same eigenfunctions $\{e_K \mid K \in \mathcal{P}\}$ as in (3.2). The eigenvalue of L_{λ} corresponding to each e_K is given by

(3.5)
$$\beta_K(\lambda) = -|K|^4 + \lambda|K|^2 - \sigma = |K|^2(\lambda - \frac{|K|^4 + \sigma}{|K|^2}).$$

The linear stability and instability are precisely determined by the criticalcrossing of the first eigenvalue, which is often called principle of exchange of stabilities (PES). For this purpose, we define a number λ_c by the following:

(3.6)
$$\lambda_c = \min_{K \in \mathcal{P}} \frac{|K|^4 + \sigma}{|K|^2}.$$

Now, let

(3.7) $\mathcal{S} = \{ K \in \mathcal{P} \, | \, K \text{ achieves the minimum in (3.6)} \},$

then the following PES condition holds true:

(3.8)
$$\beta_{K}(\lambda) \begin{cases} < 0 & \text{if } \lambda < \lambda_{c}, \\ = 0 & \text{if } \lambda = \lambda_{c}, \\ > 0 & \text{if } \lambda > \lambda_{c} \end{cases} \quad \text{for } K \in \mathcal{S}, \\ 3.9) \qquad \beta_{K}(\lambda_{c}) < 0 \qquad \text{for all } K \in \mathcal{P} \backslash \mathcal{S}. \end{cases}$$

The above PES condition shows that λ_c is exactly the critical value of λ , such that the disordered state u = 0 is linearly stable when $\lambda < \lambda_c$, and becomes linearly unstable when λ crosses λ_c from below.

Note that λ_c is achieved at some $K_c \in S$ such that $|K_c|^2 \approx \sqrt{\sigma}$. By (2.12), this can be written in the dimensional form as:

(3.10)
$$|K_c| = \left(\sum_{j=1}^3 \frac{(k_j^c \pi)^2}{(L_j^d)^2}\right)^{1/2} \approx \frac{\sqrt[4]{108}}{l\sqrt{N}\sqrt[4]{a(1-a)}}$$

where $L_j^d (1 \leq j \leq 3)$ is the dimensional size of the domain. Since the Kuhn statistical length l is of molecular length scale, from (3.10) we can see that structure of high spatial frequency appears naturally when the disordered state becomes unstable, and the critical wave vector $(\frac{k_1^c \pi}{L_1}, \frac{k_2^c \pi}{L_2}, \frac{k_3^c \pi}{L_3})$ depends sensitively on system parameters.

4. DYNAMIC PHASE TRANSITION AND PATTERN FORMATION

By the dynamic transition theory [17, 18], the we know that as λ crosses λ_c from below, the system always undergoes a dynamic transition to one of the three types, and the type of transition is dictated by the nonlinear interactions. In this section, we address the nonlinear interaction, the type and structure of the phase transitions, and the associated pattern formations.

4.1. Transitions to LAM Patterns. In this section, we consider the case where the first eigenvalue is simple and the corresponding K_1 which satisfies (3.6) is of the form $K_1 = (k_1 \pi / L_1, 0, 0), k_1 \neq 0$. The type and structure of phase transitions of the system is dictated by the sign of the following parameter:

(4.1)
$$B = \gamma_3 - \frac{8|K_1|^2}{36|K_1|^4 - 9\sigma}\gamma_2^2.$$

As mentioned before,

(4.2)
$$|K_1|^2 \simeq \sqrt{\sigma}, \qquad \lambda_c \simeq 2\sqrt{\sigma}.$$

Hence the parameter B takes the following form:

(4.3)
$$B \simeq \gamma_3 - \frac{8}{27} \frac{\gamma_2^2}{\sqrt{\sigma}}$$

Theorem 4.1. When $K_1 = (k_1 \pi / L_1, 0, 0), k_1 \neq 0$, is the only wave vector which satisfies (3.6), the following assertions hold true:

- (1) If B < 0, then the phase transition of (2.13) at λ_c is Type-II, where $\lambda_c = (|K_1|^4 + \sigma)/|K_1|^2$ and $|K_1|^2 = k_1^2 \pi^2/L_1^2$. In particular, the problem bifurcates on the side $\lambda < \lambda_c$ to two non-degenerate saddle points, and there are two saddle-node bifurcations at some $\lambda_* < \lambda_c$ as shown in Figure 1(a).
- (2) If B > 0, then the transition is Type-I, and the problem bifurcates on $\lambda > \lambda_c$ to two attractors u_1 and u_2 as shown in Figure 1(b), which are given by (see Figure 2 for a structure of $u_{1,2}$):

(4.4)
$$u_{1,2} = \pm \sqrt{\frac{4\beta_{K_1}}{3\sqrt{\sigma}B}}\cos(\frac{k_1\pi x_1}{L_1}) + o(|\beta_{K_1}|^{1/2}),$$

where β_{K_1} is given in (3.5).

9

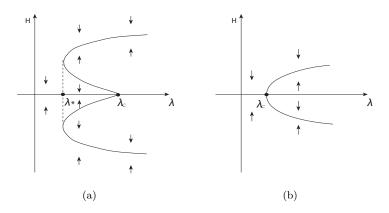


Figure 1: (a) Type-II transition given by Theorem 4.1: The disordered state u = 0is globally stable when $\lambda < \lambda_*$, is metastable when $\lambda_* < \lambda < \lambda_c$, and becomes unstable when $\lambda > \lambda_c$. There are two saddle-node bifurcations at λ_* . (b) Type-I transition as given by Theorem 4.1.




Figure 2: LAM pattern: a schematic structure of $u_{1,2}$ given in (4.4).

Two remarks are now in order.

FIRST, as we know, a Type-II transition correspond to the first-order transition in the sense of Ehrenfest. In this case, λ_* and λ_c in Figure 1(a) represent respectively the so called binodal and spinodal points. From (3.6), we know that λ_c is approximately $2\sqrt{\sigma}$, then by (2.9) and (2.12), we have the following formula for the spinodal which involves only χN and a as independent parameters:

$$\chi N \approx \frac{\sqrt{3}}{2(a(1-a))^{3/2}} + \frac{a^2 + (1-a)^2}{2a^2(1-a)^2}.$$

To our knowledge, there is no such simple formula for the binodal point. Nevertheless, some efforts have been devoted to figuring out λ_* numerically e.g. in [5].

In addition, when the control parameter λ is between λ_* and λ_c , the disordered state u = 0 is metastable. Perturbation may lead the system to other metastable states which may be far away from the original disordered one.

SECOND, Type-I transition corresponds to the second-order or higher-order transition in physics. In this case the transition states are determined by the perturbation of the first eigenvectors. In Theorem 4.1, the transition states are $u_{1,2}$, which are stable states, and represent a lamellar pattern as shown in Figure 2.

4.2. Transitions to HPC Patterns. Now, we consider the case when the domain size satisfies the following condition:

(4.5)
$$L_1 = 2\pi L, \ L_2 = \frac{2}{\sqrt{3}}\pi L, \ \text{and} \ L_3 = \theta \pi L.$$

Here L and θ are some positive constants, which are chosen in a way such that $K_1^c := (\frac{n}{L}, 0, 0)$ and $K_2^c := (\frac{n}{2L}, \frac{\sqrt{3n}}{2L}, 0)$ are the only wave vectors satisfying (3.6), where n is a positive integer.

Theorem 4.2. Assume that the size of the domain satisfies (4.5) and $K_1^c = (\frac{n}{L}, 0, 0)$ and $K_2^c = (\frac{n}{2L}, \frac{\sqrt{3n}}{2L}, 0)$ are the only two wave vectors which satisfy (3.6). Let B be the parameter defined in (4.1) with $|K_1| = |K_1^c| = |K_2^c|$. The following assertions hold true:

(1) If

 $\gamma_2 = 0,$

then the phase transition of (2.13) at λ_c is Type-I, where λ_c is given by (3.6). The problem bifurcates on the side $\lambda > \lambda_c$ to an attractor Σ_{λ} , which is homeomorphic to the one-dimensional unit sphere S^1 . Σ_{λ} contains eight non-degenerate steady states, with four saddle points w_1 , w_2 , w_3 and w_4 and four minimal attractors u_1, u_2, u_3 and u_4 as shown in Figure 3(a). Moreover, we have the following approximation formulas for the steady states:

(4.6)
$$u_{1,3} = \pm \sqrt{-\frac{\beta_1(\lambda)}{b}} \cos(\frac{n}{d}x_1) + o(|\beta_1|^{1/2}),$$
$$u_{2,4} = \pm \sqrt{-\frac{\beta_1(\lambda)}{d}} \cos(\frac{n}{2d}x_1) \cos(\frac{\sqrt{3}n}{2d}x_2) + o(|\beta_1|^{1/2}),$$
$$w_{1,3,4} = \pm \sqrt{-\frac{\beta_1(\lambda)}{d}} \cos(\frac{n}{2d}x_1) \cos(\frac{\sqrt{3}n}{2d}x_2) + o(|\beta_1|^{1/2}),$$

$$\begin{aligned} & \pm 2\sqrt{-\frac{\beta_1(\lambda)}{b+4c}} \cos(\frac{n}{2d}x_1) \\ & \pm 2\sqrt{-\frac{\beta_1(\lambda)}{b+4c}} \cos(\frac{n}{2d}x_1) \cos(\frac{\sqrt{3}n}{2d}x_2) + o(|\beta_1|^{1/2}), \end{aligned}$$

where b and d are given in (5.16) and $\beta_1(\lambda) = \beta_{K_1^c}$ is as in (3.5). (2) If

 $\gamma_2 \neq 0 \text{ and } B < 0.$

then the problem bifurcates on both sides of λ_c and the transition is Type-II. Moreover, there are four steady states bifurcated out on the side $\lambda < \lambda_c$, including three saddle points and one unstable node. On the side $\lambda > \lambda_c$, the problem bifurcates to two steady states, which are saddles.

(3) If

$\gamma_2 \neq 0$ and B > 0,

then the transition is Type-III. Again, there are bifurcations on both sides of $\lambda_c = 2\sqrt{\sigma}$. On the side $\lambda < \lambda_c$, there are two saddles bifurcating out from the origin. On the side $\lambda > \lambda_c$, the problem bifurcates to four steady states, including one stable node and three saddles. Moreover, there is a

10

11

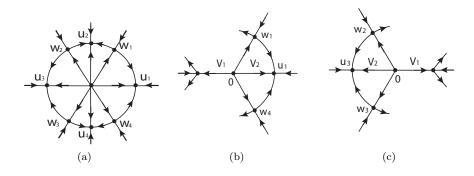


Figure 3: (a) For $\gamma_2 = 0$, the attractor Σ_{λ} after the transition is homeomorphic to S^1 and u_1, u_2, u_3 and u_4 are minimal attractors. (b) For $\gamma_2 > 0$, the sectorial regions V_1 and V_2 are separated by the lines $\overline{0w_1}$ and $\overline{0w_4}$, and u_1 is the minimal attractor in V_2 . (c) For $\gamma_2 < 0$, the sectorial regions V_1 and V_2 are separated by the lines $\overline{0w_2}$ and $\overline{0w_3}$, and u_3 is the minimal attractor in region V_2 .

neighborhood $V \subset H$ of u = 0, which can be decomposed into two disjoint sectorial regions V_1 and V_2 such that $\overline{V} = \overline{V}_1 \cup \overline{V}_2$ and the phase transition is first order in V_1 and is n-th order in V_2 with $n \ge 2$ in the Ehrenfest sense. V_1 and V_2 satisfy the relation given in (5.18). In region V_2 , there is exactly one minimal attractor as is shown in Figure 3(b) for $\gamma_2 > 0$ and in Figure 3(c) for $\gamma_2 < 0$. The minimal attractors u_1 and u_3 can again be approximated as in (4.6).

We note that, among all the steady states given in (4.6), $u_{1,3}$ are related to LAM as shown in Figure 2, $w_{1,2,3,4}$ lead to HPC given in Figure 4, and $u_{2,4}$ correspond to rectangular patterns as in Figure 5. In the case of Type-I transition, as the disordered state loses its stability, the transition happens in two stages. There is first a fast transition from the disordered state to the bifurcated attractor Σ_{λ} , then followed by a slow transition within the bifurcated structure. Depending on the initial perturbations, the patterns finally emerging from the transition may be either lamellae or rectangles.

In Type-III transition case, transition may happen on both sides of the critical point λ_c . On the side $\lambda < \lambda_c$, the disordered state is metastable, and perturbations may lead the system to some other metastable states far away from the disordered state as discussion in last section. On the side $\lambda > \lambda_c$, the disordered state is unstable, and the transition may be either first order or second order depending on the initial perturbations. When the perturbation leads to second order transition, there is first a fast transition to the local attractor composed with two steady states with the HPC structure, one steady state with LAM structure, and two heteroclinic orbits connecting them as shown in Figures 3(b) and 3(c). The pattern eventually goes to LAM.

4.3. Transitions to Squares and Spheres. In this section, we return to the situation when the first eigenvalue is simple, and we study the case when the corresponding K_1 satisfying (3.6) is of the form $K_1 = (k_1\pi/L_1, k_2\pi/L_2, 0), k_i \neq 0, 1 \leq i \leq 2$, or $K_1 = (k_1\pi/L_1, k_2\pi/L_2, k_3\pi/L_3), k_i \neq 0, 1 \leq i \leq 3$. For simplicity,

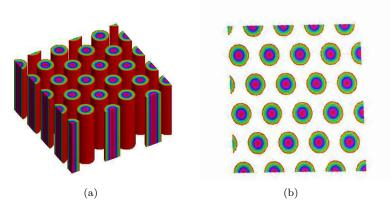


Figure 4: (a) HPC structures determined by $w_{1,2,3,4}$ in (4.6). (b) Top view of the structures given in part (a).

we will give results for the case $k_1/L_1 = k_2/L_2 = k_3/L_3$, but the general situation can be dealt with in the same way. With this assumption, the first critical eigenvectors will have square pattern when $K_1 = (k_1 \pi/L_1, k_2 \pi/L_2, 0)$, and a cubic pattern when $K_1 = (k_1 \pi/L_1, k_2 \pi/L_2, k_3 \pi/L_3)$. We define the following parameters:

$$B_{2} = \gamma_{3} - \frac{16}{9} \left(\frac{|K_{1}|^{2}}{2|K_{1}|^{4} - \sigma} + \frac{1}{2} \frac{|K_{1}|^{2}}{14|K_{1}|^{4} - 2\lambda|K_{1}|^{2} - \sigma} \right) \gamma_{2}^{2},$$

$$(4.7) \quad B_{3} = \gamma_{3} - \frac{32|K_{1}|^{2}}{3} \left(\frac{1}{-2|K_{1}|^{4} + 6\lambda|K_{1}|^{2} - 9\sigma} + \frac{1}{46|K_{1}|^{4} - 6\lambda|K_{1}|^{2} - 9\sigma} + \frac{1}{252|K_{1}|^{4} - 108\lambda|K_{1}|^{2} - 18\sigma} \right) \gamma_{2}^{2}.$$

Using (4.2), we have

(4.8)
$$B_2 \simeq \gamma_3 - \frac{152}{81} \frac{\gamma_2^2}{\sqrt{\sigma}},$$
$$B_3 \simeq \gamma_3 - (11 + \frac{463}{675}) \frac{\gamma_2^2}{\sqrt{\sigma}}.$$

Theorem 4.3. Assume that $K_1 = (k_1\pi/L_1, k_2\pi/L_2, 0), k_1/L_1 = k_2/L_2 \neq 0$, is the only wave vector which satisfies (3.6). Then the following assertions hold true:

(1) If

 $B_2 < 0,$

then the phase transition of (2.13) at λ_c is Type-II, where the critical value λ_c is given by (3.6). In particular, the problem bifurcates from $(u, \lambda) = (0, \lambda_c)$ on the side $\lambda < \lambda_c$ to two non-degenerate saddle points, and there are two saddle-node bifurcations at some $\lambda_* < \lambda_c$.

(2) If




Figure 5: Rectangular patterns: a schematic structure of $u_{1,2}$ given in (4.9).




Figure 6: Sphere patterns in face-centered-cubic lattices: a schematic structure of $u_{1,2}$ given in (4.10).

the transition is Type-I, and the problem bifurcates on $\lambda > \lambda_c$ to two attractors u_1 and u_2 , which can be expressed as (see Figure 5 for the structure of $u_{1,2}$)

(4.9)
$$u_{1,2} = \pm \sqrt{\frac{16\beta_{K_1}}{9\sqrt{\sigma}B_2}} \cos(\frac{k_1\pi x_1}{L_1})\cos(\frac{k_2\pi x_2}{L_2}) + o(|\beta_{K_1}|^{1/2}),$$

where β_{K_1} is as in (3.5).

Theorem 4.4. Assume that the only wave vector which satisfies (3.6) is $K_1 = (k_1\pi/L_1, k_2\pi/L_2, k_3\pi/L_3), k_1/L_1 = k_2/L_2 = k_3/L_3 \neq 0$. Then the following assertions hold true:

(1) If

 $B_3 < 0,$

then the phase transition of (2.13) at λ_c is Type-II, where the critical value λ_c is given by (3.6). In particular, the problem bifurcates on the side $\lambda < \lambda_c$ to two non-degenerate saddle points, and there are two saddle-node bifurcations.

(2) If

$$B_3 > 0,$$

the transition is Type-I, and the problem bifurcates on $\lambda > \lambda_c$ to two attractors u_1 and u_2 , which can be expressed as (see Figure 6 for the structure of $u_{1,2}$)

(4.10)
$$u_{1,2} = \pm \sqrt{\frac{64\beta_{K_1}}{27\sqrt{\sigma}B_3}} \cos(\frac{k_1\pi x_1}{L_1})\cos(\frac{k_2\pi x_2}{L_2})\cos(\frac{k_3\pi x_3}{L_3}) + o(|\beta_{K_1}|^{1/2}),$$

where β_{K_1} is as in (3.5).

5. Proofs of Main Theorems

Proof of Theorem 4.1. The proof relies on the following center manifold reduction, which reduce equation (2.13) to a one-dimensional ODE.

Let $u = v + \Phi(y, \lambda)$, where $v = ye_{K_1}$, and Φ is the center manifold function which we will calculate later. Thanks to the classical center manifold theorem [12, 28, 18], we have $\langle v, \Phi \rangle_H = 0$ and $\Phi(y, \lambda) = o(|y|)$. Now multiplying both sides of (2.13) by e_{K_1} and integrating over Ω , we obtain the reduced equation to the center manifold:

(5.1)
$$\frac{\mathrm{d}y}{\mathrm{d}t} = \beta_{K_1}(\lambda)y - \frac{2k_1^2\pi^2}{L_1^2|\Omega|}g(y) + o(|y|^3),$$

where $|\Omega|$ is the volume of Ω , and

(5.2)
$$g(y) = G_2(y) + G_3(y) + G_{23}(y),$$

(5.3)
$$G_2(y) = \gamma_2 \int_{\Omega} v^2 e_{K_1} \, \mathrm{d}x,$$

(5.4)
$$G_3(y) = \gamma_3 \int_{\Omega} v^3 e_{K_1} \,\mathrm{d}x,$$

(5.5)
$$G_{23}(y) = 2\gamma_2 \int_{\Omega} v \Phi(y, \lambda) e_{K_1} \,\mathrm{d}x.$$

By direct computation, we know

(5.6)
$$G_2 = \int_{\Omega} (y \cos(k_1 \pi x_1)/L_1)^2 \cos(k_1 \pi x_1/L_1) \, \mathrm{d}x = 0,$$

(5.7)
$$G_3 = \int_{\Omega} (y \cos(k_1 \pi x_1/L_1))^3 \cos(k_1 \pi x_1/L_1) \, \mathrm{d}x = \frac{3\gamma_3}{8} |\Omega| y^3.$$

To evaluate G_{23} , we need to compute the center manifold function $\Phi(y, \lambda)$. We will use the following second order approximation formula of $\Phi(y, \lambda)$ (see e.g. [17] for details):

(5.8)
$$-\mathcal{L}_{\lambda}\Phi(y,\lambda) = P_2G_2(y,\lambda) + O(|\beta(\lambda)||y|^2) + o(|y|^2)$$

Here $P_2: H \to H_2^{\lambda}$ is the canonical projection with H_2^{λ} being the subspace of H spanned by all stable eigenfunctions of L_{λ} , \mathcal{L}_{λ} is the restriction of L_{λ} to H_{2}^{λ} , and $\beta(\lambda)$ is the first eigenvalue of L_{λ} .

The above formula (5.8) implies that

$$\Phi(y,\lambda) = \sum_{K \in \mathcal{P}, K \neq K_1} \Phi_K(y,\lambda) e_K + o(|y|^2), \text{ where}$$
$$\Phi_K(y,\lambda) = \frac{\gamma_2}{(2\beta_{K_1}(\lambda) - \beta_K) \langle e_K, e_K \rangle_H} \int_{\Omega} \Delta v^2 e_K \, \mathrm{d}x$$
$$= -\frac{\gamma_2 \rho_K}{(2\beta_{K_1}(\lambda) - \beta_K) \langle e_K, e_K \rangle_H} \int_{\Omega} v^2 e_K \, \mathrm{d}x.$$

Note that

$$\int_{\Omega} e_{K_1}^2 e_K \, \mathrm{d}x = \int_{\Omega} \frac{1 + \cos(2k_1 \pi x_1/L_1)}{2} e_K \, \mathrm{d}x = 0 \text{ unless } K = (2k_1 \pi/L_1, 0, 0).$$

For $K = (2k_1 \pi/L_1, 0, 0)$, we have:

(5.9)
$$\Phi_K(y,\lambda) = -2\xi\gamma_2 y^2,$$

where $\xi = \frac{k_1^2 \pi^2 / L_1^2}{14k_1^4 \pi^4 / L_1^4 - 2\lambda k_1^2 \pi^2 / L_1^2 - \sigma}$. Thus we obtain the center manifold function as follows:

(5.10)
$$\Phi(y,\lambda) = -2\xi\gamma_2 y^2 \cos(\frac{2k_1\pi x_1}{L_1}) + o(|y|^2)$$

Plugging (5.10) into (5.5), we find

(5.11)
$$G_{23} = -\xi |\Omega| \gamma_2^2 y^3 + o(|y|^3).$$

Finally, plugging (5.2), (5.6), (5.7) and (5.11) into (5.1), we can derive the following reduced equation of (2.13):

(5.12)
$$\frac{\mathrm{d}y}{\mathrm{d}t} = \beta_{K_1}(\lambda)y - \frac{2k_1^2\pi^2}{L_1^2} \left(\frac{3}{8}\gamma_3 - \frac{k_1^2\pi^2/L_1^2}{\frac{14k_1^4\pi^4}{L_1^4} - \frac{2\lambda k_1^2\pi^2}{L_1^2} - \sigma}\gamma_2^2\right)y^3 + o(|y|^3).$$

It is known from [17, 18] that the transition type of (2.13) at the critical point λ_c is completely determined by (5.12). Thus all the assertions of the theorem follow from (5.12) except the claim for the saddle-node bifurcation in Assertion (1), which we prove as follows.

When $\gamma_3 < \frac{8|K_1|^2}{36|K_1|^4 - 9\sigma}\gamma_2^2$, we know from (5.12) that there are two branches of saddle points bifurcating from $(u, \lambda) = (0, \lambda_c)$. The result will follow if we can show that there exists $\tilde{\lambda} < \lambda_c$ such that the following two conditions hold:

- (i) u = 0 is globally stable for any $\lambda < \tilde{\lambda}$.
- (ii) The two branches of saddle points are uniformly bounded when $\tilde{\lambda} < \lambda < \lambda_c$.

To verify (i), we do an energy estimate. For any $\lambda < \tilde{\lambda} = -\gamma_2^2/2\gamma_3$, and $u \neq 0$ in H, multiplying the right hand side of (2.13) by u, and integrating over Ω , we get:

$$\begin{split} &\int_{\Omega} -|\Delta u|^2 + \lambda |\nabla u|^2 - 2\gamma_2 u |\nabla u|^2 - 3\gamma_3 u^2 |\nabla u|^2 - \sigma u^2 \, \mathrm{d}x \\ &\leq \int_{\Omega} |\nabla u|^2 (\lambda + 2|\gamma_2 u| - 3\gamma_3 u^2) - \sigma u^2 \, \mathrm{d}x \\ &\leq \int_{\Omega} |\nabla u|^2 (\lambda - \gamma_3 u^2 - 2\gamma_3 (|u| - \frac{|\gamma_2|}{2\gamma_3})^2 + \frac{\gamma_2^2}{2\gamma_3}) - \sigma u^2 \, \mathrm{d}x \\ &\leq \int_{\Omega} |\nabla u|^2 (\lambda + \frac{\gamma_2^2}{2\gamma_3}) - \sigma u^2 \, \mathrm{d}x \\ &\leq 0. \end{split}$$

Therefore, when $\lambda < \tilde{\lambda}$, (2.13) has no non-trivial singular points in H. It is known that for any $\lambda \in \mathbb{R}^1$, (2.13) possesses a global attractor. Thus condition (i) follows. Condition (ii) is a direct consequence of the existence of global attractors for any $\lambda \in \mathbb{R}^1$. The claim for saddle-node bifurcations is thus proven, and the proof is complete.

Proof of Theorem 4.2. The eigenvectors of L_{λ} corresponding to K_1^c and K_2^c are

(5.13)
$$e_{1} = \cos(\frac{n}{d}x_{1}),$$
$$e_{2} = \cos(\frac{n}{2d}x_{1})\cos(\frac{\sqrt{3}n}{2d}x_{2}).$$

Let $u = v + \Phi(v, \lambda)$, where $v = y_1 e_1 + y_2 e_2$ and Φ is the center manifold function. Again, Φ can be approximated to the second order via the formula given in (5.8). In this case, we have

(5.14)

$$\Phi(y,\lambda) = -\frac{2\gamma_2 |K_1^c|^2 y_1^2}{14|K_1^c|^4 - 2\lambda|K_1^c|^2 - \sigma} \cos(\frac{2n}{d}x_1) \\
-\frac{3\gamma_2 |K_1^c|^2 y_1 y_2}{7|K_1^c|^4 - \lambda|K_1^c|^2 - \sigma} \cos(\frac{3n}{2d}x_1) \cos(\frac{\sqrt{3}n}{2d}x_2) \\
-\frac{\gamma_2 |K_1^c|^2 y_2^2}{14|K_1^c|^4 - 2\lambda|K_1^c|^2 - \sigma} \cos(\frac{n}{d}x_1) \cos(\frac{\sqrt{3}n}{d}x_2) \\
-\frac{3\gamma_2 |K_1^c|^2 y_2^2}{28|K_1^c|^4 - 4\lambda|K_1^c|^2 - 4\sigma} \cos(\frac{\sqrt{3}n}{d}x_2) + o(|y|^2),$$

where $|K_1^c| = |K_2^c| = n/L$.

The reduced equation to the center manifold is now given by

(5.15)
$$\frac{\frac{\mathrm{d}y_1}{\mathrm{d}t} = \beta_1(\lambda)y_1 - \frac{|K_1^c|^2\gamma_2}{4}y_2^2 + by_1^3 + cy_1y_2^2 + o(|y|^3),}{\frac{\mathrm{d}y_2}{\mathrm{d}t} = \beta_1(\lambda)y_2 - |K_1^c|^2\gamma_2y_1y_2 + dy_2^3 + ey_1^2y_2 + o(|y|^3),}$$

where $\beta_1(\lambda) = \beta_{K_1^c}(\lambda) = \beta_{K_2^c}(\lambda)$ and

$$\begin{split} b &= \frac{2|K_1^c|^4\gamma_2^2}{14|K_1^c|^4 - 2\lambda|K_1^c|^2 - \sigma} - \frac{3|K_1^c|^2}{4}\gamma_3, \\ c &= \frac{3|K_1^c|^4\gamma_2^2}{14|K_1^c|^4 - 2\lambda|K_1^c|^2 - 2\sigma} - \frac{3|K_1^c|^2}{4}\gamma_3, \\ d &= \frac{|K_1^c|^4\gamma_2^2}{28|K_1^c|^4 - 4\lambda|K_1^c|^2 - 2\sigma} + \frac{3|K_1^c|^4\gamma_2^2}{28|K_1^c|^4 - 4\lambda|K_1^c|^2 - 4\sigma} - \frac{9|K_1^c|^2}{16}\gamma_3, \\ e &= \frac{3|K_1^c|^4\gamma_2^2}{7|K_1^c|^4 - \lambda|K_1^c|^2 - \sigma} - \frac{3|K_1^c|^2}{2}\gamma_3. \end{split}$$

As before, we have $|K_1^c|^2 \simeq \sqrt{\sigma}$. Then when λ is close to λ_c , the above coefficients can be written as

$$b \simeq \frac{2}{9}\gamma_2^2 - \frac{3\sqrt{\sigma}}{4}\gamma_3 + o(|\lambda - \lambda_c|),$$

$$c \simeq \frac{3}{8}\gamma_2^2 - \frac{3\sqrt{\sigma}}{4}\gamma_3 + o(|\lambda - \lambda_c|),$$

$$d \simeq \frac{35}{144}\gamma_2^2 - \frac{9\sqrt{\sigma}}{16}\gamma_3 + o(|\lambda - \lambda_c|),$$

$$e \simeq \frac{3}{4}\gamma_2^2 - \frac{3\sqrt{\sigma}}{2}\gamma_3 + o(|\lambda - \lambda_c|).$$

It is known that the transition of (5.15) near $\lambda = \lambda_c$ can be understood by studying the behavior of the equation when λ is at the critical point $\lambda_c = (|K_1^c|^4 + \sigma)/|K_1^c|^2$. At $\lambda = \lambda_c$, $\beta_1(\lambda) = 0$, and (5.15) reads (up to 3rd order terms):

(5.17)
$$\begin{aligned} \frac{\mathrm{d}y_1}{\mathrm{d}t} &= -\frac{|K_1^c|^2 \gamma_2}{4} y_2^2 + by_1^3 + cy_1 y_2^2, \\ \frac{\mathrm{d}y_2}{\mathrm{d}t} &= -|K_1^c|^2 \gamma_2 y_1 y_2 + dy_2^3 + ey_1^2 y_2. \end{aligned}$$

16

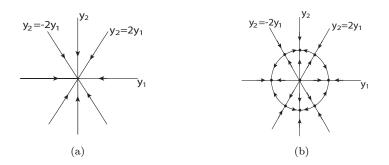


Figure 7: The topological structure of flows of (5.15), (a) for $\gamma_2 = 0$ and $\beta_1(\lambda) = 0$, and (b) for $\gamma_2 = 0$ and $\beta_1(\lambda) > 0$.

Note that by (5.16) we have b + 4c = 4d + e, from which we see that on the straight lines $y_2 = \pm 2y_1$, the equation (5.17) satisfies that

$$\frac{\mathrm{d}y_2}{\mathrm{d}y_1} = \pm 2$$
, for all y_1 such that $-|K_1^c|^2 \gamma_2 y_1^2 + (b+4c) y_1^3 \neq 0$.

Hence, the straight lines $y_2 = \pm 2y_1$ are orbits of (5.17). Obviously, $y_2 = 0$ also consists of orbits of (5.17). If $\gamma_2 \neq 0$, all straight line orbits of (5.17) lie on one of these three lines. If $\gamma_2 = 0$, $y_1 = 0$ also consists of orbits of (5.17), and in this case all straight line orbits lie on one of four straight lines $y_2 = \pm 2y_1$, $y_2 = 0$ or $y_1 = 0$.

For the case $\gamma_2 = 0$, the numbers b, c, d, and e are all less than zero by (2.11) and (5.16). It is easy to see that all the straight line orbits of (5.17) tend to the origin as shown in Figure 7(a), which implies that the origin $(y_1, y_2) = (0, 0)$ is locally asymptotically stable. Therefore, the transition of (5.15) is Type-I [18]. Omitting $o(|y|^3)$ terms in (5.15), the bifurcated structure are shown in Figure 7(b). The origin becomes unstable, and there are eight other steady states emerging from the transition, among which four of them are stable and the rest are saddle points. The stability of the steady states can be analyzed by linearizing (5.15) about the corresponding steady state, and the results are shown in Figure 7(b). By the center manifold reduction, the bifurcated structure for the original equation (2.13) is a perturbation of the structure shown in Figure 7(b), and Assertion (1) is thus proved.

When $\gamma_2 \neq 0$, the straight line orbits of (5.17) consist of $y_2 = \pm 2y_1$ and $y_2 = 0$ as shown before. The phase diagram of (5.17) near the origin can now be easily determined and are shown in Figures 8(a) – 8(d).

For $\gamma_2 \neq 0$ and b > 0, a neighborhood of the origin is divided into six regions by the straight line orbits, and four of them are hyperbolic and the rest two regions are parabolic as shown in Figures 8(a) and 8(b). Since orbits starting from any of these regions are eventually repelled away from the origin, the transition is Type-II [17]. The number and type of equilibrium points bifurcated out for each case can be analyzed in the same fashion as in the proof for Assertion (1), thus Assertion (2) is proved.

For $\gamma_2 \neq 0$ and b < 0, a neighborhood of the origin is also divided into six regions by the straight line orbits, and four of them are hyperbolic and the rest two regions

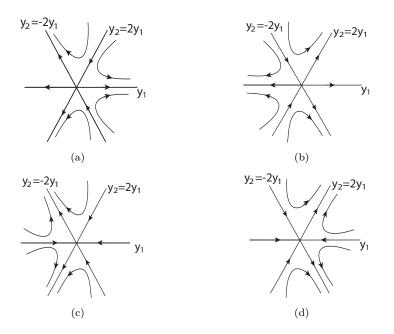


Figure 8: The topological structure of flows of (5.17), (a) for $\gamma_2 > 0$ and b > 0, (b) for $\gamma_2 < 0$ and b > 0, (c) for $\gamma_2 > 0$ and b < 0, and (b) for $\gamma_2 < 0$ and b < 0.

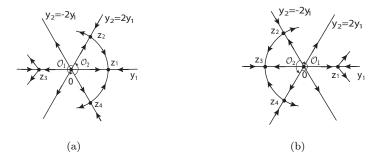


Figure 9: The topological structure of flows of (5.15) for $\lambda > \lambda_c$, b < 0 and (a) for $\gamma_2 > 0$, (b) for $\gamma_2 < 0$. The two sectorial regions \mathcal{O}_1 and \mathcal{O}_2 are separated by the rays $\overline{0z_2}$ and $\overline{0z_4}$.

are parabolic as shown in Figures 8(c) and 8(d). Here, orbits in the parabolic regions tend to the origin, and the transition is Type-III [17]. The flow structure of the reduced equation (5.15) when $\lambda > \lambda_c$ can also be obtained easily and the result after dropping $o(|y|^3)$ terms is shown in Figure 9. From here, we see that there is a neighborhood \mathcal{N} of the origin of the y_1y_2 plane, which can be decomposed into two disjoint regions \mathcal{N}_1 and \mathcal{N}_2 such that $\overline{\mathcal{N}} = \overline{\mathcal{N}}_1 \cup \overline{\mathcal{N}}_2$ and in region \mathcal{N}_2 , there is exactly one stable node bifurcating out on the side $\lambda > \lambda_c$. Actually, \mathcal{N}_1

and \mathcal{N}_2 are slight perturbations of \mathcal{O}_1 and \mathcal{O}_2 respectively as shown in Figure 9. Corresponding to \mathcal{N} , there is a neighborhood V of the origin in space H, which can be decomposed into two disjoint regions V_1 and V_2 such that $\overline{V} = \overline{V_1} \cup \overline{V_2}$. Here V_1 and V_2 are chosen such that

(5.18)
$$(1-P_2)V_i = \mathcal{N}_i, \ 1 \le i \le 2,$$

where P_2 is the canonical projection as in (5.8). Thus, assertion (3) is proved and the proof is complete.

The proofs of Theorem 4.3 and Theorem 4.4 are similar to that of Theorem 4.1, and the details are omitted here. But for the convenience of the readers, we present the center manifold functions and the reduced equations to the center manifold.

Proof of Theorem 4.3. By similar calculation, we have the following center manifold function:

$$\Phi(y,\lambda) = -\xi_1 \gamma_2 y^2 \cos(\frac{2k_1 \pi x_1}{L_1}) - \xi_2 \gamma_2 y^2 \cos(\frac{2k_2 \pi x_2}{L_2}) -\xi_3 \gamma_2 y^2 \cos(\frac{2k_1 \pi x_1}{L_1}) \cos(\frac{2k_2 \pi x_2}{L_2}) + o(|y|^2).$$

Here ξ_1 , ξ_2 and ξ_3 are as follows:

$$\begin{aligned} \xi_1(\lambda) &= \frac{|K_{11}|^2}{14|K_{11}|^4 - 4|K_{11}|^2|K_{12}|^2 - 2|K_{12}|^4 + 2\lambda(|K_{12}|^2 - |K_{11}|^2) - \sigma},\\ \xi_2(\lambda) &= \frac{|K_{12}|^2}{14|K_{12}|^4 - 4|K_{11}|^2|K_{12}|^2 - 2|K_{11}|^4 + 2\lambda(|K_{11}|^2 - |K_{12}|^2) - \sigma},\\ \xi_3(\lambda) &= \frac{|K_1|^2}{14|K_1|^4 - 2\lambda|K_1|^2 - \sigma},\end{aligned}$$

where $|K_{11}|^2 = \frac{k_1^2 \pi^2}{L_1^2}$, $|K_{12}|^2 = \frac{k_2^2 \pi^2}{L_2^2}$, $|K_1|^2 = \frac{k_1^2 \pi^2}{L_1^2} + \frac{k_2^2 \pi^2}{L_2^2}$. The reduced equations of (2.13) to the center manifold in this case is:

$$\frac{\mathrm{d}y}{\mathrm{d}t} = \beta_{K_1}(\lambda)y - |K_1|^2 \left(\frac{9}{16}\gamma_3 - \left(\xi_1(\lambda) + \xi_2(\lambda) + \frac{1}{2}\xi_3(\lambda)\right)\gamma_2^2\right)y^3 + o(|y|^3).$$

Proof of Theorem 4.4. The center manifold function for this case is:

$$\begin{split} \Phi(y,\lambda) &= -\eta_1 \gamma_2 y^2 \cos(\frac{2k_1 \pi x_1}{L_1}) - \eta_2 \gamma_2 y^2 \cos(\frac{2k_2 \pi x_2}{L_2}) \\ &- \eta_3 \gamma_2 y^2 \cos(\frac{2k_3 \pi x_3}{L_3}) - \eta_4 \gamma_2 y^2 \cos(\frac{2k_1 \pi x_1}{L_1}) \cos(\frac{2k_2 \pi x_2}{L_2}) \\ &- \eta_5 \gamma_2 y^2 \cos(\frac{2k_1 \pi x_1}{L_1}) \cos(\frac{2k_3 \pi x_3}{L_3}) - \eta_6 \gamma_2 y^2 \cos(\frac{2k_2 \pi x_2}{L_2}) \cos(\frac{2k_3 \pi x_3}{L_3}) \\ &- \eta_7 \gamma_2 y^2 \cos(\frac{2k_1 \pi x_1}{L_1}) \cos(\frac{2k_2 \pi x_2}{L_2}) \cos(\frac{2k_3 \pi x_3}{L_3}) + o(|y|^2), \end{split}$$

and the reduced equations of (2.13) to the center manifold is given by:

$$\frac{\mathrm{d}y}{\mathrm{d}t} = \beta_{K_1}(\lambda)y - |K_1|^2 (\frac{27}{64}\gamma_3 - \eta\gamma_2^2)y^3 + o(|y|^3),$$

Here η and η_i $(1 \le i \le 7)$ are given by

$$\begin{split} \eta_1(\lambda) &= \frac{k_1^2 \pi^2 / L_1^2}{2 \left[-2 |K_1|^4 + \frac{16k_1^4 \pi^4}{L_1^4} + \lambda(2|K_1|^2 - \frac{4k_1^2 \pi^2}{L_1^2}) - \sigma\right]},\\ \eta_2(\lambda) &= \frac{k_2^2 \pi^2 / L_2^2}{2 \left[-2 |K_1|^4 + \frac{16k_2^4 \pi^4}{L_2^4} + \lambda(2|K_1|^2 - \frac{4k_2^2 \pi^2}{L_2^2}) - \sigma\right]},\\ \eta_3(\lambda) &= \frac{k_3^2 \pi^2 / L_3^2}{2 \left[-2 |K_1|^4 + \frac{16k_3^4 \pi^4}{L_3^4} + \lambda(2|K_1|^2 - \frac{4k_3^2 \pi^2}{L_3^2}) - \sigma\right]},\\ \eta_4(\lambda) &= \frac{|K_{12}|^2}{2 \left[-2 |K_1|^4 + 16|K_{12}|^4 + 2\lambda(|K_1|^2 - 2|K_{12}|^2) - \sigma\right]},\\ \eta_5(\lambda) &= \frac{|K_{13}|^2}{2 \left[-2 |K_1|^4 + 16|K_{13}|^4 + 2\lambda(|K_1|^2 - 2|K_{13}|^2) - \sigma\right]},\\ \eta_6(\lambda) &= \frac{|K_{23}|^2}{2 \left[-2 |K_1|^4 + 16|K_{23}|^4 + 2\lambda(|K_1|^2 - 2|K_{23}|^2) - \sigma\right]},\\ \eta_7(\lambda) &= \frac{|K_1|^2}{14 |K_1|^4 - 2\lambda|K_1|^2 - \sigma},\\ \eta(\lambda) &= \eta_1 + \eta_2 + \eta_3 + \frac{1}{2}(\eta_4 + \eta_5 + \eta_6) + \frac{1}{4}\eta_7, \end{split}$$

where

$$|K_{12}|^2 = \frac{k_1^2 \pi^2}{L_1^2} + \frac{k_2^2 \pi^2}{L_2^2}, \qquad |K_{13}|^2 = \frac{k_1^2 \pi^2}{L_1^2} + \frac{k_3^2 \pi^2}{L_3^2}, |K_{23}|^2 = \frac{k_2^2 \pi^2}{L_2^2} + \frac{k_3^2 \pi^2}{L_3^2}, \qquad |K_1|^2 = \frac{k_1^2 \pi^2}{L_1^2} + \frac{k_2^2 \pi^2}{L_2^2} + \frac{k_3^2 \pi^2}{L_3^2}.$$

References

- F. S. Bates and G. H. Fredrickson. Block copolymer thermodynamics: theory and experiment. Annu. Rev. Phys. Chem., 41:525–557, 1990.
- [2] F. S. Bates and G. H. Fredrickson. Block copolymers designer soft materials. *Physics Today*, 52:32–38, 1999.
- [3] F. S. Bates and M. W. Matsen. Unifying weak- and strong-segragation block copolymer theories. *Macromolecules*, 29(4):1091–1098, 1996.
- [4] J. W. Cahn. Spinodal decomposition. Tran. Meta. Soc. AIME, 242:166–180, 1968.
- [5] R. Choksi, M. A. Peletier, and J. F. Williams. On the phase diagram for microphase separation of diblock copolymers: An approach via a nonlocal cahn-hilliard functional. SIAM J. Appl. Math., 69(6):1712–1738, 2009.
- [6] R. Choksi and X. Ren. On the derivation of a density functional theory for microphase separation of diblock copolymers. J. Stat. Phys., 113:151–176, 2003.
- [7] P. de Gennes. Scaling concepts in polymer physics. Cornell university press, 1979.
- [8] P. de Gennes. Dynamics of fluctuations and spinodal decomposition in polymer blends. J. Chem. Phys., 72(1):4756–4763, 1980.
- [9] R. C. Desai and R. Kapral. Dynamics of Self-Organized and Self-Assembled Structures. Cambridge University Press, 2009.
- [10] P. J. Flory and W. R. Krigbaum. Thermodynamics of high polymer solutions. Annu. Rev. Phys. Chem., 2:383–402, 1951.

- [11] G. H. Fredrickson, V. Ganesan, and F. Drolet. Field-theoretic computer simulation methods for polymers and complex fluids. *Macromolecules*, 35:16–39, 2002.
- [12] D. Henry. Geometric theory of semilinear parabolic equations, volume 840 of Lecture Notes in Mathematics. Springer-Verlag, Berlin, 1981.
- [13] M. L. Huggins. Solutions of long chain compounds. J. Chem. Phys., 9:440, 1941.
- [14] K. Jiang, C. Wang, Y. Huang, and P. Zhang. Metastable patterns in diblock copolymers. submitted to J. chem. Phys.
- [15] T. Kawakatsu. Statistical physics of polymers. Springer, 2004.
- [16] A. K. Khandpur, S. Föster, F. S. Bates, I. W. Hamley, A. J. Ryan, W. Bras, K. Almdal, and K. Mortensen. Polyisoprene-polystyrene diblock copolymer phase diagram near the orderdisorder transition. *Macromolecules*, 28(26):8796–8806, 1995.
- [17] T. Ma and S. Wang. Phase Transition Dynamics in Nonlinear Sciences. to appear.
- [18] T. Ma and S. Wang. Bifurcation theory and applications, volume 53 of World Scientific Series on Nonlinear Science. Series A: Monographs and Treatises. World Scientific Publishing Co. Pte. Ltd., Hackensack, NJ, 2005.
- [19] T. Ma and S. Wang. Cahn hilliard equations and phase transition dynamics for binary systems. Disc. Cont. Dyn. Sys. B, 11:741–784, 2009.
- [20] M. W. Matsen and M. Schick. Stable and unstable phases of a diblock copolymer melt. Phys. Rev. lett, 72(16):2660–2663, 1994.
- [21] Y. Nishiura and I. Ohnishi. Some mathematical aspects of the micro-phase separation in diblock copolymers. *Physica D*, 84:31–39, 1995.
- [22] A. Novick-Cohen and L. A. Segel. Nonlinear aspects of the cahn-hilliard equation. *Physica D*, 10:277–298, 1984.
- [23] T. Ohta and K. Kawasaki. Equilibrium morphology of block copolymer melts. Macromolecules, 19(10):2621–2632, 1986.
- [24] F. Otto and W. E. Thermodynamically driven incompressible fluid mixtures. J. Chem. Phys., 107:10177–10184, 1997.
- [25] L. E. Reichl. A modern course in statistical physics. Wiley-Interscience, New York, 1998.
- [26] M. Seul and D. Andelman. Domain shapes and patterns: the phenomenology of modulated phases. *Science*, 267:476–483, 1995.
- [27] G. Strobl. The Physics of Polymers Concepts for Understanding Their Structures and Behavior. Springer, 2007.
- [28] R. Temam. Infinite-dimensional dynamical systems in mechanics and physics, volume 68 of Applied Mathematical Sciences, second edition. Springer-Verlag, New York, 1997.

(Liu) Department of Mathematics, Indiana University, Bloomington, IN 47405 E-mail address: liu40@umail.iu.edu

(Sengul) DEPARTMENT OF MATHEMATICS, INDIANA UNIVERSITY, BLOOMINGTON, IN 47405 $E\text{-}mail\ address:\ msengul@indiana.edu$

(Wang) DEPARTMENT OF MATHEMATICS, INDIANA UNIVERSITY, BLOOMINGTON, IN 47405 *E-mail address*: showang@indiana.edu, http://www.indiana.edu/~fluid

(Zhang) DEPARTMENT OF MATHEMATICS, BEIJING UNIVERSITY, BEIJING, P. R. CHINA *E-mail address*: pzhang@pku.edu.cn