Three-Dimensional Dirac Electrons at the Fermi Energy in Cubic Inverse Perovskites: Ca₃PbO and Its Family

Toshikaze KARIYADO^{*} and Masao OGATA

Department of Physics, the University of Tokyo, 7-3-1 Hongo, Bunkyo, Tokyo 113-0033, Japan

The band structure of cubic inverse perovskites, Ca_3PbO and its family, are investigated with the firstprinciples method. A close observation of the band structure reveals that six equivalent Dirac electrons with a very small mass exist on the line connecting the Γ - and X-points, and at the symmetrically equivalent points in the Brillouin zone. The discovered Dirac electrons are three-dimensional and remarkably located exactly at the Fermi energy. A tight-binding model describing the low-energy band structure is also constructed and used to discuss the origin of the Dirac electrons in this material. Materials related to Ca_3PbO are also studied, and some design principles for the Dirac electrons in this series of materials are proposed.

KEYWORDS: Dirac electron, inverse perovskite, the first-principles calculation, tight-binding model

"Emergence" is one of the most important concepts in condensed matter physics. Although this key word often appears in the context of many-body or strong correlation effects, emergent behaviors are also observed in noninteracting systems where the low-energy effective Hamiltonian becomes quite distinct from the original Hamiltonian. The most well-known example is the relativistic Dirac Hamiltonian realized in graphene¹⁾ derived from a nonrelativistic Hamiltonian. Many intriguing properties of graphene can be ascribed to the existence of "Dirac electrons" in its low-energy band structure.²⁾ Actually, Dirac electrons in materials have a long history starting from bismuth, which has threedimensional massive Dirac electrons in its band structure.³⁾ The organic conductor α -(BETT-TTF)₂I₃ is also known to be a material having Dirac electrons near the Fermi energy.^{4,5)} The most up-to-date example is a surface state of a three-dimensional topological insulator,⁶⁾ which is extensively studied in these days.

In connection with topological insulators, inverseperovskite materials have attracted much attention recently. For example, it is claimed that Ca₃NBi enters a topological phase under an appropriate strain engineering scheme.⁷) In this paper, we show that cubic inverse perovskites, Ca₃PbO and its family, have threedimensional Dirac electrons with a very small mass at the Fermi energy. Although Ca₃PbO is on the list of potential topological insulators proposed by Klintenberg.⁸⁾ our close observation of its band structure reveals the existence of bulk (not surface) Dirac electrons on the line connecting the Γ - and X-points, and at the symmetrically equivalent points in the Brillouin zone. Although some first-principles calculations on this material are available in the literature, 9,10 it is the first time that the existence of Dirac electrons is pointed out. We also construct a tight-binding model that describes the low-energy band structure, and clarify the origin of the Dirac electrons in this material by analyzing the model. We also study the family of Ca₃PbO, and some design principles for Dirac electrons in this series of materials are proposed on the

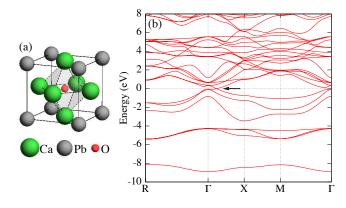


Fig. 1. (Color online) (a) Cubic inverse-perovskite structure of Ca₃PbO. (b) The calculated band structure of Ca₃PbO along the high symmetry lines in the Brillouin zone. The location of one of the Dirac points is marked with an arrow.

basis of the obtained results.

The crystal structure of Ca_3PbO is shown in Fig. 1(a). It belongs to the space group $Pm\bar{3}m^{11}$ and is an inverse perovskite that possesses an O atom surrounded octahedrally by Ca atoms. Figure 1(b) shows the band structure of Ca₃PbO obtained within the first-principles calculation using the WIEN2k package, 12 in which the fullpotential augmented-plane-wave method is implemented. The spin-orbit coupling is taken account of within the muffin-tin sphere of each atom via the second variational step.¹³⁾ The required crystal parameters are taken from experimental results.¹¹⁾ $20 \times 20 \times 20 \times 20$ k-points, which result in 220 k-points in the reduced Brillouin zone, are employed in the self-consistent cycle of our calculations. The charge density obtained with this number of k-points is used to calculate band structures on the finer momentum meshes required to confirm the existence of Dirac electrons. An overview of the calculated band structure shown in Fig. 1(b) is as follows. First, the band at approximately -8 eV and the bands between -4 and 0 eVmainly originate from Pb 6s and Pb 6p orbitals, respectively. On the other hand, the bands between -6 and

^{*}E-mail address: kariyado@hosi.phys.s.u-tokyo.ac.jp

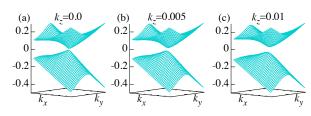


Fig. 2. (Color online) Dispersion relations around one of the Dirac points for (k_x, k_y, k_z) where $0.04 \le k_x \le 0.2$, $-0.08 \le k_y \le 0.08$, and k_z has several values. The wave numbers are in the unit of $2\pi/a_0$, with a_0 being the lattice constant.

-4 eV originate from O 2*p* orbitals, and the highly entangled bands between 0 and 6 eV mostly originate from Ca 3*d* orbitals. These observations mean that Pb 6*s* and O 2*p* orbitals are completely filled, and Pb 6*p* orbitals are almost completely filled, which is roughly consistent with Ca²⁺₃Pb⁴⁻O²⁻.

A Dirac point is a *k*-point in the Brillouin zone around which Dirac electrons exist. We find that a Dirac point exists on the high-symmetry line connecting the Γ - and X-points, and its location is marked with an arrow in Fig. 1(b). Note that the marked point is exactly at the Fermi energy. Owing to the cubic symmetry, six Dirac points exist at the symmetrically equivalent points in the Brillouin zone. In order to clarify the dispersion relations, three-dimensional plots of the band structure near the Dirac point are shown in Fig. 2. We can see a conelike dispersion relation on the $k_x - k_y$ plane when $k_z = 0$ [Fig. 2(a)], and the gap between the valence band and the conduction band increases away from $k_z = 0$ [Figs. 2(b) and 2(c)]. These findings confirm the existence of threedimensional Dirac electrons in the band structure. Actually, even for $k_z = 0$ [Fig. 2(a)], the first-principles calculation gives a small gap of about 14 meV. Namely, the discovered Dirac electrons are *massive*. However, the estimated mass gap of about 14 meV is sufficiently small to observe physical phenomena associated with the linear dispersion of a Dirac electron. In fact, Fig. 2(a) shows that the linear (or sublinear) dispersion extends up to an energy higher than 0.2 eV, which is one order greater than the gap.

In order to understand the emergence of the Dirac electrons in this material, we construct a tight-binding model describing the low-energy band structure. By analyzing the orbital-weight distribution in the obtained band dispersions¹⁴) in Fig. 1(b), we find that the bands forming the Dirac electrons mainly originate from the Pb 6p orbital and one type of Ca 3d orbital. It will become important later that an overlap exists between these pand d-bands, i.e., the top of the p-bands (located at the Γ -point) has an energy of ~ 0.3 eV while the bottom of the *d*-bands (located at the Γ -point) has an energy of ~ -0.1 eV. Among the Ca 3d orbitals, those relevant to the Dirac electrons are the $d_{y^2-z^2}$ orbital on the Ca1 site, the $d_{z^2-y^2}$ orbital on the Ca2 site, and the $d_{x^2-y^2}$ orbital on the Ca3 site, all of which are equivalent in the cubic symmetry. Figure 3(a) shows the definition of the Ca1, Ca2, and Ca3 sites and the description of the above

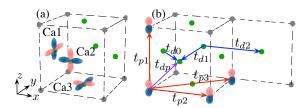


Fig. 3. (Color online) (a) Naming convention of the three Ca sites and schematic view of the *d*-orbitals included in the basis set. (b) Definitions of hopping integrals. In both (a) and (b), the Pb sites are at the corners of the cube and the Ca sites are at the center of the surfaces.

three orbitals. Based on these results, we use the 12 local orbitals

$$|p_x\sigma\rangle, |p_y\sigma\rangle, |p_z\sigma\rangle, |d_1\sigma\rangle, |d_2\sigma\rangle, |d_3\sigma\rangle, (1)$$

 $(\sigma = \uparrow, \downarrow)$ as a basis set for our tight-binding model, where d_1, d_2 , and d_3 represent the above-mentioned *d*orbitals on the Ca1, Ca2, and Ca3 sites, respectively. Assuming the nearest-neighbor and next-nearest-neighbor hoppings shown in Fig. 3(b), we have the tight-binding Hamiltonian

$$\hat{H} = \sum_{\sigma} \sum_{\boldsymbol{r}p} \epsilon_{p} c^{\dagger}_{\boldsymbol{r}p\sigma} c_{\boldsymbol{r}p\sigma} + \sum_{\sigma} \sum_{\boldsymbol{r}d} \epsilon_{d} c^{\dagger}_{\boldsymbol{r}d\sigma} c_{\boldsymbol{r}d\sigma} + \sum_{\sigma} \sum_{\boldsymbol{r}a\boldsymbol{r}'a'} t^{\sigma\sigma'}_{aa'} (\boldsymbol{r} - \boldsymbol{r}') c^{\dagger}_{\boldsymbol{r}a\sigma} c_{\boldsymbol{r}'a'\sigma} + 2\lambda \sum_{\boldsymbol{r}} \boldsymbol{l}_{\boldsymbol{r}} \cdot \boldsymbol{s}_{\boldsymbol{r}}, \quad (2)$$

where indices a and a' represent $p_{x,y,z}$ or $d_{1,2,3}$, and the fourth term represents the spin-orbit coupling for Pb atoms. Owing to the Pb *p*-orbital character, $|p_x \uparrow\rangle$, $|p_y \uparrow\rangle$, and $|p_z \downarrow\rangle$ are mixed. Here the spin-orbit couplings for Ca atoms are neglected for simplicity. The Fourier transformation of eq. (2) gives

$$\hat{H} = \sum_{\mathbf{k}} \sum_{\alpha \alpha'} \mathcal{E}_{\alpha \alpha'}(\mathbf{k}) c^{\dagger}_{\mathbf{k} \alpha} c_{\mathbf{k} \alpha'}.$$
 (3)

After carrying out the Fourier transformation, we transform the matrix elements by attaching the momentumdependent phase factors to the basis orbitals as $|p_{x,y,z}\sigma\rangle \rightarrow e^{i(k_x+k_y+k_z)/2}|p_{x,y,z}\sigma\rangle$, $|d_1\sigma\rangle \rightarrow e^{ik_x/2}|d_1\sigma\rangle$, $|d_2\sigma\rangle \rightarrow e^{ik_y/2}|d_2\sigma\rangle$, and $|d_3\sigma\rangle \rightarrow e^{ik_z/2}|d_3\sigma\rangle$. This transformation makes the expressions for the matrix elements simple, and the transformed basis and matrix elements are used in the following.

Figure 4(a) shows the band structure of our tightbinding model obtained using the parameter set $\epsilon_p =$ -1.25, $t_{p1} = 0.20$, $t_{p2} = 0.12$, $t_{p3} = 0.06$, $\epsilon_d = 2.15$, $t_{d0} = 0.48$, $t_{d1} = 0.22$, $t_{d2} = -0.22$, $t_{dp} = 0.22$, and $\lambda = 0.4$ (in units of eV). Although there are some differences between the first-principles bands and the tightbinding bands, the latter bands reproduce the important features (including the Dirac electrons) of the former bands having large Ca1 $d_{y^2-z^2}$, Ca2 $d_{z^2-y^2}$, Ca3 $d_{x^2-y^2}$, and Pb *p*-orbital weights. In this simplified model, however, there is no gap at the Dirac point, i.e., we obtain massless Dirac electrons. It is necessary to include Ca d_{xy} or $d_{zx/yz}$ orbitals to have a finite mass term. (Details will be published elsewhere.)

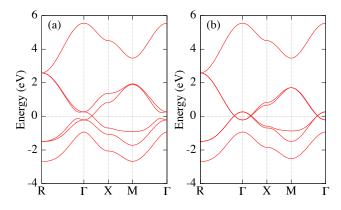


Fig. 4. (Color online) Band structures obtained from the tightbinding model [eq. (2)] with (a) and without (b) the hybridization between *p*-orbitals and *d*-orbitals.

In order to obtain a clearer view on the emergence of the Dirac electrons, we derive a low-energy effective Hamiltonian of the above tight-binding model and show that it really results in a Dirac Hamiltonian. Firstly, by introducing a new basis set, we eliminate the uppermost and lowermost bands, which are well separated from the bands forming Dirac electrons. Since the Dirac point is close to the Γ -point, we use the new basis set, which consists of the eigenstates at the Γ -point. At the Γ -point, we can treat the p- and d-orbitals separately since the hybridization between them becomes zero. For the porbitals, the eigenvalues are $\epsilon_{p0} + \lambda$ and $\epsilon_{p0} - 2\lambda$, where $\epsilon_{p0} \equiv \epsilon_p + 2t_{p1} + 4t_{p2} + 4t_{p3}$. We find that the former corresponds to the states forming the Dirac electrons and the latter to the lowermost band. The energy splitting between them is caused by the spin-orbit coupling, and the former has a total angular momentum of j = 3/2. The new basis set for j = 3/2 states is

$$|p_{\frac{3}{2}\frac{3}{2}}\rangle = -\left(|p_x\uparrow\rangle + i|p_y\uparrow\rangle\right)/\sqrt{2},\tag{4a}$$

$$|p_{\frac{3}{2}\frac{1}{2}}\rangle = -(|p_x\downarrow\rangle + i|p_y\downarrow\rangle - 2|p_z\uparrow\rangle)/\sqrt{6}, \qquad (4b)$$

$$|p_{\frac{3}{2}\frac{1}{2}}\rangle = \left(|p_x\uparrow\rangle - i|p_y\uparrow\rangle + 2|p_z\downarrow\rangle\right)/\sqrt{6},\tag{4c}$$

$$|p_{\frac{3}{2}\frac{3}{2}}\rangle = \left(|p_x\downarrow\rangle - i|p_y\downarrow\rangle\right)/\sqrt{2}.$$
(4d)

For the *d*-orbitals, the eigenvalues are $\epsilon_{d0} - 4t_{d0}$ and $\epsilon_{d0} + 8t_{d0}$, where $\epsilon_{d0} \equiv \epsilon_d + 2t_{d1} + 4t_{d2}$. The former corresponds to the bands near the Fermi energy and latter to the uppermost band. Explicitly, the wave functions for the former are

$$|d_1'\sigma\rangle = \left(|d_1\sigma\rangle - |d_2\sigma\rangle\right)/\sqrt{2},\tag{5a}$$

$$|d'_{2}\sigma\rangle = (|d_{1}\sigma\rangle + |d_{2}\sigma\rangle - 2|d_{3}\sigma\rangle)/\sqrt{6}.$$
 (5b)

Performing a unitary transformation from the basis set of eq. (1) into that containing eqs. (4) and (5), we transform the 12 × 12 matrix, $\tilde{\mathcal{E}}_{k}$, in eq. (3) into $\tilde{\mathcal{E}}'_{k}$. Then, we keep only the matrix elements between the above eight states in eqs. (4) and (5), reducing the matrix $\tilde{\mathcal{E}}'_{k}$ into an 8 × 8 matrix. Finally, concentrating on the Dirac point on the k_z -axis, we expand the matrix elements with respect to k_x and k_y up to the first order in k_x and k_y . After some algebra, we obtain

$$\hat{\mathcal{E}}_{\boldsymbol{k}}^{\prime\prime} = \begin{pmatrix} g_{1}^{pp} & 0 & 0 & 0 & -c_{1}k_{-} & c_{2}k_{+} & 0 & 0 \\ g_{2}^{pp} & 0 & 0 & c_{3} & 0 & -c_{1}^{\prime}k_{-} & c_{2}^{\prime}k_{+} \\ g_{2}^{pp} & 0 & c_{1}^{\prime}k_{+} & -c_{2}^{\prime}k_{-} & c_{3} & 0 \\ g_{1}^{pp} & 0 & 0 & c_{1}k_{+} & -c_{2}k_{-} \\ g_{1}^{dd} & 0 & 0 & 0 \\ g_{2}^{dd} & 0 & 0 \\ g_{2}^{dd} & 0 & 0 \\ g_{2}^{dd} & 0 \\ g_{2}^{dd} \end{pmatrix},$$
where $k_{\pm} = k_{x} + ik_{y}, c_{1}^{\prime} = c_{1}/\sqrt{3}, c_{2}^{\prime} = c_{2}/\sqrt{3},$ and
$$(6)$$

$$c_{1} = it_{dp}\cos(k_{z}/2), \quad c_{2} = it_{dp}\left(2 + \cos(k_{z}/2)\right)/\sqrt{3},$$

$$c_{3} = -8it_{dp}\sin(k_{z}/2)/\sqrt{3}.$$
(7)

Note that now the new basis set is $\{|p_{\frac{3}{2}\frac{3}{2}}\rangle, |p_{\frac{3}{2}\frac{1}{2}}\rangle, |p_{\frac{3}{2}\frac{1}{2}}\rangle, |p_{\frac{3}{2}\frac{1}{2}}\rangle, |p_{\frac{3}{2}\frac{1}{2}}\rangle, |p_{\frac{3}{2}\frac{1}{2}}\rangle, |d'_{1}\uparrow\rangle, |d'_{2}\uparrow\rangle, |d'_{2}\downarrow\rangle\}$. Note also that g_{i}^{pp} and g_{i}^{dd} depend on k_{z} .

In the limit of $k_x = k_y = 0$, all of the off-diagonal elements in eq. (6) vanish except for the elements represented as c_3 . The finite c_3 induces the strong band repulsion between bands from $|p_{\frac{3}{2}\frac{1}{2}}\rangle$ and $|d'_1 \uparrow\rangle$ (second and fifth rows), and also between bands from $|p_{\frac{3}{2}\frac{1}{2}}\rangle$ and $|d'_1 \downarrow\rangle$ (third and seventh rows). As a result, the bands originating from these states are pushed away from the Fermi energy, and thus we can neglect these states, keeping only $|p_{\frac{3}{2}\frac{3}{2}}\rangle$, $|p_{\frac{3}{2}\frac{3}{2}}\rangle$, $|d'_2 \uparrow\rangle$, and $|d'_2 \downarrow\rangle$ in the following. Then, suppose that $g_1^{pp} = g_2^{dd}$ is satisfied at some k_{z0} . When $g_1^{pp} = g_2^{dd}$ holds, we can expand g_1^{pp} and g_2^{dd} as $g_1^{pp} = -c_p \delta k_z + \epsilon_0$ and $g_2^{dd} = c_d \delta k_z + \epsilon_0$, where $\delta k_z = k_z - k_{z0}$ and $\epsilon_0 = g_1^{pp} (= g_2^{dd})$ at $k_z = k_{z0}$. Using these relations, the Hamiltonian can be written as

$$\hat{\mathcal{E}}_{k}^{\prime\prime\prime} = (\epsilon_{0} + \delta c \delta k_{z})\hat{1} + \begin{pmatrix} -c\delta k_{z} & 0 & c_{2}k_{+} & 0\\ & -c\delta k_{z} & 0 & -c_{2}k_{-}\\ & & c\delta k_{z} & 0\\ & & & c\delta k_{z} \end{pmatrix}, \quad (8)$$

with $c = (c_d + c_p)/2$ and $\delta c = (c_d - c_p)/2$, which gives a tilted massless Dirac Hamiltonian. The Dirac point is $(0, 0, k_{z0})$ in this case.

A very simple and intuitive reason for the emergence of the Dirac electrons is obtained from the above analysis. Figure 4(b) shows the energy dispersion of the tightbinding model, where t_{dp} is artificially set to zero. This corresponds to the case that there is no hybridization between the p- and d-orbitals. In this case, the p-bands (dbands) have a usual hole (electron) Fermi surface around the Γ -point. Although the *p*- and *d*-bands overlap with each other, this only leads to a usual band crossing. If we turn on the hybridization t_{dp} , it generally causes a band repulsion between the p- and d-bands. However, owing to the symmetry of the involved orbitals, this band repulsion does not act on the Γ -X line. As a result, the band crossing remains at an isolated point in the Brillouin zone, leading to the emergence of a Dirac electron. Note that the existence of an overlap between the p- and d-bands supports the assumption $g_1^{pp} = g_2^{dd}$ in the previous paragraph. Thus, we can state that the overlapping between the p- and d-bands is essential for Dirac elec-

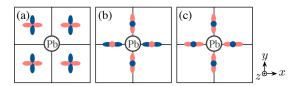


Fig. 5. (Color online) Allowed patterns of the phase of the wave function for the *d*-orbitals when $k_x = k_y = 0$, seen from the *z*-axis direction. The dark and light robes represent the positive and negative values of the wave function, respectively.

trons to appear in this model.

Next, we discuss the reason why the band repulsion does not act on the Γ -X line. On the k_z -axis, which is equivalent to the Γ -X line, the *d*-orbital wave function can be classified as shown in Figs. 5(a)-5(c). Actually, $|d'_1\sigma\rangle$ corresponds to the wave function in Fig. 5(c), while $|d'_2\sigma\rangle$ is a superposition of those in Figs. 5(a) and 5(b). From these figures, we can easily see that all of the hybridization between the Pb *p*-orbitals and the wave functions in Fig. 5 vanish except for that between the p_z orbital and the wave function in Fig. 5(c). This is the reason why we have a finite off-diagonal matrix element c_3 for $|d'_1\sigma\rangle$, while the off-diagonal matrix elements for $|d'_2\sigma\rangle$ vanish as $|k_{\pm}| \rightarrow 0$. The vanishing matrix elements imply that the band repulsion does not act.

Note that, although the above graphical argument is heuristic and intuitive, the spin-orbit coupling is not taken into account in this argument. By analyzing the irreducible representation of the bands obtained in the first-principles calculation,¹⁴) we find that the two bands forming the Dirac electrons fall into the same irreducible representation on the Γ -X line. As a result, there is a small hybridization between them, leading to a small mass (gap) term. The arguments based on Figs. 5(a)-5(c)give a reason for the smallness of the induced mass gap. If the spin-orbit coupling is neglected, the two bands forming the Dirac electrons belong to different irreducible representations on the Γ -X line, so that a gap does not open. Namely, the spin-orbit coupling is necessary to make the mass term finite, even if $d_{zx/yz}$ or d_{xy} orbitals are included in the tight-binding model.

We discuss some points hereafter. The first is about related materials. We studied the band structures of the family of Ca₃PbO, namely, Sr₃PbO, Ba₃PbO, and Ca₃SnO. (Figures are not shown here.) In the calculation, the lattice constants of these materials are again taken from experimental results.¹¹) We find that all these systems have similar band structures and Dirac electrons. We point out here that the overlap of the p- and *d*-bands, which is essential for the existence of Dirac electrons, becomes larger in the order $Ca_3PbO \rightarrow Sr_3PbO \rightarrow$ Ba₃PbO. However, in Ba₃PbO, some other (non-Dirac) bands appear at the Fermi energy, which may mask the properties of the Dirac electrons. For Ca₃SnO, the overlap of the p- and d-bands becomes smaller than that in Ca₃PbO, but it still exists and gives Dirac electrons at the Fermi energy. Since the spin-orbit coupling is smaller for Sn than for Pb, the estimated mass gap is actually as small as 4 meV, compared with 14 meV for Ca₃PbO.

From this result, we propose that the series of alloys $Ca_3(Pb_{1-x}Sn_x)O$ will provide a method of controlling the mass term of Dirac electrons.

Compared with Bi, which has three-dimensional massive Dirac electrons in its low energy band structure, the present system has a simple structure whose Fermi energy is located in the gap of the Dirac electrons. In Bi, on the other hand, there is a complication due to its semimetallic properties.¹⁵⁾ As a result, fine-tuning of the doping or pressure is necessary for studying the Dirac electrons in Bi. Ca₃PbO and its family will be interesting and important materials for exploring the threedimensional Dirac electrons.

Responses to applied magnetic fields will also be interesting. Neglecting the small gap, a Dirac electron has a linear dispersion, leading to a peculiar Landau level structure.¹⁶⁾ Another possible interesting response is a large orbital diamagnetism, which is observed in Bi.^{17,18)} The orbital diamagnetism takes a maximum when the Fermi energy is *inside* the gap, namely, a large electronic response is observed even though there are no Fermi surfaces. The interesting interband effects in the quantum transport phenomenon are being extensively studied.¹⁹⁾

If a small number of electrons (or holes) are doped to this material, it becomes a metal with six tiny Fermi surfaces, or six *valleys*. It will be interesting to consider the possibility of a three-dimensional analogue of *valleytronics*, which has recently been developed for graphene.^{20, 21}) It is also interesting to consider the possibility of spontaneous valley symmetry breaking, in which the occupancy of the valleys spontaneously becomes imbalanced.

In summary, we have performed the band structure calculation of Ca_3PbO and its family, and found that three-dimensional massive Dirac electrons exist at the Fermi energy. A tight-binding model that describes the essence of the emergence of Dirac electrons was successfully constructed. By analyzing this model, it is concluded that the symmetry of the crystal and the involved orbitals play important roles in sustaining Dirac electrons in the band structure.

Acknowledgments The authors appreciate H. Fukuyama and Y. Fuseya for stimulating discussions. T.K. was supported by JSPS Research Fellowship.

- K. S. Novoselov, A. K. Geim, S. V. Morozov, D. Jiang, M. I. Katsnelson, I. V. Grigorieva, S. V. Dubonos, and A. A. Firsov: Nature 438 (2005) 197.
- 2) A. K. Geim and K. S. Novoselov: Nat. Mater. ${\bf 6}$ (2007) 183.
- 3) P. A. Wolff: J. Phys. Chem. Solids **25** (1964) 1057.
- S. Katayama, A. Kobayashi, and Y. Suzumura: J. Phys. Soc. Jpn. **75** (2006) 054705.
- N. Tajima and K. Kajita: Sci. Technol. Adv. Mater. 10 (2009) 024308.
- 6) M. Z. Hasan and C. L. Kane: Rev. Mod. Phys. 82 (2010) 3045.
- 7) Y. Sun, X.-Q. Chen, S. Yunoki, D. Li, and Y. Li: Phys. Rev. Lett. 105 (2010) 216406.
- 8) M. Klintenberg: arXiv:1007.4838.
- K. Haddadi, A. Bouhemadou, L. Louail, and S. Bin-Omran: Solid State Commun. 150 (2010) 1995.
- C. Ortiz, O. Eriksson, and M. Klintenberg: Comput. Mater. Sci. 44 (2009) 1042.
- 11) A. Widera and H. Schäfer: Mater. Res. Bull. 15 (1980) 1805.

- 12) P. Blaha, K. Schwarz, G. K. H. Madsen, D. Kvasnicka and J. Luitz, WIEN2k, An Augmented Plane Wave + Local Orbitals Program for Calculating Crystal Properties (Karlheinz Schwarz, Techn. Universität Wien, Austria), 2001. ISBN 3– 9501031–1–2.
- 13) A. H. MacDonald, W. E. Pickett, and D. D. Koelling: J. Phys. C: Solid State Phys. 13 (1980) 2675.
- 14) Codes to analyze the orbital weight and the irreducible representation of the bands are included in the WIEN2k package.
- 15) Y. Fuseya, M. Ogata, and H. Fukuyama: Phys. Rev. Lett. 102

(2009) 066601.

- 16) Y. Zhang, Y.-W. Tan, H. L. Stormer, and P. Kim: Nature 438 (2005) 201.
- 17) L. Wehrli: Z. Phys. B 8 (1968) 87.
- 18) H. Fukuyama and R. Kubo: J. Phys. Soc. Jpn. 28 (1970) 570.
- 19) Y. Fuseya: private communication.
- 20) A. Rycerz, J. Tworzydło, and C. W. J. Beenakker: Nat. Phys. 3 (2007) 172.
- 21) D. Gunlycke and C. T. White: Phys. Rev. Lett. 106 (2011) 136806.