Dark Matter Debris Flows in the Milky Way

Mariangela Lisanti¹ and David N. Spergel²

¹PCTS, Princeton University, Princeton, NJ 08540

²Department of Astrophysical Sciences, Princeton University, Princeton, NJ 08540

We show that subhalos falling into the Milky Way create a flow of tidally-stripped debris particles near the galactic center with characteristic velocity behavior. In the Via Lactea-II N-body simulation, this unvirialized component constitutes a few percent of the local density and has velocities peaked at 340 km/s in the solar neighborhood. Such velocity substructure has important implications for surveys of low-metallicity stars, as well as direct detection experiments sensitive to dark matter with large scattering thresholds.

In the Λ CDM paradigm, structure formation in the early universe begins roughly twenty million years after the Big Bang with the gravitational collapse of matter around density fluctuations [1]. The first virialized objects are Earth-mass halos, which continue to grow in size, reaching 10^6 - 10^8 M $_{\odot}$ around z=10 [2]. Dark matter halos of this size host active star formation at their cores. These early stars are the pioneers of future galaxy growth for the largest halos, but become sparse relics in the less massive halos, which experience a dampening in star formation rates as gas is photoevaporated during reionization [3–5]. In contrast to their larger counterparts, these small halos remain dark.

The Milky Way halo forms hierarchically by accreting these small, selfbound subunits [6]. While some of these halos merge completely and virialize, others do not and continue to orbit the Galaxy as satellites. These subhalos experience tidal forces leading to substantial mass loss, particularly on pericentric passage when the forces are most extreme. The stripped particles become a part of the galactic halo and those with shared progenitors sometimes retain distinctive phase-space features. When the dynamical time scales are comparable to the time since infall, this tidal "debris" forms spatial overdensities. Numerical simulations have shown that such debris can remain spatially aligned in tidal streams with very small velocity dispersions [7–11]. On longer time scales, the debris is spatially well-mixed, but its velocities remain coherent by phase-space density conservation [12].

Any spatial or velocity substructure in the solar neighborhood provides a fossil record of the Galaxy's evolutionary history and affects predictions for dark matter experiments. Characterizing such structure is of great importance, but remains challenging because of the dependence on the Milky Way's dynamic history. For example, while the presence of a stream enhances the modulation fraction of a signal at direct detection experiments [13], it is unlikely that a single stream dominates the local density in the solar neighborhood [14, 15]. The relevance of localized spatial substructure for dark matter searches depends on how likely it is to fall within detection range.

In this Letter, we turn our attention from spatial to velocity substructure and show that a subcomponent of the dark matter near Earth is comprised of tidal debris with a distinct high velocity behavior. We show that this unvirialized component is nearly spherically distributed around the Galaxy, guaranteeing its presence in the solar neighborhood and making it a landmark feature of the local dark matter distribution.

To characterize the properties of this dark matter debris, we use Via Lactea-II (VL2), a high-resolution N-body simulation that follows the evolution of a billion $4.1 \times 10^3 \, \mathrm{M}_\odot$ particles from z=104 to the present [16, 17]. A Λ CDM universe with the best-fit cosmological parameters from the WMAP-3 year data release is assumed [18]. VL2 is centered on an isolated halo with no recent major merger that might be a suitable candidate for a Milky Way-like galaxy; the host has a mass of $1.94 \times 10^{12} \, \mathrm{M}_\odot$ and a tidal radius of 462 kpc at z=0.

There are 20047 subhalos identified at z=0 in the VL2 simulation with peak circular velocity larger than 4 km/s. Of these, nearly all have progenitors at $z_{re} = 9$ [19], which will be chosen as the characteristic time when baryon cooling in the subhalos becomes inefficient due to the onset of reionization. For the following analysis, all particles bound to the subhalo progenitors at z_{re} are identified, and then their corresponding positions and velocities are determined in the present epoch. The top left panel of Fig. 1 is a snapshot at z=0 of the debris from a randomly chosen orbiting satellite. The tidally-stripped particles are distributed within a 100 kpc radius of the galactic center. As illustrated in the figure, there are relatively larger densities of particles near the turning points of the orbits. Notice, in particular, that the density is very high within ~ 10 kpc of the center, where particles are stripped on the satellite's pericentric passage. In this region, individual streams are harder to distinguish and the overdensity appears to be more uniform. The top right panel of Fig. 1 shows the particles that have been tidally-stripped from all the infalling satellites. It is much more difficult to make out spatially-localized structure in this panel. Indeed, the tidal debris is nearly spherically symmetric and is centered on the Galaxy.

The VL2 subhalos at $z_{\rm re}$ range in mass from $10^5-10^9~M_{\odot}$, and roughly 4000 of these progenitors (approximately 20%) contribute debris particles today within 45 kpc of the galactic center. Of these, the most massive halos contribute the largest fraction. In particular, about half of the debris consists of particles from halos with mass greater than $5\times10^7~M_{\odot}$, while 20% comes from

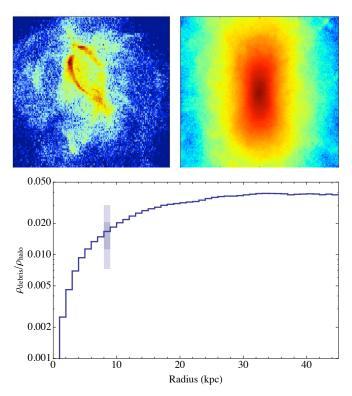


FIG. 1: (Top left) Distribution of dark matter particles at present time that were stripped from an orbiting satellite with a mass of $5.6 \times 10^7~\rm M_{\odot}$ at $z_{\rm re}$. (Top Right) The distribution at present time of all tidally-stripped particles. Both distributions are projections in the x-z plane, centered on the galactic origin and extending out a radial distance of 100 kpc. (Bottom) Fractional density of the debris particles relative to the Milky Way halo as a function of radius. The spread in density in the 8-9 kpc bin is indicated by the shaded bars (see text).

halos with mass greater than $4 \times 10^8 \text{ M}_{\odot}$ at $z_{\rm re}$.

Figure 2 shows the regions of highest density in the radial and tangential velocity plane for the debris particles within 30-45 kpc (left), 15-30 kpc (middle) and 5-15 kpc (right). There is a dramatic increase in the tangential velocity of the particles from ~ 60 km/s far from the galactic center up to ~ 340 km/s within the inner 15 kpc of the halo. At large radii, the radial velocity is centered at $v_r=0$ and has small dispersion. It is maximized between 20 and 30 kpc, with a value of ~ 180 km/s. In the inner 15 kpc, v_r is again centered at 0, but with a much larger dispersion.

This velocity behavior is a simple consequence of energy conservation. The gravitational potential is related to the density distribution of the halo, which, assuming an NFW-like profile [20–22], is the following for the VL2 parent halo:

$$\rho(r) = \frac{\rho_s}{(r/r_s)^{\gamma} (1 + r/r_s)^{3-\gamma}},\tag{1}$$

where $\rho_s = 3.5 \times 10^{-3} \text{ M}_{\odot}\text{pc}^{-3}$, $r_s = 28.1 \text{ kpc}$, and $\gamma = 1.24$ are the best-fit parameters for the local density,

scale radius, and inner radius, respectively [23]. Once an NFW profile is assumed for VL2, energy conservation immediately gives that $v \approx 275$ km/s at r = 25 kpc and $v \approx 370$ kpc at r = 10 kpc; these velocities correspond remarkably well with Fig. 3.

An interesting feature of Fig. 2 is that the velocities of the debris particles closest to the galactic center have a large tangential component. At small radii, these particles are tidally-stripped at or near the pericenter of their parent halo's orbit. Further from the galactic center, the debris flow velocities are mainly radial because the particles are stripped from infalling satellites that have not yet reached their turning points. The top left panel in Fig. 1 illustrates this explicitly; there is a high density region of particles near the galactic center, at the turning point of the satellite's orbit.

To determine whether the dark matter debris flow has important observational consequences, it is necessary to characterize both its density and velocity behavior in the solar neighborhood. The bottom panel of Fig. 1 shows the density of the debris relative to the Milky Way halo, as a function of radius. From 5-20 kpc, where the velocity behavior is most distinct from the rest of the halo, the debris comprises 1-3% of the Milky Way. This fraction increases to 4\% at 40 kpc; however, as shown in Fig. 2, the velocities of the debris flow are not as high at these distances. At 8.5 kpc, the debris makes up about 1.7% of the halo. To determine the local variation in this density, the relative density was determined in a hundred sample spheres with radius 0.5 kpc centered at 8.5 kpc. The dark blue bar in Fig. 1 indicates the 1σ spread and the light blue extends over the total range of sampled densities. Part of this variation is likely due to the fact that the samples are taken in a spherical shell, but the VL2 halo is prolate [23].

Fig. 3 is the velocity distribution of the particles in the debris that are located between 5 < r < 15 kpc. The dashed blue line shows the distribution for all the debris particles in this radial shell; there is a distinct peak in the velocity distribution at 340 km/s. This distribution is markedly different from that expected from the full Milky Way halo; shown by the solid black line in the figure, the Milky Way distribution is peaked at much lower velocities and has a larger dispersion. To characterize local deviations from this average value, a hundred spheres centered at r = 10 kpc with 5 kpc radius were sampled. The dark blue region indicates the 1σ spread in the velocities from this sample, and the light blue region shows the minimum and maximum value found in each bin. The spread in the debris' velocity distribution shows some localized peaks, but its overall shape remains remarkably consistent over the entire spherical shell.

In summary, a subcomponent of the local Milky Way halo consists of dark matter debris that has been tidally stripped from orbiting subhalos. In the VL2 simulation, this debris constitutes approximately a few percent of the local density, and has velocities peaked $\sim 340~\rm km/s$ in the solar neighborhood. The fractional density of the

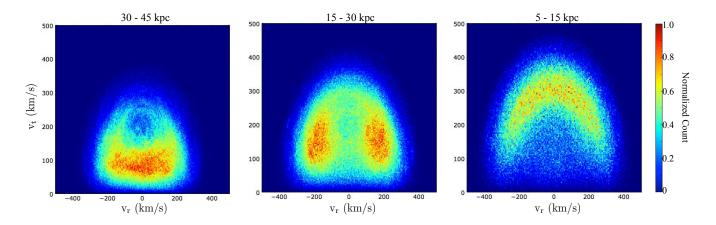


FIG. 2: Tangential vs. radial velocity for debris particles within 30 < r < 45 kpc (left), 15 < r < 30 kpc (middle), and 5 < r < 15 kpc (right) of the galactic center.

debris depends on the number of subhalos resolved by VL2 and will vary between simulations with different resolutions and initial conditions. Despite these variations, the debris flow should be generic to similar high-resolution Milky Way simulations like GHalo [24] and Aquarius [15, 25], whose subhalo concentrations are in good agreement with VL2 [23]. The properties of the debris flow will also be affected by the inclusion of the galactic disc. VL2 does not include baryonic physics, which will increase the internal velocities of the orbiting satellites, as well as the energies of the debris particles.

It is important to keep in mind that there is a selection bias in the subhalos considered in this work. In particular, the particles labeled as "debris" originate from

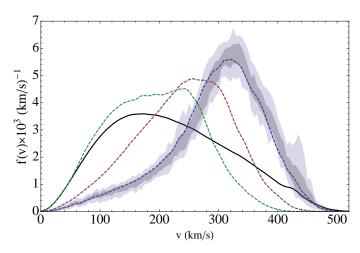


FIG. 3: Velocity distribution of the dark matter debris. The black line is the distribution of all particles in a shell from $r=5\text{-}15~\mathrm{kpc}$. The dotted lines are the distributions for debris particles located 30-45 (green), 15-30 (pink), and 5-15 (blue) kpc from the galactic center. The dark blue region is the 1σ spread about the mean for 100 sample spheres with radius 5 kpc centered at $r=10~\mathrm{kpc}$. The light blue region shows the maximum and minimum for the same sample spheres.

subhalos that still exist in the present epoch and are bound to the Milky Way. The debris does not include particles stripped from subhalos that either pass through the Milky Way or are completely destroyed during infall. These additional contributions will be subdominant, however. The number of particles that are tidally-stripped on single passage through the Milky Way is negligible in comparison to the number stripped from a halo that has had numerous pericentric passages near the galactic center. In addition, particles from subhalos that have been tidally-destroyed have enough time to virialize and thus do not exhibit unique velocity structure.

The presence of the debris flows can be experimentally verified in several different ways. One possible test is to look for an imprint of the flow in the local stellar distribution. Stars that are tidally-stripped from subhalos will "trace out" the paths of their dark matter counterparts [12]. These stars will be some of the oldest and most metal-poor in the Milky Way because they originate from subhalos with inefficient star formation after reionization. Simulations of dark matter and baryonic evolution have followed the accretion of satellites in simple galactic models and have found evidence for a rich morphology of structure in the stellar halo [26].

There is accumulating experimental evidence for substructure from surveys that study both the photometric and spectroscopic properties of stars over large fields of view. One of the most dramatic examples is the discovery of the Sagittarius dwarf galaxy [27] and the trail of stars that form a stream along its orbit [28–32]. Several other spatial overdensities have been located in the stellar halo [33–35] and efforts have been made to detect structure in velocity-space [36–38]. For example, a recent SEGUE study identified new elements of cold substructure from excesses in line-of-sight velocities over stellar halo expectations [38]. The upcoming GAIA [39] satellite will reconstruct the proper motions of stars and will be an integral step in mapping the velocity substructure in the solar neighborhood.

Direct detection experiments, which are sensitive to the keV energies of a nucleus recoiling from a collision with a dark matter particle, provide an alternate test for the debris flows. In particular, the debris results in coherent, high-velocity flows in the Earth frame that yield a distinctive energy spectrum for the recoiling nucleus [40]. Models in which the dark matter has a minimum scattering threshold near the velocities of the debris particles would be particularly sensitive to this feature in the velocity distribution. Light elastic dark matter [41–44] is one example that has recently received considerable attention in the literature.

Debris flows offer a unique way to search for galactic dark matter, with star surveys and direct detection experiments providing orthogonal detection possibilities. A discovery would indicate that a significant fraction of the local halo is unvirialized and retains distinctive phasespace features, despite being spatially uniform. More importantly, it would open a window to the long history of our Galaxy's evolution, providing a fossil record of the subhalos that merged to form the Milky Way.

Acknowledgements

We are particularly grateful to Juerg Diemand for providing the Via Lactea raw data, and to Neil Weiner for his helpful feedback over the course of this work. In addition, we thank Daniele Alves, Juerg Diemand, Michael Kuhlen, Nikhil Padmanabhan, Constance Rockosi, and Jay Wacker for useful discussions. ML acknowledges support from the Simons Postdoctoral Fellows Program and the LHC Theory Initiative.

- [1] P. Peebles, Astrophys.J. **263**, L1 (1982).
- [2] J. Diemand, B. Moore, and J. Stadel, Nature 433, 389 (2005), astro-ph/0501589.
- [3] J. S. Bullock, A. V. Kravtsov, and D. H. Weinberg, Astrophys. J. 548, 33 (2001), astro-ph/0007295.
- [4] J. S. Bullock, A. V. Kravtsov, and D. H. Weinberg, Astrophys. J. 539, 517 (2000), astro-ph/0002214.
- [5] A. V. Kravtsov, O. Y. Gnedin, and A. A. Klypin, Astrophys. J. 609, 482 (2004), astro-ph/0401088.
- [6] L. Searle and R. Zinn, Astrophys.J. 225, 357 (1978).
- [7] K. V. Johnston, L. Hernquist, and M. Bolte, Astrophys.J. 465, 278 (1996), astro-ph/9602060.
- [8] K. V. Johnston, Astrophys.J. 495, 297 (1998), astroph/9710007.
- [9] A. Helmi and S. D. White, Mon.Not.Roy.Astron.Soc. 307, 495 (1999), astro-ph/9901102.
- [10] A. Helmi, S. D. White, and V. Springel, Mon.Not.Roy.Astron.Soc. 339, 834 (2003), astroph/0208041.
- [11] J. S. Bullock and K. V. Johnston, Astrophys.J. 635, 931 (2005), astro-ph/0506467.
- [12] A. Helmi, Astron. Astrophys. Rev. 15, 145 (2008), 0804.0019.
- [13] M. Kuhlen et al., JCAP 1002, 030 (2010), 0912.2358.
- [14] M. Vogelsberger and S. D. White, (2010), 1002.3162.
- [15] M. Maciejewski, M. Vogelsberger, S. D. M. White, and V. Springel, (2010), 1010.2491.
- [16] J. Diemand et al., Nature 454, 735 (2008), 0805.1244.
- [17] J. Diemand, M. Kuhlen, and P. Madau, Astrophys.J. 667, 859 (2007), astro-ph/0703337.
- [18] WMAP Collaboration, D. Spergel et al., Astrophys.J.Suppl. 170, 377 (2007), astro-ph/0603449.
- [19] J. Diemand, The Via Lactea Project, http://ucolick.org/ diemand/vl/index.html.
- [20] J. F. Navarro et al., (2008), 0810.1522.
- [21] J. F. Navarro, C. S. Frenk, and S. D. White, Astrophys.J. 490, 493 (1997), astro-ph/9611107.
- [22] H. Zhao, Mon.Not.Roy.Astron.Soc. 278, 488 (1996), astro-ph/9509122.
- [23] J. Diemand and B. Moore, (2009), 0906.4340.
- [24] J. Stadel et al., (2008), 0808.2981.

- [25] V. Springel et al., Mon.Not.Roy.Astron.Soc. 391, 1685 (2008), 0809.0898.
- [26] K. V. Johnston et al., Astrophys. J. 689, 936 (2008), 0807.3911.
- [27] R. Ibata, G. Gilmore, and M. Irwin, Nature 370, 194 (1994).
- [28] SDSS Collaboration, Z. Ivezic et al., Astron.J. 120, 963 (2000), astro-ph/0004130.
- [29] SDSS Collaboration, B. Yanny et al., Astrophys.J. 540, 825 (2000), astro-ph/0004128.
- [30] R. Ibata, G. F. Lewis, M. Irwin, E. Totten, and T. R. Quinn, Astrophys. J. 551, 294 (2001), astro-ph/0004011.
- [31] R. Ibata, G. Lewis, M. Irwin, and L. Cambresy, Mon.Not.Roy.Astron.Soc. 332, 921 (2002), astro-ph/0110691.
- [32] K. V. Johnston, D. N. Spergel, and L. Hernquist, Astrophys. J. 451, 598 (1995), astro-ph/9502005.
- [33] SDSS Collaboration, H. J. Newberg et al., Astrophys.J. 569, 245 (2002), astro-ph/0111095.
- [34] V. Belokurov et al., Astrophys.J. 658, 337 (2007), astro-ph/0605705.
- [35] C. J. Grillmair, Astrophys.J. **645**, L37 (2006), astroph/0605396.
- [36] S. R. Majewski, J. A. Munn, and S. L. Hawley, Astrophys.J. 459, L73 (1996).
- [37] A. Helmi, S. White, P. T. de Zeeuw, and H.-S. Zhao, Nature 402, 53 (1999), astro-ph/9911041.
- [38] K. C. Schlaufman et al., Astrophys.J. 703, 2177 (2009), 0908.2627.
- [39] M. Perryman et al., Astron. Astrophys. 369, 339 (2001), astro-ph/0101235.
- [40] M. Lisanti and D. Spergel, In Preparation.
- [41] F. Petriello and K. M. Zurek, JHEP 0809, 047 (2008), 0806.3989.
- [42] D. E. Kaplan, M. A. Luty, and K. M. Zurek, Phys.Rev. D79, 115016 (2009), 0901.4117.
- [43] A. Fitzpatrick, D. Hooper, and K. M. Zurek, Phys.Rev. D81, 115005 (2010), 1003.0014.
- [44] S. Chang, J. Liu, A. Pierce, N. Weiner, and I. Yavin, JCAP 1008, 018 (2010), 1004.0697.