Reconnection-powered Linear Accelerator and Gamma-Ray Flares in the Crab Nebula

Dmitri A. Uzdensky and Benoît Cerutti

CIPS, Physics Department, University of Colorado, 390 UCB, Boulder, CO 80309, USA

uzdensky@colorado.edu, benoit.cerutti@colorado.edu

and

Mitchell C. Begelman

JILA, University of Colorado and National Institute of Standards and Technology, 440 UCB, Boulder, CO 80309-0440, USA

and

Department of Astrophysical and Planetary Sciences, University of Colorado, 389 UCB, Boulder, CO 80309-0389, USA

mitch@jila.colorado.edu

October 26, 2018

ABSTRACT

The recent discovery of day-long gamma-ray flares in the Crab Nebula, presumed to be synchrotron emission by PeV (10^{15} eV) electrons in milligauss magnetic fields, presents a strong challenge to particle acceleration models. The observed photon energies exceed the upper limit (~100 MeV) obtained by balancing the acceleration rate and synchrotron radiation losses under standard conditions where the electric field is smaller than the magnetic field. We argue that a linear electric accelerator, operating at magnetic reconnection sites, is able to circumvent this difficulty. Sufficiently energetic electrons have gyroradii so large that their motion is insensitive to small-scale turbulent structures in the reconnection layer and is controlled only by large-scale fields. We show that such particles are guided into the reconnection layer by the reversing magnetic field as they are accelerated by the reconnection electric field. As these electrons become confined within the current sheet, they experience a decreasing perpendicular magnetic field that may drop below the accelerating electric field. This enables them to reach higher energies before suffering radiation losses and hence to emit synchrotron radiation in excess of the 100 MeV limit, providing a natural resolution to the Crab gamma-ray flare paradox.

Subject headings: Acceleration of particles — magnetic reconnection — radiation mechanisms: non-thermal — pulsars: individual (Crab) — ISM: individual objects (Crab nebula) — gamma rays: stars

1. Introduction

Recently discovered high-energy ($\geq 100 \text{ MeV}$) gamma-ray flares in the Crab Nebula (Tavani et al. 2011; Abdo et al. 2011) challenge theoretical models of particle acceleration and radiation (Lyutikov 2010; Komissarov & Lyutikov 2010; Bednarek & Idec 2010). These flares are believed to come from synchrotron radiation in the nebula, i.e., outside the pulsar wind termination shock, at $> 10^{16}$ cm (Rees & Gunn 1974; Kennel & Coroniti 1984), and not from the vicinity of the pulsar itself. Their most puzzling aspect is the very high photon energies, reaching a few hundred MeV. This exceeds the accepted upper limit (radiation-reaction limit) for photons produced via the synchrotron mechanism, $\epsilon_{\rm sync,c} \simeq (9/4) m_e c^2 / \alpha_{\rm fs} \simeq 160 \,{\rm MeV}$ (where $\alpha_{\rm fs} = e^2/\hbar c$ is the fine structure constant), obtained by balancing the accelerating electric force on a particle eE with the synchrotron radiation reaction drag force, $f_{\rm rad} \simeq P_{\rm sync}/c = 2\sigma_T \gamma^2 B_\perp^2 / 8\pi$ (where γ is the Lorentz factor of the particle, $\sigma_T \equiv 8\pi e^4 / 3m_e^2 c^4$ is the Thomson cross-section and " \perp " means perpendicular to the particle's motion), in combination with the requirement $E < B_{\perp}$. The latter condition is required in most established particle acceleration mechanisms, e.g., diffusive shock acceleration; thus, these mechanisms cannot accelerate particles to energies high enough to produce the observed synchrotron radiation (Guilbert et al. 1983; de Jager et al. 1996).

A possible resolution of this paradox is to invoke relativistic Doppler boosting of the emitting region towards the observer (e.g., Lyutikov 2010; Komissarov & Lyutikov 2010; Bednarek & Idec 2010). However, although the required bulk Doppler factors (~ 3) are not ruled out, there is little evidence for such high speeds from proper motions in the inner regions of the Crab (Hester et al. 2002) and theoretical arguments suggest that typical bulk speeds

downstream of the shock are at best mildly relativistic, unless the shock is strongly oblique (see Komissarov & Lyutikov 2010).

Here we focus on the alternative possibility that electrons are indeed accelerated to very high (PeV) energies in an extended region where $E > B_{\perp}$. This is impossible in ideal magnetohydrodynamics (MHD), $\mathbf{E} = -\mathbf{v} \times \mathbf{B}/c$, where v < c is the bulk flow velocity, implying $E < B_{\perp}$ (assuming that the particle moves along \mathbf{E}). However, ideal MHD breaks down at magnetic reconnection sites, where $E > B_{\perp}$ is satisfied naturally in a thin layer. Sufficiently energetic particles tend to be drawn into the layer, where they become trapped and may be accelerated to extreme energies, as was suggested by Kirk (2004). By explicitly demonstrating this focusing effect in the ultrarelativistic limit, in this paper we show that a linear accelerator, utilizing the large-scale electric field associated with a reconnection process, can explain gamma-ray flares in the Crab. We describe the mechanism in § 2 and its application to the Crab flares in § 3.

2. Extreme Particle Acceleration and Radiation in Reconnecting Current Sheets

Reconnection is generally recognized as an important mechanism of non-thermal particle acceleration, including in relativistic pair plasmas thought to exist in the Crab Nebula (e.g., Zenitani & Hoshino 2001, 2008). Acceleration mechanisms at moderate energies may be complex, e.g., involving small-scale turbulent structures such as multiple magnetic islands (Drake et al. 2006). However, the most energetic particles (e.g., the PeV particles considered here) are special: their relativistic gyroradii, $r_L = \gamma \rho_c \sim 1.7 \times 10^{15} \,\mathrm{cm} \, B_{-3}^{-1} \, \gamma_9$ (where $B_{-3} \equiv B/10^{-3} \text{ G}, \gamma_9 \equiv \gamma/10^9$, and $\rho_c \equiv c/\omega_c = m_e c^2/eB \simeq 17 \text{ km } B_{-3}^{-1}$) are large, comparable to the global flare region size l (< 1 light day $\simeq 3 \times 10^{15}$ cm based on observed flare duration). Therefore, small-scale turbulence is washed out for these particles and the complicated mechanisms operating at moderate energies are not important for them. Their motion is sensitive only to the large-scale electromagnetic field structure (Figure 1), which consists of the reconnecting magnetic field $B_x(y)$, reversing across a current layer of some thickness δ ; the nearly-uniform reconnection electric field E_z ; and perhaps a guide magnetic field B_z , also roughly uniform. A finite B_z may in fact be required for acceleration of moderate-energy particles in relativistic pair reconnection (Zenitani & Hoshino 2008), a pre-condition for injecting seed particles for the highest-energy acceleration considered in this paper. We neglect the reconnected magnetic field B_y . (Note that the Hall magnetic and electric fields are absent in pair plasmas.)

In this electromagnetic field, ultra-relativistic particles move mainly in the z-direction in a relativistic analog of Speiser orbits (Speiser 1965; Zenitani & Hoshino 2001; Kirk 2004). They are accelerated by the electric field E_z in the z-direction while being confined to the layer midplane (y = 0) by the reversing reconnecting magnetic field B_x . In the xdirection, they may be confined by the guide magnetic field. Importantly, as the particles get accelerated, their orbits not only stretch in the z-direction, but also shrink in the y-direction; both the Speiser meandering width y_{max} (the maximum deviation from the midplane) and the midplane-crossing angle θ_0 decrease as their energy increases. Thus, the population of energetic particles, even if isotropic initially, gets focused into a tight beam along the current sheet.

We explain this focusing mechanism with the following analytical model. For simplicity, assume $B_z = 0$ and consider an electron whose trajectory lies entirely in the (yz) plane. We choose the starting point at the origin (0,0,0), so that at z = 0 the particle is just crossing the midplane y = 0 at some angle $\theta_0 < \pi/2$ (see Figure 1). We also assume that the electron is already pre-accelerated to a very high Lorentz factor $\gamma_0 \gg 1$ and that θ_0 is not too small, so that both its gyroradius and y_{max} are much larger than the current layer thickness δ ; then, most of the trajectory lies outside the layer, in the two upstream regions with $|B_x(y)| \approx B_0 = \text{const.}$ The electric field is uniform, $E_z = -E_0 = -\beta_{\text{rec}} B_0 \simeq -0.3 \text{ V/cm } \beta_{\text{rec}} B_{0,-3}$, where the dimensionless reconnection rate $\beta_{\text{rec}} < 1$ is ~ 0.1, as indicated by relativistic particle simulations (Zenitani & Hoshino 2008). Finally, we take the initial particle energy to be well below the radiation reaction limit.

To determine the evolution of the orbit's key parameters, first consider one half-cycle segment of the orbit, $z \in [0, z_1]$, where z_1 is the next midplane-crossing. The motion is determined by two parameters: γ_0 and the midplane-crossing angle θ_0 . We wish to calculate the slight changes in γ and $|\theta|$ over this segment, i.e., the values $\gamma(z_1)$ and $|\theta(z_1)|$; from this we will derive the secular evolution of y_{max} .

The γ -factor follows from energy conservation: $\epsilon(z) = \epsilon_0 + eE_0z$, i.e.,

$$\gamma(z) = \gamma_0 + \beta_{\rm rec} \bar{z} \,, \tag{1}$$

where $\bar{z} \equiv z/\rho_c$. The particle's trajectory is obtained from the y component of the relativistic equation of motion: $d(\gamma v_y)/dt = -\omega_c v_z \Rightarrow d(\gamma v_y)/dz = -\omega_c \equiv -eB_0/m_ec$, integrating which we get

$$\gamma(\bar{z})\,\beta_y(\bar{z}) = \gamma_0\beta_{y0} - \bar{z} \simeq \gamma_0\sin\theta_0 - \bar{z}\,,\tag{2}$$

where $\beta_{y0} = \beta \sin \theta_0 \simeq \sin \theta_0$ since $\beta = v/c \approx 1$. This gives us the trajectory's apex \bar{z}_a (where $v_y = 0$ and $y = y_{\text{max}}$): $\bar{z}_a = \gamma_0 \sin \theta_0$.

Next, we assume that $|\theta| \leq \theta_0 \ll 1$, so that $d\bar{y}/d\bar{z} = \beta_y/\beta_z \simeq \beta_y$, where $\bar{y} \equiv y/\rho_c$. Then, integrating Equation (2), we obtain an explicit expression for the particle trajectory: $\bar{y}(\bar{z}) = -\bar{z}/\beta_{\rm rec} + (\gamma_0/\beta_{\rm rec}^2) (1 + \beta_{\rm rec} \sin \theta_0) \ln(1 + \beta_{\rm rec} \bar{z}/\gamma_0)$. Anticipating the fractional increase of the particle's energy over z_1 to be small, $\beta_{\rm rec} \bar{z}_1/\gamma_0 \sim \theta_0 \ll 1$, we expand $\bar{y}(\bar{z})$ and find $\bar{y}_{\rm max} \equiv \bar{y}(\bar{z}_a) \simeq \gamma_0 \theta_0^2/2$ and the segment's length \bar{z}_1 (the distance to the next midplane crossing, defined by $\bar{y}(\bar{z}_1) = 0$): $\bar{z}_1 \simeq 2\gamma_0\theta_0 + (2/3)\gamma_0\beta_{\rm rec}\theta_0^2$. This allows us to estimate the changes in the orbit parameters, γ and $|\theta_0|$, from one midplane crossing to the next: $\delta\gamma = \gamma(\bar{z}_1) - \gamma_0 = \beta_{\rm rec} \bar{z}_1 \simeq 2\beta_{\rm rec} \gamma_0\theta_0 > 0$, and $\delta|\theta_0| = |\theta(\bar{z}_1)| - \theta_0 \simeq -(4/3)\beta_{\rm rec}\theta_0^2 < 0$. Thus, as γ increases, $|\theta_0|$ decreases, i.e., the trajectory becomes increasingly aligned with the accelerating electric field.

The secular evolution of γ and $|\theta_0|$ over many current-sheet crossing cycles $(z \gg z_1)$ follows from $d|\theta_0|/d\gamma \simeq \delta|\theta_0|/\delta\gamma \simeq -(2/3) |\theta_0|/\gamma$, integrating which we get $|\theta_0| \sim \gamma^{-2/3} \sim \bar{z}^{-2/3}$. Similarly, we find $\bar{z}_1 \sim \gamma^{1/3} \sim \bar{z}^{1/3}$ and $y_{\max} \sim \gamma^{-1/3} \sim \bar{z}^{-1/3}$. Thus, the highest-energy particles are focused into a narrow beam confined closer and closer to the midplane! (This shrinkage of the trajectory can be interpreted as a result of the $\mathbf{E} \times \mathbf{B}$ drift of the particle's virtual guiding center away from the midplane, separately in each half-cycle segment. It can also be interpreted as a result of the conservation of the adiabatic invariant $J_y = \int p_y dy \sim \gamma m_e c \,\theta_0 \, y_{\max} \propto \gamma^2 \, \theta_0^3 = \text{const.}$)

Two factors limit the particle energy. First, the finite current-sheet length, $l = 10^{16} l_{16}$ cm, limits the energy to

$$\epsilon_{\max} = \gamma_{\max} \, m_e c^2 = e E_0 l = e \beta_{\rm rec} B_0 \, l \simeq 3 \, {\rm PeV} \, \beta_{\rm rec} \, B_{0,-3} \, l_{16} \,, \tag{3}$$

corresponding to $\gamma_{\rm max} = 6 \times 10^9 \,\beta_{\rm rec} \,B_{0,-3} \,l_{16}$ and

$$\epsilon_{\rm sync,max} = (3/2) \,\gamma_{\rm max}^2 \,\hbar\omega_c = (3/2) \,(l/\rho_c)^2 \,\hbar\omega_c \simeq 600 \,\,{\rm MeV} \,\beta_{\rm rec}^2 \,B_{0,-3}^3 \,l_{16}^2 \,. \tag{4}$$

Second, radiation reaction may cause the energy to saturate at a lower value. If the initial injection values $y_{\text{max,inj}}$ and γ_{inj} satisfy $y_{\text{max,inj}}/\delta > (\gamma_{\text{rad},*}/\gamma_{\text{inj}})^{1/3}$ (where $\gamma_{\text{rad},*}$ is defined in Equation (5) below), then the radiation reaction-limited regime is reached while most of the orbit is outside the layer, where $|B| = B_0$. The cycle-averaged radiation reaction force f_{rad} balances the electric force when

$$\gamma = \gamma_{\rm rad,*} = \sqrt{\frac{3c}{2r_e\omega_c}}\,\beta_{\rm rec} \simeq 3 \times 10^9 \,\beta_{\rm rec}^{1/2} \,B_{0,-3}^{-1/2}\,. \tag{5}$$

By comparing γ_{max} and $\gamma_{\text{rad},*}$, we see that the radiation reaction limit is reached before γ_{max} only if the layer is sufficiently long, $l_{16} > 0.5\beta_{\text{rec}}^{-1/2} B_{0,-3}^{-3/2}$. Then, the particle moves in a

sinusoidal-like orbit with $\gamma \simeq \gamma_{rad,0} = const$ and efficiently converts all the energy it gains from the electric field into synchrotron photons with a characteristic energy

$$\epsilon_{\rm sync,*} = (3/2) \,\gamma_{\rm rad,*}^2 \,\hbar\omega_c = (9/4) \,\beta_{\rm rec} \,\alpha_{\rm fs}^{-1} \,m_e c^2 = 160 \,{\rm MeV} \,\beta_{\rm rec} \,, \tag{6}$$

somewhat too low to explain the Crab flares.

However, despite the saturation of γ , the particle orbit continues to shrink towards the midplane with $\theta_0 \sim \exp(-\beta_{\rm rec} z/3\rho_c \gamma_{\rm rad,*})$. If the layer is long enough, then $y_{\rm max}$ eventually shrinks below δ , reducing radiative losses and thus making extremely high particle energies possible. Indeed, when the entire trajectory is contained deep within the layer, the maximum perpendicular magnetic field sampled by the particle, $B_{\rm max} = B_x(y_{\rm max}) \sim B_0 y_{\rm max}/\delta$, becomes smaller than B_0 , thus reducing $f_{\rm rad}$ for a fixed γ , whereas the accelerating force $eE_0 = e\beta_{\rm rec} B_0$ remains unchanged. Correspondingly, the radiation reaction limit $\gamma_{\rm rad}$ increases in compensation to maintain the balance between the cycle-averaged $f_{\rm rad}$ and the constant electric acceleration: $\gamma_{\rm rad} \approx \gamma_{\rm rad,*} \delta/y_{\rm max}$, and may rise well above $\gamma_{\rm rad,*}$ as $y_{\rm max}$ shrinks. The corresponding synchrotron photon energy, $\epsilon_{\rm sync} \simeq \epsilon_{\rm sync,*} \delta/y_{\rm max}$, can easily exceed $\epsilon_{\rm sync,*}$, and thus can explain the > 100 MeV photon energies observed in the Crab flares.

We can derive a relationship between θ_0 and $\gamma_{\rm rad}$ describing their joint evolution in this regime. As a rough estimate, we can regard $B_{\rm max}$ as playing the same role as B_0 played for a particle for which most of the trajectory lied outside the layer. Then we can estimate the meandering width as $y_{\rm max} \simeq 0.5 \gamma_{\rm rad} \theta_0^2 \rho_c B_0 / B_{\rm max} \simeq 0.5 \gamma_{\rm rad} \theta_0^2 \rho_c \, \delta / y_{\rm max}$, i.e., $y_{\rm max} \simeq \theta_0 \, (\gamma_{\rm rad} \rho_c \delta / 2)^{1/2}$. Combining this with the expression for the radiation-reaction limited Lorentz factor $\gamma_{\rm rad} \approx \gamma_{\rm rad,*} \delta / y_{\rm max}$ where $\gamma_{\rm rad,*}$ is given by Equation (5), we find $\theta_0 \simeq \gamma_{\rm rad,*} \, (2\delta / \rho_c)^{1/2} \, \gamma_{\rm rad}^{-3/2}$.

Alternatively, if the initial $y_{\text{max,inj}}$ and γ_{inj} are small enough, then the orbit's meandering width y_{max} quickly collapses below δ , so that the radiation reaction does not become important before the particle reaches the end of the layer. In this case, the particle is simply accelerated by the electric field almost up to the theoretical maximum limit $\gamma_{\text{max}} =$ $6 \times 10^9 \beta_{\text{rec}} B_{0,-3} l_{16}$, which may exceed the conventional radiation-reaction limit given by Equation (5). It will then radiate all its energy in one short (compared to its relativistic cyclotron period $2\pi\gamma \omega_c^{-1}$) and powerful burst when it finally escapes the reconnection layer into an adjacent region with a finite magnetic field ($B \sim B_0$), i.e., when it transitions from a big linear accelerator to a powerful radiator (beam dump). If this transition is sharp, then the characteristic synchrotron photon energy will be that given by Equation (4). As ultrarelativistic particles moving on relativistic Speiser orbits cross the layer midplane, they effectively see a rapidly reversing magnetic field, with a characteristic reversal scale $\lambda_B \sim z_1$ much smaller than their gyroradius $r_L = \gamma \rho_c$. This raises the question of whether the resulting radiation could in fact be jitter radiation (Medvedev 2000). However, the jitter parameter $\delta_{\text{jitter}} = \lambda_B / \rho_c$ is much larger than 1 in our case; for example, for particles with $y_{\text{max}} \gg \delta$, we have $\lambda_B \sim z_1 \sim 2\gamma_0 \theta_0 \rho_c \gg \rho_c$. Therefore, the radiation emitted by these particles is true synchrotron radiation.

Our analytical model is fully confirmed and generalized by our numerical calculation of 3D relativistic particle orbits (Figures 2-4) for arbitrary initial particle parameters, utilizing an explicit 8th-order Runge-Kutta-Verner method (Verner 1978). We include the radiation reaction force, a guide magnetic field B_z , and a realistic Harris profile of the reconnecting magnetic field, $B_x(y) = B_0 \tanh(y/\delta)$. Physically, a lower limit on the current layer thickness δ is set by the collisionless skin-depth or the relativistic gyroradius of the bulk electrons: $\delta > \gamma_{\text{bulk}}\rho_c = 1.7 \times 10^{12} \text{ cm } \gamma_{\text{bulk},6} B_{-3}^{-1}$, where $\gamma_{\text{bulk},6} = \gamma_{\text{bulk}}/10^6$. In reality, however, the layer may be broadened by turbulence driven by secondary instabilities.

Our numerical study confirms the focusing effect and the above analytical scaling relationships (Cerutti *et al.* 2011, in preparation). Figure 2 shows an electron's orbit in the (yz)plane with no guide field and the evolution of its Lorentz factor and its midplane-crossing angle along the z-direction. A non-zero guide field adds a circular motion to the particle's orbit in the (xy)-plane (see Figure 3), but the overall evolution of γ and θ_0 is almost unchanged even for $B_z = B_0$. Figure 4 gives the characteristic energy ϵ_{sync} of synchrotron photons radiated by the electrons leaving the layer after four days of acceleration, as a function of the initial parameters γ_{inj} and θ_{inj} in a 5 mG magnetic field. We find that > 100 MeV photons can be emitted for $\gamma_{\text{inj}} \lesssim 10^7$ regardless of the initial angle θ_{inj} . The particles are confined within a tight cone of semi-aperture angle of only a few degrees.

3. Application to Crab Gamma-Ray Flares

In order to explain the short flare timescales ($\tau_{\rm fl} < 1$ day, see Balbo et al. 2011), the flaring region must be compact ($l < 10^{16}$ cm), suggesting that the flares originate just outside the pulsar wind termination shock. There are two places where reconnection current sheets may form in the inner Crab Nebula. First, the equatorial plane contains a reversing toroidal field (Begelman 1999; Komissarov & Lyubarsky 2004). Second, we expect a cylindrical z-pinch along the rotational axis, which is unstable to kink-like MHD instabilities the nonlinear development of which may lead to episodes of reconnection-driven dissipation (similar to quasi-periodic sawtooth crashes in tokamaks), perhaps powering X-ray emission in the axial jet (Begelman 1998; Mizuno et al. 2011). Since the PeV particles are focused along the current sheet, we can see the flare only when the reconnection electric field points toward us. While neither the equatorial plane nor the rotational axis lie close to our line of sight, instabilities may swing the current sheets through wide angles, allowing us to observe the radiation intermittently.

Given the compact scale of the flaring region, the voltage drop $E_0 l$ required to explain the energies of radiating electrons implies B_0 > several mG. A similar estimate is obtained by requiring $\tau_{\rm fl}$ to exceed the synchrotron cooling time for > 100 MeV-emitting particles (synchrotron cooling can indeed be shown to dominate over adiabatic cooling), yielding $B_{0,-3}^{3/2} \tau_{\rm fl,5} > 3$, where $\tau_{\rm fl,5} \equiv \tau_{\rm fl}/10^5$ s. These values are substantially higher than the typical fields in the inner Crab Nebula usually inferred from dynamical arguments (Rees & Gunn 1974; Kennel & Coroniti 1984). But this discrepancy need not be problematic. First, if the axial z-pinch is responsible for the flares, then the field might be amplified by the pinch effect. Furthermore, the traditional estimates for the field strength in the nebula may be incorrect. Indeed, as is well-established, if ideal MHD holds everywhere outside the termination shock, then the Poynting flux in the wind must be < 1% of the kinetic energy flux (Rees & Gunn 1974; Kennel & Coroniti 1984; Begelman & Li 1992). This presents a problem, since ultrarelativistic, magnetically-driven winds do not convert most of their magnetic energy to kinetic form (Begelman & Li 1994). Efficient magnetic reconnection downstream of the shock can resolve this problem by dissipating magnetic energy pumped into the nebula by the pulsar wind (Begelman 1998; Lyutikov 2010). If this is the case, the flares provide an observational clue reconciling the physics of the pulsar wind with the properties of the nebula.

The strong emission anisotropy in our model, with two oppositely directed beams (one produced by electrons and the other by positrons), can alleviate potential problems with the energetic efficiency of the flares. If the radiation were isotropic, the total energy of > 100 MeV photons would be about 4×10^{40} erg (Tavani et al. 2011; Abdo et al. 2011). Since the flare duration limits the emitting region size to about 1 light-day $\simeq 3 \times 10^{15}$ cm (Tavani et al. 2011; Abdo et al. 2011; Balbo et al. 2011), and hence the volume to about 3×10^{46} cm³, the required energy density deposited into PeV electrons (emitting 100 MeV photons) would have to be about 10^{-6} erg/cm³. If the energy source for the flare is magnetic (as it is in reconnection), then the required minimum field strength would be $B_{\rm min} \sim 5$ mG $K^{1/2}$, where $K^{-1} < 1$ is the fraction of the dissipated energy going to the PeV particles. Thus, even for a magnetic field of several mG, about 10 times higher than the standard value for the field

in the nebula, isotropic emission would require $K \simeq 1$, i.e., a large fraction of the energy to go to PeV particles, which is problematic. However, having the emission beamed into two small solid angle cones alleviates this difficulty.

Reconnection-driven particle acceleration may be a persistent mode of dissipation in the Crab. Flaring may occur all the time, but we see powerful gamma-ray flares only rarely, when the emission is beamed towards us. The strongest flares are observed only about twice a year, which is consistent with the typical single flare duration of a couple of days if the beam's solid angle is $\sim 0.1 \,\mathrm{sr}$. Although we nominally associate the flare duration with the size of the acceleration region and the synchrotron cooling time for the most energetic electrons, it is also possible that the flare's intrinsic timescale is actually longer but that the current sheet and hence the beam wiggle around. Then, the observed time scale just corresponds to the time for the beam to cross our line of sight and one should expect a nearly symmetric light-curve profile.

This mechanism may also be applicable to other astrophysical systems, e.g., pulsar striped winds and blazar jets, as was first pointed out by Kirk (2004).

We thank K. Beckwith, R. Blandford, and R. Buehler for fruitful discussions. This work was supported by NASA Astrophysics Theory Program grant NNX09AG02G, NSF grant AST-0907872 and NSF grant PHY-0903851.

REFERENCES

- Abdo, A. A., et al. 2011, Science, 331, 739
- Balbo, M., et al. 2011, A&A, 527, L4+
- Bednarek, W. & Idec, W. 2010, ArXiv e-prints
- Begelman, M. C. 1998, ApJ, 493, 291
- —. 1999, ApJ, 512, 755
- Begelman, M. C. & Li, Z. 1992, ApJ, 397, 187
- Begelman, M. C. & Li, Z.-Y. 1994, ApJ, 426, 269
- de Jager, O. C., et al. 1996, ApJ, 457, 253

- Drake, J. F., et al. 2006, Nature, 443, 553
- Guilbert, P. W., Fabian, A. C., & Rees, M. J. 1983, MNRAS, 205, 593
- Hester, J. J., et al. 2002, ApJ, 577, L49
- Kennel, C. F. & Coroniti, F. V. 1984, ApJ, 283, 694
- Kirk, J. G. 2004, Physical Review Letters, 92, 181101
- Komissarov, S. S. & Lyubarsky, Y. E. 2004, MNRAS, 349, 779
- Komissarov, S. S. & Lyutikov, M. 2010, ArXiv e-prints
- Lyutikov, M. 2010, MNRAS, 405, 1809
- Medvedev, M. V. 2000, ApJ, 540, 704
- Mizuno, Y., et al. 2011, ApJ, 728, 90
- Rees, M. J. & Gunn, J. E. 1974, MNRAS, 167, 1
- Speiser, T. W. 1965, J. Geophys. Res., 70, 4219
- Tavani, M., et al. 2011, Science, 331, 736
- Verner, J. H. 1978, SIAM Journal on Numerical Analysis, 15, 772
- Zenitani, S. & Hoshino, M. 2001, ApJ, 562, L63
- —. 2008, ApJ, 677, 530

This preprint was prepared with the AAS ${\rm IAT}_{\rm E}{\rm X}$ macros v5.2.

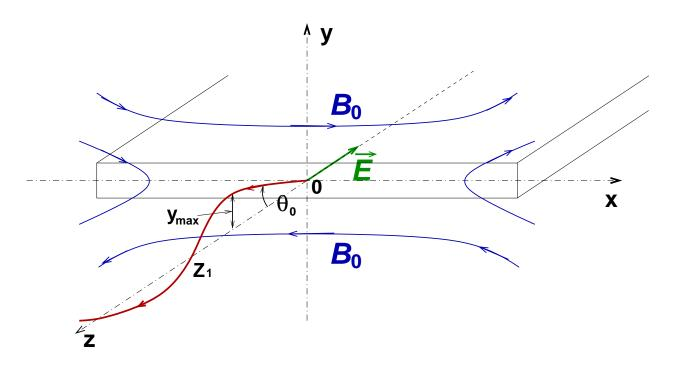


Fig. 1.— Sketch of a relativistic Speiser orbit of a particle in a reconnection layer.

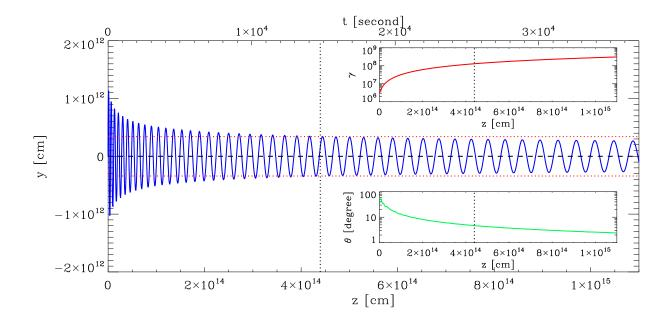


Fig. 2.— Numerically calculated orbit of a relativistic electron in reconnection layer of width $\delta = \gamma_{\text{bulk}}\rho_{\text{c}} \approx 3.4 \times 10^{11} \text{ cm} (y = \pm \delta \text{ is shown by red dotted lines}), B_0 = 5 \text{ mG}, B_z = 0, \text{ and } \beta_{\text{rec}} = 0.1$. The particle is initially injected at the origin with $\gamma_{\text{inj}} = 3 \times 10^6$, $\theta_{\text{inj}} = 90^\circ$. The inserts describe the evolution of the particle's Lorentz factor γ and of the midplane-crossing angle θ_0 . The vertical dotted line shows the distance z where the orbit becomes contained in the current layer.

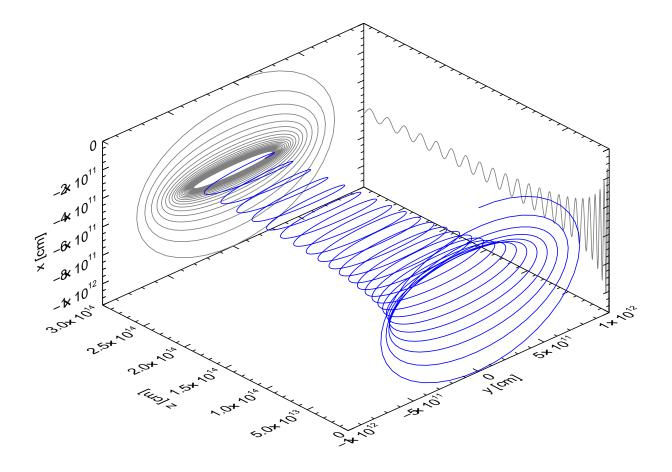


Fig. 3.— Three-dimensional orbit of a relativistic electron in the reconnection layer with a non-zero guide field $B_z = B_0 = 5$ mG. The other parameters are $\gamma_{inj} = 3 \times 10^6$, $\theta_{inj} = 90^\circ$, $\gamma_{bulk} = 10^6$ and $\beta_{rec} = 0.1$. The gray lines show the orbit projected onto the (xy) and (xz) planes.

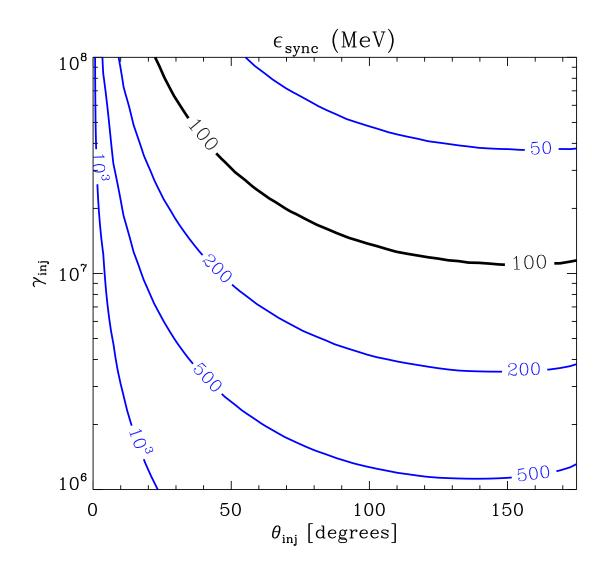


Fig. 4.— Characteristic synchrotron photon energy produced by an electron at the end of the reconnection layer (l = 4 light days), as a function of the particle's two initial parameters $\gamma_{\rm inj}$ and $\theta_{\rm inj}$, with $B_0 = 5$ mG and $\delta = 3.4 \times 10^{11}$ cm.