Two-way multi-lane traffic model for pedestrians in corridors

Cécile Appert-Rolland, Pierre Degond and Sébastien Motsch

October 26, 2018

Cécile Appert-Rolland

1-University Paris-Sud; Laboratory of Theoretical Physics Batiment 210, F-91405 ORSAY Cedex, France. 2-CNRS; LPT; UMR 8627 Batiment 210, F-91405 ORSAY Cedex, France. email: Cecile.Appert-Rolland@th.u-psud.fr

Pierre Degond

3-Université de Toulouse; UPS, INSA, UT1, UTM Institut de Mathématiques de Toulouse F-31062 Toulouse, France.
4-CNRS; Institut de Mathématiques de Toulouse UMR 5219 F-31062 Toulouse, France.
email: pierre.degond@math.univ-toulouse.fr

Sébastien Motsch

5-Department of Mathematics University of Maryland College Park, MD 20742-4015, USA. email: smotsch@cscamm.umd.edu

AMS subject classification: 90B20, 35L60, 35L65, 35L67, 35R99, 76L05

Key words: Pedestrian traffic, two-way traffic, multi-lane traffic, macroscopic model, Aw-Rascle model, Congestion constraint.

Acknowledgements: This work has been supported by the french 'Agence Nationale pour la Recherche (ANR)' in the frame of the contract 'Pedigree' (contract number ANR-08-SYSC-015-01). The work of S. Motsch is partially supported by NSF grants DMS07-07949, DMS10-08397 and FRG07-57227.

Abstract

We extend the Aw-Rascle macroscopic model of car traffic into a two-way multilane model of pedestrian traffic. Within this model, we propose a technique for the handling of the congestion constraint, i.e. the fact that the pedestrian density cannot exceed a maximal density corresponding to contact between pedestrians. In a first step, we propose a singularly perturbed pressure relation which models the fact that the pedestrian velocity is considerably reduced, if not blocked, at congestion. In a second step, we carry over the singular limit into the model and show that abrupt transitions between compressible flow (in the uncongested regions) to incompressible flow (in congested regions) occur. We also investigate the hyperbolicity of the two-way models and show that they can lose their hyperbolicity in some cases. We study a diffusive correction of these models and discuss the characteristic time and length scales of the instability.

1 Introduction

Crowd modeling and simulation is a challenging problem which has a broad range of applications from public safety to entertainment industries through architectural and urban design, transportation management, etc. Common and crucial needs for these applications are the evaluation and improvement (both quantitatively and qualitatively) of existing models, the derivation of new experimentally-based models and the construction of hierarchical links between these models at the various scales.

The goal of this paper is to propose a phenomenological macroscopic model for pedestrian movement in a corridor. A macroscopic model describes the state of the crowd through locally averaged quantities such as the pedestrian number density, mean velocity, etc. Macroscopic models are opposed to Individual-Based Models (IBM's) which follow the location and state of each agent over time. Macroscopic models provide a description of the system at scales which are large compared to the individuals scale. Although they do not provide the details of the individuals scale, they are computationally more efficient. In particular, their computational cost does not depend on the number of agents, but only on the refinement level of the spatio-temporal discretization. In addition, by comparisons with the experimental data, they give access to large-scale information about the system. This information can provide a preliminary gross analysis of the data, which in turn can be used for building up more refined IBM's. This procedure requires that the link between the microscopic IBM and the macroscopic model has been previously established. Therefore, macroscopic models which can be rigorously derived from IBM's are crucial.

The present work focuses on a one-dimensional model of pedestrian traffic in corridors. This setting has several advantages:

- 1. It makes the problem essentially one-dimensional and is a preliminary step for the development of more complex multi-dimensional problems. The present work will consider that pedestrian traffic occurs on discrete lanes. This approximation can be viewed as a kind of discretization of the actual two-dimensional dynamics. It prepares the terrain for the development and investigation of truly two-dimensional models.
- 2. We can build up on previous experience in the field of traffic flow models. Our approach relies on the Aw-Rascle model of traffic flow [3], which has been proven an excellent model for traffic flow engineering [42]. In the present work, this approach will be extended to two-way multi-lane traffic flow of pedestrians.
- 3. It is easier to collect well-controlled experimental data in corridors than in open space (see for instance [34]).

4. The relation of the macroscopic model to a corresponding microscopic IBM is more easily established in the one-dimensional setting. In [2], it has been proven that the Aw-Rascle model can be derived from a microscopic Follow-the-Leader model of car traffic. The proof uses a Lagrangian formulation of the Aw-Rascle model. The correspondence between the Lagrangian formulation and the IBM cannot be carried over to the two dimensional case, because of the very special structure of the Lagrangian model in one-dimension.

The most widely used models of pedestrian traffic are IBM's. Several families of models have been developed. Rule based models [38] have been used in particular for the development of games and virtual reality, with several possible levels of description. But their aim is more to have a realistic appearance rather than really reproducing a realistic behavior. More robust models are needed for example to test and improve the geometry of various types of buildings. Physicists have proposed some models inspired from the fluid simulation methods. In the so-called 'social force' model [18, 20, 21], the equations of motion for each pedestrian have the form of Newton's law where the force is the sum of several terms each representing the 'social force' under consideration. It obviously relies on the analogy existing between the displacement of pedestrians and the motion of particles in a gas. It describes quite well dense crowds, but not the individual trajectories of a few interacting pedestrians. Other approaches have been developed in the framework of cellular automata [9, 16, 31]. In these models, the non-local interactions between pedestrians are made local through the mediation of a virtual floor field. These models also are meant to describe the motion of crowds, not of individuals. Besides, a systematic study of the isotropy of cellular automata models is still lacking. More recently, some geometrical models have been developed. Pedestrians try to predict each others' trajectories, and to avoid collisions [17, 33, 40]. The knowledge of other pedestrians' trajectories depends on the perception that the pedestrian under consideration has, which may vary with time. [35] takes into account the fact that this knowledge is acquired progressively. Another type of perception based on the visual field is proposed in [32]. These models describe well the individual trajectories of a few interacting pedestrians, but it is not obvious yet whether they can handle crowds.

By contrast to microscopic IBM's, macroscopic crowd models are based on the analogy of crowd flow with fluid dynamics. A first approach has been proposed in [22]. In [19], a fluid model is derived from a gas-kinetic model through a moment approach and phenomenological closures. Recently, a similar approach has been proposed in [1]. In [23, 24, 25], a continuum model is derived through optimal control theory and differential games. It leads to a continuity equation coupled with a potential field which describes the velocity of the pedestrians. Other phenomenological models based on the analogy with the Lighthill-Whitham-Richards model of car traffic have been proposed by [4, 10, 11]. In [36, 37], instead of considering a continuous time evolution described by PDE's, the evolution of measures is performed on a discrete time scale. In the present paper, we shall consider a continuous time description. Macroscopic models provide a description of the system at large spatial scales. They can be heuristically justified for a long corridor stretch like a subway corridor, when the spatial inhomogeneities are weak (such as low variations of the density or velocity in the direction of the corridor). Of course, they cannot be used when the spatial inhomogeneities are at the same scale as for instance the mean-interpedestrian distance in the longitudinal direction. In the case of narrow corridors, this mean-interpedestrian distance is larger because there are less pedestrians in a cross-section, and the condition of weak spatial inhomogeneities is more stringent. From a rigorous standpoint, the derivation of macroscopic models from Individual-Based models requires that the number of agents be large, which is obviously questionable in most situations in pedestrians and highway traffic. Still there is a large literature devoted to macroscopic models which seem to provide adequate models for large scale dynamics.

We will be specifically interested in two-way multi-lane traffic flow models with a particular emphasis on the handling of congestions. These points have been previously addressed in [41] for pedestrian counter-flows, [39] for multi-lane traffic and [29, 30] for the treatment of congestions. However, to the best of our knowledge, none of these different features have been included in the same model at the same time. The most difficult point is the treatment of congestions. In the recent approach [29, 30] the congestion constraint (i.e. the limitation of the density by a maximal density corresponding to contact between pedestrians) is enforced by means of convex optimization tools (for IBM's) or techniques borrowed from optimal transportation such as Wasserstein metrics (for continuum models). However, these abstract methods do not leave much space for parameter fitting to data and cannot distinguish between the behavior of pedestrians and say, sheep. Our technique relies on the explicit derivation of the dynamics of congestions, in the spirit of earlier work for traffic [6, 7, 13]. This procedure was initiated in the seminal work [8].

The outline of the paper is as follows. We first present the modeling approach for a one-way one-lane Aw-Rascle model (1W-AR) of pedestrian flow in corridors in section 2. We then successively extend this model into a two-way one-lane Aw-Rascle model (2W-AR) in section 3 and to a two-way multi-lane Aw-Rascle model (ML-AR) in section 4. In each section, we present the corresponding Aw-Rascle model, together with a simplified version of it supposing that the pedestrian desired velocity is constant and uniform. We refer these simplified models as "Constant desired velocity Aw-Rascle" (CAR) models. Therefore, we successively have the 1W-CAR, 2W-CAR and ML-CAR models as Constant desired velocity versions of respectively the 1W-AR, 2W-AR and ML-AR models. The 1W-CAR model can be recast in the form of the celebrated Lighthill-Whitham-Richards (LWR) model of traffic.

Finally, for each of these models, we propose a specific treatment of congestion regions. This treatment consists in introducing a singular pressure in the AR model which tends to infinity as the density approaches the congestion density (i.e. the density at which the agents are in contact to each other). This singularly perturbed pressure relation provides a significant reduction of the flow when the density reaches this maximal density. A small parameter ε controls the thickness of the transition region. In the limit $\varepsilon \to 0$, two phases appear: an uncongested phase where the flow is compressible and a congested phases where the flow is incompressible. The transition between these two phases is abrupt, by contrast to the case where ε stay finite, where this transition is smooth. The location of the transition interface is not given a priori and is part of the unknowns of the limit problem.

Table 1 below provides a summary of the various proposed models and their relations.

One interesting characteristics of two-way models as compared to one-way models is that they may lose their hyperbolicity in situations close to the congestion regime.

	Basic model	Congestion model	Congestion model
		with smooth transition:	with abrupt transition:
		finite ε	$\varepsilon \to 0$
1W-AR	Section	Section	Section
1-way	2.1	2.3.1	2.3.2
1-lane			
1W-CAR	Section	Section	Section
1-way	2.2	2.3.3	2.3.3
1-lane		item (i)	item (ii)
2W-AR	Section	Section	Section
2-way	3.1	3.3.1	3.3.2
1-lane			
2W-CAR	Section	Section	Section
2-way	3.2	3.3.3	3.3.3
1-lane		item (i)	item (ii)
ML-AR	Section	Section	Section
2-way	4.1	4.4.1	4.4.2
multi-lane			
ML-CAR	Section	Omitted	Omitted
2-way	4.3		
multi-lane	<u> </u>		

Table 1: Table of the various models, with some of their characteristics and the sections in which they are introduced. The meaning of the acronyms is as follows: AR='Aw-Rascle model', CAR='Aw-Rascle model with Constant Desired Velocity'. The left column (basic model) refers the general formulation of the model and the middle and right columns, the modified models taking into account the congestion phenomena. The middle column corresponds to a smooth transition from uncongested state to congestion while the right column corresponds to an abrupt phase transition.

Although, this loss of hyperbolicity can be seen as detrimental to the model, the resulting instability may explain the appearance of crowd turbulence at high densities. We note that a loss of (strict) hyperbolicity has already been found in a multi-velocity one-way model [5]. In order to gain insight into this instability, in section 5, we analyze the diffusive perturbation of the two-way Aw-Rascle model with constant desired velocity, and exhibit the typical time scale and growth rate of the so-generated structures. These observables can be used to assess the model and calibrate it against empirical data. In order to illustrate these considerations, we show numerical simulations that confirm the appearance of these large-scale structures which consist of two counter-diffusing crowds. In these simulations, which are presented for illustrative purposes only, in order to explore what kind of structures the lack of hyperbolicity of the model leads to, we assume a smooth pressure-density relation. Thanks to this assumption, we omit to treat the congestion constraint, which is a difficult stiff problem, for which special methods have to be designed

2 One-way one-lane traffic model

2.1 An Aw-Rascle model for one-lane one-way pedestrian traffic

In this section, we construct a one-lane one-way continuum model of pedestrian traffic in corridors. In this model, we will pay a particular attention to the occurrence of congestions. We encode the congestion effect into a constraint of maximal total density. This work is inspired by similar approaches for vehicular traffic, which have been developed in [6, 7, 13].

For that purpose, the building block is a one-lane, one-way Aw-Rascle (1W-AR) model which has been proposed for vehicular traffic flow [3]. This model belongs to the class of second-order models in the sense that it considers that both the density and the velocity are dynamical variables which are subject to time-differential equations. By contrast, first order models use the density as the only dynamical variable and prescribe the density flux as a local function of the density. The Aw-Rascle model with constant desired velocity considered in section 2.2 is an example of a first order model.

Definition 2.1 (1W-AR model) Let $\rho(x,t) \in \mathbb{R}$ the density of pedestrians on the lane, $u \in \mathbb{R}_+$ their velocity, $w(x,t) \in \mathbb{R}_+$ the desired velocity of the pedestrian in the absence of obstacles and $p(\rho)$ the velocity offset between the desired and actual velocities of the pedestrian. The 1W-AR model is written:

$$\partial_t \rho + \partial_x (\rho u) = 0, \tag{1}$$

$$\partial_t(\rho w) + \partial_x(\rho w u) = 0, \tag{2}$$

$$w = u + p(\rho). \tag{3}$$

In this model, the offset $p(\rho)$ is an increasing function of the pedestrian density. By analogy with fluid mechanics, this offset will be often referred to as the pressure, but its physical dimension is that of a velocity.

Using the mass conservation equation, we can see that the desired velocity is a Lagrangian quantity (i.e. is preserved by the flow), in the sense that:

$$\partial_t w + u \partial_x w = 0. \tag{4}$$

It is natural, since the desired velocity is a quantity which is attached to the particles and should move together with the particles at the flow velocity.

This model has been studied in great detail in [3] and proven to derive from a followthe-leader model of car traffic in [2]. Of particular interest is the fact that this model is hyperbolic, with two Riemann invariants. The first one is obviously the desired velocity was (4) testifies. The second one is less obvious but is nothing but the actual flow velocity u. Indeed, from (4) and using (1), we get:

$$\partial_t u + u \partial_x u = -(\partial_t p + u \partial_x p)$$

= $-p'(\rho)(\partial_t \rho + u \partial_x \rho)$
= $p'(\rho)\rho \partial_x u,$

and therefore

$$\partial_t u + (u - p'(\rho)\rho)\partial_x u = 0.$$
(5)

Therefore, information about the fluid velocity propagates with a velocity

$$c_u = u - p'(\rho)\rho. \tag{6}$$

In the reference frame of the fluid, this gives raise to waves moving upstream the flow with a speed equal to $-p'(\rho)\rho$.

Remark 1 We can also consider the evolution of ρu instead of that of u. We obtain from (4) and using (1):

$$\partial_t(\rho u) + \partial_x(\rho u u) = -(\partial_t(\rho p) + \partial_x(\rho p u))$$

= $-\rho(\partial_t p + u\partial_x p)$
= $-\rho \frac{dp}{dt},$ (7)

where we have introduced the material derivative $d/dt = \partial_t + u\partial_x$. This form is motivated by the observation [3] that drivers do not react to local gradients of the vehicle density but rather to their material derivative in the frame of the driver. This modification to standard gas dynamics like models of traffic was crucial in obtaining a cure to the various deficiencies of second order models as observed by Daganzo [12]. Eq. (7) can also be put in the form

$$\partial_t(\rho u) + \partial_x(\rho u w) = -\partial_t(\rho p)$$

= $-\pi'(\rho)\partial_t \rho$
= $\pi'(\rho)\partial_x(\rho u),$ (8)

with

$$\pi(\rho) = \rho p(\rho), \quad \pi'(\rho) = \rho p'(\rho) + p(\rho). \tag{9}$$

We will consider the 1W-AR model as a building block for the pedestrian model. In order to make the connection with a microscopic view of pedestrian flow, we consider a subcase of this model in the section below.

2.2 Constant desired velocity

This one-way Constant Desired Velocity Aw-Rascle (1W-CAR) model assumes that the pedestrians can have only two velocities: either a fixed uniform velocity V which is the same for all pedestrians and does not vary with time ; or zero, indicating that they are immobile. In other words, if because of the high density of obstacles in front, the pedestrians cannot proceed further with the velocity V, they have to stop.

In this case,

$$w = V$$

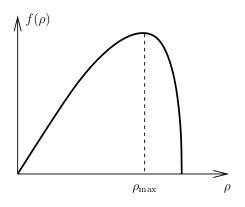


Figure 1: Density flux $f(\rho) = \rho(V - p(\rho))$ as a function of ρ in the 1W-CAR model.

is a fixed value and therefore, the actual flow velocity

$$u = V - p(\rho) \tag{10}$$

is a local function of ρ . This leads to a first-order model where the flux velocity is given as a local prescription of the density.

Definition 2.2 (1W-CAR model) Let $\rho(x,t) \in \mathbb{R}$ the density of pedestrians on the lane, $V \in \mathbb{R}_+$ the (constant) desired velocity of pedestrians and $p(\rho)$ the pressure. The 1W-CAR model is written:

$$\partial_t \rho + \partial_x (\rho (V - p(\rho))) = 0. \tag{11}$$

We denote by $f(\rho) = \rho(V - p(\rho))$ the mass flux. The quantity $p(\rho)$ being an increasing function of ρ , $f(\rho)$ has a concave shape (and is actually concave if $\rho p(\rho)$ is convex), which is consistent with classical first-order traffic models such as the Lighthill-Whitham-Richards (LWR) model [28]. Figure 1 provides a graphical view of $f(\rho)$. It is interesting to note that the original 1W-AR model can be viewed as a LWR model with a driver-dependent flux function $f(\rho, w) = \rho(w - p)$ where w is the driver dependent parameter, and consequently moves with the flow speed. It follows that the LWR is a useful lab to test concepts ultimately applying to the 1W-AR model. However, some of the features of the LWR model are too simple (such as the conservation of the maxima and minima of ρ) and a realistic description of the dynamics requires more complex models such as the 1W-AR model.

It is also instructive to write the 1W-CAR model as a second order model, like the 1W-AR model. Indeed, using (8) and (10), we can write (11) as:

$$\partial_t \rho + \partial_x (\rho u) = 0, \tag{12}$$

$$\partial_t(\rho u) + \partial_x(\rho u V) = \pi'(\rho)\partial_x(\rho u). \tag{13}$$

Conversely, if ρ and u are solutions of this model, using the fact that V is a constant together with eq. (12) to modify the second term of (13), and using the r.h.s. of eq. (8) to modify the r.h.s of (13), we find, :

$$\partial_t(\rho(p+u-V)) = 0.$$

Therefore, if (10) is satisfied initially, it is satisfied at all times and we recover (11).

Remark 2 The 1W-CAR model in the form (12), (13) has an interesting interpretation in terms of microscopic dynamics, when the pedestrians have two velocity states, the moving one with velocity V and the steady one, with velocity 0. Indeed, denoting by g(x,t) the density of moving pedestrians and by s(x,t) that of steady pedestrians, we have

 $\rho = g + s.$

Because the moving pedestrians move with velocity V, we can write the pedestrian flux ρu as

$$\rho u = Vg. \tag{14}$$

Since by (11), $\rho u = \rho(V - p(\rho))$, we deduce that

$$g = \rho(1 - \frac{p(\rho)}{V}), \quad s = \rho \frac{p(\rho)}{V}.$$

Not surprisingly, the offset velocity scaled by the particle velocity is nothing but the proportion of steady particles and it is completely determined by the total density ρ .

We deduce from (14) that system (12), (13) can be rewritten in the form:

$$\partial_t(g+s) + \partial_x(Vg) = 0, \tag{15}$$

$$\partial_t (Vg) + \partial_x (V^2g) = V\pi'(\rho)\partial_x g, \tag{16}$$

Dividing (16) by V and subtracting to (15), we find:

$$\partial_t g + \partial_x (Vg) = \pi'(\rho) \partial_x g,$$

$$\partial_t s = -\pi'(\rho) \partial_x g.$$

Thus, the term $\pi'(\rho)\partial_x g$ represents the algebraic transfer rate from immobile to moving particles, while $-\pi'(\rho)\partial_x g$ represents the opposite transfer. Therefore, this model assumes that the pedestrians decide to stop or become mobile again, based not only on local observation of the surrounding density, but on the observation of their gradients. More precisely, keeping in mind that $\pi'(\rho)$ and V have the same sign, the transfer rate from the immobile to moving state is positive if the moving particle density increases in the downstream direction, indicating a lower congestion. Symmetrically, the transfer rate from the moving to immobile state increases if the moving particle density decreases in the downstream direction, indicating an increase of congestion. These evaluations of the variation of the moving particle density derivative are weighted by increasing functions of the density, meaning that the reactions of the pedestrians to their environment are faster if the density is large.

We now turn to the introduction of the density constraint in the 1W-AR or 1W-CAR models.

2.3 Introduction of the maximal density constraint in the 1W-AR model

The maximal density constraint (also referred to below as the congestion constraint) is implemented in the expression of the velocity offset or pressure p. Two ways to achieve this goal are proposed.

In the first one, p is a smooth function of the particle density which blows-up at the approach of the maximal allowed density ρ^* .

In the second one, congestion results in an incompressibility constraint which produces non-local effects with infinite speed of propagation of information. In congested regions, the pressure is no longer a function of the density but becomes implicitly determined by the incompressibility constraint. The transition from uncongested to congested regions is abrupt and appears as a kind of phase transition. This second approach can be realized as an asymptotic limit of the first approach where compression waves (or acoustic waves by analogy with gas dynamics) propagate at larger and larger speeds (so-called low Machnumber limit).

Below, we successively discuss these two strategies. Then, we specifically consider the introduction of the congestion constraint within the 1W-CAR model.

2.3.1 Congestion model with smooth transitions between uncongested and congested regions

To implement the congestion constraint, we will highly rely on previous work [6, 7, 13], where this constraint has been implemented in the 1W-AR model. We take a convex function $p(\rho)$ such that p(0) = 0, $p'(0) \ge 0$ and $p(\rho) \to \infty$ as $\rho \to \rho^*$. More explicitly, we can choose for instance for the pressure:

$$p(\rho) = p^{\varepsilon}(\rho) = P(\rho) + Q^{\varepsilon}(\rho), \qquad (17)$$

$$P(\rho) = M\rho^m, \quad m > 1, \tag{18}$$

$$Q^{\varepsilon}(\rho) = \frac{\varepsilon}{\left(\frac{1}{\rho} - \frac{1}{\rho^*}\right)^{\gamma}}, \quad \gamma > 1.$$
(19)

 $P(\rho)$ is the background pressure of the pedestrians in the absence of congestion (and is taken in the form of an isentropic gas dynamics equation of state). Q^{ε} is a correction which turns on when the density is close to congestion (i.e. $\varepsilon \ll 1$ is a small quantity), and modifies the background pressure to have it match the congestion condition $p(\rho) \to \infty$ as $\rho \to \rho^*$.

Indeed, as long as $\rho - \rho_*$ is not too small, the denominator in (19) is finite and $Q^{\varepsilon}(\rho)$ is of order ε . Thus the pressure p is dominated by the P term. However, a crossover occurs when

$$\left(\frac{1}{\rho} - \frac{1}{\rho^*}\right)^{\gamma} \sim \varepsilon,$$

i.e. when

$$\rho^* - \rho \sim \rho \rho^* \varepsilon^{1/\gamma}. \tag{20}$$

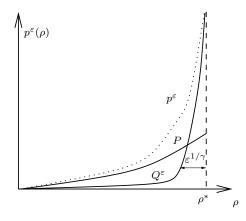


Figure 2: Schematic representation of Q^{ε} , P, and $p^{\varepsilon} = P + Q^{\varepsilon}$, as a function of ρ .

Thus in a density range near ρ^* which scales as $\varepsilon^{1/\gamma}$, the correction $Q^{\varepsilon}(\rho)$ becomes of order unity.

This is represented schematically on Figure 2. Note that the precise shape of the term $\left(\frac{1}{\rho}-\frac{1}{\rho^*}\right)^{\gamma}$ is not important, as it does not contribute to the pressure law, except in a narrow region close to congestion. The chosen expression ensures that $Q^{\varepsilon}(\rho = 0) = 0$, and that it becomes significant in the vicinity of ρ^* only. Note also that Q^{ε} is an increasing function of ρ , in order to keep the problem hyperbolic.

The pressure singularity at $\rho = \rho^*$ ensures that the congestion density ρ^* cannot be exceeded. Indeed, let us consider a closed system (e.g. the system is posed on an interval [a, b] with periodic boundary conditions) for simplicity. Let u_0 and w_0 be the initial conditions and suppose that they satisfy

$$0 \le u_{\rm m} \le u_0 \le u_{\rm M}, \quad 0 \le w_{\rm m} \le w_0 \le w_{\rm M},$$

for some constants $u_{\rm m}$, $u_{\rm M}$, $w_{\rm m}$, $w_{\rm M}$. Then, [3] notices that, at any time, u and w satisfy the same estimates:

$$0 \le u_{\rm m} \le u(x,t) \le u_{\rm M}, \quad 0 \le w_{\rm m} \le w(x,t) \le w_{\rm M}, \quad \forall (x,t) \in [a,b] \times \mathbb{R}_+.$$
(21)

In other words, this estimate defines an invariant region of the system. It follows from the fact that, u and w being the two Riemann invariants, they are transported by the characteristic fields (see eqs. (5), (4)) and therefore, satisfy the maximum principle. From (21), we deduce that $w - u = p(\rho) \leq w_{\rm M} - u_{\rm m}$, and we also have that $p(\rho) \geq 0$ at all times. Let p^{-1} be the inverse function of p. Since p maps $[0, \rho^*)$ increasingly to \mathbb{R}_+ , then p^{-1} maps increasingly \mathbb{R}_+ onto $[0, \rho^*)$, from which the estimate $\rho \leq p^{-1}(w_{\rm M} - u_{\rm m}) < \rho^*$ follows. This indeed shows that the constraint $\rho < \rho^*$ is satisfied at all times. From the estimate (21), we also see that u cannot become negative, so that the estimate $w \geq p(\rho)$ is also satisfied at all times.

With this ε -dependent pressure, the 1W-AR model becomes a perturbation problem,

written as follows:

$$\partial_t \rho^\varepsilon + \partial_x (\rho^\varepsilon u^\varepsilon) = 0, \tag{22}$$

$$\partial_t (\rho^\varepsilon w^\varepsilon) + \partial_x (\rho^\varepsilon w^\varepsilon u^\varepsilon) = 0, \tag{23}$$

$$w^{\varepsilon} = u^{\varepsilon} + p^{\varepsilon}(\rho^{\varepsilon}). \tag{24}$$

The next section investigates the formal $\varepsilon \to 0$ limit.

2.3.2 Congestion model with abrupt transitions between uncongested and congested regions

In the limit $\varepsilon \to 0$, the uncongested motion remains unperturbed until the density hits the exact value ρ^* . Once this happens, congestion suddenly turns on and modifies the dynamics abruptly. In the uncongested regions, the flow is compressible ; it becomes incompressible at the congestion density ρ^* . Therefore, in the limit $\varepsilon \to 0$, the abrupt transition from uncongested motion (when $\rho < \rho^*$) to congested motion (when $\rho = \rho^*$) corresponds to the crossing of a phase transition between a compressible to an incompressible flow regime.

In the limit $\varepsilon \to 0$, the arguments of [6, 7, 13] can be easily adapted. Suppose that $\rho^{\varepsilon} \to \rho < \rho^*$. In this case, $Q^{\varepsilon}(\rho^{\varepsilon}) \to 0$ and we recover an 1W-AR model associated to the pressure $P(\rho)$:

$$\partial_t \rho^0 + \partial_x (\rho^0 u^0) = 0, \tag{25}$$

$$\partial_t(\rho^0 w^0) + \partial_x(\rho^0 w^0 u^0) = 0, (26)$$

$$w^0 = u^0 + P(\rho^0). (27)$$

If on the other hand, $\rho^{\varepsilon} \to \rho^*$, then $Q^{\varepsilon}(\rho^{\varepsilon}) \to \overline{Q}$ with $0 \leq \overline{Q} \leq w_{\mathrm{M}}$. Therefore, the total pressure is such that $p^{\varepsilon}(\rho^{\varepsilon}) \to \overline{p}$ with $P(\rho^*) \leq \overline{p}$. In this case, the model becomes incompressible:

$$\partial_x u^0 = 0, \tag{28}$$

$$\partial_t w^0 + u^0 \partial_x w^0 = 0, (29)$$

$$w^0 = u^0 + \bar{p}, \quad \text{with} \quad P(\rho^*) \le \bar{p}. \tag{30}$$

Note that in this congested region, the density does not vary (it is equal to ρ^*) and cannot determine the pressure anymore. Indeed, the functional relation between the density and the pressure is broken and \bar{p} may be varying with x even though ρ does not. The spatial variations of \bar{p} compensate exactly (through (30)) the variations of w^0 , in such a way that all the pedestrians, whatever their desired velocity is, move at the same speed in the congestion region.

This can also be seen when taking the limit $\varepsilon \to 0$ in (5). Indeed, if $\rho^{\varepsilon} \to \rho^*$ with $p^{\varepsilon}(\rho^{\varepsilon})(=w^{\varepsilon}-u^{\varepsilon})$ staying finite, then $\rho^{\varepsilon}-\rho^*=O(\varepsilon^{1/\gamma})$ (see (20)) and $dp^{\varepsilon}/d\rho \sim \varepsilon^{-1/\gamma} \to \infty$. Therefore, in the congested regime, the derivative of the pressure with respect to the density becomes infinite. Inserting this in (5) shows that $\partial_x u^{\varepsilon} \to 0$. This ensures that all the pedestrians move at the same speed. Simultaneously, this blocks any further increase of the density, which cannot become larger than ρ^* . Indeed, the mass conservation equation (1) tells us that

$$\frac{d}{dt}\rho^{\varepsilon} = \partial_t \rho^{\varepsilon} + u^{\varepsilon} \partial_x \rho^{\varepsilon} = -\rho^{\varepsilon} \partial_x u^{\varepsilon},$$

and consequently, if $\partial_x u^{\varepsilon} \to 0$, any further increase of the density is impeded.

In the general case, we expect that the two limit regimes coexist. The congested region may appear anywhere in the flow, depending on the initial conditions. Congestion regions must be connected to uncongested regions by interface conditions. Across these interfaces, ρ and ρw , which are conserved quantities obey the Rankine-Hugoniot relations. The quantity w, which is thought of as the (locally averaged) pedestrians' desired velocity is modified across the interfaces through these relations. However, the bounds (21) are preserved (see [3]).

Connecting congested and uncongested regions is a delicate problem which has been investigated in [6] by a careful inspection of Riemann problem solutions. Specifically, [6] treats the special case M = 0 in (17)-(19). The present choice of the pressure (17)-(19) is slightly different: in the limit $\varepsilon \to 0$, it produces a non-zero pressure in the uncongested region, while [6] considers that uncongested regions are pressureless in this limit. Pressureless gas dynamics develops some unpleasant features (such as the occurrence of vacuum, weak instabilities, and so on). Keeping a non-zero pressure in the uncongested region in the limit $\varepsilon \to 0$ allows to bypass some of these problems and represents an improvement over [6]. Of course, the precise choice of m and M must be fitted against experimental data.

We do not attempt to derive interface conditions between uncongested and congested regions for the present choice of the pressure. Indeed, the perturbation problem (22)-(24), even with a small value of ε is easier to treat numerically than the connection problem between the two models (25)-(27) and (28)-(30). Therefore, we will not regard the limit model as a numerically effective one, but rather, as a theoretical limit which provides some useful insight. Still, the numerical treatment of the perturbation problem requires some care. Of particular importance is the development of Asymptotic-Preserving schemes, i.e. of schemes that are able to capture the correct asymptotic limit when $\varepsilon \to 0$. This is not an easy problem because of the blow up of the pressure near ρ^* . Indeed, due to the blow up of the characteristic speed in (5), the CFL stability condition of a classical explicit shock-capturing method leads to a time-step constraint of the type $\Delta t = 0(\varepsilon^{1/\gamma}) \to 0$ as $\varepsilon \to 0$. For this reason, classical explicit shock-capturing methods cannot be used to explore the congestion constraint when $\varepsilon \to 0$ and Asymptotic-Preserving schemes are needed.

Another reason for considering the perturbation problem (22)-(24) instead of the limit model is that the congestion may appear gradually rather than like an abrupt phase transition from compressible to incompressible motion. In particular, for large pedestrian concentrations, some erratic motions occur (this is referred to as crowd turbulence) and might be modeled by a suitable (may be different) choice of the perturbation pressure Q^{ε} .

2.3.3 Introduction of the congestion constraint in the constant desired velocity 1W-CAR model

(i) Congestion model with smooth transitions. The smooth pressure relations (17)-(19) can be used for the 1W-CAR model. Because ρ now satisfies a convection equation:

$$\partial_t \rho + (V - (\rho p)'(\rho))\partial_x \rho = 0,$$

the initial bounds are preserved. Indeed, suppose that

$$0 \le \rho_{\rm m} \le \rho_0 \le \rho_{\rm M} < \rho^*,$$

for some constants $\rho_{\rm m}$, $\rho_{\rm M}$, then, at any time, ρ satisfy the same estimates.

$$0 \le \rho_{\rm m} \le \rho(x,t) \le \rho_{\rm M} < \rho^*, \quad \forall (x,t) \in [a,b] \times \mathbb{R}_+.$$

In this way, the constraint $0 \le \rho \le \rho^*$ is always satisfied. However, the fact that the bounds on the density are preserved by the dynamics can be viewed as unrealistic. In real pedestrian traffic, strips of congested and uncongested traffic spontaneously emerge from rather space homogeneous initial conditions. The generation of new maximal and minimal bounds is an important feature of real traffic systems which is not well taken into account in the 1W-CAR model and more generally, in LWR models.

(ii) Congestion model with abrupt transitions. If the limit $\varepsilon \to 0$ is considered, and if the upper bound $\rho_{\rm M} = \rho_{\rm M}^{\varepsilon}$ depends on ε and is such that $\rho_{\rm M}^{\varepsilon} \to \rho^*$, then, some congestion regions can occur. The limit model in the uncongested region does not change, and is given by the single conservation relation (11) with the pressure $p(\rho^0) = P(\rho^0)$. In the congested region, we have $\rho^0 = \rho^*$, which implies $\partial_x u^0 = 0$. In terms of the moving and steady pedestrian densities, the congested regime means that

$$\partial_x g^0 = 0, \qquad s^0 = \rho^* - g^0,$$

i.e. both the steady and moving pedestrian densities are uniform in the congested region.

3 Two-way one-lane traffic model

3.1 An Aw-Rascle model for two-way one-lane pedestrian traffic

The extension of the 1W-AR model to 2-way traffic, denoted by 2W-AR model, may seem rather easy, the 2-way traffic is written as a system of two 1-way models. However, we will see that the mathematical properties of the 2-way models are rather different from their one-way counterpart.

Definition 3.1 (2W-AR model) Let ρ_{\pm} the density of pedestrians, u_{\pm} their velocity, w_{\pm} their desired velocity and p the pressure, with an index + for the right-going pedestrians

and – for the left-going ones. The 2W-AR model for 2-way traffic is written:

$$\begin{aligned} \partial_t \rho_+ &+ \partial_x (\rho_+ u_+) = 0, \\ \partial_t \rho_- &+ \partial_x (\rho_- u_-) = 0, \\ \partial_t (\rho_+ w_+) &+ \partial_x (\rho_+ w_+ u_+) = 0, \\ \partial_t (\rho_- w_-) &+ \partial_x (\rho_- w_- u_-) = 0, \\ w_+ &= u_+ + p(\rho_+, \rho_-), \\ w_- &= -u_- + p(\rho_-, \rho_+). \end{aligned}$$

The coupling of the two flows of pedestrians in the 2W-AR model is through the prescription of the pressures which are functions of the densities of the two species ρ_+ and ρ_- . Our conventions are that the desired velocities w_{\pm} and the velocity offsets $p(\rho_{\pm}, \rho_{\mp})$ are magnitudes, and as such, are positive quantities. The actual velocities u_{\pm} are signed quantities: $u_+ > 0$ for right-going pedestrians and $u_- < 0$ for left-going pedestrians. These conventions explain the different signs in factor of the velocities for (31) and (31). However, we do not exclude that, in particularly congested conditions, the right-going pedestrians may have to go backwards (i.e. to the left) or vice-versa, the left-going pedestrians have to go to the right. Therefore, we do not make any a priori assumption on the sign of u_{\pm} . For obvious symmetry reasons, the same pressure function is used for the two particles, with reversed arguments. The function p is increasing with respect to both arguments since the velocity offset of one of the species increases when the density of either species increases.

Some of the properties of the 1W-AR system extend to the 2W-AR one. For instance, the desired velocities are Lagrangian variables, as they satisfy:

$$\partial_t w_+ + u_+ \partial_x w_+ = 0,$$

$$\partial_t w_- + u_- \partial_x w_- = 0.$$

Unfortunately, the velocities u_+ and u_- do not constitute Riemann invariants any longer because of the coupling induced by the dependence of p upon ρ_+ and ρ_- . For this reason initial bounds on u_+ and u_- are not preserved by the flow, as they were in the case of the 1W-AR model. Since the velocity offsets $p(\rho_+, \rho_-)$ and $p(\rho_-, \rho_+)$ are not bounded a priori, the velocities u_+ and u_- can reverse sign when the velocity offsets are large. This is expected to reflect the fact that a dense crowd moving in one direction may force isolated pedestrians going the other way to move backwards. Of course, such a situation is only expected in close to congestion regimes.

Nonetheless, the evolution of the pedestrian fluxes reflects the same phenomenology as in the one-way case, namely that pedestrians react to the Lagrangian derivative of the pressure, as shown by the following eqs. (which are the 2-way equivalents of eq. (7)):

$$\partial_t(\rho_+ u_+) + \partial_x(\rho_+ u_+ u_+) = -\rho_+ \left(\frac{d}{dt}\right)_+ [p(\rho_+, \rho_-)],\\ \partial_t(\rho_- u_-) + \partial_x(\rho_- u_- u_-) = \rho_- \left(\frac{d}{dt}\right)_- [p(\rho_-, \rho_+)],$$

where the material derivatives $(d/dt)_{\pm} = \partial_t + u_{\pm}\partial_x$ depend on what type of particles is concerned. These equations can also be put in the form (equivalent to (8) for the 1W-AR model):

$$\partial_t(\rho_+ u_+) + \partial_x(\rho_+ u_+ w_+) = \left[p(\rho_+, \rho_-) + \rho_+ \partial_1 p|_{(\rho_+, \rho_-)} \right] \partial_x(\rho_+ u_+) + \rho_+ \partial_2 p|_{(\rho_+, \rho_-)} \partial_x(\rho_- u_-),$$
(31)

$$\partial_t(\rho_- u_-) - \partial_x(\rho_- u_- w_-) = -\left[p(\rho_-, \rho_+) + \rho_- \partial_1 p|_{(\rho_-, \rho_+)}\right] \partial_x(\rho_- u_-) -\rho_- \partial_2 p|_{(\rho_-, \rho_+)} \partial_x(\rho_+ u_+),$$
(32)

where we denote by $\partial_1 p$ and $\partial_2 p$ the derivatives of the function p with respect to its first and second arguments respectively. This form of the equations will be used below for the derivation of the Constant Desired Velocity model.

The 2W-AR model is not always hyperbolic. Before stating the result, we introduce some notations. We define:

$$c_{++} = \partial_1 p(\rho_+, \rho_-), \qquad c_{+-} = \partial_2 p(\rho_+, \rho_-),$$
(33)

$$c_{-+} = \partial_2 p(\rho_-, \rho_+), \qquad c_{--} = \partial_1 p(\rho_-, \rho_+).$$
 (34)

We assume that p is increasing with respect to both arguments, which implies that all quantities defined by (33), (34) are non-negative. This assumption simply means that the pedestrian speed is reduced if the densities of either categories of pedestrians increase. For a given state $(\rho_+, w_+, \rho_-, w_-)$, the fluid velocities are given by:

$$u_{+} = w_{+} - p(\rho_{+}, \rho_{-}), \quad u_{-} = -w_{-} + p(\rho_{-}, \rho_{+})$$

We also define the following velocities

$$c_{u_{+}} = u_{+} - \rho_{+}c_{++}, \quad c_{u_{-}} = u_{-} + \rho_{-}c_{--}.$$

These are the characteristic speeds (6) of the 1W-AR system. Specifically, c_{u_+} is the wave at which information about velocity would propagate in a system of right-going pedestrians without coupling with the left-going ones. A similar explanation holds symmetrically for c_{u_-} .

We now have the following theorem, the proof of which is elementary and left to the reader.

Theorem 3.2 The 2W-AR system is hyperbolic about the state $(\rho_+, w_+, \rho_-, w_-)$ if and only if the following condition holds true:

$$\Delta := (c_{u_+} - c_{u_-})^2 - 4\rho_+ \rho_- c_{+-} c_{-+} \ge 0.$$
(35)

The quantities u_{\pm} are two characteristics velocities of the system. If condition (35) is satisfied, the two other characteristic velocities are

$$\lambda_{\pm} = \frac{1}{2} \left[c_{u_{\pm}} + c_{u_{\pm}} \pm \sqrt{\Delta} \right]. \tag{36}$$

Non-hyperbolicity occurs when the two characteristic velocities c_{u_+} and c_{u_-} of the uncoupled systems are close to each other. In this case, the first term of Δ is close to zero and does not compensate for the second term, which is negative. These conditions happen in particular when both velocities c_{u_+} and c_{u_-} are close to zero, which corresponds to the densities where the fluxes ρ_+u_+ , ρ_-u_- are maximal as functions of the densities ρ_+ , ρ_- respectively. In particular, in the one-way case with constant speed of figure 1, this would correspond to the point ρ_{max} . These conditions correspond to the onset of congestion. Therefore, instabilities linked to the non-hyperbolic character of the model will develop in conditions close to congestion.

The occurrence of regions of non-hyperbolicity is not entirely surprising. The instability of two counter-propagating flows is a common phenomenon in fluid mechanics. In plasma physics, the instability of two counter-propagating streams of charged particles is well known under the two-stream instability. The situation here is extremely similar, in spite of the different nature of the interactions (which are mediated by the long-range Coulomb force in the plasma case).

The occurrence of a non-hyperbolic region is often viewed as detrimental, because in this region, the model is unstable. On the other hand, self-organization phenomena like lane formation or the onset of crowd turbulence cannot be described by an everywhere stable model. For instance, morphogenesis is explained by the occurrence of the Turing instability in systems of diffusion equations. Here, diffusion is not taken into account and the instability originates from a different phenomenon. However, in practice, some small but non-zero diffusion always exists. This diffusion damps the small scale structures but keeps the large scale structures growing. The typical size of the observed structures can be linked to the threshold wave-number below which instability occurs.

Numerical simulations to be presented in a forthcoming work will allow us to determine whether the phenomena which are observed in dense crowds may be explained by this type of instability. In section 5, a stability analysis of a diffusive two-way LWR model will provide more quantitative support to these concepts.

3.2 The constant desired velocity Aw-Rascle model for two-way one-lane pedestrian traffic

To construct the two-way constant desired velocity Aw-Rascle model (2W-CAR) for twoway one-lane pedestrian traffic, we must set

$$w_{+} = w_{-} = V,$$
 (37)

and

$$u_{+} = V - p(\rho_{+}, \rho_{-}), \quad u_{-} = -V + p(\rho_{-}, \rho_{+}).$$
 (38)

This leads to the following model:

Definition 3.3 (2W-CAR model) Let ρ_+ and ρ_- the densities of pedestrians moving to the right and to the left respectively, V the (constant) desired velocity of pedestrians

and p the pressure term. The 2W-CAR model is written:

$$\partial_t \rho_+ + \partial_x (\rho_+ (V - p(\rho_+, \rho_-))) = 0, \tag{39}$$

$$\partial_t \rho_- - \partial_x (\rho_- (V - p(\rho_-, \rho_+))) = 0.$$
 (40)

These are two first-order models coupled by a velocity offset which depends on the two densities.

We can find the same interpretation of this model in terms of moving and steady particles as in the one-way model case. Using (31), (32) and (37), we can write:

$$\partial_t \rho_+ + \partial_x (\rho_+ u_+) = 0, \tag{41}$$

$$\partial_t \rho_- + \partial_x (\rho_- u_-) = 0, \tag{42}$$

$$\partial_t(\rho_+ u_+) + \partial_x(\rho_+ u_+ V) = \left[p(\rho_+, \rho_-) + \rho_+ \partial_1 p|_{(\rho_+, \rho_-)} \right] \partial_x(\rho_+ u_+) + \rho_+ \partial_2 p|_{(\rho_+, \rho_-)} \partial_x(\rho_- u_-),$$
(43)

$$\partial_t(\rho_- u_-) - \partial_x(\rho_- u_- V) = -\left[p(\rho_-, \rho_+) + \rho_- \partial_1 p|_{(\rho_-, \rho_+)}\right] \partial_x(\rho_- u_-) -\rho_- \partial_2 p|_{(\rho_-, \rho_+)} \partial_x(\rho_+ u_+).$$
(44)

Conversely, if ρ_+ , u_+ , ρ_- , u_- are solutions of this model, using the same method as in the one-way case, we easily find that:

$$\partial_t (\rho_{\pm}(p \pm u_{\pm} - V)) = 0.$$

Therefore, if (38) is satisfied initially, it is satisfied at all times and we recover (39), (40).

Now, we denote by $g_{\pm}(x,t)$ the density of the moving particles and by $s_{\pm}(x,t)$ that of the steady particles with a + (respectively a -) indicating the right-going (respectively left-going) pedestrians. Although steady, the pedestrians have a desired motion either to the right or to the left, and we need to keep track of these intended directions of motions. We have

$$\rho_{\pm} = g_{\pm} + s_{\pm} \quad \text{and} \quad \rho_{\pm} u_{\pm} = \pm V g_{\pm}.$$

We deduce that

$$\frac{s_+}{\rho_+} = \frac{p(\rho_+, \rho_-)}{V}, \qquad \frac{s_-}{\rho_-} = \frac{p(\rho_-, \rho_+)}{V}.$$

Therefore, the offset velocities $p(\rho_+, \rho_-)$ and $p(\rho_-, \rho_+)$ scaled by the particle velocity V represent the proportions of the steady particles s^+/ρ_+ and s^-/ρ_- respectively. Now, we can rewrite (41)-(44) as follows:

$$\begin{aligned} \partial_t(g_+ + s_+) + \partial_x(Vg_+) &= 0, \\ \partial_t(g_- + s_-) - \partial_x(Vg_-) &= 0, \\ \partial_t(Vg_+) + \partial_x(V^2g_+) &= \left[p(\rho_+, \rho_-) + \rho_+ \left. \partial_1 p \right|_{(\rho_+, \rho_-)} \right] \partial_x(Vg_+) \\ &- \rho_+ \left. \partial_2 p \right|_{(\rho_+, \rho_-)} \partial_x(Vg_-), \\ \partial_t(Vg_-) - \partial_x(V^2g_-) &= - \left[p(\rho_-, \rho_+) + \rho_- \left. \partial_1 p \right|_{(\rho_-, \rho_+)} \right] \partial_x(Vg_-) + \\ &+ \rho_- \left. \partial_2 p \right|_{(\rho_-, \rho_+)} \partial_x(Vg_+). \end{aligned}$$

By simple linear combinations, this system is equivalent to

$$\begin{split} \partial_t g_+ + \partial_x (Vg_+) &= \left[p(\rho_+, \rho_-) + \rho_+ \left. \partial_1 p \right|_{(\rho_+, \rho_-)} \right] \partial_x g_+ \\ &- \rho_+ \left. \partial_2 p \right|_{(\rho_+, \rho_-)} \partial_x g_-, \\ \partial_t g_- &- \partial_x (Vg_-) = - \left[p(\rho_-, \rho_+) + \rho_- \left. \partial_1 p \right|_{(\rho_-, \rho_+)} \right] \partial_x g_- + \\ &+ \rho_- \left. \partial_2 p \right|_{(\rho_-, \rho_+)} \partial_x g_+, \\ \partial_t s_+ &= - \left[p(\rho_+, \rho_-) + \rho_+ \left. \partial_1 p \right|_{(\rho_+, \rho_-)} \right] \partial_x g_+ + \rho_+ \left. \partial_2 p \right|_{(\rho_+, \rho_-)} \partial_x g_-, \\ \partial_t s_- &= \left[p \right|_{(\rho_-, \rho_+)} + \rho_- \partial_1 p \right|_{(\rho_-, \rho_+)} \right] \partial_x g_- - \rho_- \partial_2 p |_{(\rho_-, \rho_+)} \partial_x g_+. \end{split}$$

Like in the one-way model, we find that the transition rates from the steady to moving states or vice-versa depend on the derivatives of the concentrations of moving pedestrians. Now, both the left and right going pedestrian total densities appear in the expressions of the transitions rates for either species. This is due to the coupling through the pressure term, which depends on both densities.

Like the 2W-AR model, the 2W-CAR model is not always hyperbolic. Using the same notations as in the previous section, we have the:

Theorem 3.4 The 2W-CAR system is hyperbolic about the state (ρ_+, ρ_-) if and only if condition (35) is satisfied. In this case, the two characteristic velocities are given by (36).

This can be seen directly from equations (39) and (40), once they are put under the form

$$\partial_t \left(\begin{array}{c} \rho_+ \\ \rho_- \end{array} \right) + \left(\begin{array}{c} c_{u_+} & -\rho_+ c_{+-} \\ \rho_- c_{-+} & c_{u_-} \end{array} \right) \partial_x \left(\begin{array}{c} \rho_+ \\ \rho_- \end{array} \right) = 0.$$

We refer to the end of section 3.1 for more comments about this property.

3.3 Introduction of the congestion constraint in the 2W-AR model

3.3.1 Congestion model with smooth transitions

It is difficult to make a prescription for the function p. Its expression should be fitted to experimental data. Here we propose a form which allows us to investigate the effects of congestion. We propose:

$$p(\rho_{+},\rho_{-}) = p^{\varepsilon}(\rho_{+},\rho_{-}) = P(\rho) + Q^{\varepsilon}(\rho_{+},\rho_{-}), \quad \text{with} \quad \rho = \rho_{+} + \rho_{-}$$
(45)

$$P(\rho) = M\rho^m, \quad m \ge 1, \tag{46}$$

$$Q^{\varepsilon}(\rho_+,\rho_-) = \frac{\varepsilon}{q(\rho_+)\left(\frac{1}{\rho} - \frac{1}{\rho^*}\right)^{\gamma}}, \quad \gamma > 1.$$

$$(47)$$

The rationale for this formula is as follows. First, in uncongested regime, we expect that the velocity offsets of the right and left going pedestrians are the same, this common offset being a function of the total particle density. Thus, the uncongested flow pressure P given by (46) is a function of ρ only, and has the same shape as in the one-way case. Congestion occurs when the total density ρ becomes close to ρ^* . Therefore, formula (47) resembles (19), except for the prefactor $q(\rho_+)$. With this choice of the pressure, we anticipate that the constraint

$$\rho = \rho_+ + \rho_- \le \rho^*$$

will be satisfied everywhere in space and time, like in the one-way case.

The prefactor $q(\rho_+)$ takes into account the fact that the velocity offset for the majority particle is smaller than that of the minority particle. Therefore, we prescribe q to be an increasing function of ρ_+ . For further usage, we note the following formula, which follows from eliminating $((1/\rho) - (1/\rho^*))^{\gamma}$ between $Q^{\varepsilon}(\rho_+, \rho_-)$ and $Q^{\varepsilon}(\rho_-, \rho_+)$:

$$q(\rho_+) Q^{\varepsilon}(\rho_+, \rho_-) = q(\rho_-) Q^{\varepsilon}(\rho_-, \rho_+).$$

$$\tag{48}$$

It is more convenient to express this formula as

$$\frac{Q^{\varepsilon}(\rho_+,\rho_-)}{Q^{\varepsilon}(\rho_-,\rho_+)} = \frac{q(\rho_-)}{q(\rho_+)},$$

remembering that q is an increasing function. This formula states that the velocity offset for the right and left-going particles are inversely proportional to the ratios of a (function of) the densities. Since q is increasing and taking $\rho_- < \rho_+$ as an example, we deduce that the velocity offset of the right-going particles will be less than that of the left-going particles. In other words, the flow of the majority category of pedestrians is less impeded than that of the minority one. In order to keep $Q^{\varepsilon}(\rho_{\pm}, \rho_{\mp})$ small whenever $\rho < \rho^*$, we require that $q(\rho_{\pm}) = O(1)$ when $\rho_{\pm} < \rho^*$. Physically relevant expressions of $q(\rho_{\pm})$ can be obtained from real experiments. A possible extension, that we will not consider here, would be to have different functions $q_+(\rho_+)$ and $q_-(\rho_-)$. This could model the fact that for example, a crowd heading towards a train platform could be more pushy than the one going in the opposite direction.

The 2W-AR model with ε -dependent pressure becomes a perturbation problem:

$$\begin{split} \partial_t \rho_+^{\varepsilon} &+ \partial_x (\rho_+^{\varepsilon} u_+^{\varepsilon}) = 0, \\ \partial_t \rho_-^{\varepsilon} &+ \partial_x (\rho_-^{\varepsilon} u_-^{\varepsilon}) = 0, \\ \partial_t (\rho_+^{\varepsilon} w_+^{\varepsilon}) &+ \partial_x (\rho_+^{\varepsilon} w_+^{\varepsilon} u_+^{\varepsilon}) = 0, \\ \partial_t (\rho_-^{\varepsilon} w_-^{\varepsilon}) &+ \partial_x (\rho_-^{\varepsilon} w_-^{\varepsilon} u_-^{\varepsilon}) = 0, \\ w_+^{\varepsilon} &= u_+^{\varepsilon} + p^{\varepsilon} (\rho_+^{\varepsilon}, \rho_-^{\varepsilon}), \\ w_-^{\varepsilon} &= -u_-^{\varepsilon} + p^{\varepsilon} (\rho_-^{\varepsilon}, \rho_+^{\varepsilon}). \end{split}$$

3.3.2 Congestion model with abrupt transitions

This case corresponds to the formal limit $\varepsilon \to 0$ of the previous model. Suppose that $\rho^{\varepsilon} \to \rho < \rho^*$. In this case, $Q^{\varepsilon}(\rho_{\pm}^{\varepsilon}, \rho_{\mp}^{\varepsilon}) \to 0$ and we recover a 2W-AR model associated to the pressure $P(\rho)$:

$$\begin{split} \partial_t \rho^0_+ &+ \partial_x (\rho^0_+ u^0_+) = 0, \\ \partial_t \rho^0_- &+ \partial_x (\rho^0_- u^0_-) = 0, \\ \partial_t (\rho^0_+ w^0_+) &+ \partial_x (\rho^0_+ w^0_+ u^0_+) = 0, \\ \partial_t (\rho^0_- w^0_-) &+ \partial_x (\rho^0_- w^0_- u^0_-) = 0, \\ w^0_+ &= u^0_+ + P(\rho^0), \quad u^0_+ \ge 0, \\ w^0_- &= -u^0_- + P(\rho^0), \quad u^0_- \le 0. \end{split}$$

If on the other hand, $\rho^{\varepsilon} \to \rho^*$, then $Q^{\varepsilon}(\rho_+^{\varepsilon}, \rho_-^{\varepsilon}) \to \bar{Q}_+$ and $Q^{\varepsilon}(\rho_-^{\varepsilon}, \rho_+^{\varepsilon}) \to \bar{Q}_-$. Furthermore, following (48), \bar{Q}_+ and \bar{Q}_- are related by:

$$q(\rho_{+}^{0}) \bar{Q}_{+} = q(\rho_{-}^{0}) \bar{Q}_{-}.$$
(49)

Therefore, the total pressure is such that $p^{\varepsilon}(\rho_{+}^{\varepsilon},\rho_{-}^{\varepsilon}) \to \bar{p}_{+}$ and $p^{\varepsilon}(\rho_{-}^{\varepsilon},\rho_{+}^{\varepsilon}) \to \bar{p}_{-}$ with $P(\rho^{*}) \leq \bar{p}_{\pm}$ and \bar{p}_{+} and \bar{p}_{-} related through (49) (with \bar{Q}_{\pm} replaced by $\bar{p}_{\pm} - P(\rho^{*})$).

We stress the fact that \bar{Q}_{\pm} and consequently \bar{p}_{\pm} are <u>not</u> local function of ρ_{+}^{0} , ρ_{-}^{0} (only the ratio $\bar{Q}_{+}/\bar{Q}_{-} = q(\rho_{-}^{0})/q(\rho_{+}^{0})$ is a local function of ρ_{+}^{0} , ρ_{-}^{0}). Indeed the value of \bar{Q}_{\pm} of two different solutions of the model may be different, even if the local values of $(\rho_{+}^{0}, \rho_{-}^{0})$ are the same. Therefore, there is no local function of $(\rho_{+}^{0}, \rho_{-}^{0})$ which can match the value of \bar{Q}_{\pm} .

Then, in this case, the model becomes:

$$\begin{aligned} \partial_t \rho_+^0 + \partial_x (\rho_+^0 u_+^0) &= 0, \\ \partial_t \rho_-^0 + \partial_x (\rho_-^0 u_-^0) &= 0, \\ \partial_t (\rho_+^0 w_+^0) + \partial_x (\rho_+^0 w_+^0 u_+^0) &= 0, \\ \partial_t (\rho_-^0 w_-^0) + \partial_x (\rho_-^0 w_-^0 u_-^0) &= 0, \\ w_+^0 &= u_+^0 + \bar{p}_+ \quad \text{with} \quad P(\rho^*) \leq \bar{p}_+, \\ w_-^0 &= -u_-^0 + \bar{p}_- \quad \text{with} \quad P(\rho^*) \leq \bar{p}_-, \\ \rho_+^0 + \rho_-^0 &= \rho^*, \\ q(\rho_+^0) \left(\bar{p}_+ - P(\rho^*)\right) &= q(\rho_-^0) \left(\bar{p}_- - P(\rho^*)\right). \end{aligned}$$
(50)

Relations (50) and (51) furnish the two supplementary relations which allow us to compute the two additional quantities \bar{p}_+ and \bar{p}_- . The last relation (51) specifies how, at congestion, the left and right going pedestrians share the available space. We see that this sharing relation depends upon the choice of the function q. Obviously, q is an input of the model which must be determined from the experimental measurements. If some flow asymmetry must be taken into account (like if one crowd is more pushy than the other one), different functions $q_+(\rho_+)$ and $q_-(\rho_-)$ can be used.

This model is a system of first-order differential equations in which the fluxes are implicitly determined by the constraint (50). As a consequence of this constraint, the total particle flux $\rho_+^0 u_+^0 + \rho_-^0 u_-^0$ is constant within the congestion region. We note the difference between this constrained model and the constrained 1W-AR model (see section 2.3.2). In the 1W-AR model, there was a single unknown congestion pressure \bar{p} and a single density constraint $\rho = \rho^*$. In the 2W-AR model, there are two congestion pressures \bar{p}_+ and \bar{p}_- , which play a similar role in the dynamics of their associated category of pedestrians. However, there is still a single density constraint, acting on the total density $\rho_+ + \rho_- = \rho^*$. The additional condition which allows for the computation of the two congestion pressures is provided by the 'space-sharing' constraint (51). The two constraints express very different physical requirements and must be combined in order to find the two congestion pressures which, themselves, have a symmetric role.

3.3.3 Introduction of the congestion constraint in the 2W-CAR model

(i) Congestion model with smooth transitions. The smooth pressure relations (45)-(47) can be used for the 2W-CAR model. With this pressure relation, we anticipate that the bound $\rho \leq \rho^*$ is enforced.

(ii) Congestion model with abrupt transitions. If the limit $\varepsilon \to 0$ is considered, then, the limit model in the uncongested region remains of the same form, i.e. is given by (39), (40) with the pressure given by $p(\rho_+^0, \rho_-^0) = P(\rho_+^0 + \rho_-^0)$. In the congested region, using the same arguments as in section 3.3.2, we find that (ρ_+^0, ρ_-^0) satisfies:

$$\partial_t \rho^0_+ + \partial_x (\rho^0_+ (V - \bar{p}_+)) = 0,
\partial_t \rho^0_- - \partial_x (\rho^0_- (V - \bar{p}_-)) = 0,
\rho^0_+ + \rho^0_- = \rho^*,$$
(52)

$$q(\rho_{+}^{0})(\bar{p}_{+} - P(\rho^{*})) = q(\rho_{-}^{0})(\bar{p}_{-} - P(\rho^{*})).$$
(53)

Again, this model gives rise to a system of first order differential equations in which the fluxes are implicitly determined by the constraints (52), (53). As a consequence of this constraint, the total particle flux $\rho_{+}^{0}u_{+}^{0} + \rho_{-}^{0}u_{-}^{0}$ (where $u_{\pm}^{0} = V - \bar{p}_{\pm}$) is constant within the congestion region.

4 Two-way multi-lane traffic model

4.1 A Two-way multi-lane Aw-Rascle model of pedestrians

We now consider a multi-lane model to describe the structure of the flow in the cross sectional direction to the corridor. The models presented so far considered averaged quantities in the cross section of the corridor. However, it is a well observed phenomenon that two-way pedestrian flow presents interesting spontaneous lane structures (see e.g. [9]), with a preferential side depending on sociological behavior: pedestrians show a preference to the right side in western countries, while the preference is to the left in Japan for instance. In order to allow for a description of the cross-section of the flow, we discretize space in this cross-sectional direction and suppose that pedestrians walk along discrete lanes, like cars on a freeway, with lane changing probabilities depending on the state of the downwind flow. In this way, we design a model which may, if the parameters are suitable chosen, exhibit the spontaneous emergence of a structuration of the flow into lanes. We stress however, that the lanes in our model must be viewed as a mere spatial discretization and that spontaneously emerging pedestrian lanes may actually consist of several contiguous discrete lanes of our model.

Let $k \in \mathbb{Z}$ be the lane index. So far, we consider an infinite number of lanes. Of course, there is a maximal number of K lanes and $k \in \{1, \ldots, K\}$. Extra-conditions due to the finiteness of the number of lanes are discarded here for simplicity. For each of the lane, we write a 2W-AR model in the form described in section 3, supplemented by lane-changing source terms.

Definition 4.1 (ML-AR model) For any index $k \in \mathbb{Z}$, let $\rho_{k,\pm}$ the density of pedestrians in the k-th lane, $u_{k,\pm}$ their velocity, $w_{k,\pm}$ their desired velocity and p_k a pressure term, with an index + for the right-going pedestrians and - for the left-going ones. The ML-AR model is given by:

$$\partial_t \rho_{k,+} + \partial_x (\rho_{k,+} u_{k,+}) = S_{k,+},\tag{54}$$

$$\partial_t \rho_{k,-} + \partial_x (\rho_{k,-} u_{k,-}) = S_{k,-}, \tag{55}$$

$$\partial_t(\rho_{k,+} w_{k,+}) + \partial_x(\rho_{k,+} w_{k,+} u_{k,+}) = R_{k,+}, \tag{56}$$

$$\partial_t(\rho_{k,-} w_{k,-}) + \partial_x(\rho_{k,-} w_{k,-} u_{k,-}) = R_{k,-},$$
(57)

$$w_{k,+} = u_{k,+} + p_k(\rho_{k,+}, \rho_{k,-}), \tag{58}$$

$$w_{k,-} = -u_{k,-} + p_k(\rho_{k,-}, \rho_{k,+}).$$
(59)

where $S_{k,\pm}$ and $R_{k,\pm}$ are source terms coming from the lane-changing transition rates.

We allow for different pressure relations in the different lanes, to take into account for instance that the behavior of the pedestrians may be more aggressive in the fast lanes than in the slow ones, or to take into account that circulation along the walls may be different than in the middle of the corridor. This point must be assessed by comparisons with the experiments. We specify the pressure relation in each lane in the form of (45), (47) with parameter values depending on k.

We denote by

$$\rho_k = \rho_{k,+} + \rho_{k,-}$$

the total density on the k-th lane. We assume that the congestion density ρ^* is the same for all lanes (this assumption can obviously be relaxed).

4.2 Interaction terms in the multi-lane model

We assume that pedestrians prefer to change lane than to reduce their speed, i.e. they change lane if they feel that the offset velocity of their lane (i.e. $p_k(\rho_{k,+}, \rho_{k,-})$ in the case of right-going pedestrians on lane k) increases. If facing such an increase, rightgoing pedestrians change from lane k to lanes $k \pm 1$ (not changing their direction of motion) with rates $\lambda_{k\to k\pm 1}^+$. Similarly, these rates are $\lambda_{k\to k\pm 1}^-$ for left-going pedestrians. These rates increase with the value of $(d/dt)_{k,+}(p_k(\rho_{k,+}, \rho_{k,-}))$ for $\lambda_{k\to k\pm 1}^+$ and with $(d/dt)_{k,-}(p_k(\rho_{k,-}, \rho_{k,+}))$ for $\lambda_{k\to k\pm 1}^-$ to indicate that the lane changing probability is increased when an increase of the downstream density is detected. We have denoted by $(d/dt)_{k,\pm}$ the material derivatives for particles moving on the k-th lane in the positive or negative direction: $(d/dt)_{k,\pm} = \partial_t + u_{k,\pm}\partial_x$. Strongly congested lanes do not attract new pedestrians. Therefore, $\lambda_{k\to k+1}^+$ is also a decreasing functions of ρ_{k+1} which vanishes at congestion, when $\rho_{k+1} = \rho^*$. Similarly, $\lambda_{k\to k+1}^-$ is decreasing with ρ_{k+1} and vanishes at congestion $\rho_{k+1} = \rho^*$ and $\lambda_{k\to k-1}^{\pm}$ decreases with ρ_{k-1} and vanishes at congestion $\rho_{k-1} = \rho^*$.

Given these assumptions on the transition rates, the lane-changing source terms for the density equations are written:

$$S_{k,\alpha} = \lambda_{k+1\to k}^{\alpha} \rho_{k+1,\alpha} + \lambda_{k-1\to k}^{\alpha} \rho_{k-1,\alpha} - (\lambda_{k\to k+1}^{\alpha} + \lambda_{k\to k-1}^{\alpha})\rho_{k,\alpha}, \quad \alpha = \pm.$$
(60)

It is easy to see that this formulation gives:

$$\sum_{k\in\mathbb{Z}}S_{k,\alpha}=0,\quad \alpha=\pm$$

which implies the balance equation of the total number of particles moving in a given direction:

$$\partial_t \rho_{\alpha} + \partial_x j_{\alpha} = 0, \quad \rho_{\alpha} = \sum_{k \in \mathbb{Z}} \rho_{k,\alpha}, \quad j_{\alpha} = \sum_{k \in \mathbb{Z}} \rho_{k,\alpha} u_{k,\alpha}, \quad \alpha = \pm$$

Concerning the rates $R_{k,\pm}$, we consider that $w_{k,\pm}$ being a Lagrangian quantity, the quantities $\rho_{k,\pm}w_{k,\pm}$ vary according to the same rates as the densities themselves. Hence, we let:

$$R_{k,\alpha} = \lambda_{k+1\to k}^{\alpha} \rho_{k+1,\alpha} w_{k+1,\alpha} + \lambda_{k-1\to k}^{\alpha} \rho_{k-1,\alpha} w_{k-1,\alpha} - (\lambda_{k\to k+1}^{\alpha} + \lambda_{k\to k-1}^{\alpha}) \rho_{k,\alpha} w_{k,\alpha}, \quad \alpha = \pm.$$
(61)

The material derivatives of $w_{k,\pm}$ satisfy:

$$\left(\frac{dw_{k,+}}{dt}\right)_{k,+} := \partial_t w_{k,+} + u_{k,+} \partial_x w_{k,+} = \frac{1}{\rho_{k,+}} (R_{k,+} - w_{k,+} S_{k,+}) =$$

$$= \lambda_{k+1 \to k}^+ \frac{\rho_{k+1,+}}{\rho_{k,+}} (w_{k+1,+} - w_{k,+}) + \lambda_{k-1 \to k}^+ \frac{\rho_{k-1,+}}{\rho_{k,+}} (w_{k-1,+} - w_{k,+}),$$

$$\left(\frac{dw_{k,-}}{dt}\right)_{k,-} := \partial_t w_{k,-} + u_{k,-} \partial_x w_{k,-} = \frac{1}{\rho_{k,-}} (R_{k,-} - w_{k,-} S_{k,-}) =$$

$$= \lambda_{k+1 \to k}^- \frac{\rho_{k+1,-}}{\rho_{k,-}} (w_{k+1,-} - w_{k,-}) + \lambda_{k-1 \to k}^- \frac{\rho_{k-1,-}}{\rho_{k,-}} (w_{k-1,-} - w_{k,-}).$$

The right-hand sides of these equations are not zero because the arrival of pedestrians from different lanes with a different preferred velocity modifies the average preferred velocity.

4.3 The 'constant desired velocity version' of the two-way multilane Aw-Rascle model of pedestrians

To construct the constant desired velocity Aw-Rascle model for two-way multi-lane pedestrian traffic (ML-CAR model), we must set

$$w_{k,+} = w_{k,-} = V, (62)$$

and

$$u_{k,+} = V - p(\rho_{k,+}, \rho_{k,-}), \quad u_{k,-} = -V + p(\rho_{k,-}, \rho_{k,+}).$$
(63)

We can check in this case that $S_{k,\pm}$ and $R_{k,\pm}$ have been defined in a coherent way by (60) and (61), i.e. that they are such that equations (54-55) and (56-57) become equivalent. The corresponding model is written:

Definition 4.2 (ML-CAR model) Let $\rho_{k,\pm}$ the density of pedestrians in the k-th lane, V the constant desired velocity of pedestrian and p_k the pressure term. The ML-CAR model is given by:

$$\partial_t \rho_{k,+} + \partial_x \left(\rho_{k,+} (V - p_k(\rho_{k,+}, \rho_{k,-})) \right) = S_{k,+}, \\ \partial_t \rho_{k,-} - \partial_x \left(\rho_{k,-} (V - p_k(\rho_{k,-}, \rho_{k,+})) \right) = S_{k,-},$$

where $S_{k,\pm}$ is given by (60).

The features of this model are those of the two-way, one-lane CAR model of section 3.2, combined with the features of the source terms $S_{k,\pm}$ as outlined in section 4.2.

4.4 Introduction of the congestion constraint in the multi-lane ML-AR model

4.4.1 Congestion model with smooth transitions

The prescription for the pressure functions p_k are the same as in section 3.3.1, except for a possible k-dependence of the constants, namely:

$$p_{k}(\rho_{k,+},\rho_{k,-}) = p_{k}^{\varepsilon}(\rho_{k,+},\rho_{k,-}) = P_{k}(\rho_{k}) + Q_{k}^{\varepsilon}(\rho_{k,+},\rho_{k,-}),$$

$$P_{k}(\rho_{k}) = M_{k}\rho_{k}^{m_{k}}, \quad m_{k} \ge 1,$$

$$Q_{k}^{\varepsilon}(\rho_{k,+},\rho_{k,-}) = \frac{\varepsilon}{q_{k}(\rho_{k,+})\left(\frac{1}{\rho_{k}} - \frac{1}{\rho^{*}}\right)^{\gamma_{k}}}, \quad \gamma_{k} > 1.$$

With this pressure law, the ML-AR model becomes a perturbation problem. This is indicated by equipping all unknowns with an exponent ε . This pressure relation can be used in the constant desired velocity model of section 4.3 where all particles move with the same speed V.

4.4.2 Congestion model with abrupt transitions

This case corresponds to the formal limit $\varepsilon \to 0$ of the previous model. Suppose that $\rho_k^{\varepsilon} \to \rho_k < \rho^*$. In this case, $Q_k^{\varepsilon}(\rho_{k,+}^{\varepsilon}, \rho_{k,-}^{\varepsilon}) \to 0$ and we recover a ML-AR model associated

to the pressure $P_k(\rho_k)$:

$$\begin{split} \partial_t \rho^0_{k,+} &+ \partial_x (\rho^0_{k,+} \, u^0_{k,+}) = S^0_{k,+}, \\ \partial_t \rho^0_{k,-} &+ \partial_x (\rho^0_{k,-} \, u^0_{k,-}) = S^0_{k,-}, \\ \partial_t (\rho^0_{k,+} \, w^0_{k,+}) &+ \partial_x (\rho^0_{k,+} \, w^0_{k,+} \, u^0_{k,+}) = R^0_{k,+}, \\ \partial_t (\rho^0_{k,-} \, w^0_{k,-}) &+ \partial_x (\rho^0_{k,-} \, w^0_{k,-} \, u^0_{k,-}) = R^0_{k,-}, \\ w^0_{k,+} &= u^0_{k,+} + P_k (\rho^0_{k}), \\ w^0_{k,-} &= -u^0_{k,-} + P_k (\rho^0_{k}). \end{split}$$

If on the other hand, $\rho_k^{\varepsilon} \to \rho^*$, the model becomes:

$$\begin{split} \partial_t \rho^0_{k,+} &+ \partial_x (\rho^0_{k,+} \, u^0_{k,+}) = S^0_{k,+}, \\ \partial_t \rho^0_{k,-} &+ \partial_x (\rho^0_{k,-} \, u^0_{k,-}) = S^0_{k,-}, \\ \partial_t (\rho^0_{k,+} \, w^0_{k,+}) &+ \partial_x (\rho^0_{k,+} \, w^0_{k,+} \, u^0_{k,+}) = R^0_{k,+}, \\ \partial_t (\rho^0_{k,-} \, w^0_{k,-}) &+ \partial_x (\rho^0_{k,-} \, w^0_{k,-} \, u^0_{k,-}) = R^0_{k,-}, \\ w^0_{k,+} &= u^0_{k,+} + \bar{p}_{k,+} \quad \text{with} \quad P(\rho^*) \leq \bar{p}_{k,+}, \\ w^0_{k,-} &= -u^0_{k,-} + \bar{p}_{k,-} \quad \text{with} \quad P(\rho^*) \leq \bar{p}_{k,-}, \\ \rho^0_{k,+} &+ \rho^0_{k,-} = \rho^*, \\ q_k (\rho^0_{k,+}) \left(\bar{p}_{k,+} - P_k(\rho^*) \right) = q_k (\rho^0_{k,-}) \left(\bar{p}_{k,-} - P_k(\rho^*) \right). \end{split}$$

The source terms are unchanged compared to the $\varepsilon > 0$ case, and the interpretation of the model is the same as in section 3.3.2. Performing the limit $\varepsilon \to 0$ in the constant desired velocity model of section 4.3 follows a similar procedure and is left to the reader.

5 Study of the diffusive two-way, one-lane CAR models

In this section, we restrict ourselves to the 2W-CAR model presented in section 3.2 (i.e. without the introduction of the maximal density constraint), and we investigate the stability of a diffusive perturbation of this model. The goal of this section is to show that the addition of a small diffusivity stabilizes the large wave-numbers in the region of state space where hyperbolicity is lacking. The threshold value of the wave-number below which the instability grows can be related to the size of macroscopic structures observed in real crowd flows.

5.1 Theoretical analysis

We consider the following model which is a slight generalization of the 2W-CAR model:

$$\partial_t \rho_+ + \partial_x f(\rho_+, \rho_-) = \delta \,\partial_x^2 \rho_+,\tag{64}$$

$$\partial_t \rho_- - \partial_x f(\rho_-, \rho_+) = \delta \,\partial_x^2 \rho_-. \tag{65}$$

Typically, for the 2W-CAR model, $f(\rho_+, \rho_-) = \rho_+(V - p(\rho_+, \rho_-))$ but we do not restrict ourselves to this simple flux prescription. The assumptions on f are that for fixed ρ_- , the function $\rho_+ \to f(\rho_+, \rho_-)$ has the bell-shaped curve of figure 1, which is characteristic of the LWR flux. For fixed ρ_+ , the function $\rho_- \to f(\rho_+, \rho_-)$ is just assumed decreasing, meaning that the flux of right-going pedestrians is further reduced as the density of leftgoing pedestrians increases. By symmetry, the diffusivities δ are assumed to be the same for the two species of particles. Of course, the diffusivities may depend on the densities themselves, in which case they may be different. But we will discard this possibility here. We denote by

$$\tilde{c}_{++} = \partial_1 f(\rho_+, \rho_-), \qquad \tilde{c}_{+-} = \partial_2 f(\rho_+, \rho_-),
\tilde{c}_{-+} = \partial_2 f(\rho_-, \rho_+), \qquad \tilde{c}_{--} = \partial_1 f(\rho_-, \rho_+).$$

These quantities are related to those defined in section 3.1 for the 2W-AR model by

$$\tilde{c}_{++} = c_{u_+}, \quad \tilde{c}_{+-} = -\rho_+ c_{+-}, \quad \tilde{c}_{--} = -c_{u_-}, \quad \tilde{c}_{-+} = -\rho_- c_{-+}.$$
 (66)

With the assumptions on f, we have that $\tilde{c}_{+-} \leq 0$, $\tilde{c}_{-+} \leq 0$, while \tilde{c}_{++} (resp. \tilde{c}_{--}) decreases from positive to negative values when ρ_+ (resp. ρ_-) increases.

Any state such that (ρ_+, ρ_-) is independent of x is a stationary solution. We study the linearized stability of the system about these uniform steady states. Denoting by (r_+, r_-) its unknowns, the linear system is written:

$$\partial_t r_+ + \tilde{c}_{++} \partial_x r_+ + \tilde{c}_{+-} \partial_x r_- = \delta \,\partial_x^2 r_+,\tag{67}$$

$$\partial_t r_- + \tilde{c}_{-+} \partial_x r_+ + \tilde{c}_{--} \partial_x r_- = \delta \,\partial_x^2 r_-. \tag{68}$$

We look for solutions which are pure Fourier modes of the form $r_{\pm} = \bar{r}_{\pm} \exp i(\xi x - st)$ where \bar{r}_{\pm} is the amplitude of the mode, ξ and s are its wave number and frequency. Inserting the Fourier Ansatz into (67), (68) leads to a homogeneous linear system for $(\bar{r}_{+}, \bar{r}_{-})$. This system has non-trivial solutions if and only if the determinant of the linear system cancels. This results in a relation between s and ξ (the dispersion relation). In this analysis, we restrict to $\xi \in \mathbb{R}$ and are looking for the time stability of the model. We denote by $\lambda = s/\xi$ the phase velocity of the mode.

A given mode remains bounded in time, and therefore stable, if and only if the imaginary part of s is non-positive. In the converse situation, the mode is unstable. The system is said linearly stable about the uniform state (ρ_+, ρ_-) if and only if all the modes are stable for all $\xi \in \mathbb{R}$. In the converse situation, the system is unstable, and it is then interesting to look at the range of wave numbers $\xi \in \mathbb{R}$ which generate unstable modes. The following result follows easily from simple calculations:

Proposition 1 (i) Suppose (ρ_+, ρ_-) are such that the following condition:

$$\Delta := (\tilde{c}_{++} + \tilde{c}_{--})^2 - 4\tilde{c}_{+-}\tilde{c}_{-+} \ge 0, \tag{69}$$

is satisfied, then the uniform steady state with uniform densities (ρ_+, ρ_-) is linearly stable about (ρ_+, ρ_-) . For any given $\xi \in \mathbb{R}$, there exist two modes whose phase velocities $\lambda_{\pm}(\xi)$ are given by

$$\lambda_{\pm}(\xi) = \frac{1}{2} \left[\tilde{c}_{++} - \tilde{c}_{--} - 2i\delta\xi \pm \sqrt{\Delta} \right].$$
 (70)

(ii) Suppose that (ρ_+, ρ_-) are such that (69) is not true. Then, the uniform steady state with uniform densities (ρ_+, ρ_-) is linearly unstable about (ρ_+, ρ_-) . Moreover, we have

$$|\xi| \le \frac{\sqrt{|\Delta|}}{2\delta} \quad \iff \quad \exists \ a \ mode \ such \ that \ Im \ s > 0 \quad (unstable \ mode). \tag{71}$$

The phase velocity is given by

$$\lambda_{\pm}(\xi) = \frac{1}{2} \left[\tilde{c}_{++} - \tilde{c}_{--} - 2i\delta\xi \pm i\sqrt{|\Delta|} \right].$$
 (72)

We note that if (66) is inserted in (69), we recover (35). Therefore, the addition of diffusion does not change the criterion for stability or instability. However, in the unstable case, all modes are unstable for the diffusion-free model (this would correspond to $\delta = 0$ in (71)). The addition of a non-zero diffusivity stabilizes the modes corresponding to the small scales (large ξ). However, the large scale modes (small ξ) remain unstable. We also note that, in the stable case, letting the diffusivity go to zero allows us to recover the characteristic speed of the diffusion-free model (36).

For unstable modes, (72) provides the typical growth rate ν_g : it is equal to the positive imaginary part of $|\xi|\lambda_+$, and given by

$$\nu_g = \frac{\sqrt{|\Delta|}}{2} |\xi| - \delta \xi^2.$$

It is maximal for

$$|\xi| = \frac{\sqrt{|\Delta|}}{4\delta}.$$

Therefore, the typical length scale L_s of the unstable structures is given by the inverse of this wave-number:

$$L_s = \frac{4\delta}{\Delta},$$

because the other modes, having smaller growth rate, will eventually disappear compared to the amplitude of the dominant one. These length scale L_s and time scale $1/\nu_g$ may be related to observations and provide a way to assess the model and calibrate it against empirical data.

5.2 Numerical simulations

In this part, we want to investigate numerically the system (64), (65) and in particular we are interested in the profile of the solutions whether the system is in a hyperbolic region or not.

With this aim, we first fix a flux function $f(\rho_+, \rho_-)$ defined as:

$$f(\rho_+, \rho_-) = \rho_+ \frac{g(\rho_+ + \rho_-)}{\rho_+ + \rho_-},$$
(73)

where g is a flux depending on the total density $\rho = \rho_+ + \rho_-$. We choose for g a simple function increasing on [0, a] and decreasing on [a, 1]:

$$g(x) = \begin{cases} x - \frac{x^2}{2a} & \text{for } 0 \le x \le a \\ \frac{a}{2} - \frac{a(a-x)^2}{2(1-a)^2} & \text{for } a \le x \le 1 \\ 0 & \text{otherwise} \end{cases}$$

Note that here, in order to keep the simulations simple, we choose a much smoother expression for f than the one that was proposed in section 3.3 to enforce the density constraint. As a result, the density here can become larger than $\rho^* = 1$.

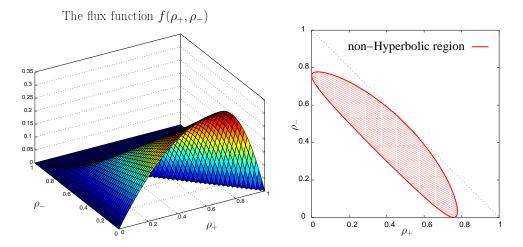


Figure 3: Left figure: the flux function $f(\rho_+, \rho_-)$ (73) used in our simulations. Right figure: the region of non-hyperbolicity (69) of the model, e.g. $\Delta < 0$ in this region.

In the following, we take the maximum of g to be at .7, e.g. a = .7. The function f is a decreasing function of ρ_{-} since g satisfies $g'(x) \leq 1$ and f is zero when the total mass is greater than 1, e.g. $f(\rho_{+}, \rho_{-}) = 0$ if $\rho_{+} + \rho_{-} \geq 1$. We plot the graph of the function f in figure 3 (left). Then, we numerically compute Δ to determine the region where the system is non-hyperbolic (see figure 3, right).

To solve numerically the system (64),(65), we use a central scheme [26]. With this aim, we consider a uniform grid in space $\{x_i\}_i$ ($\Delta x = x_{i+1} - x_i$) on a fixed interval [0, L]along with a fixed time step Δt . We denote by U_i^n the approximation of (ρ_+, ρ_-) on the cell $[x_{i-1/2}, x_{i+1/2}]$ (with $x_{i+1/2} = x_i + \Delta x/2$) at the time $n\Delta t$. The numerical scheme consists of the following algorithm:

$$\frac{U_i^{n+1} - U_i^n}{\Delta t} + \frac{1}{\Delta x} \left(F_{i+1/2} - F_{i-1/2} \right) = \delta \frac{U_{i-1}^n - 2U_i^n + U_{i+1}^n}{\Delta x^2}.$$

Here, $F_{i+1/2}$ denotes the numerical flux at $x_{i+1/2}$ defined as:

$$F_{i+1/2} = \frac{F(U_{i+1/2}^L) + F(U_{i+1/2}^R)}{2} - a_{i+1/2} \frac{U_{i+1/2}^R - U_{i+1/2}^L}{2},$$

where F is the flux of the system $F(\rho_+, \rho_-) = (f(\rho_+, \rho_-), -f(\rho_-, \rho_+))^T$, the vectors $U_{i+1/2}^L$ and $U_{i+1/2}^R$ are respectively the left and right value of (ρ_+, ρ_-) at $x_{i+1/2}$ computed using a MUSCL scheme [27] and $a_{i+1/2}$ is the maximum eigenvalues (36) of the system at x_i and x_{i+1} :

$$a_{i+1/2} = \max(|\lambda_i^{\pm}|, |\lambda_{i+1}^{\pm}|)$$

As initial condition, we use a uniform stationary state (ρ_+, ρ_-) perturbed by stochastic noise:

$$\rho_+(0,x) = \rho_+ + \sigma \epsilon_+(x) \quad , \quad \rho_-(0,x) = \rho_- + \sigma \epsilon_-(x),$$

with $\epsilon_+(x)$ and $\epsilon_-(x)$ two independent white noises and σ the standard deviation of the noise. We use periodic boundary condition for our simulations. The parameters of our simulations are the following: space mesh $\Delta x = 1$, time step $\Delta t = .2$ (CFL= .406), diffusion coefficient $\delta = .4$ and standard deviation of the noise $\sigma = 10^{-2}$. We use periodic boundary conditions.

To illustrate our numerical scheme, we use three different initial conditions. First, we pick two values for (ρ_+, ρ_-) in the hyperbolic region:

$$\rho_+ = .35$$
 , $\rho_- = .3$.

The initial datum is plotted on figure 4 (left). As we can see on figure 4 (right), the solution stabilizes around the stationary state (.35, .3).

For our second simulation, we take (ρ_+, ρ_-) in a non-hyperbolic region:

$$\rho_+ = .5$$
 , $\rho_- = .3$.

The solution does no longer stabilize around the stationary state (.5,.3). On figure 5 (left), we observe the apparition of clusters of high density. Each cluster for ρ_+ faces a cluster for ρ_- . Moreover, in each cluster, the total mass $\rho_+ + \rho_-$ is greater or equal to 1. Therefore the flux in this region is zero. However, due to the diffusion, the solution is not in a stationary state. There is exchange of mass between the clusters. If we run the solution for a long time, only one cluster remains (see figure 5 (right)). In this cluster, we observe that the profile of ρ_+ is concave-down whereas the profile of ρ_- is concave-up. Consequently, the diffusivity makes ρ_+ moving backward and ρ_- moving forward. As a result, all the clusters are moving to the left. However, the concavity of the solution is puzzling. Numerically, it appears that the concavity of ρ_+ and ρ_- depends on the total mass: the density with higher mass is concave-down and the density with lower mass is concave-up. But this property has to be understood analytically.

For the third simulation, we take an initial datum (ρ_+, ρ_-) close to the non-hyperbolic region:

$$\rho_+ = .4$$
 , $\rho_- = .3$.

Indeed, we can see on figure 3 (right) that the point (0.4, 0.3) almost lies at the border of the non-hyperbolic region. The oscillations amplify and clusters of high densities emerge (figure 6, left). However, if we increase the diffusion coefficient, taking $\delta = 2$ instead of $\delta = .4$, then the solution stabilizes around the stationary state (.4, .3) as we observe on figure 6, right. Therefore, a large enough diffusion prevents cluster formation.

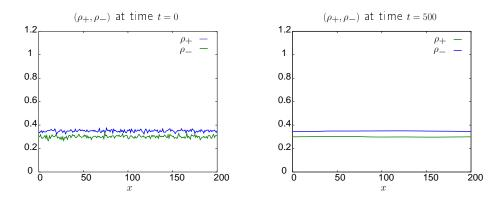


Figure 4: The initial condition (left figure) and the solution at t = 500 unit times. The solution stabilizes around the stationary state (.35, .3).

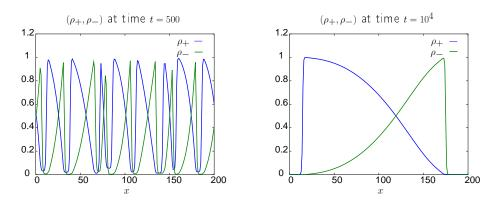


Figure 5: Starting from the initial state (.5, .3), the initial oscillations amplify to create clusters (left figure). After a longer time $(t = 10^4 \text{ unit times})$, only one cluster remains (right figure).

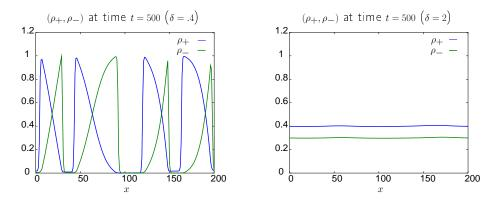


Figure 6: Starting from the initial state (.4, .3), clusters appears once again (left figure). However, if we increase the diffusion coefficient ($\delta = 2$ instead of $\delta = .4$), the solution is stabilizing (right figure).

The simulations are provided for ilfustration purpose only, and explore what kind of structures the lack of hyperbolicity of the model leads to. The experimental evidence of the appearance of clusters is difficult to provide since they must occur (if they occur) at very high densities. Experiments in such high density conditions are not possible for obvious safety reasons. The observation of real crowds shows that pedestrians can still move even at very high densities thanks to the spontaneous organization of the flow into lanes. The simple one-dimensional model that is simulated here cannot account for this feature. However, we conjecture that cluster formation can be impeded in the multi-lane model through the introduction of adequate lane-changing probabilities.

6 Conclusion

In this work, we have presented extensions of the Aw-Rascle macroscopic model of traffic flow to two-way multi-lane pedestrian traffic, with a particular emphasis on the study of the hyperbolicity of the model and the treatment of congestions.

A first important contribution of the present work is that two-way models may lose their hyperbolicity in certain conditions and that this may be linked to the generation of large scale structures in crowd flows. Adding diffusion helps stabilize the small scale structures and favors the development of large scale structures which may be related to observations. We have shown numerical simulations which support this interpretation.

A second contribution of this work is to provide a methodology to handle the congestion constraint in pedestrian traffic models. Congestion effects reflect the fact that the density cannot exceed a limit density corresponding to contact between pedestrians. We have proposed to treat them by a modification of the pressure relation which reduces the pedestrian velocities when the density reaches this maximal density. If this modification occurs on a very small range of densities, then, the model exhibits abrupt transitions between compressible flow (in the uncongested region) and incompressible flow (in the congested region).

Mathematically rigorous proofs that these models respect the upper-bound on the total density are left to future works. Their numerical resolution will require the development specific techniques such as Asymptotic-Preserving methodologies in order to treat the occurrence of congestions. Data learning techniques will then be applied to fit the parameters of the model to experimental data. Other possible extensions of this work are the development of more complex models such as two-dimensional models, kinetic models allowing for a statistical distribution of velocities or crowd turbulence models with weak compressibility near congestion. Finally, the derivation of approximate equations describing the geometric evolution of the transition interface between the uncongested and congested regions would help understanding the dynamics of these interfaces.

References

 S. Al-nasur & P. Kachroo, A Microscopic-to-Macroscopic Crowd Dynamic model, Proceedings of the IEEE ITSC 2006, 2006 IEEE Intelligent Transportation Systems Conference Toronto, Canada, September 17-20 (2006).

- [2] A. Aw, A. Klar, A. Materne, M. Rascle, Derivation of continuum traffic flow models from microscopic follow-the-leader models, SIAM J. Appl. Math., 63 (2002), 259–278. MR1952895 (2003m:35148)
- [3] A. Aw, M. Rascle, Resurrection of second order models of traffic flow, SIAM J. Appl. Math., 60 (2000), 916–938. MR1750085 (2001a:35111)
- [4] N. Bellomo, C. Dogbe, On the modelling crowd dynamics: from scaling to second order hyperbolic macroscopic models, Math. Models Methods Appl. Sci., 18 (2008), 1317–1345. MR2438218 (2009g:92074)
- S. Benzoni-Gavage, R. M. Colombo, An n-populations model for traffic flow, European J. Appl. Math., 14 (2003), 587–612. MR2020123 (2004k:90018)
- [6] F. Berthelin, P. Degond, M. Delitala, M. Rascle, A model for the formation and evolution of traffic jams, Arch. Rat. Mech. Anal., 187 (2008), 185–220. MR2366138 (2008h:90022)
- [7] F. Berthelin, P. Degond, V. Le Blanc, S. Moutari, J. Royer, M. Rascle, A Traffic-Flow Model with Constraints for the Modeling of Traffic Jams, Math. Models Methods Appl. Sci., 18, Suppl. (2008), 1269-1298. MR2438216 (2010f:35233)
- [8] F. Bouchut, Y. Brenier, J. Cortes, J. F. Ripoll, A hierachy of models for two-phase flows, J. Nonlinear Sci., 10 (2000), 639–660. MR1799394 (2001j:76109)
- [9] C. Burstedde, K. Klauck, A. Schadschneider, J. Zittarz, Simulation of pedestrian dynamics using a 2-dimensional cellular automaton, Physica A, 295 (2001), 507– 525. arXiv:cond-mat/0102397
- [10] C. Chalons, Numerical approximation of a macroscopic model of pedestrian flows, SIAM J. Sci. Comput., 29 (2007), 539–555. MR2306257 (2008a:35188)
- [11] R. M. Colombo, M. D. Rosini, *Pedestrian flows and nonclassical shocks*, Math. Methods Appl. Sci., 28 (2005), 1553–1567. MR2158218 (2006b:90009)
- [12] C. Daganzo, Requiem for second order fluid approximations of traffic flow, Transp. Res. B, 29 (1995), 277–286.
- P. Degond, M. Delitala, Modelling and simulation of vehicular traffic jam formation, Kinet. Relat. Models, 1 (2008), 279–293. MR2393278 (2009a:90022)
- [14] P. Degond, J. Hua, L. Navoret, Numerical simulations of the Euler system with congestion constraint, preprint. arXiv:1008.4045
- [15] P. Degond, M. Tang, All speed scheme for the low Mach number limit of the Isentropic Euler equations, Commun. Comput. Phys., 10 (2011), 1-31. arXiv:0908.1929
- [16] R. Y. Guo, H. J. Huang, A mobile lattice gas model for simulating pedestrian evacuation, Physica A, 387 (2008), 580–586.

- [17] S. J. Guy, J. Chhugani, C. Kim, N. Satish, M. C. Lin, D. Manocha, P. Dubey, *Clearpath: Highly parallel collision avoidance for multi-agent simulation*, in ACM SIGGRAPH/Eurographics Symposium on Computer Animation (SCA), pp. 177–187 (2009).
- [18] D. Helbing, A mathematical model for the behavior of pedestrians, Behavioral Science, 36 (1991), 298–310.
- [19] D. Helbing, A fluid dynamic model for the movement of pedestrians, Complex Systems, 6 (1992), 391–415.
- [20] D. Helbing, P. Molnàr, Social force model for pedestrian dynamics, Physical Review E, 51 (1995), 4282–4286.
- [21] D. Helbing, P. Molnàr, Self-organization phenomena in pedestrian crowds in: F. Schweitzer (ed.) Self-Organization of Complex Structures: From Individual to Collective Dynamics, pp. 569–577, Gordon and Breach, London (1997).
- [22] L. F. Henderson, On the fluid mechanics of human crowd motion, Transportation Research, 8 (1974), 509–515.
- [23] S. Hoogendoorn, P. H. L. Bovy, Simulation of pedestrian flows by optimal control and differential games, Optimal Control Appl. Methods, 24 (2003), 153–172. MR1988582 (2004d:93088)
- [24] R. L. Hughes, A continuum theory for the flow of pedestrians, Transportation Research B, 36 (2002), 507–535.
- [25] R. L. Hughes, *The flow of human crowds*, Ann. Rev. Fluid Mech., **35** (2003), 169–182.
- [26] A. Kurganov, E. Tadmor, New high-resolution central schemes for nonlinear conservation laws and convection-diffusion equations, J. Comput. Phys., 160 (2000), 240–282. MR1763829 (2001c:65102)
- [27] R. J. LeVeque, "Finite volume methods for hyperbolic problems", Cambridge University Press (2002).
- [28] M. J. Lighthill, J. B. Whitham, On kinematic waves. I: flow movement in long rivers. II: A theory of traffic flow on long crowded roads, Proc. Roy. Soc., A229 (1955), 281– 345. MR0072605 (17,309e) and MR0072606 (17,310a).
- [29] B. Maury, A. Roudneff-Chupin, F. Santambrogio, A macroscopic crowd motion model of gradient flow type, Math. Models Methods Appl. Sci., 20 (2010), 1787–1821. MR2735914
- [30] B. Maury, J. Venel, A mathematical framework for a crowd motion model, C. R. Acad. Sci. Paris, Ser. I, 346 (2008), 1245–1250. MR2473301 (2009m:91150)

- [31] K. Nishinari, A. Kirchner, A. Namazi, A. Schadschneider, Extended floor field CA model for evacuation dynamics, IEICE Transp. Inf. & Syst., E87-D (2004), 726–732. arXiv:cond-mat/0306262
- [32] J. Ondřej, J. Pettré, A-H. Olivier, S. Donikian, A synthetic-vision based steering approach for crowd simulation, in SIGGRAPH '10 (2010).
- [33] S. Paris, J. Pettré, S. Donikian, Pedestrian reactive navigation for crowd simulation: a predictive approach, Eurographics, 26 (2007), 665–674.
- [34] Pedigree team, *Pedestrian flow measurements and analysis in an annular setup*, in preparation.
- [35] J. Pettré, J. Ondřej, A-H. Olivier, A. Cretual, S. Donikian, Experiment-based modeling, simulation and validation of interactions between virtual walkers, in SCA '09: Proceedings of the 2009 ACM SIGGRAPH/Eurographics Symposium on Computer Animation, pp.189-198 (2009).
- [36] B. Piccoli, A. Tosin, Pedestrian flows in bounded domains with obstacles, Contin. Mech. Thermodyn., 21 (2009), 85-107. arXiv:0812.4390
- [37] B. Piccoli, A. Tosin, Time-evolving measures and macroscopic modeling of pedestrian flow, Arch. Ration. Mech. Anal., 199 (2010), 707–738. arXiv:0811.3383
- [38] C. W. Reynolds, Steering behaviors for autonomous characters, in Proceedings of Game Developers Conference 1999, San Jose, California, pp. 763-782 (1999).
- [39] V. Shvetsov, D. Helbing, Macroscopic dynamics of multi-lane traffic, Phys. Rev. E 59 (1999), 6328-6339. arXiv:cond-mat/9906430
- [40] J. van den Berg, H. Overmars, Planning time-minimal safe paths amidst unpredictably moving obstacles, Int. Journal on Robotics Research 27 (2008), 1274–1294.
- [41] W. G. Weng, S. F. Shena, H. Y. Yuana, W. C. Fana, A behavior-based model for pedestrian counter flow, Physica A 375 (2007), 668–678.
- [42] M. Zhang, A non-equilibrium traffic model devoid of gas-like behavior, Transportation Res. B 36 (2002), 275–290.