# Orienting and separating cubic distance-transitive graphs

### Italo J. Dejter

ABSTRACT. A graph is said to be distance-transitive if its automorphism group acts transitively on ordered pairs of vertices at distance i, for each i > 0. In this paper we deal with finite cubic distance-transitive graphs. While these graphs are classified and very well-understood, since there are only twelve examples, for this very restricted class of graphs, we investigate a property called ultrahomogeneity playing a very important role in logic. Distance-transitive graphs and ultrahomogeneous graphs are very important and worthwhile to investigate. However, to start with, the following question is answered in the affirmative for 7 of the 12 existing cubic distance-transitive graphs G and negatively for the remaining 5: If k is the largest  $\ell$  such that G is  $\ell$ -arc-transitive, is it possible to orient all shortest cycles of G so that each two oppositely oriented (k-1)-arcs of G are just in two corresponding oriented shortest cycles? The answer leads to 7 connected digraphs S(G) in which all oriented shortest cycles of G are minimally "pulled apart" or "separated". Specifically, it is shown that all cubic distance-transitive graphs are  $\{C_g\}_{P_k}$ -ultrahomogeneous, where g= girth, but only the 7 cited G are  $\{\vec{C_g}\}_{\vec{P}_L}$  -ultrahomogeneous digraphs and in each of these 7 digraphs G, the corresponding "separator" digraph  $\mathcal{S}(G)$  is: (a) vertex-transitive digraph of indegree = outdegree = 2, underlying cubic graph and automorphism group as that of G; (b)  $\{\vec{C_g}, \vec{C_2}\}$ -ultrahomogeneous digraph, where  $\vec{C}_g$  = induced oriented g-cycle, with each vertex taken as the intersection of exactly one such  $\vec{C_g}$  and one  $\vec{C_2}$ ; (c) a Cayley digraph. The description of these graphs S(G) is truly beautiful and insightful.

### 1. Preliminaries

We may consider a graph G as a digraph by taking each edge e of G as a pair of oppositely oriented (or O-O) arcs  $\vec{e}$  and  $(\vec{e})^{-1}$  inducing an oriented 2-cycle  $\vec{C}_2$ . Then, fastening  $\vec{e}$  and  $(\vec{e})^{-1}$  allows to obtain precisely the edge e in the graph G. Is it possible to orient all shortest cycles in a distance-transitive graph G so that each two O-O (k-1)-arcs of G are in just two oriented shortest cycles, where k= largest  $\ell$  such that G is  $\ell$ -arc transitive? It is shown below that this is so just for 7 of the 12 cubic distance-transitive graphs G, leading to 7 corresponding minimum connected digraphs  $\mathcal{S}(G)$  in which all oriented shortest cycles of G are "pulled apart" by means of a graph-theoretical operation explained in Section 3 below.

For ultrahomogeneous graphs (resp. digraphs), we refer the reader to [7, 17, 19, 24, 25] (resp. [8, 15, 23]). Given a collection  $\mathcal{C}$  of (di)graphs closed under isomorphisms, a (di)graph G is said to be  $\mathcal{C}$ -ultrahomogeneous (or  $\mathcal{C}$ -UH) if every isomorphism between two induced members of  $\mathcal{C}$  in G extends to an automorphism

of G. If  $C = \{H\}$  is the isomorphism class of a (di)graph H, we say that such a G is  $\{H\}$ -UH or H-UH. In [22], C-UH graphs are defined and studied when C is the collection of either the complete graphs, or the disjoint unions of complete graphs, or the complements of those unions.

Let M be an induced subgraph of a graph H and let G be both an M-UH and an H-UH graph. We say that G is an  $\{H\}_{M}$ -UH graph if, for each induced copy  $H_0$  of H in G and for each induced copy  $M_0$  of M in  $H_0$ , there exists exactly one induced copy  $H_1 \neq H_0$  of H in G with  $V(H_0) \cap V(H_1) = V(M_0)$  and  $E(H_0) \cap E(H_1) = E(M_0)$ . The vertex and edge conditions above can be condensed as  $H_0 \cap H_1 = M_0$ . We say that such a G is tightly fastened. This is generalized by saying that an  $\{H\}_{M}$ -UH graph G is an  $\ell$ -fastened  $\{H\}_{M}$ -UH graph if given an induced copy  $H_0$  of H in G and an induced copy  $M_0$  of M in  $H_0$ , then there exist exactly  $\ell$  induced copies  $H_i \neq H_0$  of H in G such that  $H_i \cap H_0 \supseteq M_0$ , for each  $i = 1, 2, \ldots, \ell$ , with at least  $H_1 \cap H_0 = M_0$ .

Let  $\vec{M}$  be an induced subdigraph of a digraph  $\vec{H}$  and let the graph G be both an  $\vec{M}$ -UH and an  $\vec{H}$ -UH digraph. We say that G is an  $\{\vec{H}\}_{\vec{M}}$ -UH digraph if for each induced copy  $\vec{H}_0$  of  $\vec{H}$  in  $\vec{G}$  and for each induced copy  $\vec{M}_0$  of  $\vec{M}$  in  $\vec{H}_0$  there exists exactly one induced copy  $\vec{H}_1 \neq \vec{H}_0$  of  $\vec{H}$  in G with  $V(\vec{H}_0) \cap V(\vec{H}_1) = V(\vec{M}_0)$  and  $A(\vec{H}_0) \cap \bar{A}(\vec{H}_1) = A(\vec{M}_0)$ , where  $\bar{A}(\vec{H}_1)$  is formed by those arcs  $(\vec{e})^{-1}$  whose orientations are reversed with respect to the orientations of the arcs  $\vec{e}$  of  $A(\vec{H}_1)$ . Again, we say that such a G is tightly fastened. This case is used in the constructions of Section 3.

Given a finite graph H and a subgraph M of H with |V(H)| > 3, we say that a graph G is (strongly fastened)  $SF\{H\}_M$ -UH if there is a descending sequence of connected subgraphs  $M = M_1, M_2, \ldots, M_t \equiv K_2$  such that: (a)  $M_{i+1}$  is obtained from  $M_i$  by the deletion of a vertex, for  $i = 1, \ldots, t-1$  and (b) G is a  $(2^i - 1)$ -fastened  $\{H\}_{M_i}$ -UH graph, for  $i = 1, \ldots, t$ .

This paper deals with the above defined C-UH concepts applied to cubic distance-transitive (CDT) graphs [5]. A list of them and their main parameters follows:

CDT graph $G$	n	d	g	k	$\eta$	a	b	h	κ
Tetrahedral graph $K_4$	4	1	3	2	4	24	0	1	1
Thomsen graph $K_{3,3}$	6	2	4	3	9	72	1	1	2
3-cube graph $Q_3$	8	3	4	2	6	48	1	1	1
Petersen graph	10	2	5	3	12	120	0	0	0
Heawood graph	14	3	6	4	28	336	1	1	0
Pappus graph	18	4	6	3	18	216	1	1	0
Dodecahedral graph	20	5	5	2	12	120	0	1	1
Desargues graph	20	5	6	3	20	240	1	1	3
Coxeter graph	28	4	7	3	24	336	0	0	3
Tutte 8-cage	30	4	8	5	90	1440	1	1	2
Foster graph	90	8	10	5	216	4320	1	1	0
Biggs-Smith graph	102	7	9	4	136	2448	0	1	0

where n= order; d= diameter; g= girth; k= AT or arc-transitivity (= largest  $\ell$  such that G is  $\ell$ -arc transitive);  $\eta=$  number of g-cycles; a= number of automorphisms; b (resp. h) = 1 if G is bipartite (resp. hamiltonian) and = 0 otherwise; and  $\kappa$  is defined as follows: let  $P_k$  and  $\vec{P}_k$  be respectively a (k-1)-path and a directed (k-1)-path (of length k-1); let  $C_g$  and  $\vec{C}_g$  be respectively a cycle and a directed

cycle of length g; then (see Theorem 2 below):  $\kappa=0$ , if G is not  $(\vec{C_g};\vec{P_k})$ -UH;  $\kappa=1$ , if G is planar;  $\kappa=2$ , if G is  $\{\vec{C_g}\}_{\vec{P_k}}$ -UH with g=2(k-1);  $\kappa=3$ , if G is  $\{\vec{C_g}\}_{\vec{P_k}}$ -UH with g>2(k-1).

In Section 2 below, Theorem 1 proves that every CDT graph is an SF  $\{C_g\}_{P_k}$ -UH graph, while Theorem 2 establishes exactly which CDT graphs are not  $\{\vec{C}_g\}_{\vec{P}_k}$ -UH digraphs; in fact 5 of them. Section 3 shows that each of the remaining 7 CDT graphs G yields a digraph S(G) whose vertices are the (k-1)-arcs of G, an arc in S(G) between each two vertices representing corresponding (k-1)-arcs in a common oriented g-cycle of G and sharing just one (k-2)-arc; additional arcs of S(G) appearing in O-O pairs associated with the reversals of (k-1)-arcs of G. Moreover, Theorem 3 asserts that each S(G) is: (a) vertex-transitive digraph of indegree = outdegree = 2, underlying cubic graph and automorphism group as that of G; (b)  $\{\vec{C}_g, \vec{C}_2\}$ -ultrahomogeneous digraph, where  $\vec{C}_g$  = induced oriented cycle, with each vertex taken as the intersection of exactly one such  $\vec{C}_g$  and one  $\vec{C}_2$ ; (c) a Cayley digraph. The structure and surface-embedding topology of these S(G) are studied, [2, 3, 20, 26].

# 2. $(C_q, P_k)$ -UH properties of CDT graphs

**Theorem 1.** Let G be a CDT graph of girth = g, AT = k and of order n. Then, G is an SF  $\{C_g\}_{P_{i+2}}$ -UH graph, for i = 0, 1, ..., k-2. In particular, G is a  $\{C_g\}_{P_k}$ -UH graph and has exactly  $2^{k-2}3ng^{-1}$  g-cycles.

PROOF. We have to see that each CDT graph G with girth = g and AT = k is a  $(2^{i+1}-1)$ -fastened  $\{C_g\}_{P_{k-i}}$ -UH graph, for  $i=0,1,\ldots,k-2$ . In fact, each (k-i-1)-path  $P=P_{k-i}$  of any such G is shared by exactly  $2^{i+1}$  g-cycles of G, for  $i=0,1,\ldots,k-2$ . For example if k=4, then any edge (resp. 2-path, resp. 3-path) of G is shared by 8 (resp. 4, resp. 2) g-cycles of G. This means that a g-cycle G of G shares a G (resp. G and G is an SF G (resp. G is an SF G) G in the proof of Theorem 2 below and on some simple counting arguments for the pertaining numbers of G-cycles. (See also G (11, 12, 13).

Given a CDT graph G, there are just two g-cycles shared by each (k-1)-path. If in addition G is a  $\{\vec{C}_g\}_{\vec{P}_k}$ -UH graph, then there exists an assignment of an orientation for each g-cycle of G, so that the two g-cycles shared by each (k-1)-path receive opposite orientations. We say that such an assignment is a  $\{\vec{C}_g\}_{\vec{P}_k}$ -O-O assignment (or  $\{\vec{C}_g\}_{\vec{P}_k}$ -OOA). The collection of  $\eta$  oriented g-cycles corresponding to the  $\eta$  g-cycles of G, for a particular  $\{\vec{C}_g\}_{\vec{P}_k}$ -OOA will be called an  $\{\eta\vec{C}_g\}_{\vec{P}_k}$ -OOC. Each such g-cycle will be expressed with its successive composing vertices expressed between parentheses but without separating commas, (as is the case for arcs uv and 2-arcs uvw), where as usual the vertex that succeeds the last vertex of the cycle is its first vertex.

**Theorem 2.** The CDT graphs G of girth = g and AT = k that are not  $\{\vec{C}_g\}_{\vec{P_k}}$ -UH digraphs are the graphs of Petersen, Heawood, Pappus, Foster and Biggs-Smith. The remaining 7 CDT graphs are  $\{\vec{C}_g\}_{\vec{P_k}}$ -UH digraphs.

PROOF. Let us consider the case of each CDT graph sequentially. The graph  $K_4$  on vertex set  $\{1,2,3,0\}$  admits the  $\{4\,\vec{C}_3\}_{\vec{P}_2}$ -OOC  $\{(123),(210),(301),(032)\}$ . The graph  $K_{3,3}$  obtained from  $K_6$  (with vertex set  $\{1,2,3,4,5,0\}$ ) by deleting the edges of the triangles (1,3,5) and (2,4,0) admits the  $\{9\,\vec{C}_4\}_{\vec{P}_3}$ -OOC  $\{(1234),(3210),(4325),(1430),(2145),(0125),(5230),(0345),(5410)\}$ . The graph  $Q_3$  with vertex set  $\{0,\ldots,7\}$  and edge set  $\{01,23,45,67,02,13,46,57,04,15,26,37\}$  admits the  $\{6\,\vec{C}_4\}_{\vec{P}_3}$ -OOC  $\{(0132),(1045),(3157),(2376),(0264),(4675)\}$ .

The Petersen graph Pet is obtained from the disjoint union of the 5-cycles  $\mu^{\infty} = (u_0u_1u_2u_3u_4)$  and  $\nu^{\infty} = (v_0v_2v_4v_1v_3)$  by the addition of the edges  $(u_x, v_x)$ , for  $x \in \mathbf{Z}_5$ . Apart from the two 5-cycles given above, the other 10 5-cycles of Pet can be denoted by  $\mu^x = (u_{x-1}u_xu_{x+1}v_{x+1}v_{x-1})$  and  $\nu^x = (v_{x-2}v_xv_{x+2}u_{x+2}u_{x-2})$ , for each  $x \in \mathbf{Z}_5$ . Then, the following sequence of alternating 5-cycles and 2-arcs starts and ends up with opposite orientations:

$$\mu_{-}^{2} u_{3}u_{2}u_{1} \quad \mu_{+}^{\infty} u_{0}u_{1}u_{2} \quad \mu_{-}^{1} u_{2}v_{2}v_{0} \quad \nu_{-}^{0} v_{3}u_{3}u_{2} \quad \mu_{+}^{2},$$

where the subindexes  $\pm$  indicate either a forward or backward selection of orientation and each 2-path is presented with the orientation of the previously cited 5-cycle but must be present in the next 5-cycle with its orientation reversed. Thus, Pet cannot be a  $\{\vec{C}_5\}_{\vec{P}_3}$ -UH digraph.

Another way to see this is via additional information for Pet obtained through the following restricted table (to be completed from the 4 shown heading 5-cycles to an extended table containing the whole 12 by manipulating mod 5 on the symbols  $\neq \infty$ ):

$$\begin{array}{ll} \mu^{\infty}\!:\!(+\mu_{0}^{1},\!+\mu_{0}^{2},\!+\mu_{0}^{3},\!+\mu_{0}^{4},\!+\mu_{0}^{0}), & \nu^{\infty}\!:\!(+\nu_{0}^{2},\!+\nu_{0}^{4},\!+\nu_{0}^{1},\!+\nu_{0}^{3},\!+\nu_{0}^{0}), \\ \mu^{0}:\!(+\mu_{4}^{\infty},\!+\nu_{3}^{3},\!-\nu_{1}^{4},\!-\nu_{1}^{4},\!+\nu_{2}^{2}), & \nu^{0}:\!(+\nu_{4}^{\infty},\!-\mu_{1}^{2},\!+\mu_{3}^{4},\!+\mu_{1}^{2},\!-\mu_{3}^{4}). \end{array}$$

In this restricted table, each one of the successive 2-arcs composing the heading 5-cycles  $\mu^{\infty}$ ,  $\nu^{\infty}$ ,  $\mu^{0}$  and  $\nu^{0}$  (considered oriented from left to right, starting at the left parenthesis), is coincident with just one 2-arc in the (signed) destination 5-cycle, as shown. Moreover, in the extended table, the given left-to-right orientation of the heading cycle is: (a) maintained or (b) reversed, according to the (a) plus or (b) minus sign, in front of the destination cycle in order for the corresponding 2-arcs to coincide, and where the subindex imposed following this destination 5-cycle indicates the leftmost position at which the said coincidence (a) starts or (b) ends. This reconfirms again that Pet is not  $\{\vec{C}_{5}\}_{\vec{P}_{3}}$ -UH.

For each positive integer n, let  $I_n$  stand for the n-vertex cycle  $(0, 1, \ldots, n-1)$ . The Heawood graph Hea is obtained from  $I_{14}$  by adding the edges (2x, 5+2x), where  $x \in \{1, \ldots, 7\}$  and operations are in  $\mathbb{Z}_{14}$ . The 28 6-cycles of Hea include the following 7 6-cycles:

```
 \gamma^x = (2x, 2x+1, 2x+2, 2x+3, 2x+4, 2x+5), \quad \delta^x = (2x, 2x+5, 2x+6, 2x+7, 2x+8, 2x+13), \\ \epsilon^x = (2x, 2x+5, 2x+4, 2x+9, 2x+8, 2x+13), \quad \zeta^x = (2x+12, 2x+3, 2x+4, 2x+5, 2x-2x+13), \\ \zeta^x = (2x+12, 2x+3, 2x+4, 2x+5, 2x-2x+13), \quad \zeta^x = (2x+12, 2x+3, 2x+4, 2x+5, 2x-2x+13), \\ \zeta^x = (2x+12, 2x+3, 2x+4, 2x+5, 2x+3, 2x+4, 2x+5), \quad \zeta^x = (2x+12, 2x+3, 2x+4, 2x+5, 2x+3, 2x+4, 2x+5), \\ \zeta^x = (2x+12, 2x+3, 2x+4, 2x+5), \quad \zeta^x = (2x+12, 2x+3, 2x+4, 2x+5), \\ \zeta^x = (2x+12, 2x+3, 2x+4, 2x+5), \quad \zeta^x = (2x+12, 2x+3, 2x+4, 2x+5), \\ \zeta^x = (2x+12, 2x+3, 2x+4, 2x+5), \quad \zeta^x = (2x+12, 2x+3, 2x+4, 2x+5), \\ \zeta^x = (2x+12, 2x+3, 2x+4, 2x+5), \quad \zeta^x = (2x+12, 2x+3, 2x+4, 2x+5), \\ \zeta^x = (2x+12, 2x+3, 2x+4, 2x+5), \quad \zeta^x = (2x+12, 2x+3, 2x+4, 2x+5), \\ \zeta^x = (2x+12, 2x+5), \\ \zeta^x =
```

where  $x \in \mathbb{Z}_7$ . Now, the following sequence of alternating 6-cycles and 3-arcs starts and ends with opposite orientations for  $\gamma_0$ :

$$\gamma_{+}^{0}$$
 2345  $\gamma_{-}^{1}$  7654  $\gamma_{+}^{2}$  6789  $\gamma_{-}^{3}$  ba98  $\gamma_{+}^{4}$  abcd  $\gamma_{-}^{5}$  10dc  $\gamma_{+}^{6}$  0123  $\gamma_{-}^{0}$ ,

(where tridecimal notation is used, up to d=13). Thus, Hea cannot be a  $\{\vec{C}_7\}_{\vec{P}_4}$ -UH digraph. Another way to see this is via additional information for Hea obtained in a fashion similar to that of Pet above, as follows:

$$\begin{array}{ll} \gamma^0 \!:\! (+\gamma_2^6, +\delta_1^5, +\gamma_0^1, +\zeta_1^6, -\epsilon_1^5, -\zeta_4^0); & \epsilon^0 \!:\! (+\epsilon_2^5, -\gamma_4^2, +\epsilon_0^2, +\zeta_5^4, +\delta_4^0, -\zeta_2^6); \\ \delta^0 \!:\! (+\zeta_0^0, +\gamma_1^2, -\zeta_3^3, +\delta_5^4, +\epsilon_4^0, +\delta_3^3); & \zeta^0 \!:\! (+\delta_0^0, +\gamma_3^1, -\epsilon_5^1, -\delta_4^2, -\gamma_5^0, +\epsilon_3^3). \end{array}$$

This reaffirms that Hea is not  $\{\vec{C}_6\}_{\vec{P}_4}$ -UH.

The Pappus graph Pap is obtained from  $I_{18}$  by adding to it the edges (1+6x, 6+6x), (2+6x, 9+6x), (4+6x, 11+6x), for  $x \in \{0, 1, 2\}$ , with sums and products taken mod 18. The 6-cycles of Pap are expressible as:  $A_0 = (123456), B_0 = (3210de), C_0 = (34bcde), D_0 = (165gh0), E_0 = (329ab4)$  (where octodecimal notation is used, up to h = 17), the 6-cycles  $A_x, B_x, C_x, D_x, E_x$  obtained by uniformly adding 6x mod 18 to the vertices of  $A_0, B_0, C_0, D_0, E_0$ , for  $x \in \mathbf{Z}_3 \setminus \{0\}$ , and  $F_0 = (3298fe), F_1 = (hg54ba), F_2 = (167cd0)$ . No orientation assignment makes these cycles into an  $\{18\vec{C}_6\}_{\vec{P}_3}$ -OOC, for the following sequence of alternating 6-cycles and 2-arcs (with orientation reversed between each preceding 6-cycle to corresponding succeeding 6-cycle) reverses the orientation of its initial 6-cycle in its terminal one:

```
B_1 298 (F_0)^{-1} f89 E_2 a98 D_3 789 (C_3)^{-1} 876 (B_1)^{-1} = 
(987612) 298 (ef8923) f89 (a98 fgh) a98 (789 abc) 789 (8765 gf) 678 (216789).
```

Another way to see this is via additional information for Pap obtained in a fashion similar to those above for Pet and Hea, as follows, where  $x = 0, 1, 2 \pmod{3}$ :

This reaffirms that Pap is not a  $\{\vec{C}_6\}_{\vec{P}_3}$ -UH digraph. In fact, observe that any two 6-cycles here that share a 2-path possess the same orientation, in total contrast to what happens in the 7 cases that are being shown to be  $\{\vec{C}_g\}_{\vec{P}_k}$ -UH digraphs, in the course of this proof.

The Desargues graph Des is obtained from the 20-cycle  $I_{20}$ , with vertices 4x, 4x + 1, 4x + 2, 4x + 3 redenoted alternatively  $x_0, x_1, x_2, x_3$ , respectively, for  $x \in \mathbb{Z}_5$ , by adding the edges  $(x_3, (x+2)_0)$  and  $(x_1, (x+2)_2)$ , where operations are mod 5, as depicted in Section 3 of [11]. Then, Des admits a  $\{20 \vec{C}_6\}_{\vec{P}_3}$ -OOC formed by the oriented 6-cycles  $A^x, B^x, C^x, D^x$ , for  $x \in \{0, \dots, 4\}$ , where

```
 \begin{array}{ll} A^x \!=\! (x_0x_1x_2x_3(x+1)_0(x+4)_3), & B^x \!=\! (x_1x_0(x+4)_3(x+4)_2(x+2)_1(x+2)_2), \\ C^x \!=\! (x_2x_1x_0(x+3)_3(x+3)_2(x+3)_1), & D^x \!=\! (x_0(x+4)_3(x+1)_0(x+1)_1(x+3)_2(x+3)_3). \end{array}
```

The successive copies of  $\vec{P}_3$  here, when reversed, in each case, must belong to the following remaining oriented 6-cycles:

```
\begin{array}{ll} A^x : (C^x, C^{x+2}, B^{x+1}, D^{x+1}, D^x, B^x); & B^x : (A^x, A^{x+4}, D^{x+1}, C^{x+4}, C^{x+2}, D^{x+4}); \\ C^x : (A^x, D^{x+4}, D^x, A^{x+3}, B^{x+1}, B^{x+3}); & D^x : (A^x, C^{x+1}, B^{x+1}, B^{x+4}, C^x, A^{x+4}); \end{array}
```

showing that they constitute effectively an  $\{\eta\vec{C}_g\}_{\vec{P}_k}\text{-OOC}.$ 

The dodecahedral graph  $\Delta$  is a 2-covering graph of the Petersen graph H, where each vertex  $u_x$ , (resp.,  $v_x$ ), of H is covered by two vertices  $a_x, c_x$ , (resp.  $b_x, d_x$ ). A

 $\{12\,\vec{C}_5\}_{\vec{P}_2}$ -OOC of  $\Delta$  is given by the oriented 5-cycles  $(a_0a_1a_2a_3a_4), (c_4c_3c_2c_1c_0)$  and, for each  $x\in \mathbf{Z}_5$ , also by  $(a_xd_xb_{x-2}d_{x+1}a_{x+1})$  and  $(d_xb_{x+2}c_{x+2}c_{x-2}b_{x-2})$ .

The Tutte 8-cage Tut is obtained from  $I_{30}$ , with vertices 6x, 6x+1, 6x+2, 6x+3, 6x+4, 6x+5 denoted alternatively  $x_0, x_1, x_2, x_3, x_4, x_5$ , respectively, for  $x \in \mathbf{Z}_5$ , by adding the edges  $(x_5, (x+2)_0), (x_1, (x+1)_4)$  and  $(x_2, (x+2)_3)$ . Then, Tut admits the  $\{90 \ \vec{C}_8\}_{\vec{P}_8}$ -OOC formed by the oriented 8-cycles:

```
A^0 = (4_5 0_0 0_1 0_2 0_3 0_4 0_5 1_0),
                                                B^0 = (4_2 4_3 4_4 4_5 1_0 1_1 1_2 1_3),
                                                                                                 C^0 = (0_2 0_3 0_4 4_1 4_0 2_5 2_4 2_3),
D_{\underline{\phantom{0}}}^{0} = (3_{3}3_{2}3_{1}4_{4}4_{3}4_{2}1_{3}1_{2}),
                                                E^0 = (4_5 1_0 0_5 0_4 4_1 4_0 3_5 0_0),
                                                                                                 F^0 = (4_50_03_54_02_52_41_11_0),
                                                                                                 I^0 = (0_1 0_2 0_3 0_4 4_1 4_2 1_3 1_4),
G^0 = (1_0 1_1 2_4 2_3 0_2 0_1 0_0 4_5),
                                                H^0 = (2_3 2_4 1_1 1_0 0_5 0_4 0_3 0_2),
J^0 = (1_0 0_5 0_4 0_3 3_2 3_1 4_4 4_5),
                                                K^0 = (3_1 3_2 0_3 0_2 0_1 0_0 4_5 4_4),
                                                                                                 L^0 = (2_3 2_4 2_5 3_0 3_1 3_2 0_3 0_2),
M^0 = (3_5 4_0 4_1 0_4 0_3 0_2 0_1 0_0),
                                               N^0 = (0_0 0_1 1_4 1_5 2_0 2_1 3_4 3_5),
                                                                                                O^0 = (4_2 4_3 2_2 2_1 3_4 3_3 1_2 1_3),
                                                Q^0 = (4_0 4_1 4_2 1_3 1_4 1_5 3_0 2_5),
P^0 = (4_5 4_4 4_3 4_2 4_1 0_4 0_5 1_0),
                                                                                                R^0 = (0_1 0_2 0_3 3_2 3_1 3_0 1_5 1_4),
```

together with those obtained by adding  $y \in \mathbf{Z}_5$  uniformly mod 5 to all numbers x of vertices  $x_i$  in  $A^0, \ldots, R^0$ , for each y = 1, 2, 3, 4, yielding in each case oriented 8-cycles  $A^y, \ldots, R^y$ .

The Coxeter graph Cox is obtained from three 7-cycles  $(u_1u_2u_3u_4u_5u_6u_0)$ ,  $(v_4v_6v_1v_3v_5v_0v_2)$ ,  $(t_3t_6t_2t_5t_1t_4t_0)$  by adding a copy of  $K_{1,3}$  with degree-1 vertices  $u_x, v_x, t_x$  and a central degree-3 vertex  $z_x$ , for each  $x \in \mathbb{Z}_7$ . Cox admits the  $\{24\vec{C}_7\}_{\vec{P}_2}$ -OOC:

```
0^3 = (t_1 t_5 t_2 t_6 t_3 t_0 t_4),
\{0^1 = (u_1u_2u_3u_4u_5u_6u_0), \quad 0^2 = (v_1v_3v_5v_0v_2v_4v_6),
 1^1 = (u_1 z_1 v_1 \ v_3 \ z_3 u_3 u_2),
                                          1^2 = (z_4 v_4 v_2 v_0 z_0 t_0 t_4),
                                                                                  1^3 = (t_6 t_2 t_5 z_5 u_5 u_6 z_6),
                                          2^2 = (t_6 z_6 v_6 v_4 v_2 z_2 t_2),
 2^1 = (v_5 z_5 u_5 u_4 u_3 z_3 v_3),
                                                                                  2^3 = (u_1 z_1 t_1 t_4 t_0 z_0 u_0),
 3^1 = (v_5 v_0 z_0 u_0 u_6 u_5 z_5),
                                          3^2 = (z_4 t_4 t_1 z_1 v_1 v_6 v_4),
                                                                                  3^3 = (t_6 t_2 z_2 u_2 u_3 z_3 t_3),
 4^{1} = (u_{1}u_{0}z_{0}v_{0}v_{2}z_{2}u_{2}),
                                          4^2 = (t_6 t_3 z_3 v_3 v_1 v_6 z_6),
                                                                                  4^3 = (z_4 u_4 u_5 z_5 t_5 t_1 t_4),
                                          5^2 = (v_5 v_3 v_1 z_1 t_1 t_5 z_5),
 5^1 \!=\! (z_4u_4u_3u_2z_2\ v_2\ v_4),
                                                                                  5^3 = (t_6 z_6 u_6 u_0 z_0 t_0 t_3),
 6^1 = (z_4 v_4 v_6 z_6 u_6 u_5 u_4),
                                           6^2 = (v_5 v_3 z_3 t_3 t_0 z_0 v_0),
                                                                                  6^3 = (u_1u_2z_2t_2t_5t_1z_1),
 7^1 = (u_1 u_0 u_6 z_6 v_6 v_1 z_1),
                                          7^2 = (v_5 z_5 t_5 t_2 z_2 v_2 v_0),
                                                                                  7^3 = (z_4 t_4 t_0 t_3 z_3 u_3 u_4) \}.
```

The Foster graph Fos is obtained from  $I_{90}$ , with vertices 6x, 6x + 1, 6x + 2, 6x + 3, 6x + 4, 6x + 5 denoted alternatively  $x_0, x_1, x_2, x_3, x_4, x_5$ , respectively, for  $x \in \mathbf{Z}_{15}$ , by adding the edges  $(x_4, (x+2)_1), (x_0, (x+2)_5)$  and  $(x_2, (x+6)_3)$ . The 216 10-cycles of Fos include the following 15 10-cycles, where  $x \in \mathbf{Z}_{15}$ :

```
\phi^x = (x_4x_5(x+1)_0(x+1)_1(x+1)_2(x+1)_3(x+1)_4(x+1)_5(x+2)_0(x+2)_1).
```

Then, the following sequence of alternating 10-cycles and 4-arcs:

```
\phi_{+}^{0}[1_{4}]\phi_{-}^{1}[3_{1}]\phi_{+}^{2}[3_{4}]\phi_{-}^{3}[5_{1}]\phi_{+}^{4}[5_{4}]\phi_{-}^{5}[7_{1}]\phi_{+}^{6}[7_{4}]\phi_{-}^{7}[9_{1}]\phi_{+}^{8}[9_{4}]\phi_{-}^{9}[b_{1}]\phi_{+}^{a}[b_{4}]\phi_{-}^{b}[d_{1}]\phi_{+}^{c}[d_{4}]\phi_{-}^{d}[0_{1}]\phi_{+}^{e}[0_{4}]
```

may be continued with  $\phi_-^0$ , with opposite orientation to that of the initial  $\phi_+^0$ , where  $[x_j]$  stands for a 3-arc starting at the vertex  $x_j$  in the previously cited (to the left) oriented 10-cycle. Thus, Fos cannot be a  $\{\vec{C}_{10}\}_{\vec{P}_5}$ -UH digraph. Another way to see this is via additional information for Fos (as for Pet, Hea and Pap above): in the following table the 10-cycle  $\phi_0$  intervenes as 10-cycle  $0^0$ :

```
8^0 = (0_2 0_3 9_2 9_1 7_4 7_5 8_0 8_1 6_4 6_3)
0^0 = (0_4 0_5 1_0 1_1 1_2 1_3 1_4 1_5 2_0 2_1)
                                                       9^{0} = (0_{4}0_{5}d_{0}d_{1}d_{2}4_{3}4_{4}4_{5}2_{0}2_{1})
1_{0}^{0} = (0_{0}0_{1}0_{2}0_{3}0_{4}2_{1}2_{2}2_{3}2_{4}2_{5})
2^0 = (0_3 0_4 0_5 1_0 1_1 1_2 7_3 7_4 9_1 9_2)
                                                       a^0 = (0_4 0_5 d_0 d_1 b_4 b_3 b_2 2_3 2_2 2_1)
3^0 = (0_3 0_4 0_5 d_0 c_5 a_0 9_5 9_4 9_3 9_2)
                                                       b^0 = (0_40_51_03_53_45_15_04_52_02_1)
                                                       c^0 = (0_2 0_3 0_4 2_1 2_2 8_3 8_2 8_1 6_4 6_3)
4^0 = (0_0 0_1 0_2 6_3 6_2 6_1 6_0 5_5 3_0 2_5)
5^0 \! = \! (0_4 0_5 1_0 3_5 4_0 4_1 2_4 2_3 2_2 2_1)
                                                       d^0 = (0_3 0_4 2_1 2_0 4_5 5_0 7_5 7_4 9_1 9_2)
6^0 = (0_30_40_51_03_53_43_33_29_39_2)
                                                       e^0 = (0_5 1_0 3_5 4_0 6_5 7_0 9_5 a_0 c_5 d_0)
7^0 \!=\! \! (0_0 0_1 R_2 0_3 9_2 9_3 3_2 3_1 3_0 2_5)
                                                       f^0 = (0_2 0_3 9_2 9_3 3_2 3_3 c_2 c_3 6_2 6_3)
```

where (a) hexadecimal notation of integers is used; (b) the first 14 10-cycles  $x^0$ , (x = 0, ..., 13 = d), yield corresponding 10-cycles  $x^j$ ,  $(j \in \mathbf{Z}_{15})$ . via translation

modulo 15 of all indexes; and (c) the last two cycles,  $e^0$  and  $f^0$ , yield merely additional 10-cycles  $e^1$ ,  $e^2$ ,  $f^1$  and  $f^2$  by the same index translation. A corresponding table as in the discussions for Pet, Hea and Pap above, in which the  $\pm$  assignments are missing and left as an exercise for the reader is as follows:

```
\begin{array}{lll} 0^0 : (2^0, 4^a, 1^1, 1^e, 3^7, 2^1, 8^9, b^c, b^0, 8^8) & 8^0 : (c^7, d^0, 5^7, 0^7, 0^6, b^4, d^0, c^0, 6^6, 7^6) \\ 1^0 : (0^e, 5^d, c^0, c^9, 5^0, 0^1, 6^e, 9^d, 9^2, 7^0) & 9^0 : (1^d, 4^d, 2^c, 2^d, 3^d, 1^2, a^4, b^0, b^c, a^0) \\ 2^0 : (0^e, 0^0, 7^d, 9^3, d^7, c^1, c^7, d^0, 9^6, 6^0) & a^0 : (9^b, d^b, 5^9, c^b, 6^8, 7^2, c^9, 5^0, d^8, 9^0) \\ 3^0 : (6^c, d^3, e^0, 5^9, 6^9, 0^8, 6^6, c^9, 6^0, 9^b) & b^0 : (6^0, d^b, 9^3, 0^3, 5^5, 7^2, d^0, 9^0, 0^0, 5^0) \\ 4^0 : (7^c, c^d, 7^6, 0^5, 7^3, 5^2, e^e, d^d, 7^0, 9^2) & c^0 : (1^0, 2^8, 8^8, 4^2, a^6, 1^6, 2^e, 8^0, 3^6, a^4) \\ 5^0 : (3^6, d^4, d^b, e^8, b^a, 6^1, 2^1, 0^8, 8^8, 3^0, 2^0) & d^0 : (a^4, b^0, 4^2, 3^7, b^4, a^7, 8^0, 2^0, 2^8, 8^8) \\ 6^0 : (3^6, b^0, 3^3, 1^1, 3^3, a^7, f^3, 8^9, 3^0, 2^0) & e^0 : (3^6, 4^3, 3^4, 4^3, 4^4, 3^4, 4^3, 4^4, 3^4, 4^3, 4^4, 3^4, 4^3, 4^4, 3^4, 4^3, 4^4, 3^4, 4^3, 4^4, 3^4, 4^3, 4^4, 3^4, 4^3, 4^4, 3^4, 4^3, 4^4, 3^4, 4^3, 4^4, 3^4, 4^3, 4^4, 3^4, 4^3, 4^4, 3^4, 4^3, 4^4, 3^4, 4^3, 4^4, 3^4, 4^3, 4^4, 3^4, 4^4, 3^4, 4^4, 3^4, 4^4, 3^4, 4^4, 3^4, 4^4, 3^4, 4^4, 3^4, 4^4, 3^4, 4^4, 3^4, 4^4, 3^4, 4^4, 3^4, 4^4, 3^4, 4^4, 3^4, 4^4, 3^4, 4^4, 3^4, 4^4, 3^4, 4^4, 3^4, 4^4, 3^4, 4^4, 3^4, 4^4, 3^4, 4^4, 3^4, 4^4, 3^4, 4^4, 3^4, 4^4, 3^4, 4^4, 3^4, 4^4, 3^4, 4^4, 3^4, 4^4, 3^4, 4^4, 3^4, 4^4, 3^4, 4^4, 3^4, 4^4, 3^4, 4^4, 3^4, 4^4, 3^4, 4^4, 3^4, 4^4, 3^4, 4^4, 3^4, 4^4, 3^4, 4^4, 3^4, 4^4, 3^4, 4^4, 3^4, 4^4, 3^4, 4^4, 3^4, 4^4, 3^4, 4^4, 3^4, 4^4, 3^4, 4^4, 3^4, 4^4, 3^4, 4^4, 3^4, 4^4, 3^4, 4^4, 3^4, 4^4, 3^4, 4^4, 3^4, 4^4, 3^4, 4^4, 3^4, 4^4, 3^4, 4^4, 3^4, 4^4, 3^4, 4^4, 3^4, 4^4, 3^4, 4^4, 3^4, 4^4, 3^4, 4^4, 3^4, 4^4, 3^4, 4^4, 3^4, 4^4, 3^4, 4^4, 3^4, 4^4, 3^4, 4^4, 3^4, 4^4, 3^4, 4^4, 3^4, 4^4, 3^4, 4^4, 3^4, 4^4, 3^4, 4^4, 3^4, 4^4, 3^4, 4^4, 3^4, 4^4, 3^4, 4^4, 3^4, 4^4, 3^4, 4^4, 3^4, 4^4, 3^4, 4^4, 3^4, 4^4, 3^4, 4^4, 3^4, 4^4, 3^4, 4^4, 3^4, 4^4, 3^4, 4^4, 3^4, 4^4, 3^4, 4^4, 3^4, 4^4, 3^4, 4^4, 3^4, 4^4, 3^4, 4^4, 3^4, 4^4, 3^4, 4^4, 3^4, 4^4, 3^4, 4^4, 3^4, 4^4, 3^4, 4^4, 3^4, 4^4, 3^4, 4^4, 3^4
```

The Biggs-Smith graph B-S is obtained from four disjoint 17-cycles  $A = (A_0 \ A_1, \ldots, A_g), \ D = (D_0, D_2, \ldots, D_f), \ C = (C_0, C_4, \ldots, C_d), \ F = (F_0, F_8, \ldots, F_9),$  (so each y = A, D, C, F has vertices  $y_i$ , with i expressed as an heptadecimal number up to g = 16, and advancing in 1,2,4,8 units mod 17, stepwise from left to right, respectively), by adding a 6-vertex tree  $T_i$  formed by the edge-disjoint union of the paths  $A_iB_iC_i$ ,  $D_iE_iF_i$ , and  $B_iE_i$ , for each  $i \in \mathbf{Z}_{17}$ . Now, B-S admits the collection  $C_9$  of 9-cycles formed by the following 8 9-cycles:

```
 \begin{array}{ll} S^0 \! = \! (A_0 A_1 B_1 C_1 C_5 C_9 C_d C_0 B_0), \\ T^0 \! = \! (C_0 C_4 B_4 A_4 A_3 A_2 A_1 A_0 B_0), \\ U^0 \! = \! (E_0 F_0 F_9 F_1 F_a F_2 E_2 D_2 D_0), \\ V^0 \! = \! (E_0 D_0 D_2 D_4 D_6 D_8 E_8 F_8 F_0), \end{array} \right. \left. \begin{array}{ll} W^0 \! = \! (A_0 A_1 B_1 E_1 F_1 F_9 F_0 E_0 B_0), \\ X^0 \! = \! (C_0 C_4 B_4 E_4 D_4 D_2 D_0 E_0 B_0), \\ Y^0 \! = \! (E_0 B_0 A_0 A_1 A_2 B_2 E_2 D_2 D_0), \\ Z^0 \! = \! (F_0 F_8 E_8 B_8 C_8 C_4 C_0 B_0 E_0), \end{array} \right.
```

and those obtained from these, as  $S^x, \ldots, Z^x$ , by uniformly adding  $x \in \mathbf{Z}_{17}$  mod 17 to all subindexes i of vertices  $y_i$ , so that  $|\mathcal{C}_9| = 136$ . Consider the following restricted table (to be completed from the 8 shown heading 9-cycles to an extended table containing the whole 136, by manipulating mod 9 on the symbols):

```
S^0: (-T_1^e, T_1^7, -Z_4^1, S_4^d, S_3^4, -Z_3^9, T_0^d, -T_0^6, U_8^0), \\ T^0: (S_6^6, -S_0^3, -Y_2^2, T_4^1, T_3^g, -Y_1^0, -S_7^9, S_1^g, V_8^0), \\ U^0: (Y_3^g, -U_6^1, Z_7^1, -W_3^g, -W_0^0, Z_9^0, -U_1^g, Y_0^0, S_8^0), \\ V^0: (-Z_2^d, -V_6^d, Y_5^2, -X_3^d, -X_0^0, Y_7^0, -V_1^d, -Z_5^0, T_8^0), \\ \end{bmatrix} W^0: (-U_4^0, W_2^8, W_1^9, -U_1^1, X_7^2, -X_4^b, Y_6^0, -X_8^0, X_5^9), \\ W^0: (-U_4^0, X_2^f, X_1^2, -V_3^d, -W_5^6, W_8^8, -Z_8^0, W_4^f, -W_7^0), \\ Y^0: (U_7^0, -T_5^0, -T_2^f, U_0^1, -Y_8^2, V_2^f, W_6^0, V_5^0, -Y_4^f), \\ Z^0: (U_8^6, -Z_6^8, -V_4^d, -S_8^8, -S_2^g, -V_7^0, -Z_1^9, U_2^g, -X_6^0), \\ \end{bmatrix} W^0: (-V_4^0, W_2^8, W_1^9, -U_1^1, X_7^2, -X_4^b, Y_6^0, -X_8^0, X_5^9), \\ Y^0: (-V_4^0, X_2^f, X_1^2, -V_3^4, -W_5^6, W_8^8, -Z_8^0, W_4^f, -W_7^0), \\ Y^0: (-V_4^0, X_2^f, X_1^2, -V_3^f, -V_5^f, -V_2^f, U_1^6, -V_2^6, V_3^6, -V_3^6, -V_3^6,
```

In this restricted table, each one of the successive 3-arcs composing the heading 9-cycles  $S^0, \ldots, Z^0$  (considered oriented from left to right, starting at the left parenthesis) is coincident with just one 3-arc in one of the other 135 9-cycles, namely the corresponding (signed) destination 9-cycle of  $\mathcal{C}_9$ . Moreover, in the extended table, the given left-to-right orientation of the heading cycle is: (a) maintained or (b) reversed, according to the (a) no sign or (b) minus sign, in front of the destination cycle in order for the corresponding 3-arcs to coincide, and where the subindex imposed following this destination 9-cycle indicates the leftmost position at which the said coincidence (a) starts or (b) ends. This final table in the proof, in the line of those for Pet, Hea, Pap and Fos above, is extended to all of  $\mathcal{C}_9$  by adding  $x \in \mathbf{Z}_{17}$  uniformly mod 17 to all superindexes.

# 3. Separator digraphs of 7 CDT graphs

For each of the 7 CDT graphs G that are  $\{\vec{C}_g\}_{\vec{P}_k}$ -UH digraphs according to Theorem 2, the following construction yields a corresponding digraph S(G) of outdegree and indegree two and having underlying cubic graph structure and the same automorphism group of G. The vertices of S(G) are defined as the (k-1)-arcs

of G. We set an arc in  $\mathcal{S}(G)$  from each vertex  $a_1 a_2 \dots a_{k-1}$  into another vertex  $a_2 \dots a_{k-1} a_k$  whenever there is an oriented g-cycle  $(a_1 a_2 \dots a_{k-1} a_k \dots)$  in the  $\{\eta \vec{C}_g\}_{\vec{P}_k}$ -OOC provided by Theorem 2 to G. Thus, each oriented g-cycle in the mentioned  $\{\eta \vec{C}_g\}_{\vec{P}_k}$ -OOC yields an oriented g-cycle of  $\mathcal{S}(G)$ . In addition we set an edge e in  $\mathcal{S}(G)$  for each transposition of a (k-1)-arc of G, say  $h = a_1 a_2 \dots a_{k-1}$ , taking it into  $h^{-1} = a_{k-1} a_{k-2} \dots a_1$ . Thus, the ends of e are h and  $h^{-1}$ . As usual, the edge e is considered composed by two O-O arcs.

The polyhedral graphs G here are the tetrahedral graph  $G = K_4$ , the 3-cube graph  $G = Q_3$  and the dodecahedral graph  $G = \Delta$ . The corresponding graphs  $\mathcal{S}(G)$  have their underlying graphs respectively being the truncated-polyhedral graphs of the corresponding dual-polyhedral graphs that we can refer as the truncated tetrahedron, the truncated octahedron and the truncated icosahedron. In fact:

- (A)  $S(K_4)$  has vertices 01, 02, 03, 12, 13, 23, 10, 20, 30, 21, 31, 32; the cycles (123), (210), (301), (032) of the  $\{\eta \vec{C}_g\}_{\vec{P}_k}$ -OOC of  $K_4$  give place to the oriented 3-cycles (12, 23, 31), (21, 10, 02), (30, 01, 13), (03, 32, 20) of  $S(K_4)$ ; the additional edges of  $S(K_4)$  are (01, 10), (02, 20), (03, 30), (12, 21), (13, 31), (23, 32).
- (B) The of oriented cycles of  $\mathcal{S}(Q_3)$  corresponding to the  $\{\eta\vec{C}_g\}_{\vec{P}_k}$ -OOC of  $Q_3$  are (01, 13, 32, 20), (10, 04, 45, 51), (31, 15, 57, 73), (23, 37, 76, 62), (02, 26, 64, 40), (46, 67, 75, 54); the additional edges of  $\mathcal{S}(Q_3)$  are (01, 10), (23, 32), (45, 54), (67, 76), (02, 20), (13, 31), (46, 64), (57, 75), (04, 40), (15, 51), (26, 62), (37, 73).
- (C) The oriented cycles of  $\mathcal{S}(\Delta)$  corresponding to the  $\{\eta\vec{C}_g\}_{\vec{P}_k}$ -OOC of  $\Delta$  are  $(a_0a_1,a_1a_2,a_2a_3,a_3a_4,a_4\ a_0),\ (c_4c_3,c_3c_2,c_2c_1,c_1c_0,c_0c_4),$  and both  $(a_xd_x,d_xb_{x-2},b_{x-2}d_{x+1},d_{x+1}a_{x+1},a_{x+1}a_x)$  and  $(d_xb_{x+2},b_{x+2}c_{x+2},c_{x+2}c_{x-2},\ c_{x-2}b_{x-2},b_{x-2}d_x),$  for each  $x\in\mathbf{Z}_5$ ; the additional edges are  $(a_xa_{x+1},a_{x+1}a_x),\ (c_xc_{x+1},\ c_{x+1}c_x),\ (a_xd_x,d_x\ a_x),\ (d_xb_{x+2},b_{x+2}d_x),\ (b_xd_{x+2},d_{x+2}b_x),$  and  $(b_xc_x,c_xb_x),$  for each  $x\in\mathbf{Z}_5.$

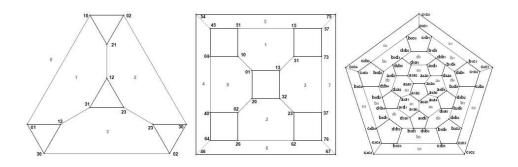


FIGURE 1.  $S(K_4)$ ,  $S(Q_3)$  and  $S(\Delta)$ 

Among the 7 CDT graphs G that are  $\{\vec{C}_g\}_{\vec{P_k}}$ -UH digraphs, the polyhedral graphs treated above are exactly those having arc-transitivity k=2. Figure 1 contains representations of these graphs  $\mathcal{S}(G)$ , namely  $\mathcal{S}(K_4)$ ,  $\mathcal{S}(Q_3)$  and  $\mathcal{S}(\Delta)$ , with the respective 3-cycles, 4-cycles and 5-cycles in black trace to be considered clockwise oriented, but for the external cycles in the cases  $\mathcal{S}(Q_3)$  and  $\mathcal{S}(\Delta)$ , to be considered

counterclockwise oriented. The remaining edges (to be referred as transposition edges) are gray colored and considered bidirectional. The cycles having alternate black and gray edges here, arising respectively from arcs from the oriented cycles and from the transposition edges, are 6-cycles. Each such 6-cycle has its vertices sharing the notation, indicated in gray, of a unique vertex of the corresponding G. Each vertex of G is used as such gray 6-cycle indication.

The truncated tetrahedron, truncated octahedron and truncated icosahedron, oriented as indicated for Figure 1, are the Cayley digraphs of the groups  $A_4$ ,  $S_4$  and  $A_5$ , with respective generating sets  $\{(123), (12)(34)\}, \{(1234), (12)\}$  and  $\{(12345), (23)(45)\}$ . Thus,

```
\mathcal{S}(K_4) \equiv Cay(A_4, \{(123), (12)(34)\}), \\ \mathcal{S}(Q_3) \equiv Cay(S_4, \{(1234), (12)\}), \\ \mathcal{S}(\Delta) \equiv Cay(A_5, \{(12345), (23)(45)\}).
```

(D) The oriented cycles of  $\mathcal{S}(K_{3,3})$  corresponding to the  $\{\eta\vec{C}_g\}_{\vec{P}_k}$ -OOC of  $K_{3,3}$  are:

```
(123, 234, 341, 412), (321, 210, 103, 032), (432, 325, 254, 543), (143, 430, 301, 014), (214, 145, 452, 521), (012, 125, 250, 501), (523, 230, 305, 052), (034, 345, 450, 503), (541, 410, 105, 054);
```

and additional edges of  $S(K_{3,3})$  are:

```
\begin{array}{l} (123,321), (234,432), (341,143), (412,214), (210,012), (103,301), \\ (032,230), (325,523), (254,452), (543,345), (430,034), (014,410), \\ (145,541), (521,125), (250,052), (501,105), (305,503), (450,054). \end{array}
```

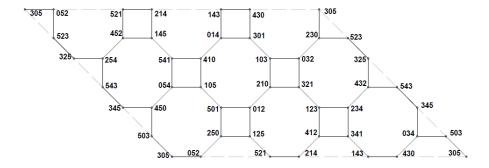


FIGURE 2.  $S(K_{3,3})$ 

A cut-out toroidal representation of  $\mathcal{S}(K_{3,3})$  is in Figure 2, where black-traced 4-cycles are considered oriented clockwise, corresponding to the oriented 4-cycles in the  $\{\eta\vec{C}_g\}_{\vec{P}_k}$ -OOC of  $K_{3,3}$ , and where gray edges represent transposition edges of  $\mathcal{S}(K_{3,3})$ , which gives place to the alternate 8-cycles, constituted each by an alternation of 4 transposition edges and 4 arcs of the oriented 4-cycles. In  $\mathcal{S}(K_{3,3})$ , there are 9 4-cycles and 9 8-cycles. Now, the group <(0,5,4,1)(2,3),(0,2)(1,5)> has order 36 and acts regularly on the vertices of  $\mathcal{S}(K_{3,3})$ . For example, (0,2)(1,5)> stabilizes the edge (145,541), and the permutation (0,5,4,1)(2,3) permutes (clockwise) the black oriented 4-cycle (541,410,105,054). Thus,  $\mathcal{S}(K_{3,3})$  is a Cayley

digraph. Also, observe the oriented 9-cycles in  $S(K_{3,3})$  obtained by traversing alternatively 2-arcs in the oriented 4-cycles and transposition edges; there are 6 such oriented 9-cycles.

(E) The collection of oriented cycles of  $\mathcal{S}(Des)$  corresponding to the  $\{\eta\vec{C}_g\}_{\vec{P}_k}$ -OOC of Des is formed by the following oriented 6-cycles, where  $x \in \mathbf{Z}_5$ :

```
\begin{array}{c} (x_0x_1x_2,\ x_1x_2x_3,\ x_2x_3x_0^1,\ x_3x_0^1x_3^4,\ x_0^1x_3^4x_0,\ x_3^4x_0x_1),\\ (x_1x_0x_3^4,\ x_0x_3^4x_0^4,\ x_3^4x_2^4x_1^2,\ x_3^4x_1^2x_2^2,\ x_1^2x_2^2x_1,\ x_2^2x_1x_0),\\ (x_2x_1x_0,\ x_1x_0x_3^3,\ x_0x_3^3x_0^3,\ x_3^3x_2^3x_1^3,\ x_2^3x_1^3x_2,\ x_1^3x_2x_1),\\ (x_0x_3^4x_0^1,\ x_3^4x_0^1x_1^1,\ x_0^1x_1^1x_2^3,\ x_1^1x_2^3x_3^3,\ x_2^3x_3^3x_0,\ x_3^3x_0x_3^4), \end{array}
```

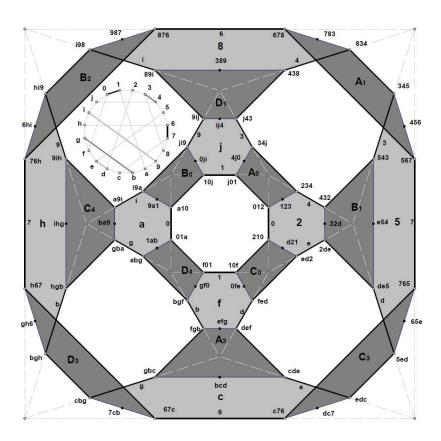


FIGURE 3.  $M_3$  and the subgraph of  $\mathcal{S}(Des)$  associated to it

respectively for the 6-cycles  $A^x, B^x, C^x, D^x$ , where  $x_i^j$  stands for  $(x+j)_i$ ; each of the participant vertices here is an end of a transposition edge. Figure 3 represents a subgraph  $\mathcal{S}(M_3)$  of  $\mathcal{S}(Des)$  associated with the matching  $M_3$  of Des indicated in its representation "inside" the left-upper "eye" of the figure, where vigesimal integer notation is used (up to j=19); in the figure, additional intermittent edges were added that form 12 square pyramids, 4 such edges departing from a corresponding extra vertex; so, 12 extra vertices appear that can be seen as the vertices of a cuboctahedron whose edges are 3-paths with inner edge in  $\mathcal{S}(M_3)$  and intermittent

outer edges. There is a total of 5 matchings, like  $M_3$ , that we denote  $M_x$ , where x = 3, 7, b, f, j. In fact,  $\mathcal{S}(Des)$  is obtained as the union  $\bigcup \{\mathcal{S}(M_x); x = 3, 7, b, f, j\}$ . Observe that the components of the subgraph induced by the matching  $M_x$  in Des are at mutual distance 2 and that  $M_x$  can be divided into three pairs of edges with the ends of each pair at minimum distance 4, facts that can be used to establish the properties of  $\mathcal{S}(Des)$ .

In Figure 3 there are: 12 oriented 6-cycles (dark-gray interiors); 6 alternate 8cycles (thick-black edges); and 8 9-cycles with alternate 2-arcs and transposition edges (light-gray interiors). The 6-cycles are denoted by means of the associated oriented 6-cycles of Des. Each 9-cycle has its vertices sharing the notation of a vertex of V(Des) and this is used to denote it. Each edge e in  $M_3$  has associated a closed walk in Des containing every 3-path with central edge e; this walk can be used to determine a unique alternate 8-cycle in  $\mathcal{S}(M_3)$ , and viceversa. Each 6-cycle has two opposite (black) vertices of degree two in  $\mathcal{S}(M_3)$ . In all,  $\mathcal{S}(Des)$ contains 120 vertices; 360 arcs amounting to 120 arcs in oriented 6-cycles and 120 transposition edges; 20 dark-gray 6-cycles; 30 alternate 8-cycles; and 20 light-gray 9-cycles. By filling the 6-cycles and 8-cycles here with 2-dimensional faces, then the 120 vertices, 180 edges (of the underlying cubic graph) and resulting 20 + 30 = 50faces yield a surface of Euler characteristic 120 - 180 + 50 = -10, so this surface genus is 6. The automorphism group of Des is  $G = S_5 \times \mathbb{Z}_2$ . Now, G contains three subgroups of index 2: two isomorphic to to  $S_5$  and one isomorphic to  $A_5 \times \mathbb{Z}_2$ . One of the two subgroups of G isomorphic to  $S_5$  (the diagonal copy) acts regularly on the vertices of  $\mathcal{S}(Des)$  and hence  $\mathcal{S}(Des)$  is a Cayley digraph.

(F) The collection of oriented cycles of  $\mathcal{S}(Cox)$  corresponding to the  $\{\eta \vec{C}_g\}_{\vec{P}_k}$ -OOC of Cox is formed by oriented 7-cycles, such as:

$$\underline{0^1} = (u_1 u_2 u_3, u_2 u_3 u_4, u_3 u_4 u_5, u_4 u_5 u_6, u_5 u_6 u_0, u_6 u_0 u_1, u_0 u_1 u_2),$$

and so on for the remaining oriented 7-cycles  $\underline{x}^y$  with  $x \in \{0, \dots, 7\}$  and  $y \in \{1, 2, 3\}$ , based on the corresponding table in the proof of Theorem 2. Moreover, each vertex of  $\mathcal{S}(Cox)$  is adjacent via a transposition edge to its reversal vertex. Thus,  $\mathcal{S}(Cox)$  has: underlying cubic graph; indegree = outdegree = 2; 168 vertices; 168 arcs in 24 oriented 7-cycles; 84 transposition edges; and 42 alternate 8-cycles. Its underlying cubic graph has 252 edges. From this information, by filling the 7-and 8-cycles mentioned above with 2-dimensional faces, we obtain a surface with Euler characteristic 168 - 252 + (24 + 42) = -18, so its genus is 10. On the other hand,  $\mathcal{S}(Cox)$  is the Cayley digraph of the automorphism group of the Fano plane, namely PSL(2,7) = GL(3,2) [6], of order 168, with a generating set of two elements, of order 2 and 7, representable by the  $3 \times 3$ -matrices  $(100,001,010)^T$  and  $(001,101,010)^T$  over the field  $F_2$ , where T stands for transpose.

Figure 4 depicts a subgraph of  $\mathcal{S}(Cox)$  containing in its center a (twisted) alternate 8-cycle that we denote (in gray)  $z_1u_1$ , and, around it, four oriented 7-cycles adjacent to it, (namely  $\underline{1^1}, \underline{7^1}, \underline{2^3}, \underline{6^3}$ , denoted by their corresponding oriented 7-cycles in Cox, also in gray), plus four additional oriented 7-cycles (namely  $\underline{0^0}, \underline{3^2}, \underline{4^1}, \underline{5^2}$ ), related to four 9-cycles mentioned below. Black edges represent arcs, and the orientation of these 8 7-cycles is taken clockwise, with only gray edges representing transposition edges of  $\mathcal{S}(Cox)$ . Each edge of Cox determines an alternate 8-cycle of  $\mathcal{S}(Cox)$ .

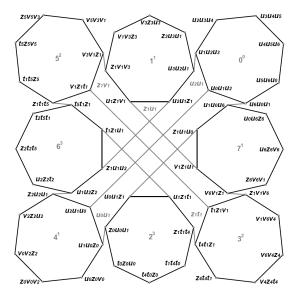


FIGURE 4. A subdigraph of  $\mathcal{S}(Cox)$  associated with an edge of Cox

In fact, Figure 4 contains not only the alternate 8-cycle corresponding to the edge  $z_1u_1$  mentioned above, but also those corresponding to the edges  $u_1u_2, v_1z_1, t_1z_1$  and  $u_0u_1$ . These 8-cycles and the 7-cycles in the figure show that alternate 8-cycles C and C' adjacent to a particular alternate 8-cycle C'' in S(Cox) on opposite edges e and e' of C'' have the same opposite edge e'' both to e and e' in C and C', respectively. There are two instances of this property in Figure 4, where the two edges taking the place of e'' are the large central diagonal gray ones, with C'' corresponding to  $u_1z_1$ . As in (E) above, the fact that each edge e of Cox determines an alternate 8-cycle of S(Cox) is related with the closed walk that covers all the 3-paths having e as central edge, and the digraph S(Cox) contains 9-cycles that alternate 2-arcs in the oriented 7-cycles with transposition edges. In the case of Figure 4, these 9-cycles are, in terms of the orientation of the 7-cycles:

```
 \begin{array}{l} (u_2u_1z_1,u_1z_1v_1,z_1v_1v_3,v_3v_1z_1,v_1z_1t_1,z_1t_1t_5,t_5t_1z_1,t_1z_1u_1,z_1u_1u_2),\\ (v_1z_1u_1,z_1u_1u_0,u_1u_0u_6,u_6u_0u_1,u_0u_1u_2,u_1u_2u_3,u_3u_2u_1,u_2u_1z_1,u_1z_1v_1),\\ (u_0u_1z_1,u_1z_1t_1,z_1t_1t_4,t_4t_1z_1,t_1z_1v_1,z_1v_1v_6,v_6v_1z_1,v_1z_1u_1,z_1u_1u_0),\\ (t_1z_1u_1,z_1u_1u_2,u_1u_2z_2,z_2u_2u_1,u_2u_1u_0,u_1u_0z_0,z_0u_0u_1,u_0u_1z_1,u_1z_1t_1). \end{array}
```

A convenient description of alternate 8-cycles, as those denoted in gray in Figure 4 by the edges  $z_1u_1, z_1v_1, u_2u_1, u_0u_1, z_1t_1$  of Cox, is given by indicating the successive passages through arcs of the oriented 7-cycles, with indications by means of successive subindexes in the order of presentation of their composing vertices, which for those 5 alternate 8-cycles looks like:

$$(1_{60}^1, 7_{56}^1, 2_{60}^3, 6_{56}^3), \quad (5_{12}^2, 3_{23}^2, 7_{45}^1, 1_{01}^1), \quad (0_{01}^1, 1_{56}^1, 6_{60}^3, 4_{56}^1), \quad (2_{56}^3, 7_{60}^1, 0_{56}^0, 4_{60}^1), \quad (3_{12}^2, 5_{23}^2, 6_{45}^3, 2_{01}^3).$$

In a similar fashion, the four bi-alternate 9-cycles displayed just above can be presented by means of the shorter expressions:

$$(1_{61}^1, 5_{13}^2, 6_{46}^3), (7_{50}^1, 0_{50}^1, 1_{50}^1), (2_{61}^3, 3_{13}^2, 7_{46}^1), (6_{50}^3, 4_{50}^1, 2_{50}^3).$$

By the same token, there are twenty four tri-alternate 28-cycles, one of which is expressible as:

$$(0_{03}^1, 6_{03}^1, 3_{40}^2, 2_{36}^3, 5_{36}^3, 4_{62}^2, 1_{40}^1).$$

At this point, we observe that  $S(K_4)$ ,  $S(Q_3)$  and  $S(\Delta)$  have alternate 6-cycles, while  $S(K_{3,3})$ , S(Des) and S(Cox) have alternate 8-cycles.

(G) The collection of oriented cycles of S(Tut) corresponding to the  $\{\eta \vec{C}_g\}_{\vec{P}_k}$ -OOC of Tut is formed by oriented 8-cycles, such as:  $\underline{A}^0 =$ 

 $\left(4_{5} 0_{0} 0_{1} 0_{2} 0_{3},0_{0} 0_{1} 0_{2} 0_{3} 0_{4},0_{1} 0_{2} 0_{3} 0_{4} 0_{5},0_{2} 0_{3} 0_{4} 0_{5} 1_{0},0_{3} 0_{4} 0_{5} 1_{0} 4_{5},0_{4} 0_{5} 1_{0} 4_{5} 0_{0},0_{5} 1_{0} 4_{5} 0_{0} 0_{1},1_{0} 4_{5} 0_{0} 0_{1} 0_{2}\right)$ 

and so on for the remaining oriented 8-cycles  $\underline{X}^y$  with  $X \in \{A, \dots, R\}$  and  $y \in \mathbf{Z}_5$  based on the corresponding table in the proof of Theorem 2. Moreover, each vertex of  $\mathcal{S}(Tut)$  is adjacent via a transposition edge to its reversal vertex. Thus,  $\mathcal{S}(Tut)$  has: underlying cubic graph; indegree = outdegree = 2; 720 vertices; 720 arcs in 90 oriented 8-cycles; 360 transposition edges; and 180 alternate 8-cycles, (36 of which are displayed below); its underlying cubic graph has 1080 edges. From this information, by filling the 900 8-cycles above with 2-dimensional faces, a surface with Euler characteristic 720 - 1080 + 240 = -120 is obtained, so genus = 61. On the other hand, the automorphism group of Tut is the projective semilinear group  $G = P\Gamma L(2,9)$  [21], namely the group of collineations of the projective line PG(1,9). The group G contains exactly three subgroups of index 2 (and so of order 720), one of which (namely  $M_{10}$ , the Mathieu group of order 10, acts regularly on the vertices of  $\mathcal{S}(Tut)$ . Thus  $\mathcal{S}(Tut)$  is a Cayley digraph.

A fifth of the 180 alternate 8-cycles of  $\mathcal{S}(Tut)$  can be described by presenting in each case the successive pairs of vertices in each oriented 8-cycle  $\underline{X}^y$  as follows, each such pair denoted by means of the notation  $X^y_{u(u+1)}$ , where u stands for the 4-arc in position u in  $\underline{X}^y$ , with 0 indicating the first position:

$$\begin{vmatrix} (A_0^0_1, & M_{34}^0, & B_{44}^4, & K_{12}^0) & (A_{12}^0, & P_{01}^1, & I_{70}^0, & M_{23}^0) & (A_{23}^0, & H_{34}^0, & B_{70}^1, & P_{70}^1) \\ (A_{64}^0, & J_{70}^0, & L_{70}^1, & H_{03}^0) & (A_{05}^0, & E_{00}^0, & P_{45}^0, & J_{60}^0) & (A_{06}^0, & E_{15}^1, & F_{70}^1, & E_{07}^1) \\ (A_{67}^0, & G_{45}^0, & M_{67}^1, & E_{34}^1) & (A_{70}^0, & K_{23}^0, & L_{12}^1, & G_{34}^1) & (B_{01}^0, & C_{34}^2, & Q_{23}^2, & P_{67}^0) \\ (B_{12}^0, & R_{34}^3, & N_{56}^1, & C_{23}^2) & (B_{23}^0, & M_{45}^1, & Q_{67}^2, & R_{23}^3) & (B_{45}^0, & D_{67}^3, & R_{70}^1, & K_{01}^1) \\ (B_{56}^0, & D_{34}^0, & O_{56}^0, & D_{56}^3) & (B_{67}^0, & H_{45}^4, & C_{67}^4, & D_{23}^0) & (C_{01}^0, & G_{70}^7, & H_{70}^3, & M_{01}^0) \\ (C_{02}^0, & N_{67}^4, & F_{45}^3, & G_{67}^3) & (C_{05}^0, & L_{17}^0, & J_{01}^2, & Q_{12}^1) & (C_{56}^6, & H_{96}^0, & O_{44}^4, & L_{56}^0) \\ (C_{70}^0, & M_{12}^1, & I_{01}^1, & D_{12}^1) & (D_{01}^0, & I_{12}^1, & O_{12}^1, & I_{56}^3) & (D_{45}^0, & D_{45}^3, & S_{34}^3, & N_{70}^4) \\ (E_{23}^0, & M_{70}^4, & H_{31}^4, & N_{23}^3) & (E_{56}^0, & F_{01}^1, & Q_{45}^2, & F_{67}^0) & (F_{12}^0, & J_{36}^3, & F_{36}^3, & Q_{34}^1) \\ (F_{20}^0, & N_{45}^4, & R_{45}^1, & I_{34}^4) & (F_{20}^0, & N_{45}^2, & F_{67}^0, & I_{41}^2, & P_{34}^0, & I_{47}^0, & I_{47}^0) \\ (G_{12}^0, & J_{12}^1, & J_{12}^1, & J_{34}^4) & (G_{23}^0, & L_{23}^2, & R_{12}^3, & P_{66}^0, & (K_{70}^0, & R_{01}^0, & L_{34}^0, & N_{12}^1) \\ (I_{23}^0, & J_{13}^1, & K_{67}^1, & O_{01}^1) & (J_{34}^0, & R_{56}^3, & P_{24}^4, & K_{56}^6) & (K_{70}^0, & R_{01}^0, & L_{34}^0, & O_{70}^1) \\ (I_{23}^0, & J_{12}^1, & K_{67}^1, & O_{01}^1) & (J_{34}^0, & R_{56}^3, & P_{24}^4, & K_{56}^6) & (K_{70}^0, & R_{01}^0, & L_{34}^0, & O_{70}^1) \\ (I_{23}^0, & J_{13}^1, & K_{67}^1, & O_{01}^1) & (J_{34}^0, & R_{56}^3, & P_{24}^4, & K_{56}^6) & (K_{70}^0, & R_{01}^0, & L_{34}^0, & O_{70}^1) \\ (I_{23}^0, & J_{23}^1, & K_{67}^1, & O_{01}^1) & (J_{34}^0, & R_{56}^3, & P_{24}^4, & K_{56}^6) & (K_{70}^0, & R_{01}^0, & L_{34}^0, & O_{70}^1)$$

Again, as in the previously treated cases, we may consider the oriented paths that alternatively traverse two arcs in an oriented 8-cycle and then a transposition edge, repeating this operation until a closed path is formed. It happens that all such

bi-alternate cycles are 12-cycles. For example with a notation akin to the one in the last table, we display the first row of the corresponding table of 12-cycles:

As in the case of the alternate 8-cycles above, which are 180, there are 180 bialternate 12-cycles in  $\mathcal{S}(Tut)$ . On the other hand, an example of a tri-alternate 32-cycle in  $\mathcal{S}(Tut)$  is given by:

$$(A_{03}^0, \quad H_{36}^0, \quad O_{36}^4, \quad D_{50}^2, \quad I_{61}^0, \quad D_{14}^1, \quad O_{50}^1, \quad K_{72}^0)$$

There is a total of 90 such 32-cycles. Finally, an example of a tetra-alternate 15-cycle in  $\mathcal{S}(Tut)$  is given by  $(A_{04}^0, J_{73}^0, K_{62}^0)$ , and there is a total of 240 such 15-cycles. More can be said about the relative structure of all these types of cycles in  $\mathcal{S}(Tut)$ .

The automorphism groups of the graphs S(G) in items (A)-(G) above coincide with those of the corresponding graphs G because the construction of S(G) depends solely on the structure of G as analyzed in Section 2 above. Salient properties of the graphs S(G) are contained in the following statement.

**Theorem 3.** For each CDT graph that is a  $\{\vec{C}_g\}_{\vec{P}_k}$ -UH digraph, S(G) is: (a) a vertex-transitive digraph with indegree = outdegree = 2, underlying cubic graph and the automorphism group of G; (b) a  $\{\vec{C}_g, \vec{C}_2\}$ -ultrahomogeneous digraph, where  $\vec{C}_g$  stands for oriented g-cycle coincident with its induced subdigraph and each vertex is the intersection of exactly one such  $\vec{C}_g$  and one  $\vec{C}_2$ ; (c) a Cayley digraph. Moreover, the following additional properties hold, where s(G) = subjacent undirected graph of S(G):

- (A)  $S(K_4) \equiv Cay(A_4, \{(123), (12)(34)\}), s(K_4) = truncated octahedron;$
- (B)  $S(Q_3) \equiv Cay(S_4, \{(1234), (12)\}), s(Q_3) = truncated octahedron;$
- (C)  $S(\Delta) \equiv Cay(A_5, \{(12345), (23)(45)\}), s(\Delta) = truncated icosahedron;$
- (D)  $S(K_{3,3})$  is the Cayley digraph of the subgroup of  $S_6$  on the vertex set  $\{0,1,2,3,4,5\}$  generated by (0,5,4,1)(2,3) and (0,2)(1,5) and has a toroidal embedding whose faces are delimited by 9 oriented 4-cycles and 9 alternate 8-cycles;
- (E) S(Des) is the Cayley digraph of a diagonal copy of  $S_5$  in the automorphism group  $S_5 \times \mathbf{Z}_2$  of Des and has a 6-toroidal embedding whose faces are delimited by 20 oriented 6-cycles and 30 alternate 8-cycles;
- (F)  $S(Cox) \equiv Cay(GL(3,2), \{(100,001,010)^T, (001,101,010)^T\})$ , has a 10-toroidal embedding whose faces are delimited by 24 oriented 7-cycles and 42 alternate 8-cycles;
- (G) S(Tut) is the Cayley digraph of a subgroup  $M_{10}$  of order 2 in the automorphism group  $P\Gamma L(2,9)$  of Tut and has a 61-toroidal embedding whose faces are delimited by 90 oriented 8-cycles and 180 alternate 8-cycles.

Corollary 4. The bi-alternate cycles in the graphs S(G) above are 9-cycles unless either  $G = Q_3$  or  $G = \Delta$ , in which cases they are respectively 12-cycles and 15-cycles.

#### References

- [1] N. L. Biggs and D. H. Smith, On trivalent graphs, Bull. London Math. Soc., 3(1971), 155-158.
- [2] B. Mohar and C. Thomassen, Graphs on surfaces, Johns Hopkins Univ. Press, 2001.
- [3] C. P. Bonnington and C. Little, The Foundations of Topological Graph Theory, Springer, Berlin 1995.
- [4] I. Z. Bouwer et al., The Foster Census, R. M. Foster's Census of Connected Symmetric Trivalent Graphs, Charles Babbage Res. Ctr., Canada 1988.
- [5] A. E. Brouwer, A. M. Cohen and A. Neumaier, Distance–Regular Graphs, Springer-Verlag, New York 1989.
- [6] E. Brown and N. Loehr, Why is PSL(2,7) = GL(3,2)?, Amer. Math. Mo., **116-8**, Oct. 2009, 727–732.
- [7] P. J. Cameron, 6-transitive graphs, J. Combin. Theory Ser. B 28(1980), 168-179.
- [8] G. L. Cherlin, The Classification of Countable Homogeneous Directed Graphs and Countable Homogeneous n-tournaments, Memoirs Amer. Math. Soc., vol. 131, number 612, Providence RI, January 1988.
- [9] H. S. M. Coxeter, Self-dual configurations and regular graphs, Bull. Amer. Math. Soc., 56(1950), 413–455.
- [10] I. J. Dejter, On a {K<sub>4</sub>, K<sub>2,2,2</sub>}-ultrahomogeneous graph, Australasian Journal of Combinatorics, 44(2009), 63-76.
- [11] I. J. Dejter, On Pappus, Desargues and related graphs, submitted.
- [12] I. J. Dejter, From the Coxeter graph to the Klein graph, Journal of Graph Theory, to appear.
- [13] I. J. Dejter, On Biggs-Smith graph and its distance-3 graph, submitted.
- [14] I. J. Dejter, W. Cedeño and V. Jáuregui, A note on Frucht diagrams, Boolean graphs and Hamilton cycles, Discrete Mathematics, 14 (1993), 131–135.
- [15] R. Fraïssé, Sur l'extension aux relations de quelques proprietés des ordres, Ann. Sci. École Norm. Sup. 71 (1954), 363–388.
- [16] R. Frucht, Herstellung von Graphen mit vorgegebener abstrakter Gruppe, Compos. Math. (6) (1939), 239–250.
- [17] A. Gardiner, Homogeneous graphs, J. Combinatorial Theory (B), 20 (1976), 94–102.
- [18] C. Godsil and G. Royle, Algebraic Graph Theory, Springer-Verlag, 2001.
- [19] Ja. Ju. Gol'fand and M. H. Klin, On k-homogeneous graphs, Algorithmic studies in combinatorics (Russian), bf 186(1978), 76–85.
- [20] J. L. Gross and T. W. Tucker, Topological Graph Theory, Wiley Interscience, 1987.
- [21] J. W. P. Hirschfeld, Projective Geometries over Finite Fields, Oxford Science Publications, 2nd ed., Clarendom Press, Oxford 1998.
- [22] D. C. Isaksen, C. Jankowski and S. Proctor, On K<sub>\*</sub>-ultrahomogeneous graphs, Ars Combinatoria, Volume LXXXII, (2007), 83–96.
- [23] A. H. Lachlan and R. Woodrow, Countable ultrahomogeneous undirected graphs, Trans. Amer. Math. Soc. 262 (1980), 51-94.
- [24] C. Ronse, On homogeneous graphs, J. London Math. Soc., s2-17, (1978), 375-379.
- [25] J. Sheehan, Smoothly embeddable subgraphs, J. London Math. Soc., s2-9 (1974), 212–218.
- [26] A. T. White, Graphs of groups on surfaces, North-Holland, Mathematics Studies 188, 2001.

UNIVERSITY OF PUERTO RICO, RIO PIEDRAS, PR 00936-8377 E-mail address: ijdejter@uprrp.edu