Enhancement of spin coherence in a spin-1 Bose condensate by dynamical decoupling approaches

Bo-Yuan Ning, ¹ Jun Zhuang, ¹ J. Q. You, ² and Wenxian Zhang ^{1,*}

¹Key Laboratory of Micro and Nano Photonic Structures (Ministry of Education), Department of Optical Science and Engineering, Fudan University, Shanghai 200433, China ²Department of Physics, Fudan University, Shanghai 200433, China (Dated: December 2, 2024)

We present a theoretical investigation on the enhancement of the spin coherence with periodic, concatenated, or Uhrig dynamical decoupling N-pulse sequences in a $^{87}\mathrm{Rb}$ spin-1 Bose condensate, where the intrinsic dynamical instability in such a ferromagnetically interacting condensate causes spin decoherence and eventually leads to a multiple spatial-domain structure or a spin texture. Our results show that all the three sequences successfully enhance the spin coherence by pushing the wave vector of the most unstable mode in the condensate to a larger value. Among the three sequences with the same number of pulses, the concatenated one shows the best performance in preserving the spin coherence. Interestingly, we find that all the three sequences exactly follow the same enhancement law, $k_-T^{1/2}=c$, with k_- the wave vector of the most unstable mode, T the sequence period, and c a sequence-dependent constant. Such a law between k_- and T is also derived analytically for an attractive scalar Bose condensate subjecting to a periodic dynamical decoupling sequence.

PACS numbers: 03.75.Gg, 03.75.Kk, 03.67.Pp

I. INTRODUCTION

Spin coherence is of key importance to quantum devices utilizing spin degrees of freedom, for instance, a weak field magnetometer based on spin-1 Bose-Einstein condensates (BECs) requiring the spin coherence time to be as long as possible in order to improve the device sensitivity [1]. However, due to the ferromagnetic spin exchange interaction in the ⁸⁷Rb Bose condensates, the intrinsic dynamical instability causes the unstable collective modes to grow exponentially into a spin-domain or spin-texture structure and eventually sabotages the spin coherence of the condensates [2–7]. It is highly demanded to find a practical way to enhance the spin coherence in spinor Bose condensates in order to develop a higher precision magnetometer. In fact, the spin coherence is enhanced in a ⁸7Rb spin-1 condensate by localizing the spin dynamics, which could also unmask other interesting effects induced by the weak magnetic dipolar interactions [5, 8].

A couple of experimental techniques might be employed to manipulate the atomic spin dynamics of a spinor condensate. One is the magnetic radio-frequency pulses, which could rotate the spin in an arbitrary angle along a certain direction [5, 9]. Unfortunately, the spin exchange interaction in spin-1 condensates is rotationally invariant so that the magnetic pulses are not able to control the spin-exchange-interaction induced effects. The other is the optical Feshbach resonance technique, which could adjust both the sign and the magnitude of the spin exchange coefficient, $c_2 = 4\pi\hbar^2(a_2 - a_0)/3m$

with $a_{0,2}$ the s-wave scattering length and m the mass of the atom, in a certain parameter range [10]. It had been theoretically demonstrated that the dynamical instability of the ⁸⁷Rb spin-1 condensate is suppressed by changing the spin exchange coefficient periodically in a cosine form [8].

From the viewpoint of quantum control theory, other forms of modulating the spin exchange coefficient $c_2(t)$ might be not only easier to realize in experiment but also more powerful to suppress the spin decoherence. In the field of quantum information, Uhrig recently put forward an optimal sequence with N π -pulses to dynamically decouple a qubit from its boson environment in a spin-boson model [11]. The Uhrig dynamical decoupling (UDD) sequence has also been applied in a system of a center spin coupled with many nuclear spins [12, 13]. It was proved that the UDD sequence could remove the dephasing terms up to $\mathcal{O}(T^{N+1})$ with T the sequence period [13]. A lot of experiments have followed in various systems to confirm the power of UDD [14–16]. In addition, the concatenated dynamical decoupling (CDD) sequence has also been demonstrated to be powerful in suppressing the decoherence in quantum systems [17– 19. Despite of the success of these dynamical decoupling (DD) sequences, they have never been tested in a Bose-Einstein condensate, where the decoherence is mainly dominated by the unstable collective modes.

In this paper, we theoretically investigate periodic dynamical decoupling (PDD), CDD, and UDD sequences on preserving the spin coherence of a homogenous ⁸⁷Rb spin-1 Bose condensate. By comparing the performance of these sequences, we identify the optimal sequence in suppressing the dynamical instability of the spin-1 Bose condensate. Our results show that all sequences suppress the dynamic instability and the wave vector of the most

^{*} wenxianzhang@fudan.edu.cn

unstable collective modes k_{-} is pushed to a larger value. Although the CDD sequences behave better than the PDD or UDD sequences at the same number of pulses, the same law, $k_{-}T^{1/2}=c$ with c a sequence-dependent constant, is obtained for all the three sequences. For a scalar Bose condensate, our analytical result for a PDD sequence confirms the same law between k_{-} and T.

The paper is organized as follows. In Sec. II, we formulate the spin dynamics of a spin-1 condensate subjecting to a dynamical decoupling pulse sequence and describe our metric to measure the performance of the sequence. In Sec. III, we present numerical results for a spin-1 condensate and compare the performances of PDD, UDD, and CDD sequences. To understand physically the surprising numerical results, we investigate in Sec. IV with analytical method a simple case of a scalar condensate subjecting to a PDD sequence. The conclusion is given in Sec. V and a brief derivation of our analytical results is provided in Appendix A.

II. SPIN DYNAMICS OF A SPIN-1 CONDENSATE SUBJECTING TO DD SEQUENCES

In the mean field theory, the evolution of a homogeneous three-component spin-1 Bose condensate is described by three coupled Gross-Pitaevski equations [20–22]

$$i\hbar \frac{\partial}{\partial t} \Phi_{\pm 1} = [\mathcal{H}_0 + c_2(n_{\pm 1} + n_0 - n_{\mp 1})] \Phi_{\pm 1} + c_2 \Phi_0^2 \Phi_{\mp 1}^*$$
$$i\hbar \frac{\partial}{\partial t} \Phi_0 = [\mathcal{H}_0 + c_2(n_+ + n_-)] \Phi_0 + 2c_2 \Phi_{+1} \Phi_0^* \Phi_{-1}, (1)$$

where $\mathcal{H}_0 = -(\hbar^2/2m)\nabla^2 + V_{ext} + c_0 n$ is the spin-independent Hamiltonian. In the above equations, $c_0 = 4\pi\hbar^2(a_0 + 2a_2)/(3m)$ represents the spin-independent interaction and $n_i(\mathbf{r}) = |\Phi_i(\mathbf{r})|^2$ is the total density of the condensate with $i = 0, \pm 1$ and Φ_i the condensate wave function of the *i*th component.

The spin dynamics of the spin-1 condensate is determined by the rest spin exchange terms containing c_2 . Depending on the sign of c_2 , the spin exchange interaction can be either ferromagnetic ($c_2 < 0$, such as ⁸⁷Rb condensates) or antiferromagnetic ($c_2 > 0$, such as ²³Na condensates) [23–30]. It was shown that a ferromagnetically interacting spin-1 Bose condensate is dynamically unstable while an antiferromagnetically interacting one is dynamically stable [3]. In other words, the spin coherence of a ferromagnetically interacting spin-1 condensate is lost, since some collective modes grow exponentially due to the intrinsic dynamical instability.

According to the Bogoliubov approximation, the time dependent equations of motion for the collective modes in a condensate can be cast in a matrix form as follows [31]

$$i\hbar \frac{\partial \mathbf{x}}{\partial t} = M \cdot \mathbf{x},$$
 (2)

where $\mathbf{x} = (\delta \Psi_{+1}, \delta \Psi_0, \delta \Psi_{-1}, \delta \Psi_{+1}^*, \delta \Psi_0^*, \delta \Psi_{-1}^*)$ denotes the amplitude of the collective modes and M is an effective Hamiltonian. In general, M has a matrix form as

$$M = \begin{pmatrix} A & B \\ -B^* & -A^* \end{pmatrix}, \tag{3}$$

where for a spin-1 condensate

$$A = \varepsilon_k I + c_0 A_0 + c_2 A_2$$

$$B = c_0 B_0 + c_2 B_2.$$

Here, $\varepsilon_k = \hbar^2 k^2/(2m)$ is the kinetic energy of the collective mode in a plane wave form with a wave vector k, I is a 3×3 identity matrix, and $A_{0,2}$, $B_{0,2}$ are also 3×3 matrices given as following,

$$A_{0} = \begin{pmatrix} n_{+1} & \Phi_{0}^{*}\Phi_{+1} & \Phi_{-1}^{*}\Phi_{+1} \\ \Phi_{0}\Phi_{+1}^{*} & n_{0} & \Phi_{0}\Phi_{-1}^{*} \\ \Phi_{-1}\Phi_{+1}^{*} & \Phi_{0}^{*}\Phi_{-1} & n_{-1} \end{pmatrix},$$

$$A_{2} = \begin{pmatrix} n_{+1} + n_{0} & \Phi_{0}\Phi_{-1}^{*} & -\Phi_{-1}^{*}\Phi_{+1} \\ \Phi_{0}^{*}\Phi_{-1} & n_{+1} + n_{-1} & \Phi_{0}^{*}\Phi_{+1} \\ -\Phi_{-1}\Phi_{+1}^{*} & \Phi_{0}\Phi_{+1}^{*} & n_{-1} + n_{0} \end{pmatrix},$$

$$B_{0} = \begin{pmatrix} n_{+1} & \Phi_{0}\Phi_{+1} & \Phi_{-1}\Phi_{+1} \\ \Phi_{0}\Phi_{+1} & n_{0} & \Phi_{0}\Phi_{-1} \\ \Phi_{-1}\Phi_{+1} & \Phi_{0}\Phi_{-1} & n_{-1} \end{pmatrix},$$

$$B_{2} = \begin{pmatrix} n_{+1} & \Phi_{0}\Phi_{+1} & n_{0} - \Phi_{-1}\Phi_{+1} \\ \Phi_{0}\Phi_{+1} & 2\Phi_{-}\Phi_{+} & \Phi_{0}\Phi_{-1} \\ n_{0} - \Phi_{-1}\Phi_{+1} & \Phi_{0}\Phi_{-1} & n_{-1} \end{pmatrix}.$$

Clearly, although $A_{0,2}$ are Hermitian and $B_{0,2}$ are symmetric, the matrix M is neither Hermitian nor symmetric. However, the matrix M has paired eigenvalues with the same amplitude but different sign, due to its particular form [31]. The dynamical instability of a condensate is manifested as the existence of at least one pair of complex eigenvalues [3].

By employing the optical Feshbach resonance technique, the spin exchange coefficient c_2 can be tuned not only in amplitude but also in sign [10]. It occurs naturally to utilize such a technique to suppress the dynamical instability in a ferromagnetically interacting spin-1 Bose condensate. Previous theoretical investigation has indeed demonstrated the suppression effect by modulating $c_2(t)$ in a simple cosine form [8].

From the viewpoint of the control theory, there are many more complicated DD pulse sequences which may outperform the simple cosine modulation of $c_2(t)$ in suppressing the dynamical instability and enhancing the spin coherence. In addition, these pulse sequences are much easier to implement in experiment. Hereafter, applying a dynamical decoupling pulse means alternating the sign of c_2 but keeping its amplitude.

A PDD sequence denotes flipping the sign of c_2 back and forth periodically [Fig. 1(top panel)]. By different level concatenation of PDD sequences, we obtain the CDD sequences [Fig. 1(middle panel)]. A UDD sequence




FIG. 1. Various PDD (top), CDD (middle), and UDD (bottom) sequences. The vertical short lines mark the time of each applied pulse.

[Fig. 1(bottom panel)] containing N pulses is defined as [11-13]

$$\tau_j = \frac{T}{2} \left[\cos \left(\frac{\pi(j-1)}{N+1} \right) - \cos \left(\frac{\pi j}{N+1} \right) \right], \quad (4)$$

where τ_j is the delay between the j-1th and (j)th pulse and $T = \sum_{j=1}^{N+1} \tau_j$ is the period of the total sequence. We notice that the CDD₁ (CDD at one-level concatenation), UDD₁ (one-pulse UDD), and PDD sequence are the same, and CDD₂ and UDD₂ are also the same.

There are various choices of metric to measure the pulse sequence effect. We choose the wave vector of the most unstable mode, k_- , since the most unstable mode dominates the dynamics of the spin-1 condensate [3]. The larger the value of k_- is, the better the performance of the pulse sequence will be. For a spin-1 condensate under many DD pulses, we adopt the following numerical method to obtain the k_- .

By applying a sequence of N DD pulses, the time evolution operator U_T of the collective modes of the spin-1 Bose condensate is

$$U_T \equiv \mathcal{T} \exp \left[-\frac{i}{\hbar} \int_0^T dt' M(t') \right]$$

= $\exp[-iM_{\pm}\tau_{N+1}] \dots \exp[-iM_{\mp}\tau_2] \exp[-iM_{\pm}\tau_1],$ (5)

where \mathcal{T} denotes the time-ordering operator, and M_{\pm} denotes the M matrix with the c_2 being positive or negative. By diagonalizing U_T and reexpressing it as $U_T = V^{\dagger} \exp(-iTF)V$ with F a 6×6 diagonal matrix, we identify the wave vector of the most unstable mode k_- by searching the largest imaginary part of F for different wave vector k [8].

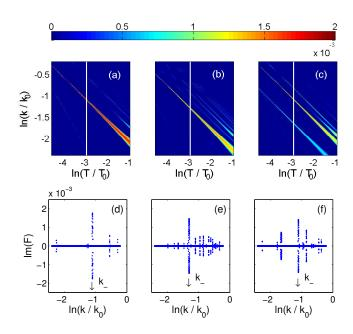


FIG. 2. (Color online) Dependence of the imaginary part of the Floquet operator F on the wave vector k and the period T for sequences (a) PDD₃, (b) UDD₅, and (c) CDD₃. Lower panels show the k dependence for (d) PDD₃, (e) UDD₅, and (f) CDD₃ at $T = T_0/20$ which is marked by the vertical white lines in panel (a), (b), and (c), respectively. Here, $k_0 = 1$ and $T_0 = \pi/\left|c_2n\sqrt{n_0(1-n_0)}\cos(\theta_0/2)\right| = \pi/(0.4|c_2|n)$ [8, 32], where the initial condition is $\theta_0 = 0$ and $n_0 = 0.8$. In calculations we have set $c_0 = 1$, n = 1, and $c_2 = -0.0046$ which are the parameters of ⁸⁷Rb spin-1 condensates.

III. NUMERICAL RESULTS FOR A SPIN-1 BOSE CONDENSATE

Following the procedure described at the end of Sec. II, we obtain numerically the dependence of the unstable modes on the DD sequence periods for a spin-1 Bose condensate. For the numerical simplicity, we set m=1 and $\hbar=1$ in the following derivation. The results are presented in Fig. 2 and Fig. 3(a). Several interesting observations are listed as follows.

- i) Compared to the free evolution $(T = T_0)$, all the DD sequences suppress the dynamical instability of the spin-1 condensate in three ways, narrowing the area of the unstable region, shifting k_- to a larger value, and decreasing the value of $F_- = Im(F)|_{k_-}$ (the exponential growth rate of the most unstable mode).
- ii) Comparing the performances of the same DD sequence at different period T, we find that F_- is almost the same but k_- is shifted to a larger value with T decreasing.
- iii) At the same number of pulses (N=5) and the same sequence period, the UDD sequence shifts k_{-}

the least and the CDD and PDD sequences behave almost the same (both better than the UDD) [see Fig. 3(a)], while the CDD sequence suppresses the growth rate F_{-} more than the PDD [see Fig. 2(d) and (f)].

iv) The relationship between k_{-} and T for all PDD, UDD, and CDD sequences follows exactly the same power law: $k_{-}T^{1/2} = c$ where c is sequence-dependent constant [by numerically fitting the slope of the lines in of Fig. 3(a)].

The above results clearly indicate that the dynamical instability in a ferromagnetically interacting spin-1 Bose condensate is essentially inhibited once the wavelength of the most unstable mode $2\pi/k_-$ is less than the spin healing length $\xi = h/\sqrt{2m|c_2|n}$. Our results shows that CDD sequences suppress the dynamical instability most effectively, and thus are the best choice to enhance the spin coherence in a spin-1 Bose condensate.

It is challenging to fully understand all the above numerical results for a spin-1 Bose condensate in a simple picture, especially the result(iv), because it is difficult to obtain analytical results with the effective Hamiltonian M matrix [Eq. (3)] or the F matrix. To circumvent these difficulties, we investigate the effect of the same DD sequences but in a scalar Bose condensate, where it is possible for us to obtain the same behaviors but in an analytical way.

IV. RESULTS FOR SCALAR BOSE CONDENSATE

Similar to the case of a spin-1 Bose condensate, we still focus on the changes of k_- of the most unstable mode of a scalar condensate subjecting to DD pulses, which alternate the sign of the interaction coefficient $g=4\pi\hbar^2a_s/m$ with a_s the s-wave scattering length. The interaction between atoms is repulsive if g>0 and attractive if g<0 [33]. For a homogeneous scalar condensate with attractive interaction, the system is intrinsically unstable [34]. By flipping the sign of g periodically, it is possible to suppress the instability of an attractively interacting Bose condensate [8]. Fortunately, both the sign and the amplitude of g can be precisely tuned in experiments via the Feshbach resonance technique [35].

The time-dependent effective Hamiltonian M(t) matrix of the collective modes in the scalar condensate modulated by a PDD₁ sequence is

$$M(t) = \begin{cases} M_+, & t \in \left[0, \frac{T}{2}\right) \\ M_-, & t \in \left[\frac{T}{2}, T\right) \end{cases}$$

where

$$M_{\pm} = \begin{pmatrix} \varepsilon_k \pm gn & \pm gn \\ \mp gn & -(\varepsilon_k \pm gn) \end{pmatrix}. \tag{6}$$

Following exactly the same procedures in Eq. (5) for the above M matrix, we diagonalize the corresponding time

evolution operator U_T , find out the eigenvalues of the Flouqet operator F, extract the mode containing largest imaginary part F_- and the corresponding wave vector k_- . For a scalar Bose condensate, the matrix M(t) is much simpler than the one in a spin-1 condensate, thus it is possible for us to obtain analytical results for a PDD₁ sequence. For convenience, we reform the matrix M_{\pm} in Pauli matrices as

$$M_{+} = (\varepsilon_k \pm gn) \cdot \sigma_z \pm ign \cdot \sigma_y. \tag{7}$$

By utilizing the properties of Pauli matrices, it is straightforward to obtain the time evolution operator

$$U_{\pm} \equiv \exp(-i\tau M_{\pm})$$

= $\cos(\tau x_{\pm}) - \frac{i}{x_{\pm}} [(\varepsilon_k \pm gn) \cdot \sigma_z \pm ign \cdot \sigma_y] \sin(\tau x_{\pm}),$

where $x_{\pm} = \sqrt{\varepsilon_k(\varepsilon_k \pm 2gn)}$ and $\tau = T/2$. The propagator in a complete period is

$$U_T = U_- U_+ = \begin{pmatrix} P - iQ_z & -Q_x + iQ_y \\ -Q_x + iQ_y & P + iQ_z \end{pmatrix}, \quad (8)$$

and the corresponding eigenvalues of U_T is

$$\lambda = P \pm \sqrt{Q_x^2 + Q_y^2 - Q_z^2},\tag{9}$$

where

$$\begin{split} P &= \cos(\tau x_-) \cos(\tau x_+) - \frac{\varepsilon_k^2}{x_- x_+} \sin(\tau x_-) \sin(\tau x_+), \\ Q_x &= \frac{2\varepsilon_k gn}{x_- x_+} \sin(\tau x_-) \sin(\tau x_+), \\ Q_y &= \frac{gn}{x_-} \sin(\tau x_-) \cos(\tau x_+) - \frac{gn}{x_+} \cos(\tau x_-) \sin(\tau x_+), \\ Q_z &= \frac{\varepsilon_k - gn}{x_-} \sin(\tau x_-) \cos(\tau x_+) \\ &+ \frac{\varepsilon_k + gn}{x_+} \cos(\tau x_-) \sin(\tau x_+). \end{split}$$

Since $\lambda = \exp(-iTF)$, the imaginary part of the Flouquet operator follows as

$$Im(F) = \frac{1}{T} \ln |\lambda|. \tag{10}$$

We notice that the kinetic energy ε_k of the most unstable mode is much larger than the interaction energy gn if the PDD₁ sequence period T is small. By assuming $gn \ll \varepsilon_k$ and keeping to the second order of (gn/ε_k) , we analytically obtain the relationship between the wave vector k_- of the most unstable mode and the sequence period T from Eq. (8)-Eq. (10) as

$$k_{-}T^{1/2} = c (11)$$

with $c = \sqrt{2\pi}$ (See the Appendix A for a detailed derivation).

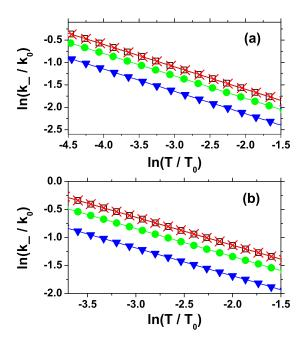


FIG. 3. (Color online) Numerical results of power law relationship between the wave vector k_- of the most unstable mode and the sequence period T for (a) spin-1 condensates and (b) scalar condensates: open squares — CDD₃, crosses — PDD₃, filled circles — UDD₅, filled triangles — PDD₁. The specific fitting results are shown in Table I. The parameters for the scalar condensates are g=-0.0046 and n=1.

TABLE I. Numerical fitting values of the slope, intercept and calculated $c^2/2\pi$ for lines in Fig. 3 for spin-1 condensates [denoted below as (a)] and scalar condensates [denoted as (b)]. In calculations, $c^2 = \pi \exp(2y_0) / \left[|c_2| n \sqrt{n_0(1-n_0)} \right]$ for spin-1 condensates and $c^2 = 2\pi \exp(2y_0) / (|g|n)$ for scalar condensates.

	slope	intercept (y_0)	$c^2/2\pi$
(a) PDD ₁	-0.473	-3.051	0.608
(a) UDD ₅	-0.499	-2.799	1.006
(a) PDD ₃	-0.495	-2.583	1.551
(a) CDD ₃	-0.495	-2.583	1.551
(b) PDD ₁	-0.498	-2.681	1.020
(b) UDD_5	-0.499	-2.341	2.013
(b) PDD ₃	-0.499	-2.137	3.027
(b) CDD ₃	-0.499	-2.137	3.027

It is difficult to obtain the analytical results for other more complex sequences such as UDD_5 , PDD_3 , or CDD_3 , thus we carry out numerical calculations for the scalar condensates. The results are shown in Fig. 3(b). As

shown clearly in Fig. 3, no matter in a spin-1 condensate or in a scalar condensate, all sequences exhibit the same relationship between k_- and T: $k_-T^{1/2} = c$ with c a sequence-dependent constant (shown in Table I).

V. CONCLUSION

In conclusion, we theoretically investigate the PDD, CDD and UDD pulse sequences on suppressing the unstable collective modes in a spin-1 Bose Einstein condensate. Our numerical results show that the three DD sequences are able to effectively protect the coherence of the spin-1 condensate. The wave vector k_- of the most unstable mode is shifted to a much larger value, which in fact enhances the spin coherence of the condensate. Furthermore, with the aid of analytical results in a scalar condensate, we confirm an interesting law between k_- and sequence period T as $k_-T^{1/2}=c$, where c is a sequence-dependent constant.

ACKNOWLEDGMENTS

BYN and WZ acknowledge support by the National Natural Science Foundation of China Grant No. 10904017, NCET, Specialized Research Fund for the Doctoral Program of Higher Education of China under Grant No. 20090071120013, and Shanghai Pujiang Program under Grant No. 10PJ1401300. JQY and WZ acknowledge support by the 973 Program Grant No. 2009CB929300.

Appendix A: Derivation of Eq. (11)

According to the discussion in Sec. IV, we extract the most unstable mode which has the largest growth rates F_{-} , satisfying $d[Im(F)]/dk|_{k_{-}} = 0$. Using Eq. (10), we find the derivative of F is

$$\frac{dIm(F)}{dk} = \frac{1}{T} \frac{d(\ln |\lambda|)}{dk}.$$
 (A1)

where

$$|\lambda| = \begin{cases} \left| P + \sqrt{Q_x^2 + Q_y^2 - Q_z^2} \right|, & \lambda \text{ is real,} \\ \sqrt{P^2 + Q_z^2 - Q_x^2 - Q_y^2}, & \lambda \text{ is complex} \end{cases}$$
(A2)

with P and $Q_{x,y,z}$ shown in Eq. (9). In the complex λ case, $|\lambda|=1$ and Im(F)=0, which means a stable collective mode. While in the real λ case, by defining $\epsilon=gn/\varepsilon_k\ll 1$, λ is reformed as

$$\lambda = \cos y_{+} \cos y_{-} - \frac{1}{\sqrt{1 - 4\epsilon^{2}}} \sin y_{+} \sin y_{-} +$$

$$\lambda = \cos y_{+} \cos y_{-} - \frac{1}{\sqrt{1 - 4\epsilon^{2}}} \sin y_{+} \sin y_{-} + \sqrt{\frac{1}{8\epsilon^{2} - 2} \left[1 - \cos 2y_{+} \cos 2y_{-} + 2\epsilon^{2} \left(\cos 2y_{+} + \cos 2y_{-} + \cos 2y_{+} \cos 2y_{-} - 3 \right) + \sqrt{1 - 4\epsilon^{2}} \sin 2y_{+} \sin 2y_{-} \right]},$$
(A3)

where $y_{\pm} = \varepsilon_k \tau \sqrt{1 \pm 2\epsilon}$. By keeping terms up to ϵ^2 , we get

$$\lambda \approx \cos(y_+ + y_-) - 2\epsilon^2 \sin y_+ \sin y_- + \sqrt{-\sin^2(y_+ + y_-) - 4\epsilon^2 \cos(y_+ + y_-) \sin y_+ \sin y_-} . \tag{A4}$$

Considering the fact that $\epsilon \ll 1$ and λ is real (which requires the terms under the square root must be of the order of ϵ^2), we get $y_+ \approx y_- \approx k^2 \tau/2$ and

$$\lambda \approx \cos(y_+ + y_-) + O(\epsilon).$$
 (A5)

So, as long as $y_+ + y_- = \pi$,

$$\frac{dF_{-}}{dk} = 0.$$

Therefore, we prove the relationship of Eq. (11) that $k_{-}T^{1/2} = \sqrt{2\pi}$.

Another concern is the suppression of F_{-} . According to Eq. (A4), when $k_{-}T^{1/2} = \sqrt{2\pi}$,

$$\lambda = -1 + 4\frac{|g|n}{k^2} \tag{A6}$$

if we keep terms up to the order of ϵ . Finally we obtain that

$$F_{-} = \frac{1}{T} \ln \left(1 - 4 \frac{|g|n}{k_{-}^{2}} \right).$$
 (A7)

As a consequence, F_{-} depends very weakly on k_{-} .

- [1] M. Vengalattore, J. M. Higbie, S. R. Leslie, J. Guzman, L. E. Sadler, and D. M. Stamper-Kurn, Phys. Rev. Lett. **98**, 200801 (2007).
- [2] M. S. Chang, Q. S. Qin, W. X. Zhang, L. You, and M. S. Chapman, Nature Phys. 1, 111 (2005).
- [3] W. X. Zhang, D. L. Zhou, M. S. Chang, M. S. Chapman, and L. You, Phys. Rev. Lett. 95, 180403 (2005).
- [4] Q. Gu and H. Qiu, Phys. Rev. Lett. 98, 200401 (2007).
- [5] M. Vengalattore, S. R. Leslie, J. Guzman, and D. M. Stamper-Kurn, Phys. Rev. Lett. 100, 170403 (2008).
- [6] J. Kronjäger, C. Becker, P. Soltan-Panahi, K. Bongs, and K. Sengstock, Phys. Rev. Lett. 105, 090402 (2010).
- [7] M. Matuszewski, Phys. Rev. Lett. 105, 020405 (2010).
- [8] W. X. Zhang, B. Sun, M. S. Chapman, and L. You, Phys. Rev. A 81, 033602 (2010).
- [9] F. Gerbier, A. Widera, S. Fölling, O. Mandel, and I. Bloch, Phys. Rev. A 73, 041602 (2006).
- [10] C. D. Hamley, E. M. Bookjans, G. Behin-Aein, P. Ahmadi, and M. S. Chapman, Phys. Rev. A 79, 023401
- [11] G. S. Uhrig, Phys. Rev. Lett. 98, 100504 (2007).
- [12] B. Lee, W. M. Witzel, and S. Das Sarma, Phys. Rev. Lett. **100**, 160505 (2008).
- [13] W. Yang and R. B. Liu, Phys. Rev. Lett. 101, 180403 (2008).
- [14] M. J. Biercuk, H. Uys, A. P. VanDevender, N. Shiga, W. M. Itano, and J. J. Bollinger, Nature 458, 996 (2009).
- [15] J. Du, X. Rong, N. Zhao, Y. Wang, J. Yang, and R. B. Liu, Nature 461, 1265 (2009).
- [16] G. de Lange, Z. H. Wang, D. Riste, V. V. Dobrovitski, and R. Hanson, Science 330, 60 (2010).

- [17] K. Khodjasteh and D. A. Lidar, Phys. Rev. Lett. 95, 180501 (2005).
- [18] W. Zhang, V. V. Dobrovitski, L. F. Santos, L. Viola, and B. N. Harmon, Phys. Rev. B 75, 201302 (2007).
- [19] W. Yao, R.-B. Liu, and L. J. Sham, Phys. Rev. Lett. 98, 077602 (2007).
- [20] T. L. Ho, Phys. Rev. Lett. 81, 742 (1998).
- [21] T. Ohmi and K. Machida, J. Phys. Soc. Jpn 67, 1822 (1998).
- [22] C. K. Law, H. Pu, and N. P. Bigelow, Phys. Rev. Lett. **81**, 5257 (1998).
- [23] D. M. Stamper-Kurn, M. R. Andrews, A. P. Chikkatur, S. Inouye, H. J. Miesner, J. Stenger, and W. Ketterle, Phys. Rev. Lett. 80, 2027 (1998).
- [24] J. Stenger, S. Inouye, D. Stamper-Kurn, H. Miesner, A. Chikkatur, and W. Ketterle, Nature **396**, 345 (1998).
- [25] M. D. Barrett, J. A. Sauer, and M. S. Chapman, Phys. Rev. Lett. 87, 010404 (2001).
- [26] H. Schmaljohann, M. Erhard, J. Kronjäger, M. Kottke, S. van Staa, L. Cacciapuoti, J. J. Arlt, K. Bongs, and K. Sengstock, Phys. Rev. Lett. **92**, 040402 (2004).
- [27] M.-S. Chang, C. D. Hamley, M. D. Barrett, J. A. Sauer, K. M. Fortier, W. Zhang, L. You, and M. S. Chapman, Phys. Rev. Lett. **92**, 140403 (2004).
- [28] T. Kuwamoto, K. Araki, T. Eno, and T. Hirano, Phys. Rev. A 69, 063604 (2004).
- A. Widera, F. Gerbier, S. Fölling, T. Gericke, O. Mandel, and I. Bloch, Phys. Rev. Lett. 95, 190405 (2005).
- A. T. Black, E. Gomez, L. D. Turner, S. Jung, and P. D. Lett, Phys. Rev. Lett. 99, 070403 (2007).
- [31] O. Maldonado, J. Math. Phys. 34, 5016 (1993).

- [32] H. Pu, C. K. Law, S. Raghavan, J. H. Eberly, and N. P. Bigelow, Phys. Rev. A 60, 1463 (1999).
- [33] F. Dalfovo, S. Giorgini, L. P. Pitaevskii, and S. Stringari, Rev. Mod. Phys. 71, 463 (1999).
- [34] Y. Kagan, G. V. Shlyapnikov, and J. T. M. Walraven, Phys. Rev. Lett. 76, 2670 (1996).
- [35] J. L. Roberts, N. R. Claussen, J. P. Burke, C. H. Greene, E. A. Cornell, and C. E. Wieman, Phys. Rev. Lett. 81, 5109 (1998).