Long-range Energy Transfer and Ionization in Extended Quantum Systems Driven by Ultrashort Spatially Shaped Laser Pulses

Guennaddi K. Paramonov^a, André D. Bandrauk^b, and Oliver Kühn^{a*}

DOI: 10.1039/b000000x

The processes of ionization and energy transfer in a quantum system composed of two distant H atoms with an initial internuclear separation of 100 atomic units (5.29 nm) have been studied by the numerical solution of the time-dependent Schrödinger equation beyond the Born-Oppenheimer approximation. Thereby it has been assumed that only one of the two H atoms was excited by temporally and spatially shaped laser pulses at various laser carrier frequencies. The quantum dynamics of the extended H-H system, which was taken to be initially either in an unentangled or an entangled ground state, has been explored within a linear three-dimensional model, including two z coordinates of the electrons and the internuclear distance R. An efficient energy transfer from the laser-excited H atom (atom A) to the other H atom (atom B) and the ionization of the latter have been found. It has been shown that the physical mechanisms of the energy transfer as well as of the ionization of atom B are the Coulomb attraction of the laser driven electron of atom A by the proton of atom B and a short-range Coulomb repulsion of the two electrons when their

The processes of ionization and energy transfer in a quantum sy separation of 100 atomic units (5.29 nm) have been studied by th beyond the Born-Oppenheimer approximation. Thereby it has temporally and spatially shaped laser pulses at various laser con-system, which was taken to be initially either in an unentangled three-dimensional model, including two *z* coordinates of the elect from the laser-excited H atom (atom A) to the other H atom (ato-shown that the physical mechanisms of the energy transfer as we the laser driven electron of atom A by the proton of atom B and wave functions strongly overlap in the domain of atom B. **1 Introduction** Long-range energy transfer among distant quantum systems has attracted considerable interest recently in theory and ex-periment. ¹⁻⁸ Extended quantum systems such as those com-posed of two atoms separated by several nanometers are also referred to as 'extreme quantum systems'.⁸ The energy trans-fer from an excited atom to its neighbor, the so-called in-teratomic Coulombic decay (ICD), has been first studied by Cederbaum *et al.* for molecular clusters.¹ ICD is well es-tablished experimentally for inner-valence excitation of many electron systems.²⁻⁶ In recent work⁷, ICD was demonstrated experimentally for a helium dimer at interatomic distances up to about 12 a.u. Since helium atoms have no inner-valence electrons, a different type of ICD has been suggested for this case which does not require an overlap of the electronic wave functions.⁷ The present work is addressed to an extended quantum sys-tem composed of two H atoms, to be referred to as atoms A and B. The atoms are assumed to be initially separated by an internuclear distance of R = 100 a.u. which, although chosen

internuclear distance of R = 100 a.u. which, although chosen somewhat arbitrary, will highlight the particular properties of the laser driven dynamics of such systems. The extended H-H system interacts with laser pulses having narrow spatial envelopes, such that practically only atom A is excited by the laser field directly, while atom B is almost not affected. The laser field is linearly polarized along the z-axis, and the protons and electrons are assumed to move along the polarization direction of the laser field only. Three different initial conditions will be considered, which comprises one being of atomic origin where the (unentangled) electronic wave function is given by the direct product of the respective atomic wave functions, and two corresponding to a molecular origin where the (entangled) electronic wave function is either symmetrized (singlet) or antisymmetrized (triplet).

In our recent work⁹, energy transfer and ionization in this extended H-H system excited by spatially shaped laser pulses (both narrow and Gaussian type shape) have been studied at the laser carrier frequency of $\omega = 1.0$ a.u., corresponding to the ground-state energy of H-H at R = 100 a.u.. Both unentangled atomic states and entangled molecular singlet states were used as the initial states in ref. 9. In the present work, we extend this study to a wide range of laser carrier frequencies, including $\omega = 0.5$ a.u. corresponding to the ground-state energy of an individual H atom. Further, we will include the case of an initial triplet state. As far the spatial shape of the laser field is concerned we will consider the case of a narrow shape only, which excites dominantly one atom. Therefore, such a pulse is most suitable for investigating energy transfer and ionization in this extended quantum systems. For a discussion of the effect of a broad spatial envelope we refer to ref. 9.

The relative simplicity of the H-H model used here, i.e. one-dimensional electrons (coordinates z_1 and z_2) and protons (coordinate R), makes it possible to treat the long-range electronic motion explicitly together with the nuclear motion and to reveal the role played by the overlap of the electronic wave functions and by the electron-electron Coulombic repulsion.

^a Institut für Physik, Universität Rostock, D-18051 Rostock, Germany. Fax: +49 381 498 6942; Tel: +49 381 498 6950; E-mail: oliver.kuehn@unirostock.de

^b Laboratorie de Chimie Théorique, Faculté des Sciences, Université de Sherbrooke, Sherbrooke, Québec, Canada J1K 2R1

However, effects similar to those presented below can be anticipated to occur in more complex extended quantum systems as well. Such systems can be in the bound state, as a helium dimer⁷ for example, or represent spatially well separated atoms as those studied in the present work.

The paper is organized as follows. The model, equations of motion and techniques are described in section 2. Results obtained for energy transfer and ionization of H-H in a wide range of carrier frequencies of the applied temporally and spatially shaped laser pulses and the laser-driven dynamics of H-H at several carrier frequencies are presented in section 3. The results obtained are summarized in the concluding section 4.

2 Theoretical Model and Computational Methods

2.1 Time-dependent Schrödinger Equation

Within the linear three-dimensional model used in this paper to describe the H-H system excited by temporally and spatially shaped laser fields, the total Hamiltonian \hat{H}_{T} consists of two parts,

$$\hat{H}_{\rm T}(R, z_1, z_2, t) = \hat{H}_{\rm S}(R, z_1, z_2) + \hat{H}_{\rm SF}(z_1, z_2, t),$$
 (1)

where $\hat{H}_{S}(R, z_1, z_2)$ represents the H-H system and $\hat{H}_{SF}(z_1, z_2, t)$ describes its interaction with the laser field. The applied laser field is linearly polarized along the *z*-axis, the nuclear and the electronic motion are restricted to the polarization direction of the laser electric field. Accordingly, the two *z* coordinates of electrons, z_1 and z_2 , measured with respect to the nuclear center of mass, are treated explicitly together with the internuclear distance *R*. A similar model has been used previously, e.g. in ref. 10, for the H₂ molecule.

The total non-Born-Oppenheimer Hamiltonian of the H-H system (employing atomic units) reads

$$\hat{H}_{\rm S}(R, z_1, z_2) = -\frac{1}{m_{\rm p}} \frac{\partial^2}{\partial R^2} + V_{\rm pp}(R)$$
$$+ \sum_{k=1}^2 \left[-\frac{1}{2\mu_{\rm e}} \frac{\partial^2}{\partial z_k^2} + V_{\rm ep}(z_k, R) \right] + V_{\rm ee}(z_1, z_2), \qquad (2)$$

where m_p is the proton mass, $\mu_e = 2m_p/(2m_p + 1)$ is the electron reduced mass, and non-diagonal mass-polarization terms are neglected. The Coulomb potentials in eqn (2) are

$$V_{\rm pp}(R) = \frac{1}{R}, \quad V_{\rm ee}(z_1, z_2) = \frac{1}{\sqrt{(z_1 - z_2)^2 + \alpha}},$$
$$V_{\rm ep}(z_k, R) = -\frac{1}{\sqrt{(z_k - R/2)^2 + \beta}} - \frac{1}{\sqrt{(z_k + R/2)^2 + \beta}}, \quad (3)$$

where k = 1, 2, and the regularization parameters, $\alpha = 0.1 \times 10^{-3}$ and $\beta = 1.995$, have been chosen such as to reproduce the ground-state (GS) energy of the H-H system at R = 100 a.u. ($E_{H-H}^{GS} = -1.0$ a.u.).

The interaction of the H-H system with the laser field, $\hat{H}_{SF}(z_1, z_2, t)$, is treated semiclassically within the electric dipole approximation via the vector potential,

$$\hat{H}_{\rm SF}(z_1, z_2, t) = -\frac{1}{c} \frac{\partial A(t)}{\partial t} (1+\gamma) \sum_{k=1}^2 F(z_k) z_k, \qquad (4)$$

where $\gamma = (1 + 2m_p)^{-1}$, A(t) is the vector potential, c is the speed of light, and F(z) is the spatial-shape function, or spatial envelope, of the laser field. The following, \sin^2 -type, narrow spatial envelope of the laser pulse acting practically only on atom A was used for $z = z_1$ and $z = z_2$:

$$F(z) = \sin^2 \left[\frac{\pi(z - z_a)}{z_b - z_a} \right], \quad z_a \le z \le z_b, \tag{5}$$

where $z_a = -60$ a.u., $z_b = -40$ a.u., and F(z) = 0 otherwise. The vector potential A(t) in eqn (4) is chosen as follows:

$$A(t) = \frac{c}{\omega} \mathcal{E}_0 \sin^2(\pi t/t_p) \cos(\omega t + \phi), \qquad (6)$$

where \mathcal{E}_0 is the amplitude, t_p is the pulse duration, ω is the laser carrier frequency, and ϕ is the carrier-envelope phase. The definition of the system-field interaction via the vector potential by eqn (4), suggested in ref. 11, ensures that the electric field has a vanishing direct-current component and satisfies Maxwell's equations in the propagation region.

It is suitable to define, on the basis of eqns (4) and (6), the local effective-field amplitude for atom A as follows:

$$\mathcal{E}_0^{\mathbf{A}} = \mathcal{E}_0 F(z_{\mathbf{A}}),\tag{7}$$

where $z_A = -50$ a.u. (atom B is located initially at $z_B = 50$ a.u.). The respective time-dependent electric field acting on atom A reads

$$\mathcal{E}^{A}(t) = \mathcal{E}_{0}^{A}[\sin^{2}(\pi t/t_{p})\sin(\omega t + \phi) - \frac{\pi}{\omega t_{p}}\sin(2\pi t/t_{p})\cos(\omega t + \phi)].$$
(8)

The first term in eqn (8) corresponds to a laser pulse with a \sin^2 -type temporal envelope, and the second term appears due to the finite pulse duration.^{11,12}

The 3D time-dependent Schrödinger equation,

$$i\frac{\partial}{\partial t}\Psi = \left[\hat{H}_{\rm S}(R,z_1,z_2) + \hat{H}_{\rm SF}(z_1,z_2,t)\right]\Psi,\tag{9}$$

has been solved numerically with the propagation technique adapted from refs. 13 and 14 for both electron and proton motion. In particular, calculations for the electron motion have

^{2 |} Submitted to Phys. Chem. Chem. Phys., 1–11

been performed by using 200-point non-equidistant grids for the Hermite polynomials and corresponding weights for the numerical integration on the interval $(-\infty,\infty)$ for the z_1 and z_2 coordinates. For the nuclear coordinate *R*, a 256-point equidistant grid has been used on the interval [75 a.u., 125 a.u.]. The time-step of the propagation was $\Delta t = 0.021$ a.u..

The wave function of the initial state has been obtained by the numerical propagation of the equation of motion, eqn (9), in the imaginary time, with the laser field being switched off $(\mathcal{E}_0 = 0)$. Three cases will be considered, which correspond to different preparation conditions and are either of atomic or molecular origin (see next subsections). Note before proceeding that the case of unentangled atomic states is more likely to be realized experimentally. For example, at a gas pressure of 1 atm., the interatomic distance is about 100 a.u.. In contrast entangled molecular states require additional steps such as dissociation of H₂ molecules or generation of entanglement between two individual H atoms.

The wave function analysis will be performed on the basis of the electron probabilities $P(z_1)$ and $P(z_2)$ defined as follows:

$$P(z_{1/2}) = \int dR \int dz_{2/1} |\Psi(R, z_1, z_2)|^2$$
(10)

for electron $e_{1/2}$ initially belonging to atom A/B with proton $p_{A/B}$. These electron probabilities give the overall probability to find an electron at a specified point of the *z*-axis at any position of the other electron and at any internuclear distance.

2.2 Product Initial State

In this case, which is termed to be of *atomic origin* (two distant H atoms), the spatial part of the initial unentangled ground-state wave function of H-H used in the imaginary time propagation was defined by the non-symmetrized Heitler-London wave function as follows:

$$\Psi(R, z_1, z_2, t=0) = \Psi_{1S_{\rm A}}(z_1)\Psi_{1S_{\rm B}}(z_2)\Psi_{\rm G}(R), \qquad (11)$$

where $\Psi_{1S_A}(z_1) = e^{-|z_1-z_A|}$ at $z_A = -50$ a.u., $\Psi_{1S_B}(z_2) = e^{-|z_2-z_B|}$ at $z_B = 50$ a.u., and $\Psi_G(R)$ is a Gaussian function of unit width and centered at R = 100 a.u..

Upon excitation of the extended H-H system by the laser field, the electronic wave functions of its atomic A and B parts may overlap. In order to study the energy transfer from atom A to atom B, the respective 'atomic' energies, $E_A(t)$ and $E_B(t)$, have been defined on the basis of eqns. (2) and (3) as follows:

$$E_{A/B}(t) = \left\langle \Psi(t) \right| - \frac{1}{2m_{p}} \frac{\partial^{2}}{\partial R^{2}} + \frac{1}{2} V_{pp}(R) + \frac{1}{2} V_{ee}(z_{1}, z_{2}) - \frac{1}{2\mu_{e}} \frac{\partial^{2}}{\partial z_{1/2}^{2}} - \sum_{k=1}^{2} \frac{1}{\sqrt{(z_{k} \pm R/2)^{2} + \beta}} \bigg| \Psi(t) \right\rangle.$$
(12)

It is seen that the kinetic energy of nuclear motion and the potential energies of the proton-proton and the electron-electron interaction are assumed to be equally shared between atoms A and B. The kinetic energy of electron e_1 and the energy of Coulombic interaction of both electrons e_1 and e_2 with proton p_A are entirely assigned to atom A. Similarly, the kinetic energy of electron e_2 and the energy of Coulombic interaction of both electrons with proton p_B are entirely assigned to atom B. The sum of 'atomic' energies gives the correct total energy of the entire H-H system.

The ionization probabilities for atoms A and B have been calculated from the time- and space-integrated outgoing fluxes, separately, for the positive and the negative directions of the z_1 and z_2 axes at $z_{1,2} = \pm 91$ a.u.. We calculated four ionization probabilities: $I_A(z_1 = -91 a.u.)$ and $I_A(z_2 = -91 a.u.)$ for atom A, and $I_B(z_1 = 91 a.u.)$ and $I_B(z_2 = 91 a.u.)$ for atom B. At the outer ends of the *z*-grids, absorbing boundaries have been provided by imaginary smooth optical potentials adapted from that designed in ref. 15. Similar optical potentials have also been included for the *R*-axis, but in practice the wavepacket never approached the outer ends of the *R*-grid.

2.3 Entangled Initial States

The initial states of molecular H-H systems, singlet and triplet, are entangled by spin exchange and represented by the Heitler-London symmetrized and antisymmetrized products of atomic wave functions, respectively. The spatial parts of the initial entangled wave functions for singlet (S) and triplet (T) molecular electronic states are given by

$$\Psi(R, z_1, z_2, t = 0)_{S/T} = [\Psi_{1S_A}(z_1)\Psi_{1S_B}(z_2)$$

$$\pm \Psi_{1S_B}(z_1)\Psi_{1S_A}(z_2)]\Psi_G(R), \qquad (13)$$

where $\Psi_{1S_{A,B}}(z_{1,2})$ are defined by eqn (10) and $\Psi_G(R)$ is a proton Gaussian function centered at R = 100 a.u.. Imaginary time propagations have been performed with the initial wave functions (13) and the system Hamiltonian of eqn (2). The energies of the singlet and triplet molecular states of the extended H-H system at the large internuclear separation of R = 100 a.u. are equal to each other and to the energy of the unentangled atomic initial state.

For the entangled initial states (13), the 'atomic' energies $E_A(t)$ and $E_B(t)$ are defined on the basis of eqns. (2) and (3) as follows:

$$E_{A/B}(t) = \left\langle \Psi(t) \right| - \frac{1}{2m_{p}} \frac{\partial^{2}}{\partial R^{2}} - \frac{1}{2} \sum_{k=1}^{2} \frac{1}{2\mu_{e}} \frac{\partial^{2}}{\partial z_{k}^{2}} + \frac{1}{2} V_{pp}(R) + \frac{1}{2} V_{ee}(z_{1}, z_{2}) - \sum_{k=1}^{2} \frac{1}{\sqrt{(z_{k} \pm R/2)^{2} + \beta}} \left| \Psi(t) \right\rangle$$
(14)

Submitted to Phys. Chem. Chem. Phys., 1-11 | 3

It is seen that the kinetic energies of nuclear and electronic motion as well as the potential energies of the proton-proton and the electron-electron Coulombic interaction are assumed to be equally shared between atoms A and B. The energy of Coulombic interaction of both electrons with proton p_A is assigned to atom A, while the energy of Coulombic interaction of both electrons with proton $p_{\rm B}$ is assigned to atom B. The sum of these 'atomic' energies always gives the correct total energy of the entire H-H system. The choice of the electron kinetic energies in eqn (14) is different from that used in eqn (12)and corresponds to the initial electron probabilities $P(z_1)$ and $P(z_2)$ in the entangled molecular states. Indeed, both electrons e_1 and e_2 are localized with the 50% probability in the vicinity of proton p_A of atom A and when the extended H-H system is excited by the narrowly shaped laser pulse of Fig. 1(b), both electrons give rise to the 'atomic' energy $E_A(t)$ with the same probability.

Our numerical simulations have shown that the ionization probabilities of electrons e_1 and e_1 excited from the entangled initial states, singlet and triplet, are almost identical to each other both for the positive and the negative directions of the *z*-axes: $I_A(z_1 = -91 a.u.) = I_A(z_2 = -91 a.u.)$ and $I_B(z_1 = 91 a.u.) = I_B(z_2 = 91 a.u.)$. This is the consequence of the symmetry of the entangled initial wave functions (cf. ref. 9). It is therefore reasonable to define the total ionization probabilities for atoms A and B as follows:

$$\begin{split} I_A^{\text{Total}} &= I_A(z_1 = -91 \, \text{a.u.}) + I_A(z_2 = -91 \, \text{a.u.}), \\ I_B^{\text{Total}} &= I_B(z_1 = 91 \, \text{a.u.}) + I_B(z_2 = 91 \, \text{a.u.}). \end{split} \tag{15}$$

3 Numerical Results

3.1 Product Initial State

The probability distribution for the initial state of the extended H-H system representing two distant H atoms, A and B, is shown in Fig. 1(a). The narrow spatial envelope of the applied laser pulses is presented in Fig. 1(b) to illustrate the local effective-field strengths acting on atoms A and B. We clearly see from Fig. 1 that the narrowly shaped laser pulse excites practically only electron e_1 (coordinate z_1) in the domain of atom A, because the probability to find electron e_2 (coordinate z_2) at $z_2 = -50$ a.u. is extremely small.

The electric field of the laser pulses is defined by eqns (7) and (8), where we choose the amplitude $\mathcal{E}_0 = 0.02$ a.u. (corresponding to an intensity of $I_0 = 1.4 \times 10^{13}$ W/cm²) and the pulse duration $t_p = 5$ fs. The laser carrier frequency ω is varied in a wide range covering, in particular, $\omega = 0.5$ a.u. (corresponding to the ground-state energy of an H atom) and $\omega = 1.0$ a.u. (corresponding to the ground-state energy of the extended H-H system). In passing we note that with the laser



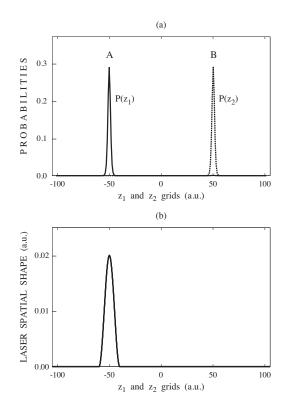


Fig. 1 The unentangled initial state of the extended H-H system and a narrow spatial shape of the applied laser pulse. (a) - electron probabilities $P(z_1)$ and $P(z_2)$ defined by eqn (10); (b) - a narrow spatial envelope of the laser pulse, defined by eqn (5), which dominantly excites only electron e_1 in the domain of atom A.

pulse duration being $t_p = 5$ fs the number of optical cycles during the pulse, $N_c = \omega t_p / 2\pi$, is about 33 at $\omega = 1.0$ a.u., and therefore, the carrier envelope phase (CEP) of the laser field, ϕ , is not important. In contrast, at $\omega < 0.5$ a.u. the number of optical cycles is $N_c < 15$, and CEP may play an important role.¹⁶ However, postponing a detailed study of the role of CEP-effects, in the present work we set the carrier phase equal to zero [$\phi = 0$ in eqns. (6) and (8)].

The 'atomic' energies E_A and E_B , eqn (12), and 'atomic' ionizations $I_A(z_1 = -91 \text{ a.u.})$ and $I_B(z_2 = 91 \text{ a.u.})$ as obtained from the numerical solution of the time-dependent Schrödinger equation for various laser frequencies are shown in Fig. 2. The 'atomic' energies and ionizations, presented in Fig. 2, are calculated at t = 10 fs, which corresponds to the excitation of H-H by a 5 fs laser pulse and a 5 fs free evolution of excited H-H after the end of the laser pulse. Notice that in general a small/large 'atomic' energy, E_B , and ionization, I_B , of atom B for an excitation of atom A by the laser pulse with a narrow spatial envelope [Fig. 1(b)] would evidence a weak/strong energy transfer from A to B.

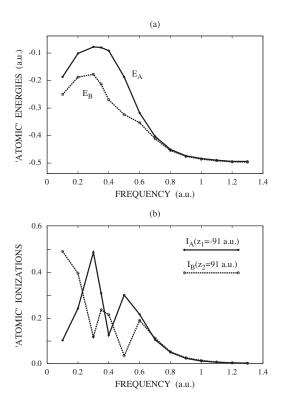


Fig. 2 Excitation of the extended H-H system by laser pulses with the narrow spatial envelope of eqn (5) at various laser carrier frequencies: 'atomic' energies and 'atomic' ionizations at t = 10 fs (5 fs excitation by the laser pulse followed by 5 fs free evolution). (a) - 'atomic' energies E_A and E_B defined by eqn (12); (b) - 'atomic' ionizations in positive and negative directions of the *z*-axis. Note that the ionization probabilities $I_A(z_1 = 91 \text{ a.u.})$ and $I_B(z_2 = -91 \text{ a.u.})$ are of the order of 10^{-4} and not included here.

The following observations can be made from Figs. 2(a) and (b):

(i) The frequency dependence of both 'atomic' energies [Fig. 2(a)] and, especially, 'atomic' ionizations [Fig. 2(b)] can be divided into two domains: a low-frequency domain ($\omega \le 0.6$ a.u.) with pronounced changes and a high-frequency domain ($\omega > 0.6$ a.u.) with smooth changes.

(ii) In the low-frequency domain, including the resonant frequency $\omega = 0.5$ a.u., which corresponds to the one-photon resonant excitation of an isolated H atom from its ground state, the 'atomic' energies E_A and E_B [see Fig. 2(a)] first increase with ω to reach their maxima at $\omega = 0.3$ a.u.. At larger frequencies, $\omega \ge 0.3$ a.u., E_A decreases more rapid than E_B such that their numerical values approach each other towards the end of this interval. Overall, however, the 'atomic' energy E_B is substantially smaller than E_A in the low-frequency domain.

(iii) In the low-frequency domain ($\omega \le 0.6$ a.u.), 'atomic' ionizations, $I_A(z_1 = -91 a.u.)$ for atom A and $I_B(z_2 = 91 a.u.)$

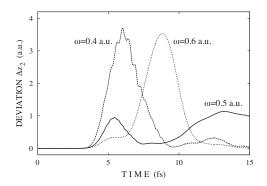


Fig. 3 Time-dependent deviation $\Delta z_2(t)$ of the coordinate expectation value of electron e_2 of atom B [Eq. (16)] at three laser carrier frequencies, $\omega = 0.4$, 0.5 and 0.6 a.u., of the 5 fs laser pulse with the narrow spatial envelope of Eq. (5) which excites only electron e_1 of atom A of the extended H-H system.

for atom B, demonstrate a very sharp and irregular dependence on the laser carrier frequency ω [Fig. 2(b)]. Indeed, at $\omega =$ 0.1 and 0.2 a.u., the ionization probability of atom B is large compared with that of atom A, implying an efficient transfer of electronic energy from atom A to atom B. In contrast, at $\omega = 0.3$ a.u., the ionization probability I_A is more than four times larger than I_B. At $\omega = 0.4$ a.u. the ionization of atom B dominates again, while at $\omega = 0.5$ a.u. ionization of atom A is almost nine times larger than ionization of atom B, implying that energy transfer from atom A to atom B is not efficient at a resonant excitation of atom A from its ground state.

(iv) Finally, in the high-frequency domain ($\omega > 0.6$ a.u.), both 'atomic' energies and 'atomic' ionizations decrease smoothly when ω increases, with E_A being close to E_B , and I_A being close to I_B . Below we shall pay attention to the low-frequency domain ($\omega \le 0.6$ a.u.) only, while the behavior in the high-frequency domain will be addressed elsewhere.

The most striking observation in the low-frequency domain is that while the 'atomic' energies behave quite smoothly the ionization probabilities show rapid changes in particular when sweeping through the isolated atom resonance at $\omega = 0.5$ a.u. This behavior is reminiscent of the oscillatory dependence of the ionization probability reported for single H-atoms, although for somewhat stronger and shorter laser fields in ref. 17. In the present case the reason of the behavior of ionization probability, e.g. I_B, on the laser carrier frequency ω can be understood from the time-dependent deviation of the coordinate expectation value for electron e_2 of atom B from its initial position at t = 0, i.e.

$$\Delta z_2(t) = \langle z_2(t) \rangle - \langle z_2(t=0) \rangle. \tag{16}$$

The time-dependent deviation $\Delta z_2(t)$ is presented in Fig. 3 on the timescale of 15 fs for three laser carrier frequencies:

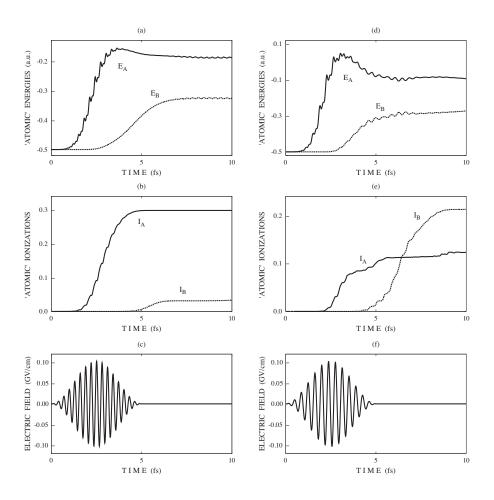


Fig. 4 Excitation of the extended H-H system by the laser pulse with the narrow spatial envelope of eqn (5) acting only on atom A in the vicinity of $z_A = -50$ a.u.: an *intuitive* case (left panel, $\omega = 0.5$ a.u.) and a *counter-intuitive* case (right panel, $\omega = 0.4$ a.u.). (a) and (d) - 'atomic' energies E_A and E_B ; (b) and (e) - 'atomic' ionizations, $I_A(z_1 = -91 a.u.)$ for atom A and $I_B(z_2 = 91 a.u.)$ for atom B [ionization probabilities $I_A(z_1 = 91 a.u.)$ and $I_B(z_2 = -91 a.u.)$ are of the order of 10^{-4} and are not shown]; (c) and (f) - laser fields acting on atom A.

 $\omega = 0.4$, 0.5 and 0.6 a.u.. From Fig. 3 we see that the dynamics of deviation $\Delta z_2(t)$ at $\omega = 0.4$ and 0.6 a.u. is rather similar: in both cases electron e_2 of atom B gets a momentum in the positive direction of the z_2 -axis due to the Coulombic interaction with the laser-driven electron e_1 coming from atom A, which results eventually in the ionization of atom B in the positive direction of the z_2 -axis. Note that a similar single-peak dynamics of electron e_2 deviation $\Delta z_2(t)$ occurs at all other laser carrier frequencies studied in this work (i.e. 0.1 a.u. $\leq \omega \leq 1.3$ a.u.), except for the resonant frequency $\omega = 0.5$ a.u., when the Coulombic interaction of the two electrons is comparatively weak albeit durable (see Fig. 3, solid line).

The time delay of the maxima for $\omega = 0.4$ and 0.6 a.u. observed in Fig. 3 finds a simple explanation in classical terms. With a kinetic energy of 0.1 a.u., which is available to the electron e_1 after excitation with $\omega = 0.6$ a.u. it can reach atom

B within ~5.5 fs. Excitation with $\omega = 0.4$ a.u. requires a two photon transition for ionization and therefore the initial kinetic energy will be about 0.3 a.u. so that it takes only ~3 fs for electron e_1 to reach atom B. The delay between the maxima of $\Delta z_2(t)$ in Fig. 3 nicely agrees with this simple estimate. The resonant case $\omega = 0.5$ a.u. is special since the created wave packet will be of Rydberg character. Such Rydberg wave packets have recently been studied for H atoms in ref. 18. There it was found that the maximum of the wave packet reaches ~150 a.u. on a time scale as long as 24 fs. Of course, in the present case this wave packet is subject to the Coulombic interaction with atom B and, therefore, it is strongly disturbed as compared with the single H-atom case.

The resonant excitation of atom A at the laser carrier frequency $\omega = 0.5$ a.u. provides an example of an *intuitive* case, when the ionization probability I_A of the laser-excited atom A is large compared to the ionization probability I_B of atom B

^{6 |} Submitted to Phys. Chem. Chem. Phys., 1-11

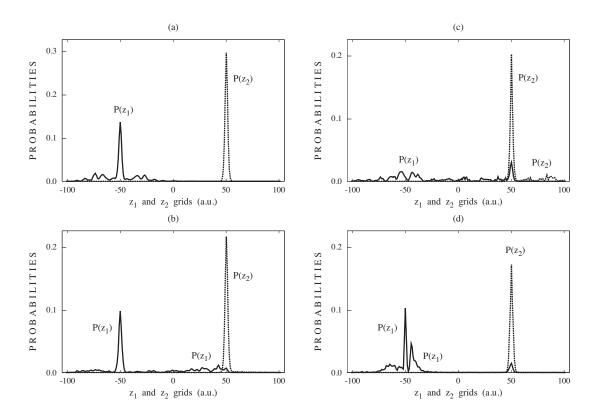


Fig. 5 Excitation of the extended H-H system by a laser pulse with the narrow spatial envelope of eqn (5) acting only on electron e_1 (coordinate z_1) of atom A: electron probabilities $P(z_1)$ and $P(z_2)$ defined by eqn (10)) at two time moments. (a) - t = 3 fs, $\omega = 0.5$ a.u.; (b) - t = 10 fs, $\omega = 0.5$ a.u.; (c) - t = 3 fs, $\omega = 0.4$ a.u.; (d) - t = 10 fs, $\omega = 0.4$ a.u.; (d) - t = 0.4 a.u.; (d) -

which is not excited by the laser field. The laser-driven dynamics of the extended H-H system in the case of $\omega = 0.5$ a.u. is presented in the left panel of Fig. 4 on a 10 fs timescale. For the sake of comparison, the right panel of Fig. 4 shows an example of a *counter-intuitive* case, $\omega = 0.4$ a.u., when the ionization probability I_B of atom B, which is not excited by the laser field, is substantially larger than the ionization probability I_A of the laser excited atom A.

From Figs. 4(a) and (d) one can see that the 'atomic' energies $E_A(t)$ are controlled by the applied laser pulses: they increase in the first half of the pulses and decreases to the end of the pulses. In contrast, the 'atomic' energies $E_B(t)$ do not follow the applied laser pulses: they slowly increase in the second half of the pulses and after the end of the pulses. A similar behavior is found for 'atomic' ionizations I_A and I_B presented in Figs. 4(b) and (e): while the laser-induced ionizations I_A rise fast in the second half of the pulses. In the *counter-intuitive* case presented in Fig. 4(e), the ionization probability I_B is almost two times larger than I_A .

Taking into account that the laser pulses with narrow spatial envelopes [Fig. 1(b)] excite only electron e_1 of atom A in the vicinity of $z_A = -50$ a.u. and do not affect electron e_2 of atom B in the vicinity of $z_B = 50$ a.u., we can assume that the energy transfer from A to B [Figs. 4(a) and (d)] and, especially, the time-delayed ionization of atom B in the positive direction of the z_2 -axis [Figs. 4(b) and (e)], occur entirely due to electron-proton attraction $V_{ep}(z_1, R)$ and the electron-electron repulsion $V_{ee}(z_1, z_2)$ in the vicinity of atom B at $z_B = 50$ a.u..

In order to support these assumptions, we have calculated the electronic probabilities $P(z_1)$ and $P(z_2)$, defined by eqn (10), during the laser pulse (t = 3 fs) and after 5 fs free evolution of the H-H system after the end of the pulse (t = 10 fs). The results obtained are shown in Fig. 5 for the two excitation conditions of Fig. 4. First, let us focus on the resonant excitation case shown in panels (a) and (b) of Fig. 5. Because the laser pulse with the narrow spatial envelope excites only electron e_1 in the vicinity of $z_A = -50$ a.u., the probability distribution $P(z_1)$ during the pulse [at t = 3 fs, Fig. 5(a)] is broadened in comparison with the initial one [Fig. 1(a)] in both $z_1 < z_A$ and $z_1 > z_A$ directions. The laser-induced ex-

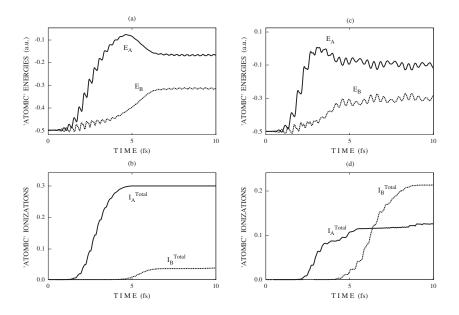


Fig. 6 Quantum dynamics of H-H excited from the entangled molecular singlet initial state by the narrowly shaped 5 fs laser pulse acting only on atom A in the vicinity of $z_A = -50$ a.u.: the *intuitive* atomic ionization (left panel, $\omega = 0.5$ a.u.) and the *counter-intuitive* atomic ionization (left panel, $\omega = 0.4$ a.u.). (a) and (c) - 'atomic' energies E_A and E_B defined by eqn (14); (b) and (d) - total 'atomic' ionizations defined by eqns. (15).

tension of $P(z_1)$ into the domain of $z_1 < z_A$ gives rise to the ionization I_A in the negative direction of the z_1 -axis. In contrast, at $z_1 > z_A$, the laser-driven electron e_1 reaches the domain $z_1 > 0$ where it is attracted and accelerated by proton p_B , localized at $z_B = 50$ a.u. [see Fig. 5(b) for t = 10 fs].

The same qualitative behavior holds true for excitation with $\omega = 0.4$ a.u. shown in Figs. 5(c) and (d). However, the details of the evolving wave packet are rather different giving rise to the different ionization probabilities. In particular we notice that due to the electron-proton Coulombic attraction, the probability $P(z_1)$ has a local maximum at $z_1 = z_B$ [Figs. 5(c) and (d)], corresponding to laser induced electron transfer (LIET) of ref. 19. Simultaneously, when electron e_1 approaches the domain of $z_{\rm B} = 50$ a.u. and essentially localizes where the initial probability $P(z_2)$ of electron e_2 has the global maximum [Fig. 1(a)], the electron-electron Coulombic repulsion becomes very strong. Therefore, the probability $P(z_2)$ is considerably extended into the domain of $z_2 > z_B$, giving rise to ionization IB in the positive direction of the z2-axis. This effect is not so pronounced for resonant excitation where the wave packet describing electron e_1 is more delocalized in the region of atom B.

Our numerical simulations performed with other laser carrier frequencies have shown that the laser-driven dynamics of the electron probabilities $P(z_1)$ and $P(z_2)$ and their evolution after the end of the laser pulse are similar to those presented in Fig. 5 for $\omega = 0.4$ a.u.. We can conclude therefore, that the un-

derlying physical mechanisms of the energy transfer from the laser-excited atom A to atom B are the Coulombic attraction of the laser-driven electron e_1 of atom A by the proton p_B of atom B and a short-range Coulombic repulsion of electrons e_1 and e_2 when their wave functions significantly overlap in the domain of atom B.

3.2 Entangled Initial States

In the previous sections we have have presented results obtained for the laser-driven dynamics of the extended H-H system of an "atomic origin" representing two distant H atoms. The initial state of such a system is an unentangled directproduct state. It is instructive to compare this case to two other alternatives: excitation of the H-H system from entangled initial states, singlet and triplet, which represent an extended H-H system of a "molecular origin".

For the sake of comparison to the *intuitive* and *counter-intuitive* cases of 'atomic' ionizations, presented in Fig. 4 for the unentangled atomic initial state, we performed numerical simulations for the entangled molecular initial states, eq. (13), by making use of the same laser fields as for the unentangled atomic initial state: $\mathcal{E}_0 = 0.02$ a.u., $\omega = 0.5$ a.u. and $\omega = 0.4$ a.u., with the narrow spatial envelope of the 5 fs laser pulse acting only on atom A.

The laser-driven dynamics of extended H-H excited from the entangled molecular singlet state is presented in Fig. 6. Notice that we have found that the respective results for the initial triplet state are almost identical to those shown in Fig. 6 and therefore are not presented. We can see that the time-dependent 'atomic' energies $E_A(t)$ and $E_B(t)$ shown in Figs. 6(a) and 6(c) are quite different from those shown in Figs. 4(a) and 4(d) for the unentangled atomic initial state. In contrast, the total time-dependent ionization probabilities I_A^{Total} and I_B^{Total} , shown in Figs. 6(b) and 6(d), are very similar (yet not identical) to the time-dependent ionization probabilities I_A and I_B presented in Figs. 4(b) and 4(e) for the case of the unentangled atomic initial state. In particular, the *intuitive* ionization ($I_A > I_B$) takes place in both cases at $\omega = 0.5$ a.u., while the *counter-intuitive* ionization occurs in both cases at $\omega = 0.4$ a.u..

From the comparison of the results presented in Figs. 4 and 6 the following observations can be made.

(i) The overall energies transferred on a time scale of t = 10 fs from atom A to atom B in the entangled molecular singlet and triplet states are almost identical to each other and similar to that transferred from A to B in the unentangled atomic state.

(ii) In the case of the unentangled initial state, 'atomic' energy E_B starts to rise in the second half of the laser pulse and continues to rise after the end of the pulse, i.e., only when the laser-driven electron of atom A approaches the domain of atom B. In contrast, in the case of the entangled molecular initial states, the 'atomic' energy of atom B, which is separated by 100 a.u. from the laser-excited atom A, is controlled by the laser pulse acting only on atom A: the energy $E_B(t)$ increases during the laser pulse and oscillates out-of-phase with $E_A(t)$ during the laser pulse and after the end of the pulse. Such an entangled behavior of distant atoms during coherent excitation of one of them is important evidence for the possibility of long-range quantum communication.

(iii) The time-dependent ionization probabilities are almost identical in all three cases of the initial states of the extended H-H system. We can conclude therefore that the entanglement of the initial state of the extended H-H system does not change its ionization probability as compared to the unentangled atomic initial state. In particular, the *intuitive* atomic ionization remains *intuitive* and the *counter-intuitive* atomic ionization remains *counter-intuitive*.

Note that similar observations have been made in our recent work⁹ for the extended H-H system excited with a very different laser frequency of $\omega = 1.0$ a.u.. We can conclude therefore that observations (i)-(iii) are quite generic.

An interesting point concerns the question whether there is any difference at all in the laser-driven dynamics of the extended H-H system excited from an entangled molecular initial states, singlet and triplet? In order to give a quantitative answer to this question, we calculated the time-dependent integrated probability $P_{ee}(t)$ to find two electrons at the same

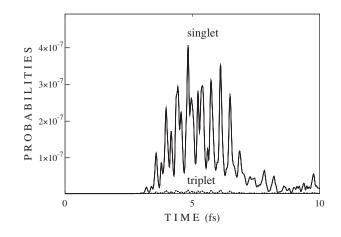


Fig. 7 The time-dependent probabilities to find two electrons of the extended H-H system at the same point for the singlet and triplet initial states. The probabilities are defined by eqn (17); the laser carrier frequency is $\omega = 0.4$ a.u..

point,

$$P_{ee}(t) = \int dR \int dz |\Psi(R, z, z, t)|^2.$$
(17)

The results obtained at the laser carrier frequency $\omega = 0.4$ a.u. are presented in Fig. 7 (in the case of $\omega = 0.5$ a.u., both probabilities are about four times smaller as compared to those shown in Fig. 7). First we notice that even for the singlet state the probabilities $P_{ee}(t)$ of eqn (17) are very small. The respective probabilities for the triplet initial state are always by about two orders of magnitude smaller in comparison to that of the singlet state. Therefore, the phase space available for electron-electron collisions in the triplet state is significantly smaller due to the antisymmetry of the electron wave function in the triplet state in comparison to that in the singlet state. Strictly speaking, $P_{ee}(t)$ should vanish for the initial triplet state and the finite but very small values shown in Fig. 7 reflect the numerical approximation. In order to study its influence we have performed a numerical experiment, where we set $\Psi(R, z, z, t) = 0$ by hand at every time step. The result for the 'atomic' energies and ionization dynamics are virtually indistinguishable form those shown in Fig. 6.

The results presented in Fig. 7 provide also a visualization of the electron-electron collisions for the singlet initial state of the extended H-H system. Indeed, we can see that the probability to find both electrons of H-H at the same point in space reveals strong pulsations in the second half of the 5 fs laser pulse and after the end of the pulse, i.e., when the laser-driven electrons of atom A approach the domain of atom B where they interact with electrons of atom B. What we see, in fact, is how the kinetic energy of the laser-driven electrons of atom A competes with the potential energy of their repulsion by the electrons of atom B.

4 Conclusion

In the present work we have studied numerically the non-Born-Oppenheimer quantum dynamics of two distant H atoms (A and B) with an arbitrary but large initial internuclear separation of 100 a.u. (5.29 nm), referred to as the extended H-H system. Both unentangled atomic states and entangled molecular states, singlet and triplet, were used as initial states in our simulations.

First, the extended H-H system was assumed to be initially in an unentangled state, and only atom A was excited by the laser pulses with narrow spatial envelopes and various carrier frequencies. Here, we have found that an efficient energy transfer from atom A to atom B and ionization of atom B take place, being induced by a short-range electron-electron repulsion in the vicinity of atom B due to the preceding longrange transfer of the laser-driven electron e_1 from atom A enhanced by the Coulombic attraction and acceleration of the laser-driven electron e_1 by proton p_B of atom B. Furthermore, we observed that in the low-frequency domain $\omega \leq 0.6$ a.u., EER-induced ionization of atom B depends very strongly on the carrier frequency of the laser pulse acting on atom A and can be both less efficient (an intuitive case) and more efficient (a counter-intuitive case) than the laser-induced ionization of atom A.

Both intuitive ($\omega = 0.5$ a.u.) and counter-intuitive ($\omega =$ 0.4 a.u.) cases have been also studied for the entangled molecular states, singlet and triplet. We found that the timedependent 'atomic' energies $E_{\rm A}(t)$ and $E_{\rm B}(t)$ obtained for the entangled molecular states are quite different from those obtained for the unentangled atomic initial state. In contrast, the total time-dependent ionization probabilities $I_{\rm A}^{\rm Total}$ and $I_{\rm B}^{\rm Total}$ for the entangled molecular initial states are very similar (yet not identical) to the time-dependent ionization probabilities $I_{\rm A}$ and $I_{\rm B}$ for the case of the unentangled atomic initial state. Moreover, both 'atomic' energies and ionization probabilities in the extended H-H system excited from the initial triplet state are almost identical to those of the singlet initial state. We found that the physical reason for the indistinguishability of the laser-driven dynamics of the extended H-H system excited from the initial singlet and triplet state is a very small probability to find two electron of the extended H-H at the same point in space.

We have shown in detail that in the case of the unentangled atomic initial state and a narrow spatial envelope of the applied laser field, when only the electron initially belonging to atom A is excited by the laser field, the physical mechanisms of the energy transfer from atom A to atom B and the ionization of atom B are as follows: (i) the Coulombic attraction of the laser-driven electron e_1 of atom A by proton p_B of atom B, resulting, in the case of $\omega \neq 0.5$ a.u., in the formation of a narrow local maximum of the electronic wave function in the vicinity of proton $p_{\rm B}$, and (ii) the short-range Coulomb repulsion of electrons e_1 and e_2 in the vicinity of proton $p_{\rm B}$ of atom B, where their wave functions strongly overlap. Due to the indistinguishability of the atomic ionization probabilities in extended H-H excited from the unentangled atomic state and from the entangled molecular states, both singlet and triplet, and on the basis of the results obtained in our recent work⁹, where the laser-driven dynamics of extended H-H has been studied for the unentangled atomic state and for the entangled molecular singlet state at $\omega = 1.0$ a.u., we can conclude that the physical mechanisms of the energy transfer from atom A to atom B and the ionization of atom B in the entangled states are basically the same as those in the unentangled atomic state.

Note finally that the narrow spatial envelope of the laser pulse, exciting only one atom A of the extended H-H, used in the present work, is by no means unique, or obligatory for the long-range energy transfer to occur. It has been shown in our recent work⁹ that very similar results are obtained when atom A is excited predeominantly at the edge of the Gaussian spatial envelope of the laser pulse. The latter case is more likely to arise in an experiment.

Acknowledgement

O.K. and G.K.P. gratefully acknowledge stimulating discussions with Prof. D. Bauer (University of Rostock). This work has been financially supported by the Deutsche Forschungsgemeinschaft through the Sfb 652 (G.K.P., O.K.). A.D.B. thanks the Humboldt Foundation for the financial support through a Humboldt Research Award.

References

- L.S. Cederbaum, J.Zobeley, and F. Tarantelli, Phys. Rev. Lett. 79, 4778 (1997).
- 2 S. Marburger, O. Kugeler, U. Hergenhahn, T. Möller, Phys. Rev. Lett. 90, 203401 (2003).
- 3 T. Jahnke, A. Czasch, M.S. Schöffler, S. Schössler, A. Knapp, M. Kasz, J. Titze, C. Wimmer, K. Kreidi, R.E. Grisenti, A. Staudte, O. Jagutzki, U. Hergenhahn, H. Schmidt-Böcking, R. Dörner, Phys. Rev. Lett. 93, 163401 (2004).
- 4 Y. Morishita, X.-J. Liu, N. Saito, T. Lischke, M. Kato, G. Prumper, M. Oura, H. Yamaoka, Y. Tamenori, I.H. Suzuki, K. Ueda, Phys. Rev. Lett. 96, 243402 (2006).
- 5 P. Lablanquie, T. Aoto, Y. Hikosaka, Y. Morioka, F. Penent, K. Ito, J. Chem. Phys. 127, 154323 (2007).
- 6 T. Jahnke, H. Sann, T. Havermeier, K. Kreidi, C. Stuck, M. Meckel, M. Schöffler, N. Neumann, R. Wallauer, S. Voss, A. Czasch, O. Jagutzki, A. Malakzadeh, F. Afaneh, T. Weber, H. Schmidt-Böcking, R. Dörner, Nature Phys. 6, 74 (2010).
- 7 T. Havermeier, T. Jahnke, K. Kreidi, R. Wallauer, S. Voss, M. Schöffler, S. Schössler, L. Foucar, N. Neumann, J. Titze, H. Sann, M. Kuhnel, J. Voigtsberger, J.H. Morilla, W. Schollkopf, H. Schmidt-Böcking, R.E. Grisenti, R. Dörner, Phys. Rev. Lett. **104**, 133401 (2010).

- 8 N. Sisourat, N.V. Kryzhevoi, P. Kolorenč, S. Scheit, T. Jahnke, L.S. Cederbaum, Nature Phys. 6, 508 (2010).
- 9 G.K. Paramonov, O. Kühn, A.D. Bandrauk, Phys. Rev. A 83, 013418 (2011).
- 10 A.D. Bandrauk, S. Chelkowski, S. Kawai, and H. Lu, Phys. Rev. Lett. 101, 153901 (2008).
- 11 A.D. Bandrauk and N.H. Shon, Phys. Rev. A 66, 013401(R) (2002).
- 12 N. Došlić, Phys. Rev. A 74, 013402 (2006).
- 13 G.K. Paramonov, Chem. Phys. Lett. 411, 350 (2005);
- 14 G.K. Paramonov, Chem. Phys. 338, 329 (2007).
- 15 M. Kaluža, J.T. Muckerman, P. Gross, and H.Rabitz, J. Chem. Phys. 100, 4211 (1994).
- 16 S. Chelkowski and A.D. Bandrauk, Phys. Rev. A 65, 061802 (2002).
- 17 V. Prasad, B. Dahiya, and K. Yamashita, Phys. Scr. 82, 055302 (2010).
- 18 K. L. Ishikawaa, Y. Kawazurab, and K. Ueda, J. Mod. Opt. 57, 999 (2010).
- 19 A.D. Bandrauk, S.Barmaki, and G.L. Kamta, Phys. Rev. Lett. 98, 013001 (2007).