Semileptonic B_s decay measurements at LHCb

Phillip Urquijo

Department of Physics Syracuse University, Syracuse, NY, United States of America

I discuss the first semileptonic B_s decay measurements performed at LHCb, and the prospects for precise studies of B_s semileptonic decay properties. The analyses covered here are based on data collected with the LHCb detector in proton-proton collisions at a centre-of-mass energy of 7 TeV. In particular the semileptonic decays $\overline{B}_s^0 \to D_s^+ X \mu^- \overline{\nu}$ and $\overline{B}_s^0 \to D^0 K^+ X \mu^- \overline{\nu}$ are studied. Two structures are observed in the $D^0 K^+$ mass spectrum at masses consistent with the known $D_{s1}(2536)^+$ and $D_{s2}^*(2573)^+$ mesons. The measured branching fractions relative to the total \overline{B}_s^0 semileptonic rate are $\mathcal{B}(\overline{B}_s^0 \to D_{s1}^{*+} X \mu^- \overline{\nu})/\mathcal{B}(\overline{B}_s^0 \to X \mu^- \overline{\nu}) = (3.3 \pm 1.0 \pm 0.4)\%$, and $\mathcal{B}(\overline{B}_s^0 \to D_{s1}^+ X \mu^- \overline{\nu})/\mathcal{B}(\overline{B}_s^0 \to X \mu^- \overline{\nu}) = (5.4 \pm 1.2(\text{stat}) \pm 0.5(\text{sys}))\%$. This is the first observation of the D_{s2}^{*+} state in \overline{B}_s^0 decays.

PRESENTED AT

CKM2010

6th International Workshop on the CKM Unitarity Triangle University of Warwick, UK, 6-10 September 2010

1 Introduction

Semileptonic decays of B mesons constitute a very important class of decays for determination of the elements of the Cabibbo-Kobayashi-Maskawa (CKM) matrix and for understanding the origin of CP violation in the Standard Model (SM). The light B^0 and B^+ meson decays have been precisely measured by experiment and well studied in theories. The experimental information on the production and decay of the B_s and the Λ_b hadrons, however, is relatively limited. The interest in the physics of the B_s has intensified in recent years, particularly concerning studies of the dilepton production asymmetry in $b\bar{b}$ production. At the LHC, besides B^0 and B^+ mesons, an abundant number of B_s mesons and Λ_b baryons are produced. The LHCb experiment has already begun collecting large b data sets, allowing new measurements of semileptonic (SL) decays of B_s and Λ_b hadrons [1], with high sensitivity to low p_T . LHCb first exploited SL b decays to determine the inclusive $b\bar{b}$ production cross section [2]. The decay mode of $b \to D^0 \mu X$ was reconstructed to determine the number of produced b's. In this proceeding we focus on studies of \overline{B}_s^0 SL decays, recently performed by LHCb [3]. In SL \overline{B}_s^0 decays, the Cabibbo favoured $b \to c$ transition results in a single charm hadron, which can be a D_s^+ , a D_s^{*+} or another excited $c\overline{s}$ state. The excited $c\overline{s}$ meson modes may disintegrate into final states containing either D_s or DK. One such $c\overline{s}$ state is the D_{s1}^+ , that decays into D^*K , and another is the D_{s2}^{*+} , that has been observed to decay directly into DK [4]. The relative proportion of these final states provides essential information on the structure of B_s SL decays. The analysis discussed here uses a data sample of approximately 20 pb^{-1} collected from 7 TeV centre-of-mass energy pp collisions at the LHC during 2010. For the first 3 pb^{-1} of these data a single muon trigger was used, which was not available for the remainder of data taking. This sample is well suited to determine the number of SL \overline{B}_s^0 decays, that we take as the sum of $D_s^+ X \mu^- \overline{\nu}$, $D^0 K^+ X \mu^- \overline{\nu}$ and $D^+ K^0 X \mu^- \overline{\nu}$ decays, ignoring charmless \overline{B}_s^0 decays ($\approx 1\%$). The entire 20 pb⁻¹ sample is useful for establishing signal significance, resonance parameter determination, and the ratio of numbers of events in the D^0K^+ states.Later in the proceeding we discuss future prospects for precision measurements of HQET and CKM parameters, $|V_{ub}|/|V_{cb}|$.

2 Semileptonic B_s decay reconstruction

We first select a charm hadron that forms a vertex with a muon. We consider two cases: (i) $D_s^+ \to K^+ K^- \pi^+$, used to normalize the \overline{B}_s^0 yield; and (ii) $D^0 \to K^- \pi^+$ decays combined with an additional K^+ that forms a vertex with the D^0 and the μ^- in order to search for \overline{B}_s^0 SL decays that might occur via an excited $c\overline{s}$ meson that decays into $D^0 K^+$. Most charm hadrons are produced directly via $pp \to c\overline{c}X$ interactions at the LHC and are denoted as "Prompt". Charm is also produced

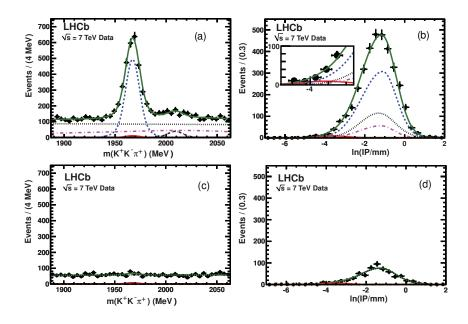


Figure 1: The invariant $K^+K^-\pi^+$ mass spectra for events associated with a μ for the 3 pb⁻¹ sample with 2 < η < 6 for RS (a) and WS (c). Also shown is ln(IP) of the D_s^+ candidates for (b) RS and (d) WS samples. The curves correspond to total (solid green), Dfb (blue-dashed), sideband (black dotted), misinterpreted Λ_c^+ (purple-dot-dashed), D^{*+} (black dash-dash-dot), and prompt (solid red).

in $pp \rightarrow b\bar{b}X$ collisions where the b hadron decays into charm, called charm from b hadrons or "Dfb". Muon candidates used in the first 3 pb^{-1} sample must have triggered the event and have $p_{\rm T} > 1200$ MeV. The criteria for D_s^+ and D^0 mesons include identifying K and π candidates using the RICH. We require that the $p_{\rm T}$ of the K's and π be >300 MeV, and that their scalar sum be >2100 MeV (D_*) or >1400 MeV (D^0). Since charm mesons travel before decaying, the K and π tracks are required to not point to the primary vertex. The K and π candidate tracks must also be consistent with the charm decay vertex. The charm candidate's decay vertex must be detached from the interaction point. \overline{B}_s^0 candidates formed from D_s^+ and muon combinations must form a vertex, point at the primary vertex, and have an invariant mass in the range 3.10 GeV $< m(D_s^+\mu^-) < 5.10$ GeV. The analysis for the $D_s^+ X \mu^- \overline{\nu}$ uses the 3 pb⁻¹ sample. The $K^+ K^- \pi^+$ mass spectra for both the right-sign (RS $K^+K^-\pi^+ + \mu^-$) and wrong-sign (WS $K^+K^-\pi^+ + \mu^+$) candidates, as well as the $\ln(\text{IP/mm})(D_s^+)$ distributions for events with mass combinations within ± 20 MeV of the D_s^+ mass are shown in Fig. 1 for $2 < \eta < 6$. We perform unbinned extended maximum likelihood fits to the 2-D distributions in $K^+K^-\pi^+$ invariant mass and $\ln(IP/mm)$. The prompt IP shape is determined from directly produced charm [2], and MC is used for the Dfb shape. The fit separates contributions from Dfb, prompt,

and false combinations. Background components for $D^{*+} \to \pi^+ D^0 \to K^+ K^- \pi^+$ and the reflection from $\Lambda_c^+ \to p K^- \pi^+$ decay, are also included. The D_s^+ fits and efficiency corrections are performed in η bins to avoid η dependent data/MC differences. The procedure yields 2233 ± 60 RS Dfb events in the $D_s^+ X \mu^- \overline{\nu}$ channel for $2 < \eta(b) < 6$, uncorrected for efficiency. This yield is further reduced by 5.1% for b backgrounds.

Measurement of $D^0 K^+ X \mu^- \overline{ u}$ 3

Semileptonic decays of \overline{B}^0_s mesons usually result in a D_s^+ meson in the final state. The SL decay may also proceed via a $c\overline{s}$ excitation, which can decay to either DKor D^*K resonances, or non-resonant DK. To search for these final states, we measure the $D^0 K^+ X \mu^- \overline{\nu}$ yield. To seek events with a D^0 candidate and an additional K^+ we require that the K^+ candidate has $p_{\rm T} > 300$ MeV, be identified in the RICH, not point to the IP, and that the vector sum $p_{\rm T}$ of the D^0 and K be > 1500 MeV. The B candidate must have a mass in the range 3.09 GeV< $m(D^0K^+\mu^-) < 5.09$ GeV, form a vertex and point at the primary vertex. Figure 2(a) shows the D^0K^+ invariant mass spectrum in the 3 pb^{-1} sample. A signal near threshold is seen corresponding to the $D_{s1}(2536)^+$, but at a lower mass of 2392 MeV as it decays via $D^{*0}K^+$, and we do not reconstruct the γ or π^0 from the $D^{*0}.$ This final state was seen previously with $D_{s1}^+ \to D^{*+} K_S^0$ decays [5]. There is also a feature near the mass of the $D_{s2}^*(2573)^+$ meson. To determine the signal yield we perform an unbinned maximum likelihood fit. We assume that the

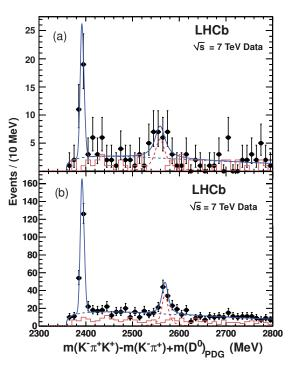


Figure 2: $m(K^-\pi^+K^+) - m(K^-\pi^+) +$ $m(D^0)_{\rm PDG}$ for events with $m(K^-\pi^+)$ within ± 20 MeV of the D^0 mass (black points) in SL decays, with the histogram showing WS K events. (a) 3 pb⁻¹ data sample, (b) 20 pb^{-1} sample.

 $\overline{B}^0_s \to D^0 K^+ X \mu^- \overline{\nu}$ signal is saturated by the D^+_{s1} and D^{*+}_{s2} states. For the D^+_{s1} we find 24.4±5.5 D_{s1}^+ events. To confirm the D_{s2}^{*+} signal we use the full data sample of 20 pb^{-1} , in which we accept all triggered events. This sample is useful to increase statistics, however using multiple triggers makes it more difficult to measure the total number of \overline{B}_s^0 decays. The measurement of the relative yields of D_{s2}^{*+} to D_{s1}^{+} is not affected. Figure 2(b) shows the D^0K^+ invariant mass spectrum. The difference between RS and WS events outside of the resonant peaks is consistent with background from other *b* decays. The fit to the D_{s1}^+ yields 155 ± 15 signal events, a D^0K^+ mass of 2391.6 \pm 0.5 MeV, and 4.0 \pm 0.4 MeV for the width. For the D_{s2}^{*+} we find a mass of 2569.4 \pm 1.6 \pm 0.5 MeV, a width of $12.1\pm4.5\pm1.6$ MeV, and 82 ± 17 events. The D_{s2}^{*+} signal significance is 8σ . The relative branching fractions (\mathcal{B}) are determined from the 20 pb⁻¹ sample, assuming the D_{s1}^+ decays only into D^*K final states, the D_{s2}^{*+} decays only into DK final states, and isospin is conserved. The only observed decays of D_{s2}^{*+} are to DK final states. The D_{s2}^{*+}/D_{s1}^+ event ratio is computed as

$$\mathcal{B}(\overline{B}_s^0 \to D_{s2}^{*+} X \mu^- \overline{\nu}) / \mathcal{B}(\overline{B}_s^0 \to D_{s1}^+ X \mu^- \overline{\nu}) = 0.61 \pm 0.14 \pm 0.05.$$
(1)

The relative \mathcal{B} of the D_{s1}^+ with respect to the total B_s SL rate is measured using the 3 pb⁻¹ sample. The number of \overline{B}_s^0 SL decay events in this sample is evaluated from the efficiency corrected sum of the $\overline{B}_s^0 \to D_s^+ X \mu^- \overline{\nu}$ events and twice the efficiency corrected $\overline{B}_s^0 \to D^0 X K^+ \mu^- \overline{\nu}$ yield (accounting for the unmeasured $D^+ K^0 X \mu^- \overline{\nu}$). A small component of $B \to D_s^+ K X \mu^- \overline{\nu}$ is subtracted [6], reducing the $D_s^+ X \mu^- \overline{\nu}$ yield by 3.2%. The overall uncertainty on the \overline{B}_s^0 SL yield is 6.6%, mainly from the absolute D_s^+ branching ratio (4.9%), and the uncertainty from the amount of $D^0 K^+ X \mu^- \overline{\nu}$ events (3.0%). The $D_{s2}^{*+} \mathcal{B}$ is computed using this sample and the result from Eq. 1. The relative \mathcal{B} s are:

$$\mathcal{B}(\overline{B}^0_s \to D^{*+}_{s2} X \mu^- \overline{\nu}) \mathcal{B}/(\overline{B}^0_s \to X \mu^- \overline{\nu}) = (3.3 \pm 1.0 \pm 0.4)\%$$

$$\mathcal{B}(\overline{B}^0_s \to D^+_{s1} X \mu^- \overline{\nu}) \mathcal{B}/(\overline{B}^0_s \to X \mu^- \overline{\nu}) = (5.4 \pm 1.2 \pm 0.5)\%, \tag{2}$$

where the systematic uncertainties are mainly from the detection efficiency (5%), and the number of \overline{B}_s^0 SL decays (6.6%). There is an additional systematic uncertainty of 8% on the D_{s2}^{*+} yield from the fit. The \mathcal{B} for the relative rate of D_{s1}^+ decay is consistent with but smaller than D0[5]. These values were predicted in the ISGW2 model as 3.2% and 5.7%, for D_{s2}^{*+} and D_{s1}^+ , respectively, in good agreement with our observations [7].

4 Prospects

The measurement of the exclusive decay modes of $B_s \to D_s \ell^+ \nu_\ell$ and $B_s \to D_s^* \ell^+ \nu_\ell$ have not previously been detected separately. Information can be determined on the contribution from D_s and D_s^* and excited $c\bar{s}$ states to the $B \to D_s \mu \nu X$ final state by reconstructing the rest frame observables. In LHCb these can be accessed by determining the *B* flight direction vector from the separation of the primary (IP) and secondary (DfB + μ) vertices, and solving for the neutrino momentum with a two-fold ambiguity. The kinematic resolution of e.g. q^2 is similar to that observed in the B-factories, and with sufficient phase space for reliable comparison to theory. The corresponding resolution in the D_s mode is shown in Fig. 3. Preliminary results indicate promise for measuring \mathcal{B} s, and form factor information in both B_s and Λ_b decays, with the potential to study Cabibbo suppressed modes. The ultimate goals will be measurements of the CKM matrix element $|V_{ub}|$ in exclusive B_s decays, and the dilepton asymmetry in B_s decays. Input from lattice is still required for high precision interpretation of B_s decays, for both, Cabibbo favoured and suppressed modes.

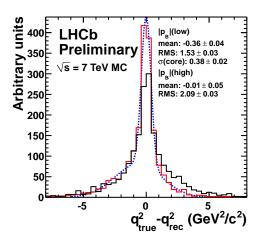


Figure 3: q^2 resolution with the neutrino reconstruction technique.

5 Conclusions

LHCb has exploited semileptonic B decays to measure the b cross section at the LHC, and

perform a preliminary measurement of the *b*-quark hadronisation fractions. LHCb has demonstrated unprecedented sensitivity to exclusive B_s SL modes, and plans for improved precision studies of the full SL decay width using neutrino reconstruction, as well as analogous studies in the Λ_b modes. The first observation has been made of the SL decay $\overline{B}_s^0 \to D_{s2}^*(2573)^+ X \mu^- \overline{\nu}$ and its \mathcal{B} relative to the total SL \overline{B}_s^0 decay rate has been measured. The same ratio with $\overline{B}_s^0 \to D_{s1}(2536)^+ X \mu^- \overline{\nu}$ SL decays ratio has also been measured improving upon previous levels of precision.

References

- [1] A. Augusto Alves Jr. et al. (LHCb), JINST 3 (2008) S08005.
- [2] R. Aaij et al. (LHCb), Phys. Lett. B 694 (2010) 209.
- [3] R. Aaij et al. (LHCb), Submitted to Phys. Lett. B., arXiv:1102.0348 [hep-ex].
- [4] K. Nakamura *et al.* (Particle Data Group), J. Phys. G **37** (2010) 075021.
- [5] V. M. Abazov *et al.* (D0), Phys. Rev. Lett. **102** (2009) 051801.
- [6] P. del Amo Sanchez *et al.* (BaBar), arXiv:1012.4158 [hep-ex].
- [7] D. Scora and N. Isgur, Phys. Rev. D 52 (1995) 2783.