Jesús Pérez-Ríos, José Campos-Martínez, Marta I. Hernández* Instituto de Física Fundamental, Consejo Superior de

Investigaciones Científicas, Serrano 123, 28006 Madrid, Spain

(Dated: November 20, 2018)

Abstract

The collision dynamics of ${}^{17}O_2({}^{3}\Sigma_g^-) + {}^{17}O_2({}^{3}\Sigma_g^-)$ in the presence of a magnetic field is studied within the close-coupling formalism in the range between 10 nK and 50 mK. A recent global ab *initio* potential energy surface (PES) is employed and its effect on the dynamics is analyzed and compared with previous calculations where an experimentally derived PES was used [New J. Phys 11, 055021 (2009)]. In contrast to the results using the older PES, magnetic field dependence of the low-field-seeking state in the ultracold regime is characterized by quite a large background scattering length, a_{bg} , and, in addition, cross sections exhibit broad and pronounced Feshbach resonances. The marked resonance structure is somewhat surprising considering the influence of inelastic scattering, but it can be explained by resorting to the analytical van der Waals theory, where the short range amplitude of the entrance channel wave function is enhanced by the large a_{bg} . This strong sensitivity to the short range of the *ab initio* PES persists up to relatively high energies (10 mK). After this study and despite quantitative predictions are very difficult, it can be concluded that the ratio between elastic and spin relaxation scattering is generally small, except for magnetic fields which are either low or close to an asymmetric Fano-type resonance. Some general trends found here, such as a large density of quasibound states and a propensity towards large scattering lengths, could be also characteristic of other anisotropic molecule-molecule systems.

^{*} Electronic mail: marta@iff.csic.es

I. INTRODUCTION

Ultracold molecules play a main role in modern physics due to a large number of promising applications in quantum information[1], precision spectroscopy[2] and ultracold chemistry[3–5]. Optical lattices of ultracold molecules are predicted to be ideally suited for quantum simulation of complex quantum systems[6–8] and the engineering of new schemes for quantum information storage and processing[9, 10]. On the other hand, creation of a Bose-Einstein condensate (BEC) of molecules may enable studies of Bose-enhanced chemistry[11]. In the context of these studies, molecules must be confined within a trap. For paramagnetic molecules, a magnetic trap is used since molecules in a low-field-seeking state[12] (lfs) are trappable provided that their translational energy is lower than the trap depth[13]. This situation could be achieved by direct cooling methods such as Zeeman slowing [14], optical Stark deceleration [15], single-photon cooling[16] or sympathetic cooling[17]. It might also be possible to cool the molecules towards the ultracold regime by evaporative cooling[18]. As it is well known, this was the successful method for achievement of BEC of atoms[19, 20].

Molecular collisions are fundamental in this context, as evaporative cooling relies on efficient elastic collisions and, even more crucially, on the ratio of the probabilities for elastic scattering and spin relaxation (γ) which must be very large in order to prevent heating and trap loss. External electromagnetic fields may serve to control the rate of inelastic collisions. Tuning close to a Feshbach resonance has proved to be an extremely fruitful means of controlling atom-atom collisions[21]. Interestingly, it has been recently shown[22] that inelastic collision rates in atom-molecule collisions can be tremendously reduced in the vicinity of a Feshbach resonance controlled by an electric or magnetic field.

While a large amount of work has been carried out for atom-atom and atom-molecule collisions, studies of molecule-molecule collisions in external fields are still scarce. Most clues about these more complex systems have come from atom-molecule studies. Krems and Dalgarno[23] found that the main mechanisms of spin relaxation in collisions of ${}^{3}\Sigma$ molecules with He is given by couplings to rotationally excited states mediated by the spin-spin interaction. Volpi and Bohn[24] found that spin depolarization is suppressed when the Zeeman splitting between incident and final states does not exceed the height of the centrifugal barrier in the exit channel. These ideas were confirmed for ${}^{17}O_2({}^{3}\Sigma_g^-) + {}^{17}O_2({}^{3}\Sigma_g^-)$ by Tscherbul *et al*[25], who carried out the first accurate computational study involving two diatoms. In that work, the experimentally derived potential energy surface (PES) of Aquilanti *et al*[26] was employed (Perugia PES in what follows). This collisional system is interesting since oxygen has been postulated as a reliable candidate for trapping and cooling[27, 28] and progress in cooling this species has been achieved recently[14, 29].

The present work builds up along these lines by the investigation of the role played by the PES in O_2+O_2 collisions in the presence of a magnetic field. It is well known that ultracold atom-atom collisions are very sensitive to the short range of the potential [30]. However, it has been recently shown[31] that, in the presence of inelastic scattering (i.e. atom-molecule collisions), peaks in cross sections around a Feshbach resonance may become suppressed and hence dynamics becomes rather insensitive to the details of the potential. This theory is tested here for a rather anisotropic molecule-molecule system such as O_2 $+ O_2$, using a recent *ab initio* PES developed by Bartolomei *et al*[32]. In this potential, electronic correlation is included by means of a high level supermolecular method in the short range whereas long-range interaction coefficients have been obtained from first principles as well[33]. It is worthwhile to mention that inelastic rate coefficients obtained with this PES have proved to be highly consistent with measurements of the evolution of rotational populations along supersonic expansions in the temperature range $10 \le T \le 34$ K[34]. By comparing present scattering calculations with previous ones using the Perugia PES[25] and with some additional test modifications of the *ab initio* PES, the effect of the potential on the cold and ultracold dynamics has been assessed.

The paper is organized as follows. In Sec. II, a summary of the theory for the scattering between two identical ${}^{3}\Sigma$ molecules is given. Details specific to the ${}^{17}O_{2} - {}^{17}O_{2}$ system are provided in Sec. III and in Sec.IV, results are reported and discussed. A concluding remark is given in Sec. V.

II. THEORY

We give a summary of the theory -recently developed by Tscherbul *et al*[25]- for the scattering of two ${}^{3}\Sigma$ identical rigid rotor molecules in the presence of a magnetic field. Diatom-diatom Jacobi coordinates are used in a space-fixed (SF) frame, including the vector joining the centers of mass of the molecules *a* and *b*, \vec{R} , and the intramolecular unit vectors, \hat{r}_{a} and \hat{r}_{b} . Intramolecular distances are fixed to the molecular equilibrium distance, $r_{a} =$

 $r_b = r_e$. The Hamiltonian for the interaction can be written as

$$\hat{H} = -\frac{1}{2\mu R} \frac{\partial^2}{\partial R^2} R + \frac{\hat{l}^2}{2\mu R^2} + V(\vec{R}, \hat{r}_a, \hat{r}_b) + \hat{H}_a + \hat{H}_b,$$
(1)

where atomic units are used ($\hbar = 1$), \hat{l} is the orbital angular momentum, μ is the reduced mass and V is the interaction potential or PES. The internal Hamiltonian of the ${}^{3}\Sigma$ molecule $\hat{H}_{\alpha}(\alpha = a, b)$ is given, within the rigid rotor approximation, by[35]

$$\hat{H}_{\alpha} = B_e \hat{n}_{\alpha}^2 + 2\mu_B \vec{B} \cdot \hat{s}_{\alpha} + \gamma_{sr} \hat{n}_{\alpha} \cdot \hat{s}_{\alpha} + \frac{2}{3} \lambda_{ss} \sqrt{\frac{24\pi}{5}} \sum_q Y_{2q}^*(\hat{r}_{\alpha}) [\hat{s}_{\alpha} \otimes \hat{s}_{\alpha}]_q^{(2)}, \qquad (2)$$

where \hat{n}_{α} is the angular momentum associated with \hat{r}_{α} , B_e is the rotational constant, μ_B is the Bohr magneton, \vec{B} is the external magnetic field and \hat{s} is the electron spin. The last two terms in Eq.2 correspond to the spin-rotation and spin-spin interactions, parameterized by γ_{sr} and λ_{ss} , respectively. Weaker interactions such as hyperfine and magnetic dipole-dipole are neglected (see Ref.[28] for discussion).

The total wave function is expanded in a basis set of SF uncoupled and symmetry-adapted functions

$$\Psi^{M\eta\epsilon} = \frac{1}{R} \sum_{\tau_a \ge \tau_b lm_l} u^{M\eta\epsilon}_{\tau_a \tau_b lm_l}(R) \phi^{M\eta\epsilon}_{\tau_a \tau_b lm_l}(\hat{R}, \hat{r}_a \hat{r}_b), \tag{3}$$

with

$$\phi_{\tau_a \tau_b l m_l}^{M\eta\epsilon} = \frac{1}{\left(2\left(1 + \delta_{\tau_a, \tau_b}\right)\right)^{1/2}} \left(|\tau_a \tau_b\rangle + \eta\epsilon |\tau_b \tau_a\rangle\right) |lm_l\rangle,\tag{4}$$

 $|lm_l\rangle$ being a spherical harmonics and where $|\tau_{\alpha}\rangle$ represents an uncoupled function of the α monomer

$$|\tau_{\alpha}\rangle = |n_{\alpha}m_{n_{\alpha}}\rangle|s_{\alpha}m_{s_{\alpha}}\rangle. \tag{5}$$

The basis of Eq.4 are a well-ordered set with $\tau_a \geq \tau_b$ that are normalized eigenfunctions of the operator permuting the identical molecular skeletons $(\hat{P}: \hat{r}_a \to \hat{r}_b; \hat{r}_b \to \hat{r}_a; \vec{R} \to -\vec{R})$, with eigenvalue η . These basis functions are also eigenfunctions of spatial inversion $(E^*: \hat{r}_a \to -\hat{r}_a; \hat{r}_b \to -\hat{r}_b; \vec{R} \to -\vec{R})$ with eigenvalue $\epsilon = (-1)^{n_a+n_b+l}$. Since the molecules under study are homonuclear, n_a and n_b have the same parity so $\epsilon = (-1)^l$. In addition to these symmetries, the Hamiltonian commutes with the SF z-axis component of the total angular momentum, so that for a given value of this projection, M, basis functions in Eq.3 must satisfy

$$m_{n_a} + m_{s_a} + m_{n_a} + m_{s_a} + m_l = M. ag{6}$$

Substitution of Eq.3 into the Schrödinger equation leads to the set of close-coupled equations for the radial coefficients:

$$\left[\frac{1}{2\mu}\frac{d^2}{dR^2} - \frac{l(l+1)}{2\mu R^2} + E\right] u^{M\eta\epsilon}_{\tau_a\tau_b lm_l}(R) =$$

$$= \sum_{\tau'_a \ge \tau'_b l'm'_l} \langle \phi^{M\eta\epsilon}_{\tau_a\tau_b lm_l} | (V + \hat{H}_a + \hat{H}_b) | \phi^{M\eta\epsilon}_{\tau'_a\tau'_b l'm'_l} \rangle u^{M\eta\epsilon}_{\tau'_a\tau'_b l'm'_l}(R),$$
(7)

where E is the total energy. It must be pointed out that the asymptotic Hamiltonian $\hat{H}_a + \hat{H}_b$ is not diagonal in the basis $\phi_{\tau'_a \tau'_b l' m'_l}^{M\eta\epsilon}$ due to the spin-rotation and spin-spin terms, and matrix elements of these terms are given in Eqs.14 and 16 of Ref.[23], respectively. On the other hand, potential matrix elements are given as a sum of a direct and an exchange coupling terms[25]:

$$\langle \phi^{M\eta\epsilon}_{\tau_a\tau_b lm_l} | V | \phi^{M\eta\epsilon}_{\tau'_a\tau'_b l'm'_l} \rangle = \frac{1}{[(1+\delta_{\tau_a,\tau_b})(1+\delta_{\tau'_a,\tau'_b})]^{1/2}} \times \\ \times [\langle \tau_a\tau_b lm_l | V | \tau'_a\tau'_b l'm'_l \rangle + \eta\epsilon \langle \tau_a\tau_b lm_l | V | \tau'_b\tau'_a l'm'_l \rangle].$$

$$(8)$$

The interaction potential depends on the total spin resulting from the coupling of the $s_a = s_b = 1$ spins of the ${}^{3}\Sigma$ molecules, S = 0, 1, 2, and can be represented as[36]:

$$V(\vec{R}, \hat{r}_a, \hat{r}_b) = \sum_{S=0}^{2} \sum_{M_S=-S}^{S} V_S(\vec{R}, \hat{r}_a, \hat{r}_b) |SM_s\rangle \langle SM_s|$$
(9)

where M_S is the projection of the total spin, $M_S = m_{s_a} + m_{s_b}$. We use this representation in order to include directly the singlet, triplet and quintet *ab initio* PESs of Ref.[32] (an alternative approach was followed in Ref.[25] since the Perugia PES is given as a sum of a spin-independent and a spin-dependent contribution[26]). In this way, matrix elements of Eq.8 can be further developed as

$$\langle \tau_a \tau_b l m_l | V | \tau'_a \tau'_b l' m'_l \rangle = \delta_{M_S, M'_S} \sum_{S=0}^2 (2S+1)$$

$$\times \begin{pmatrix} 1 & 1 & S \\ m_{s_a} & m_{s_b} & -M_S \end{pmatrix} \begin{pmatrix} 1 & 1 & S \\ m_{s'_a} & m_{s'_b} & -M'_S \end{pmatrix}$$

$$\times \langle n_a m_{n_a} n_b m_{n_b} l m_l | V_S | n'_a m_{n'_a} n'_b m_{n'_b} l' m_{l'} \rangle,$$

$$(10)$$

where (:::) are 3-*j* symbols. An explicit expression for $\langle n_a m_{n_a} n_b m_{n_b} l m_l | V_S | n'_a m_{n'_a} n'_b m_{n'_b} l' m_{l'} \rangle$ is given in Eq.18 of Ref.[25].

Close-coupled equations (Eq.7) are solved by means a log-derivative method[37, 38] and using the basis set of Eq.4 in which, as mentioned above, the asymptotic Hamiltonian is not diagonal. At the point of imposing scattering boundary conditions and thus, obtaining the scattering S-matrix, it is necessary to transform to a new basis set $\psi^{\eta}_{\zeta_a\zeta_b,l,m_l}$ giving the eigenstates of the fragments. For each l, m_l block:

$$\left[\hat{H}_{a}+\hat{H}_{b}\right]\psi^{M\eta\epsilon}_{\zeta_{a}\zeta_{b}lm_{l}}=(\varepsilon_{\zeta_{a}}+\varepsilon_{\zeta_{b}})\psi^{M\eta\epsilon}_{\zeta_{a}\zeta_{b}lm_{l}},\tag{11}$$

where $\varepsilon_{\zeta_{\alpha}}$ is the Zeeman fine structure energy level of molecule α . An unitary transformation of the log-derivative matrix onto the new basis is performed at the end of the propagation, and then scattering *S*-matrices and transition *T*-matrices are obtained in a standard way[25]. The integral cross section for a transition $\zeta_a \zeta_b \to \zeta'_a \zeta'_b$ within a given (M, η, ϵ) block is finally given as

$$\sigma_{\zeta_a\zeta_b\to\zeta_a'\zeta_b'}^{M\eta\epsilon} = \frac{\pi\left(1+\delta_{\zeta_a,\zeta_b}\right)}{k_{\zeta_a\zeta_b}^2} \sum_{lm_ll'm_{l'}} |T_{\zeta_a\zeta_b lm_l;\zeta_a'\zeta_b' l'm_{l'}}^{M\eta\epsilon}|^2,\tag{12}$$

where T is the transition matrix and $k_{\zeta_a\zeta_b}^2/(2\mu) = E - \varepsilon_{\zeta_a} + \varepsilon_{\zeta_b}$ is the translational energy of the initial channel. In obtaining Eq.12, integration of the differential cross section has been restricted over half-space for final states satisfying $\zeta'_a = \zeta'_b$ (see Ref.[25]). This is equivalent to dividing by two the cross sections integrated over full-space to avoid double counting when the state of the outgoing molecules is the same[39, 40].

III. COMPUTATION DETAILS

The asymptotic Hamiltonian of Eq.2 is parameterized for ${}^{17}O_2$ by means of accurate spectroscopic constants[41]: $B_e=1.353 \text{ cm}^{-1}$, $\gamma_{sr}=-0.00396 \text{ cm}^{-1}$ and $\lambda_{ss}=1.985 \text{ cm}^{-1}$. The three lowest states of the n= even manifold are given in Table I for a typical value of the magnetic field. Dependence with magnetic field of the combined $|\zeta_a, \zeta_b\rangle$ asymptotic states is depicted in Fig.1. In this work, we focus on the initial state $|\zeta_a, \zeta_b\rangle = |3, 3\rangle$, i.e., both molecules are, prior to interaction, in their lowest *lfs* state. Elastic and inelastic integral cross sections are obtained for translational energies ranging from 10^{-8} to 0.05 K. As we are dealing with collisions between identical (composite) bosons, calculations are restricted to the $\eta = +1$ block (the role of nuclear spin can be ignored, as explained in detail in Ref.[28]). Note also that to study processes involving identical internal states (Eq.4), calculations are constrained to the $\epsilon = +1$ parity (only even *l*'s in the wavefunction expansion).

The intermolecular interaction is given by the global *ab initio* PES of Bartolomei *et* al[32], specifically, the one referred in that work as CC-PT2 PES. Singlet, triplet and quintet (S=0,1,2) potentials are given[32] by the spherical harmonic expansion

$$V_S(\vec{R}, \hat{r}_a, \hat{r}_b) = (4\pi)^{3/2} \sum_{\lambda_a \lambda_b \lambda} V_S^{\lambda_a \lambda_b \lambda}(R) A_{\lambda_a \lambda_b \lambda}(\hat{R}, \hat{r}_a, \hat{r}_b),$$
(13)

where $A_{\lambda_a\lambda_b\lambda}$ is given as a combination of spherical harmonics and λ_a , λ_b and λ are even integers (due to the symmetry of the four identical nuclei). The radial coefficients $V_S^{\lambda_a\lambda_b\lambda}(R)$ were obtained by means of quadratures of the supermolecular *ab initio* energies over the angular variables, obtaining a total of 29 coefficients for the quintet PES and 27 for the singlet and triplet ones. The PESs are extended asymptotically (R > 19 bohr) using analytical functions (common to the three multiplicities) based on high level *ab initio* calculations of electrostatic, dispersion and induction long range coefficients[33]. In the following Section, we present a comparison with calculations using the Perugia PES[26], which comprises just four radial terms (for each multiplicity) derived from a multi-property fitting analysis. To give a flavor of the similarities/differences between the two PES considered, we present in Fig.2 the dependence with the intermolecular distance of the potential matrix elements among the *lfs* state $|3,3\rangle$ and the (one spin flipping) relaxation channel $|3,1\rangle$. These matrix elements are relevant to the mechanisms proposed by Krems and Dalgarno[23] and by Volpi and Bohn[24]. Note that for initial states approaching in an s wave, conservation of M forbids s waves in the spin relaxation channels (see Eq.6 and Ref.[24]). It can be seen that there are some quantitative differences in the coupling as well as in the long range behavior. A comparison of properties related to the van der Waals (vdW) coefficient C_6^{000} is summarized in Table II.

Cross sections are computed using the code developed by Tscherbul *et al*[25], modified by us to include the hybrid log-derivative/Airy propagator of Alexander and Manolopoulos[38]. Related routines were taken from the MOLSCAT code[42]. In this way, the log-derivative propagator of Manolopoulos[37] is used in the strongly coupled region (from $4.5 a_0$ to $40.8 a_0$) with a fixed short step (0.04 a_0), whereas the Airy propagator of Ref.[38] is used for the long range region (from $40.8 a_0$ to $202. a_0$) with a variable step size (the ratio between adjacent step sizes being of 1.05). Comparing with the original code of Tscherbul *et al*, where only the log-derivative propagator was used, we found that the errors are less than 0.5% while the new propagation is about 10 times faster due to the smaller number of integration steps as well as the use of the computationally less expensive Airy propagator.

The total wave function is expanded using a basis set comprising three rotational levels $(n_a, n_b=0, 2, 4)$ and four partial waves (l=0, 2, 4, 6), equal to that employed in Ref.[25]. Although exact positions of the resonances might change with an increase of the basis size, this basis is sufficient to retrieve the main features of the collision dynamics. Regarding the convergence of the cross sections with the projection of the total angular momentum, M, it is found that for translational energies lower than 10^{-4} K, just the M = 2 block calculation is sufficient, while for larger energies, five blocks (M = 0-4) have to be summed up. For a single energy and magnetic field calculation, typical run times are of about 18 and 90 hours, respectively.

IV. RESULTS AND DISCUSSION

We present first the results concerning the B-field dependence at very low energies and, in a subsequent section, we report those related to the translational energy dependence, including the transition from the ultracold to the cold regimes.

A. Magnetic field dependence at 1 μ K

The magnetic-field dependence of the *ab initio* and Perugia cross sections for the *lfs* state $|3,3\rangle$ at 1 μ K is summarized in Fig.3 (panels a and b). In Fig.3.c we report the elasticto-inelastic ratio, γ , more specifically, the ratio between the elastic cross section and those inelastic ones leading to untrapped states: $|\zeta'_a, \zeta'_b\rangle = |3,1\rangle, |2,2\rangle, |2,1\rangle$ and $|1,1\rangle$. Note that new calculations with the Perugia PES were performed using the same basis set as with the *ab initio* PES (there are some quantitative changes between present calculations and those given in Fig.3 of Ref.[25] were a smaller basis was employed). There are various noticeable differences between the two PESs. On the one hand, *ab initio* elastic and inelastic cross sections (Figs.3.a,b) are much larger than the Perugia ones and, in addition, they exhibit more marked Feshbach resonance structures. On the other hand, although there are large variations of the elastic-to-inelastic ratio with the magnetic field, it can be seen that both PESs produce values which, on average, are of the same order of magnitude. The cases of very low fields (B < 50 G), where γ is much larger for the Perugia PES, and around 1000 G, where the *ab initio* value becomes very large, are discussed in more detail below.

We discuss first the background behavior of the cross sections of Fig.3. The elastic cross sections correspond to a background scattering length, a_{bg} , of about 118 and 32 a_0 (in absolute value), for the *ab initio* and Perugia PESs, respectively. These quantities are larger than the scattering lengths purely due to the vdW potential[30], \bar{a} , of 22 and 24 a_0 , respectively. The particularly large value of the *ab initio* elastic cross section can be explained by existence of a close quasibound state varying with magnetic field at the same rate than the entrance channel. Regarding inelastic cross sections, the *ab initio* one is on average about 10 times larger than the Perugia result. This difference can be qualitatively rationalized by resorting to the analytic van der Waals theory[43, 44], which takes the solutions of the vdW potential[45] as the reference for the multichannel quantum defect theory[46]. A key parameter in that approach is the short range squared amplitude of the entrance channel wave function, which near threshold is proportional to[43]

$$\lim_{k_0 \to 0} C_{bg}(k_0)^{-2} = k_0 \overline{a} \left[1 + \left(1 - \frac{a_{bg}}{\overline{a}} \right)^2 \right],\tag{14}$$

 k_0 being the wavenumber of the incoming channel. Since inelastic cross sections are proportional to $C_{bg}(k_0)^{-2}$ [46], Eq.14 implies that the value of a_{bg} affects the threshold behavior of the inelastic cross sections. It follows, then, that the very large *ab initio* inelastic cross sections are explained by the magnitude of the corresponding background scattering length. Within this framework, one can expect that the elastic-to-inelastic ratio becomes less sensitive to a_{bg} than the cross sections themselves, since both elastic and inelastic cross sections are approximately proportional to a_{bg}^2 . This is the result of Fig.3.c, where the average value of γ is about the same for both potentials.

We now turn to discuss the resonant structures of Fig.3. At this point, it is convenient to mention the work of Hutson[31] who analyzed the threshold behavior of Feshbach resonances in the presence of inelastic scattering. He found that -in contrast to the case of a pure elastic scattering- resonance peaks may be significantly suppressed and, in this way, the collisional process may become insensitive to the details of the potential. With this in mind, the profiles obtained in Fig.3 are rather unexpected given the considerable anisotropy of the $O_2 - O_2$ interaction. In connection with this issue, let us digress for a while and study the resonance patterns for a purely elastic scattering event, as is the case of the magnetic field dependence of the lowest high field seeking (hfs) state $|1,1\rangle$ (see Fig.1). The result for the ab *initio* PES at 1 μ K, using a reduced basis ($n_{max}=4, l_{max}=4$), is shown in Fig.4 and can be directly compared with Fig.4 of Ref. [25]. For both PESs, a high density of very pronounced resonances is obtained. For the *ab initio* PES there is a slightly larger number of peaks, and some of them are wider. Also, the baseline of the *ab initio* cross section is much larger than the Perugia one, as occurs for the *lfs* state. A similar density of quasibound states is expected when the entrance channel is the lfs state, but presence of inelastic channels substantially modify the resonance lineshapes [31]. To show this, it is convenient to write down the behavior of the S matrix in the neighborhood of an isolated resonance [31, 47],

$$S_{jk}(E) = S_{jk}^{bg} - i \frac{g_{Ej}g_{Ek}}{E - E_r + i\Gamma_E/2},$$
(15)

where k and j are the incoming and outgoing channels, respectively, S_{jk}^{bg} is the background S matrix, E is the total energy, E_r is the resonance position, Γ_E is the resonance width and (complex) g_{Ei} involve couplings between resonance and channel i wavefunctions[48], such that the partial width for channel i is given as $\Gamma_{Ei} = |g_{Ei}|^2$ and $\Gamma_E = \sum_i \Gamma_{Ei}$. A key point in Hutson's argument is that g_{Ek} elements are proportional to the square root of the incoming channel wavenumber $k_0^{1/2}$. Then, as k_0 decreases and if the resonant state is also coupled to inelastic channels, the radius of the circle described by S_{jk} drops to zero and peaks in cross sections become significantly supressed[31]. The analytical vdW theory gives a more detailed threshold behavior of the g_{Ek} elements, as they become proportional to the square root of Eq.14. Hence, if a_{bg} is sufficiently large, g_{Ek} will tend its threshold value (zero) rather slowly, and as a consequence, more pronounced peaks in the cross sections can be obtained. This explains why we find a marked resonance structure, especially for the *ab initio* PES. Nevertheless, as noted in Ref.[31], a relatively large ratio between elastic and inelastic partial widths is also needed in order to obtain pronounced resonance profiles. It is reasonable to expect that, among all the quasibound states that should be crossing the lfs state, only some of them will have particularly large *elastic* partial widths, so only a few marked resonance features will "survive", as in fact it occurs (Fig.3).

We have just seen that a large a_{bg} enhances the short range couplings between the resonance and the incoming wavefunctions. In this situation the dynamics must become very sensitive to the short range region of the potential. In order to study the role played by the short range vs. the long-range features of the intermolecular potential, we have performed a test calculation where the long-range anisotropy of the potential is switched off. To this end, the *ab initio* PES has been modified by imposing, for $R > 19 a_0$, an exponential decay of all radial terms of Eq.13 except the isotropic one $(\lambda_a, \lambda_b, \lambda) = (000)$. The new cross sections are compared with those corresponding to the correct long range behavior in Fig.5. This figure clearly shows that the resonance structure is rather insensitive to the long-range anisotropy of the interaction and, therefore, short range couplings must be playing a dominant role.

Finally, it is interesting to note from Fig.3.b that, for the *ab initio* PES, there is a significant suppression of inelastic scattering for magnetic fields ranging from 750 to 1500 G. This feature must be related with the prominent resonance at about 600 G and it must be due to interferences between the background and resonant S matrices leading to asymmetric line-shapes of the state-to-state cross sections[49]. Note that this reduction entails a considerable increase of the ratio γ for a wide range of magnetic fields. A similar behavior (with an even larger suppression of inelastic scattering) has been found in ⁴He + ¹⁶O₂ magnetic Feshbach resonances[22].

Analogously, it is also worth mentioning that, for the *ab initio* results, the elastic scattering on the left-hand-side of the resonance at about B=30 G is suppressed. This feature, already present in Fig.3, can be more clearly seen in Fig.5, where the *ab initio* elastic cross section becomes very small around 10 G. In this case, the corresponding ratio γ becomes much smaller than expected (from the well known effect of suppression inelastic scattering due to centrifugal barriers[24, 25, 28]).

B. Translational energy dependence

In Fig.6, dependence of the cross sections with kinetic energy is given for several selected values of the magnetic field. In agreement with predictions based on the analytical vdW theory[43], two very different regimes are noticed for energies larger or smaller than $E_{vdW} \approx$ 10 mK (see Table II). For the higher energy range, elastic and inelastic cross sections exhibit a weak dependence with the field, the Perugia ones being larger than their *ab initio* counterparts, in consistency with previous studies at higher energies[39]. For energies lower than the crossover (E_{vdW}) , cross sections become more dependent on the magnetic field. This is mainly due to the effect of the resonances in the ultracold regime, but in the case of the Perugia PES, supression of inelastic cross sections at low fields (due to the centrifugal barriers[25, 28]) also plays a role.

It is interesting to highlight that a relatively high value of the elastic-to-inelastic ratio has been obtained between 1 and 10 mK in the *ab initio* calculation at 1000 G (Fig.6.c). This result is related to the asymmetry of the lineshape and the suppression of spin-changing processes on the right-hand-side of the resonance at 600 G and 1 μ K, discussed above (Fig.3).

A more detailed study of the *ab initio* cross sections for low values of the field ($B \leq 50$ G) is given in Fig.7. An impressive dependence with B is noticed for energies just below 10 mK. Between 1 and 10 mK, complicated resonance structures are seen which are particularly acute for the elastic cross section. These features are related to the prominent resonance around 30 G at much lower energies (reported in Fig.3 and more clearly seen in Fig.5). In other words, they are expressions -at several different energies and magnetic fields- of the same quasibound state. For instance, note the resemblance between the asymmetric line shapes of the elastic cross section at B=1 and 5 G and between 1 and 10 mK (Fig.7.a), with the magnetic field dependence at much lower energies for fields B < 30 G, shown in Fig.5. A detailed tracking of these resonances would involve non-trivial lineshape fittings and has not been attempted here. On the other hand, it should be noted that, for the range of magnetic

fields of Fig.7 and up to translational energies of at least 1 mK, spin-changing collisions should be suppressed due to existence of centrifugal barriers in all outgoing channels[25, 28]. In Fig.7.b it can be seen that, except for the lowest value of B (1 G), such a suppression does not occur, in contrast with the results using the Perugia PES (see Ref.[25] and Fig.6.b). This must be due to a significant tunneling through the centrifugal barriers for energies/fields close to the resonance. Consequently, the ratios γ are particularly small for this range of fields (Fig.7.b).

A further analysis of the sensitivity of the elastic-to-inelastic ratio to the details of the PES has been performed. We have artificially modified the anisotropy of the present *ab initio* PES by multiplying all the terms in the spherical harmonic expansion (Eq.13) -except the isotropic ones- by a factor β ranging form 0.98 to 1.02. In Fig.8 we show the results for different translational energies and magnetic fields. In can be seen that, while for 20 mK there is not a strong variation of γ with β , for lower energies (1 mK and 1 μ K), this ratio changes tremendously with the anisotropy of the potential. In the new calculations (β = 0.98 and 1.02), no nearby resonances appear for the energies/fields considered and hence, results are "more standard", i.e., very large values of γ are now attained for low values of the field (B < 50 G), in agreement with the expected suppression of inelastic scattering, but smaller γ 's are obtained for B= 1000 G. However, note that, contrarily to a first order perturbation theory, the largest ratios are obtained with the most anisotropic PES (β = 1.02).

V. CONCLUDING DISCUSSION

We have performed a detailed study of cold and ultracold molecule-molecule collisions in the presence of a magnetic field for a system with a significant anisotropy such as O_2+O_2 . A thorough comparison has been made between a high quality *ab initio* PES and previous studies[25] where a a different PES was used. Several interesting findings have emerged from this approach regarding the anisotropy as well as the relative influence of long and short components of the interaction. For the *ab initio* PES, a large background scattering length gives rise to pronounced resonance structures in the ultracold regime (translational energies < 10 mK). As a consequence, the ratio between elastic and inelastic cross sections, γ , is very dependent on the magnetic field as well as on the short range anisotropy of the PES. Therefore, quantitative predictions for this important parameter become rather risky. However and as a general trend, we can indicate that high values of γ could be achieved in the vicinity of asymmetric Fano resonances, or for low fields, B < 50 G. Note that the maximum temperature that can be held in a trap with such a depth would be of about 1 mK[25, 50].

A key issue is the large density of quasibound states of the O_2+O_2 system, best illustrated in the magnetic field dependence of the elastic cross sections of the lowest high field seeking state. In view of this, having obtained a large background scattering length does not seem a rare event. Present behavior might be characteristic of a range of molecule-molecule systems as well, that is to say, as the number of degrees of freedom increases, a larger density of quasibound states, including near threshold resonances, can be expected[51], which in turn makes dynamics richer. Very recently, Suleimanov and Krems[52] have proposed an efficient method for locating Feshbach resonances in external fields. The new method could be very useful for the comparison of spectral patterns obtained from different potentials or between different molecular systems.

VI. ACKNOWLEDGMENTS

We are indebted to Roman V. Krems for encouragement and for giving us essential insight along several stages of this work. We wish to thank M. H. Alexander, D. E. Manolopoulos and J. M. Hutson for the use of the Hybrid Propagator routines of the MOLSCAT code, and to M. Bartolomei, E. Carmona-Novillo and R. Hernández-Lamoneda for the use of the *ab initio* PES. J.P.-R. acknowledges hospitality in the Department of Chemistry of UBC (Canada) and support from a predoctoral JAE CSIC grant. The work has been funded by Ministerio de Ciencia e Innovación (Spain, grants CTQ2007-62898-BQU and FIS2010-22064-C02-02). We also thank CESGA (Spain) for allocation of computing time.

A. André, D. DeMille, J. M. Doyle, M. D. Lukin, S. E. Maxwell, P. Rabl, R. J. Schoelkopf, and P. Zoller, Nat. Phys. 2, 636 (2006).

- [2] B. L. Lev, R. E. Meyer, E. R. Hudson, B. C. Sawyer, J. L. Bohn, and J. Ye, Phys. Rev. A 74, 061402 (2006).
- [3] R. V. Krems, Phys. Chem. Phys. Chem. 10, 4079 (2008).
- [4] M. T. Bell and T. P. Softley, Mol. Phys. **107**, 99 (2009).
- [5] F. A. Gianturco and M. Tacconi, Faraday Discuss. 142, 463 (2009).
- [6] D. W. Wang, M. D. Lukin, and E. Demler, Phys. Rev. Lett. 97, 180413 (2006).
- [7] A. Micheli, K. G. Brennen, and P. Zoller, Nat. Phys. 2, 341 (2006).
- [8] H. P. Büchler, A. Micheli, and P. Zoller, Nat. Phys. 3, 726 (2007).
- [9] D. DeMille, Phy. Rev. Lett. 88, 067901 (2002).
- [10] P. Rabl, D. DeMille, J. M. Doyle, M. D. Lukin, R. J. Schoelkopf, and P. Zoller, Phys. Rev. Lett. 96, 033003 (2006).
- [11] M. G. Moore and A. Vardi, Phy. Rev. Lett. 88, 160402 (2002).
- [12] C. J. Pethick and H. Smith, Bose-Einstein Condensation in Dilute Gases (Cambridge Univ. Press., England, 2002).
- [13] B. Freidrich and J. M. Doyle, Chem. Phys. Chem. 10, 604 (2009).
- [14] E. Narevicius, A. Libson, C. G. Parthey, I. Chavez, J. Narevicius, U. Even, and M. Raizen, Phy. Rev. A 77, 051401 (2008).
- [15] R. Fulton, A. I. Bishop, M. N. Shneider, and P. F. Baker, Nat. Phys. 2, 465 (2006).
- [16] E. Narevicius, S. T. Bannerman, and M. G. Raizen, New. J. Phys. 11, 055046 (2009).
- [17] F. Schreck, G. Ferrari, K. L. Corwin, J. Cubizolles, L. Khaykovich, M.-O. Mewes, and C. Salomon, Phys. Rev. A 64, 011402 (2001).
- [18] H. F. Hess, Phys. Rev. B 34, 3476 (1986).
- [19] M. H. Anderson, J. R. Ensher, M. R. Mattew, C. E. Wieman, and E. A. Cornell, Science 269, 198 (1995).
- [20] K. B. Davis, M. O. Mewes, M. R. Andrews, N. J. V. Druten, D. S. Durfee, D. M. Kurn, and W. Ketterle, Phy. Rev. Lett. 75, 3969 (1995).
- [21] C. Chin, R. Grimm, P. Julienne, and E. Tiesinga, Rev. Mod. Phys. 82, 1225 (2010).
- [22] J. M. Hutson, M. Beyene, and M. L. González-Martínez, Phys. Rev. Lett. 103, 163201 (2009).
- [23] R. V. Krems and A. Dalgarno, J. Chem. Phys. 120, 2296 (2004).
- [24] A. Volpi and J. L. Bohn, Phy. Rev. A 65, 052712 (2002).
- [25] T. V. Tscherbul, Y. V. Suleimanov, V. Aquilanti, and R. V. Krems, New. J. Phys. 11, 055021

(2009).

- [26] V. Aquilanti, D. Ascenzi, M. Bartolomei, D. Cappelletti, S. Cavalli, M. de Castro Vitores, and F. Pirani, J. Am. Chem. Soc. 121, 10794 (1999).
- [27] B. Friedrich, R. deCarvalho, J. Kim, D. Patterson, J. D. Weinstein, and J. M. Doyle, J. Chem. Soc., Faraday Trans. 94, 1783 (1998).
- [28] A. V. Avdeenkov and J. L. Bohn, Phys. Rev. A 64, 052703 (2001).
- [29] D. Patterson and J. M. Doyle, J. Chem. Phys. 126, 154307 (2007).
- [30] G. F. Gribakin and V. V. Flambaum, Phys. Rev. A 48, 546 (1993).
- [31] J. M. Hutson, New. J. Phys. 9, 152 (2007).
- [32] M. Bartolomei, E. Carmona-Novillo, M. I. Hernández, J. Campos-Martínez, and R. Hernández-Lamoneda, J. Chem. Phys. 133, 124311 (2010).
- [33] M. Bartolomei, E. Carmona-Novillo, M. I. Hernández, J. Campos-Martínez, and R. Hernández-Lamoneda, J. Comp. Chem. 32, 279 (2011).
- [34] J. Pérez-Ríos, G. Tejeda, J. M. Fernández, M. I. Hernández, and S-Montero, J. Chem. Phys., to be submitted (2011).
- [35] M. Mizushima, The Theory of Rotating Diatomic Molecules (Wiley, New York, 1975).
- [36] E. Tiesinga, B. J. Verhaar, and H. T. C. Stoof, Phys. Rev. A 47, 4114 (1993).
- [37] D. E. Manolopoulos, J. Chem. Phys. 85, 6425 (1986).
- [38] D. E. Manolopoulos and M. H. Alexander, J. Chem. Phys. 86, 2044 (1987).
- [39] J. Pérez-Ríos, M. Bartolomei, J. Campos-Martínez, M. I. Hernández, and R. Hernández-Lamoneda, J. Phys. Chem. A 113, 14952 (2009).
- [40] G. Gioumousis and C. F. Curtiss, J. Chem. Phys. 29, 996 (1958).
- [41] G. Gazzoli and C. D. Esposti, Chem. Phys. Lett. 113, 501 (1985).
- [42] J. M. Hutson and S. Green, MOLSCAT version 14 (Collaborative Computational Project No. 6 of the UK Science and Engineering Research Council, 1994).
- [43] P. S. Julienne and B. Gao, in *Atomic Physics 20*, edited by C. Roos, H. Haffner, and R. Blatt (New York, AIP, 2006), p. 261.
- [44] B. Gao, Phys. Rev. A 58, 4222 (1998).
- [45] B. Gao, Phys. Rev. A 58, 1728 (1998).
- [46] P. S. Julienne and F. H. Mies, J. Opt. Soc. Am. B 6, 2257 (1989).
- [47] H. Feshbach, Ann. Phys. 5, 357 (1958).

- [48] W. H. Miller, J. Chem. Phys. **52**, 543 (1970).
- [49] U. Fano, Phys. Rev. **124**, 1866 (1961).
- [50] J. M. Doyle, B. Friedrich, J. Kim, and D. Patterson, Phy. Rev. A 52, 2515 (1995).
- [51] J. L. Bohn, A. V. Avdeenkov, and M. P. Deskevich, Phy. Rev. Lett. 89, 203202 (2002).
- [52] Y. V. Suleimanov and R. V. Krems, J. Chem. Phys. 134, 014101 (2011).

- 100 C				
	ε_{ζ} (K)	$C_{\tau\zeta}$	n	$m_n m_s \rangle$
$\zeta = 1$	-0.7035	0.9687	0	$0 - 1 \rangle$
		-0.1922	2	-2 1 \rangle
		0.1361	2	-1 $0\rangle$
		-0.0786	2	$0 \ -1 \rangle$
$\zeta = 2$	-0.6913	0.9686	0	$0 0 \rangle$
		-0.1361	2	-1 1 \rangle
		0.1573	2	0 0 angle
		-0.1364	2	$1 \ -1 \rangle$
$\zeta = 3$	-0.6791	0.9684	0	$0 1 \rangle$
		-0.0788	2	$0 1 \rangle$
		0.1364	2	$1 0 \rangle$
		-0.1931	2	$2 \ -1 \rangle$

TABLE I: Energies (in K) and coefficients (in the basis of Eq.5) of the three lowest states of ${}^{17}O_2$ (Eq.2) for a magnetic field B = 100 G.

TABLE II: Parameters associated to the long range behavior of the *ab initio* and Perugia potentials: isotropic vdW coefficient C_6^{000} , scale length (R_{vdW}) and energy (E_{vdW}) of the analytical vdW theory[43], and height of the *d*-wave centrifugal barrier. B_{min} is the critical magnetic field for which the $|3,3\rangle - |3,1\rangle$ Zeeman splitting becomes larger than the *d*-wave barrier.

	$ab\ initio$	Perugia
$C_6^{000}(a.u.)$	62.39	88.70
$R_{vdW}(a_0)$	22.17	24.21
E_{vdW} (mK)	10.4	8.7
$E_0(l=2)~(\mathrm{mK})$	14.7	12.3
B_{min} (G)	55	46

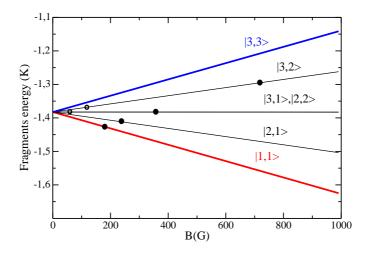


FIG. 1: Internal energies of ${}^{17}O_2(\zeta_a) + {}^{17}O_2(\zeta_b)$ as functions of magnetic field. In this work, molecules are considered to be initially in their lfs states $|\zeta_a, \zeta_b\rangle = |3, 3\rangle$. Open and closed symbols indicate critical values of the field for which d and g barriers, respectively, become open for the different outgoing channels. Note also that calculations of Fig.4 refer to the hfs state $|1, 1\rangle$.

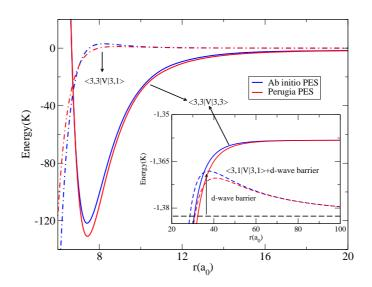


FIG. 2: Comparison of the *ab initio* and Perugia potential matrix elements among the fragment states $|3,3\rangle$ and $|3,1\rangle$ for a magnetic field B=100 G. The long range behavior is compared in the inset. Note that orbital angular momentum for the entrance $(|3,3\rangle)$ and $outgoing(|3,1\rangle)$ channels are 0 and 2, respectively.

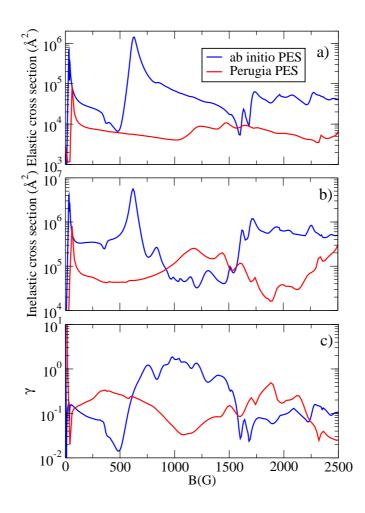


FIG. 3: Magnetic-field dependence for collisions of ${}^{17}O_2 + {}^{17}O_2$ in the initial *lfs* state $|3,3\rangle$ and translational energy of 1 μ K. a) Elastic cross sections; b) Total inelastic cross sections and c) Ratio γ between elastic and inelastic (untrapping) cross sections. Blue and red colors correspond to using the *ab initio*[32] and the Perugia[26] PESs, respectively.

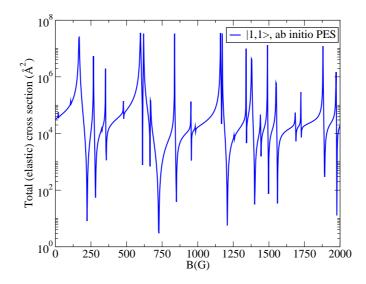


FIG. 4: Total cross section vs. magnetic-field for the *hfs* state $|1,1\rangle$ at a translational energy of 1 μ K and using the *ab initio* PES. Note that only the elastic channel is open. The result can be compared with Fig.4 of Ref.[25], corresponding to the Perugia PES.

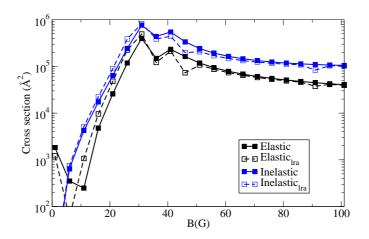


FIG. 5: Effect of the long-range anisotropy of the *ab initio* PES: Magnetic-field dependence of elastic and total inelastic cross sections for the *lfs* state $|3,3\rangle$ at 10 μ K. Thick lines joined by filled squares show results using the correct long range anisotropy[32, 33], while dashed lines joined by open squares correspond to calculations where the long range anisotropy of the interaction has been switched off.

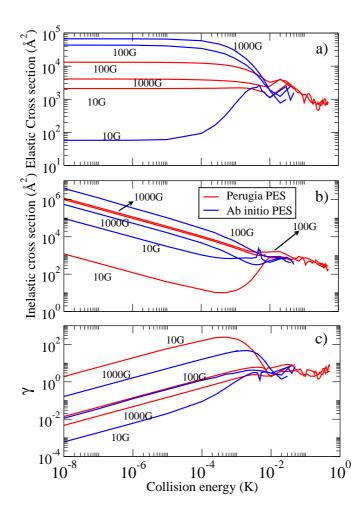


FIG. 6: Translational energy dependence of the collisional processes for the *lfs* state $|3,3\rangle$: a comparison between *ab initio* and Perugia PESs for different values of magnetic field. a) Elastic cross sections; b) Total inelastic cross sections and c) Elastic-to-inelastic ratio γ .

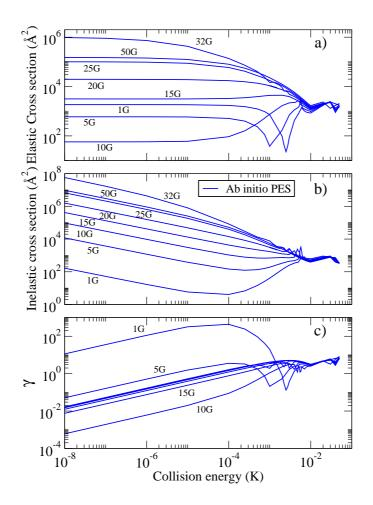


FIG. 7: Same as Fig.6 but for different values of magnetic field near the 32 G resonance of the calculations with the *ab initio* PES.

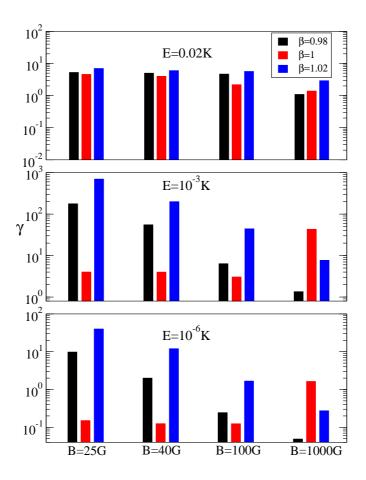


FIG. 8: Study of the sensitivity of the elastic-to-inelastic ratio γ to the anisotropy of the *ab initio* PES. All terms of the spherical harmonic expansion are multiplied by β except the isotropic one. The effect is shown for different translational energies and magnetic fields.