## Ultraslow Convergence to Ergodicity in Transient Subdiffusion

Tomoshige Miyaguchi<sup>1,\*</sup> and Takuma Akimoto<sup>2</sup>

<sup>1</sup>Department of Applied Physics, Osaka City University, Osaka 558-8585, Japan.

<sup>2</sup>Department of Mechanical Engineering, Keio University, Yokohama 223-8522, Japan

(Dated: April 30, 2018)

We investigate continuous time random walks with truncated  $\alpha$ -stable trapping times. We prove distributional ergodicity for a class of observables; namely, the time-averaged observables follow the probability density function called the Mittag-Leffler distribution. This distributional ergodic behavior persists for a long time, and thus the convergence to the ordinary ergodicity is considerably slower than in the case in which the trapping-time distribution is given by common distributions. We also find a crossover from the distributional ergodic behavior to the ordinary ergodic behavior.

PACS numbers: 05.40.Fb, 02.50.Ey, 87.15.Vv

Mittag–Leffler (ML) distribution. This property is called <sup>13</sup> infinite ergodicity in dynamical system theory, because <sup>16</sup> erty has been found for some observables in stochastic <sup>17</sup> models such as continuous time random walks (CTRWs) <sup>18</sup> [2]. For example, the time-averaged mean square dis-<sup>19</sup> placement (TAMSD) [Eq. (10)] for CTRWs is a random variable even in the long measurement time limit and its PDF follows the ML distribution. It has been pointed out <sup>22</sup> that this distributional ergodic behavior is reminiscent of the observations in biological experiments that showed that TAMSDs of macromolecules are widely distributed 25 depending on trajectories [3]. In addition to these bio-<sup>26</sup> logical systems, CTRW-type systems are used to explain <sup>27</sup> a broad range of phenomena such as charge carrier trans-<sup>28</sup> port in amorphous materials [4], tracer particle diffusion in an array of convection rolls [5], and human mobility [6].30

One of the important problems on stochastic models <sup>32</sup> such as CTRWs is to clarify the condition of the distributional ergodicity. It has already been known that a few observables including the TAMSD show the distributional ergodicity in CTRWs. But any general criterion for an observable to satisfy the distributional ergodicity is <sup>37</sup> still unknown. Another important problem to elucidate is <sup>38</sup> finite size effects [7]. For CTRW-type systems, a power <sup>39</sup> law trapping-time distribution is usually assumed, and 40 thus rare events—long-time trappings—characterize the <sup>41</sup> long-time behavior. These rare events, however, are often <sup>42</sup> limited by finite size effects. For example, if the random <sup>43</sup> trappings are caused by an energetic effect in complex <sup>44</sup> energy landscapes, the most stable state has the longest <sup>45</sup> trapping time, thereby causing a cutoff in the trapping-

The ergodic theorem ensures that time averages of ob- 46 time distribution. In fact, for the case of macromolecules <sup>8</sup> servables converge to their ensemble averages as the av-<sup>47</sup> in cells, the origin of trappings is considered to be ener-<sup>9</sup> eraging time tends to infinity. On the other hand, a dis-<sup>48</sup> getic disorder: strong bindings to the target site, weak <sup>10</sup> tributional ergodic theorem states that the probability <sup>49</sup> bindings to non-specific sites, and intermediate bindings density functions (PDFs) of time averages converge to the 50 to sites that are similar to the target site [8]. Because <sup>51</sup> the binding to the target site should be most stable with <sup>52</sup> the longest trapping time, there must be a cutoff [8]. <sup>14</sup> it is associated with infinite invariant measures [1]. Fur- <sup>53</sup> Similarly, if the trappings are due to an entropic effect 15 thermore, in recent years, the distributional ergodic prop- 54 such as diffusion in inner degrees of freedom (diffusion <sup>55</sup> on comb-like structures is a simple example [9]; see also  $_{56}$  [10]), the finiteness of the phase space of inner degrees 57 of freedom results in a cutoff. The CTRWs with such <sup>58</sup> a trapping-time cutoff show distributional ergodic fea-<sup>59</sup> tures for short-time measurements, and become ergodic <sup>60</sup> in the ordinary sense for long-time measurements. But <sup>61</sup> this transition from distributional ergodic regime to or-62 dinary ergodic regime has not been elucidated.

> In this study, we employ a truncated one-sided stable 63 <sup>64</sup> distribution [11] as the trapping-time distribution, and <sup>65</sup> show that the distributional ergodic behavior persists for <sup>66</sup> a remarkably long time compared to the case of common <sup>67</sup> distributions with the same mean trapping time. We also 68 show that the time-averaged quantities for a large class of <sup>69</sup> observables exhibit the distributional ergodicity. As an <sup>70</sup> example, numerical simulations for a diffusion coefficient <sup>71</sup> are presented. We use the exponentially truncated stable <sup>72</sup> distribution (ETSD) proposed in [12] and the numerical <sup>73</sup> method presented in [13]. This ETSD is useful for rig-74 orous analysis of transient behavior, because it is an in-<sup>75</sup> finitely divisible distribution [14] and thus its convoluted <sup>76</sup> distribution or characteristic function can be explicitly  $_{77}$  derived [Eqs. (5) and (6)].

> Truncated one-sided stable distribution.—In this study, 78 <sup>79</sup> we investigate CTRWs on *d*-dimensional hypercubic lat-<sup>80</sup> tices. The lattice constant is set to unity, and for simplic-<sup>81</sup> ity, the jumps are allowed only to the nearest-neighbor sites without preferences. Let  $r(t') \in \mathbb{Z}^d$  be the position so of the particle at time t'. Moreover, we assume that the successive trapping times  $\tau_k$  (k = 1, 2, ...) between jumps <sup>85</sup> are mutually independent and the trapping-time distri-<sup>86</sup> bution is the ETSD  $P_{\rm TL}(\tau,\lambda)$  defined by the canonical

<sup>\*</sup> tomo@a-phys.eng.osaka-cu.ac.jp

<sup>87</sup> form of the infinitely divisible distribution [14]:

$$e^{\psi(\zeta,\lambda)} = \int_{-\infty}^{\infty} P_{\rm TL}(\tau,\lambda) e^{i\zeta\tau} d\tau, \qquad (1)$$

$$\psi(\zeta,\lambda) = \int_{-\infty}^{\infty} \left(e^{i\zeta\tau} - 1\right) f(\tau,\lambda) d\tau, \qquad (2)$$

<sup>88</sup> The function  $f(\tau, \lambda)$  is defined by [12]

$$f(\tau,\lambda) = \begin{cases} 0, & (\tau < 0) \\ -c \frac{\tau^{-1-\alpha}e^{-\lambda\tau}}{\Gamma(-\alpha)}, & (\tau > 0), \end{cases}$$
(3)

where  $\Gamma(x)$  is the gamma function, c > 0 is a scale factor, and  $\alpha \in (0,1)$  is a constant. The parameter  $\lambda \geq 0$  characterizes the exponential cutoff [Eq. (6)]. When  $\lambda = 0$ ,  $P_{\text{TL}}(\tau, \lambda)$  is the one-sided  $\alpha$ -stable distribution with a power law tail  $P_{\text{TL}}(\tau, 0) \sim 1/\tau^{1+\alpha}$  as  $\tau \to \infty$  [14]. The function  $\psi(\zeta, \lambda)$  can be expressed as follows:

$$\psi(\zeta,\lambda) = -c\left[(\lambda - i\zeta)^{\alpha} - \lambda^{\alpha}\right].$$
(4)

<sup>95</sup> Hence, we obtain  $n\psi(\zeta, \lambda) = \psi(n^{1/\alpha}\zeta, n^{1/\alpha}\lambda)$ , where  $n \ge 0$  is an integer. Therefore, if  $\tau_k$  (k = 1, 2, ...) are mutually <sup>97</sup> independent random variables each following  $P_{\text{TL}}(\tau_k, \lambda)$ , <sup>98</sup> then the *n*-times convoluted PDF  $P_{\text{TL}}^n(\tau, \lambda)$ , i.e., the PDF <sup>99</sup> of the summation  $T_n = \sum_{k=1}^n \tau_k$ , is given by

$$P_{\rm TL}^n(\tau,\lambda) = n^{-1/\alpha} P_{\rm TL}(n^{-1/\alpha}\tau, n^{1/\alpha}\lambda).$$
 (5)

<sup>100</sup> This is an important outcome of the infinite divisibility <sup>101</sup> and makes it possible to analyze transient behavior of <sup>102</sup> CTRWs. Moreover, from Eq. (4) and the inverse trans-<sup>103</sup> form of Eq. (1), we obtain an explicit form of  $P_{\rm TL}(\tau, \lambda)$ <sup>104</sup> through the similar calculation shown in [14]:

$$P_{\rm TL}(\tau,\lambda) = -\frac{e^{c\lambda^{\alpha} - \lambda\tau}}{\pi\tau} \sum_{k=1}^{\infty} \frac{\Gamma(k\alpha + 1)}{k!} \left(-c\tau^{-\alpha}\right)^k \sin(\pi k\alpha).$$
(6)

<sup>105</sup> CTRWs with truncated  $\alpha$ -stable trapping times.—Now, <sup>106</sup> we consider the time average of an observable h(t'):  $\overline{h}_t \equiv$ <sup>107</sup>  $\int_0^t dt' h(t')/t$ , where t is the total measurement time. We <sup>108</sup> assume that h(t') can be expressed as

$$h(t') = \sum_{k=1}^{\infty} H_k \delta(t' - T_k), \tag{7}$$

<sup>109</sup> where  $T_k > 0$  (k = 1, 2, ...) is the time when the k-th <sup>110</sup> jump occurs, and  $H_k$  (k = 1, 2, ...) are random variables <sup>111</sup> satisfying  $\langle H_k \rangle = \langle H \rangle$  and the ergodicity with respect to <sup>112</sup> the operational time k,

$$\frac{1}{n}\sum_{k=1}^{n}H_{k}\simeq\left\langle H\right\rangle,\quad\text{as}\quad n\to\infty.$$
(8)

<sup>113</sup> To satisfy Eq. (8), the correlation function  $\langle H_k H_{k+n} \rangle -$ <sup>114</sup>  $\langle H_k \rangle \langle H_{k+n} \rangle$  should decay more rapidly than  $n^{-\gamma}$  with <sup>115</sup> some constant  $\gamma > 0$  [9, 15]. It follows from Eqs. (7) and <sup>116</sup> (8) that

$$\overline{h}_t = \frac{1}{t} \sum_{k=1}^{N_t} H_k \simeq \frac{N_t}{t} \langle H \rangle , \qquad (9)$$

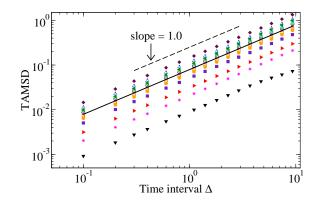


FIG. 1. (Color online) TAMSD  $\overline{(\delta x)^2}(\Delta, t)$  vs time interval  $\Delta$  (log–log plot) for the one-dimensional system (d = 1). Total measurement time t is set as  $t = 10^5$  and other parameters as  $\lambda = 10^{-5}$ ,  $\alpha = 0.75$ , and c = 1. The TAMSDs are calculated for 17 different realizations of trajectories; a different symbol corresponds to a different realization. The solid line is their ensemble average.

<sup>117</sup> for long t, where  $N_t$  is the number of jumps until time t. <sup>118</sup> From this equation, we find that  $\overline{h}_t$  behaves similarly to <sup>119</sup>  $N_t$ . It is important that many time-averaged observables <sup>120</sup> for CTRWs can be defined by Eqs. (7) and (8). For <sup>121</sup> example, the TAMSD,

$$\overline{(\delta \boldsymbol{r})^2}(\Delta, t) \equiv \frac{1}{t - \Delta} \int_0^{t - \Delta} |\boldsymbol{r}(t' + \Delta) - \boldsymbol{r}(t')|^2 dt', \ (10)$$

<sup>122</sup> can be approximately obtained by the time average of <sup>123</sup> h(t') with  $H_k$  defined as  $H_k \equiv \Delta + 2\sum_{l=1}^{k-1} (d\mathbf{r}_k \cdot d\mathbf{r}_l) \theta(\Delta - 124 (T_k - T_l))$ , where *d*-dimensional vector  $d\mathbf{r}_k$  is the displace-<sup>125</sup> ment at the time  $T_k$ , and  $\theta(t)$  is defined by  $\theta(t) = t$  for <sup>126</sup>  $t \geq 0$ , otherwise  $\theta(t) = 0$ . It is easy to see that  $\langle H_k \rangle = \Delta$ <sup>127</sup> and  $\langle H_k H_{k+n} \rangle - \langle H_k \rangle \langle H_{k+n} \rangle = 0$  for  $n \geq 1$ . Using <sup>128</sup> Eq. (9), we have

$$\overline{(\delta \boldsymbol{r})^2}(\Delta, t) \simeq \Delta N_t / t.$$
 (11)

<sup>129</sup> From Eq. (11), we obtain a relation between  $N_t$  and the <sup>130</sup> diffusion coefficient of TAMSD as

$$D_t \simeq N_t / t. \tag{12}$$

<sup>131</sup> In Fig.1, TAMSDs calculated from 17 different trajecto-<sup>132</sup> ries are displayed as functions of time interval  $\Delta$ . This <sup>133</sup> figure shows that the TAMSD grows linearly with  $\Delta$ , <sup>134</sup> and the diffusion coefficient  $D_t$  is distributed depending <sup>135</sup> on the trajectories.

<sup>137</sup> PDF of time-averaged observables.—In this section, we <sup>138</sup> derive the PDF of time-averaged observables  $\overline{h}_t$ . Because <sup>139</sup>  $\overline{h}_t$  and  $N_t$  have the same PDF [Eq. (12)], we can study <sup>140</sup>  $N_t$  instead of  $\overline{h}_t$ . We have the following relations:

$$G(n;t) \equiv \operatorname{Prob}\left(N_{t} < n\right) = \operatorname{Prob}\left(T_{n} > t\right)$$
$$= \operatorname{Prob}\left(\sum_{k=1}^{n} \tau_{k} > t\right), \qquad (13)$$

<sup>141</sup> where Prob(·) is the probability and  $\tau_k$  is the trapping 142 time between (k - 1)-th and k-th jumps (k = 1, 2, ...).  $_{143}$  From Eq. (13), we obtain

$$G(n;t) = \int_{n^{-1/\alpha}t}^{\infty} d\tau \ P_{\mathrm{TL}}(\tau, n^{1/\alpha}\lambda), \qquad (14)$$

<sup>144</sup> where we have used Eq. (5) and the fact that  $\tau_k$  (k = 145 1, 2, ...) are mutually independent. Furthermore, we 146 change the variables from n to z as  $n = t^{\alpha} z$  with t being  $_{147}$  set. Then, by using Eqs. (6), (13) and (14), we have

$$\operatorname{Prob}\left(\frac{N_t}{t^{\alpha}} < z\right) = -\frac{e^{c(t\lambda)^{\alpha}z}}{\alpha\pi} \sum_{k=1}^{\infty} \frac{\Gamma(k\alpha+1)}{k!k}$$
$$\times (-cz)^k \sin(\pi k\alpha) a_k(t), \qquad (15)$$

<sup>148</sup> where  $a_k(t)$  (k = 1, 2, ...) is defined by  $a_k(t) \equiv 1$ <sup>149</sup>  $\int_0^1 d\tau e^{-t\lambda\tau^{-1/(\alpha k)}}$ . Differentiating Eq. (15) with respect 150 to z, we have the PDF of  $z = N_t/t^{\alpha}$ :

$$f_{\lambda}(z;t) = -\frac{e^{c(t\lambda)^{\alpha}z}}{\alpha\pi} \sum_{k=1}^{\infty} \frac{\Gamma(k\alpha+1)}{k!} (-c)^{k} \\ \times \left[\frac{c(t\lambda)^{\alpha}z}{k} + 1\right] z^{k-1} \sin(\pi k\alpha) a_{k}(t).$$
(16)

<sup>151</sup> Because of Eq. (9), Eq. (16) is the PDF of the time-<sup>152</sup> averaged observables  $\overline{h}_t t^{1-\alpha}/\langle H \rangle$  including the diffusion <sup>153</sup> constant  $D_t t^{1-\alpha}$  [Eq. (12)] as a special case. When  $\lambda = 0$ , <sup>154</sup> the PDF  $f_0(z)$ , which is the ML distribution [1], is time-<sup>180</sup> where we used an approximation by assuming  $s, \lambda \ll 1$ . 155 independent. Namely, the time-averaged observables are 181 From Eq. (18), we can derive arbitrary order of moments <sup>156</sup> random variables even in the limit  $t \to \infty$ ; this property <sup>182</sup> of  $N_t$ . For example, the first moment  $\langle N_t \rangle$  is given by <sup>157</sup> is called the distributional ergodicity. On the other hand, when  $\lambda > 0$ , the PDF tends to a delta function. Thus, the <sup>159</sup> time-averages converge to constant values as is expected <sup>160</sup> from the ordinary ergodicity. The PDF of  $D_t$  is shown  $_{161}$  in Fig. 2 for three different measurement times t. It is  $_{162}$  clear that the PDF becomes narrower for a longer t. The <sup>163</sup> analytical result given by Eq. (16) is also illustrated by 164 the lines.

Relative standard deviation.—Next, in order to quan-165 <sup>166</sup> tify a deviation from the ordinary ergodicity, we study a 167 relative standard deviation (RSD) of time-averaged ob-168 servables  $R(t) = \sqrt{\langle (\overline{h}_t)^2 \rangle_c / \langle \overline{h}_t \rangle}$ , where  $\langle \cdot \rangle$  is the ensem-<sup>169</sup> ble average over trajectories and  $\langle \cdot \rangle_c$  is the corresponding <sup>170</sup> cumulant. If  $R(t) \approx 0$ , the system can be considered to <sup>171</sup> be ergodic in the ordinary sense, whereas if R(t) > 0, the 172 system is not ergodic. To derive an analytical expression 190 Note that the RSDs for  $\overline{h}_t$  and  $D_t$  also follow the same  $_{173}$  for R(t), we take the Laplace transform of Eq (14) with  $_{191}$  relations, because they differ only in the scale factor  $_{174}$  respect to t:

$$\tilde{G}(n;s) = \frac{1 - e^{-nc[(\lambda+s)^{\alpha} - \lambda^{\alpha}]}}{s},$$
(17)

<sup>175</sup> where we have defined  $\tilde{G}(n;s)$  as  $\tilde{G}(n;s) \equiv 2\Gamma^2(\alpha+1)/\Gamma(2\alpha+1) - 1$ <sup>(21)</sup> <sup>176</sup>  $\int_0^\infty dt e^{-ts} G(n;t)$  and used Eq. (4). Next, we de-<sup>195</sup> As shown in Fig. 3, the RSD remains almost constant <sup>177</sup> fine a function g(n;s) by  $g(n;s) := \tilde{G}(n+1;s) - \tilde{G}(n;s)$ . <sup>196</sup> before the crossover time  $t_c$ , and starts to decay rapidly

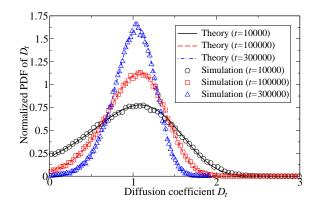


FIG. 2. (Color online) The PDF of the diffusion coefficient  $D_t$  for d = 1. Each PDF is normalized so that its mean value equals unity.  $D_t$  is calculated from TAMSD  $(\delta x)^2(\Delta, t)$  by least square fitting over the interval  $0 < \Delta < 10$ . The results for three different values of measurement times are presented:  $t = 10^4$  (circles),  $10^5$  (squares), and  $3 \times 10^5$  (triangles). The other parameters are set as  $\lambda = 10^{-5}$ ,  $\alpha = 0.75$ , and c = 1. The lines correspond to the theoretical predictions given by Eq. (16). Note that no adjustable parameters were used to obtain these figures.

<sup>178</sup> Then, by taking a (discrete) Laplace transform with <sup>179</sup> respect to n,  $\sum_{n=0}^{\infty} e^{-n\nu}g(n;s) \equiv \tilde{g}(\nu;s)$ , we have

$$\tilde{g}(\nu;s) \simeq \frac{1}{s} \sum_{k=0}^{\infty} \left(-\frac{\nu}{c}\right)^k \left[(\lambda+s)^{\alpha} - \lambda^{\alpha}\right]^{-k}, \quad (18)$$

$$\langle N_t \rangle \simeq \begin{cases} \frac{t^{\alpha}}{c\Gamma(\alpha+1)}, & t \ll 1/\lambda \\ \frac{t}{c\lambda^{\alpha-1}\alpha} + \frac{1-\alpha}{2c\lambda^{\alpha}\alpha}, & t \gg 1/\lambda. \end{cases}$$
(19)

183 The ensemble-averaged mean square displacement 184 (EAMSD) for CTRWs is known to be proportional to 185  $\langle N_t \rangle$  [9]:  $\langle (\delta r)^2 \rangle (t) \sim \langle N_t \rangle$ . Thus, the EAMSD of the 186 present model shows transient subdiffusion, i.e., subdif-<sup>187</sup> fusion for short time scales and normal diffusion for long <sup>188</sup> timescales [8]. Similarly, the second moment can be de-189 rived and we have the RSD for  $N_t$  as follows:

$$\frac{\sqrt{\langle N_t^2 \rangle_c}}{\langle N_t \rangle} \simeq \begin{cases} \sqrt{\frac{2\Gamma^2(\alpha+1)}{\Gamma(2\alpha+1)} - 1}, & t \ll 1/\lambda\\ (1-\alpha)^{1/2}\lambda^{-1/2}t^{-1/2}, & t \gg 1/\lambda. \end{cases}$$
(20)

<sup>192</sup> [Eqs. (9) and (12)]. From these results, the crossover <sup>193</sup> time  $t_c$  between the distributional and ordinary ergodic <sup>194</sup> regimes is given by

$$t_c = \frac{(1-\alpha)}{2\Gamma^2(\alpha+1)/\Gamma(2\alpha+1) - 1}\lambda^{-1}.$$
 (21)

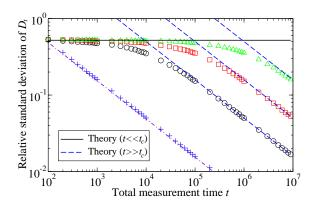


FIG. 3. (Color online) RSD  $\sqrt{\langle D_t^2 \rangle_c} / \langle D_t \rangle$  vs total measure- $\alpha = 0.75$  and c = 1, respectively. The lines correspond to the theoretical prediction given by Eq. (20); the solid line is the result for short time scales  $t \ll t_c$ , whereas the dashed lines are for long time scales  $t \gg t_c$ . The intersections of the solid and dashed lines correspond to the crossover times  $t_c$  given by Eq. (21). The pluses are the RSD for the case of the exponential distribution  $P(\tau) = \exp(\tau / \langle \tau \rangle) / \langle \tau \rangle$  with the same 222 for the exponential distribution:  $R(t) = (c\alpha\lambda^{\alpha-1}/t)^{1/2}$ .

<sup>198</sup> tial trapping-time distribution which has the same mean <sup>229</sup> Then, the system parameters  $\alpha$  and  $\lambda$  can be experimen-<sup>199</sup> trapping time  $\langle \tau \rangle$  as the ETSD with  $\lambda = 10^{-6}$  is also <sup>230</sup> tally determined by the short- and long-time behavior 200 shown by pluses. It is clear that the RSD for exponential 231 of the RSD R(t) [Eq. (20)], respectively.

<sup>201</sup> distribution (pluses) decays much more rapidly than that 202 for the ETSD (triangles).

Summary.—In this study, we have investigated the 203 CTRWs with truncated  $\alpha$ -stable trapping times. The 204 three main results are as follows: (i) We proved the distri-205 butional ergodicity for short measurement times; namely, 206 the time averages of observables behave as random vari-207 208 ables following the ML distribution. Moreover, we de-<sup>209</sup> rived the PDF at arbitrary measurement times. It is very <sup>210</sup> interesting to compare this analytical formula [Eq. (16)] <sup>211</sup> with the results for lipid granules reported recently [16]. <sup>212</sup> We should also note that the limit distributions, the ML ment time t for d = 1.  $D_t$  is calculated from the TAMSD <sup>213</sup> distribution for the case of observables studied in this  $(\delta x)^2(\Delta, t)$  by least square fitting over the interval  $0 < \Delta < 1$ . 214 paper, depends on the definition of observables [17]. (ii) Three different values of  $\lambda$  are used:  $\lambda = 10^{-4}$  (circles), 215 We found that the distributional ergodic behavior per- $10^{-5}$  (squares), and  $10^{-6}$  (triangles), and  $\alpha$  and c are set as  $_{216}$  sists for a long time. In other words, the convergence 217 to the ordinary ergodicity is remarkably slow in contrast 218 to the case in which the trapping-time distribution is <sup>219</sup> given by common distributions such as the exponential 220 distribution. This indicates that, in real experiments, the time-averaged quantities could behave as random 221 variables even for considerably long measurement times. mean trapping time as the ETSD with  $\lambda = 10^{-6}$  (triangles): 223 (iii) We found a crossover from the distributional ergod- $\langle \tau \rangle = c \lambda^{\alpha-1} \alpha$ . The dot-dashed line is a theoretical prediction 224 icity in the short-time regime to the ordinary ergoodicity <sup>225</sup> in the long-time regime. Finally, it is worth mentioning 226 that these three main results are valid for a large class 227 of observables. This implies that it is possible to choose <sup>197</sup> after the crossover. In Fig. 3, the RSD for the exponen-<sup>228</sup> an observable which is easy to measure experimentally.

- An Introduction to Infinite [1] J. Aaronson. Er- 255 232 Theory (American Mathematical aodic Society, 256 233 Province, 1997); T. Akimoto and T. Miyaguchi, 257 234 Phys. Rev. E 82, 030102 (2010). 235
- [2]Y. He, S. Burov, R. Metzler, and E. Barkai, Phys. Rev. 259 236 Lett. 101, 058101 (2008); A. Lubelski, I. M. Sokolov, 260 [11] 237 and J. Klafter, *ibid.* **100**, 250602 (2008); T. Miyaguchi <sup>261</sup> 238
- and T. Akimoto, Phys. Rev. E 83, 031926 (2011). 239
- [3] I. Golding and E. C. Cox, Phys. Rev. Lett. 96, 263 240 098102 (2006); I. Bronstein, Y. Israel, E. Kepten, 264 241 S. Mai, Y. Shav-Tal, E. Barkai, and Y. Garini, 265 242 ibid. 103, 018102 (2009); Y. M. Wang, R. H. Austin, 266 243 and E. C. Cox, *ibid.* 97, 048302 (2006); A. Granéli, 267 244 C. C. Yeykal, R. B. Robertson, and E. C. Greene, 268 245
- Proc. Natl. Acad. Sci. U.S.A 103, 1221 (2006). 246 247 |4|Η. Scher and E. W. Montroll, 270
- Phys. Rev. B 12, 2455 (1975). 248
- W. Young, A. Pumir,  $\left|5\right|$ and Υ. Pomeau, 249 Phys. Fluids A 1, 462 (1989). 250
- C. Song, T. Koren, P. Wang, [6] and A. Barabasi, 274 [17] 251 Nat Phys 6, 818 (2010). 252
- S. Burov, J. Jeon, R. Metzler, [7]and E. Barkai, 276 253 Physical Chemistry Chemical Physics 13, 1800 (2011). 254

- M. J. Saxton, Biophys. J. 92, 1178 (2007). [8]
- [9] J. Bouchaud and Α. Georges, Phys. Rep. 195, 127 (1990).
- [10] I. Goychuk and P. Hänggi, Proc. Natl. Acad. Sci. USA 258 **99**, 3552 (2002).
  - N. H. E. R. Mantegna and Stanley, Phys. Rev. Lett. 73, 2946 (1994).
- [12] I. Koponen, Phys. Rev. E 52, 1197 (1995); H. Nakao. 262 Phys. Lett. A 266, 282 (2000).
  - [13] J. Gajda and М. Magdziarz, Phys. Rev. E 82, 011117 (2010).
  - W. Feller, An Introduction to Probability Theory and its [14]Applications, 2nd ed., Vol. II (Wiley, New York, 1971) Chap. 17.
  - [15]S. Burov, R. Metzler, and E. Barkai, Proc. Natl. Acad. Sci. U.S.A 107, 13228 (2010).

269

271

272

273

275

277

- J.-H. Jeon, V. Tejedor, S. Burov, E. Barkai, C. Selhuber-[16] Unkel, K. Berg-Sørensen, L. Oddershede, and R. Metzler, Phys. Rev. Lett. 106, 048103 (2011).
- А. Rebenshtok and E. Barkai, Phys. Rev. Lett. 99, 210601 (2007); J. Stat. Phys. 133, 565 (2008); T. Akimoto, *ibid*. **132**, 171 (2008).