Why aren't the small worlds of protein contact networks smaller

Susan Khor

slc.khor@gmail.com

Abstract Computer experiments are performed to investigate why protein contact networks (networks induced by spatial contacts between amino acid residues of a protein) do not have shorter average shortest path lengths in spite of their importance to protein folding. We find that shorter average inter-nodal distances is no guarantee of finding a global optimum more easily. Results from the experiments also led to observations which parallel an existing view that neither short-range nor long-range interactions dominate the protein folding process. Nonetheless, runs where there was a slight delay in the use of long-range interactions yielded the best search performance. We incorporate this finding into the optimization function by giving more weight to short-range links. This produced results showing that randomizing long-range links does not yield better search performance than protein contact networks *au natural* even though randomizing long-range links significantly reduces average path lengths and retains much of the clustering and positive degree-degree correlation inherent in protein contact networks. Hence there can be explanations, other than the excluded volume argument, beneath the topological limits of protein contact networks.

Keywords average path length, protein contact networks, short- and long-range interactions, link weight

1. Motivation

Protein contact networks are networks induced by spatial contacts between amino acid residues of a protein [1]. Such networks exhibit the small-world property [2] and have positive degree-degree assortativity. The relative short average path lengths of protein contact networks are believed to be an important topological feature facilitating interaction cooperativity crucial for rapid and correct protein folding, e.g. [3-7].

A protein contact network or *PCN* has N nodes (one for each amino acid of a protein) and M links. In our PCNs, a link is placed between a pair of nodes representing the C α atom of amino acids when the node pair is situated less than 7Å apart from each other. The M links are partitioned into two sets: long-range links (*LE*) and short-range links (*SE*). A link between nodes *x* and *y* is classified as *long-range* if their absolute distance on the amino acid sequence chain is more than 9. Long-range links connect amino acids which are distant in the primary structure but are in close spatial proximity in the tertiary structure.

By randomizing different sets of links in a PCN, we observed in [8] that it is possible to rearrange the links of a PCN such that the average path length is significantly reduced (Figure 1). Further, it also possible to significantly reduce average path lengths of PCNs and maintain clustering coefficients and positive degree-degree assortativity at levels higher than would be in

random graphs. This is achieved by randomizing only the long-range links (randLE). Thus the question: if short inter-nodal distances are important for protein folding, *why aren't the average path lengths of PCNs shorter than they are*?

Figure 1 For all four characteristics: Clustering Coefficient (a), Degree-degree correlation (b), Average Path Length (c) and Network Diameter (d), randomizing only short-range links (randSE) produced a stronger effect than randomizing only long-range links (randLE). The difference between randSE and randLE mean path length values is significant at the 95% confidence level according to the two-sided paired t test and the two-sided paired Wilcoxon test. Error bars denote one standard deviation from the mean. Node degree preserving rewiring is used to randomize links. For example, to randomize the set of long-range links, two links e1(a, b) and e2(c, d) are picked uniformly at random with replacement from LE. If both e3(a, c) and e4(b, d) do not already exist in the network, then e3 and e4 replace e1 and e2. It is possible for links to switch between SE and LE in the process.

2. Method

To investigate this question, we defined an optimization problem on protein contact networks, and used the performance of a local search algorithm to assess the difficulty of the problem under several different conditions. The function to optimize is derived from [9].

Starting at random points in a search space comprising $\{0, 1, 2\}^N$ strings¹, the problem is to find **s**, the unique globally optimal string defined by the DSSP output [10] for a PCN reduced with the following rules: 0 represents H, I, and G, 1 represents E and B, and 2 represents others. This is

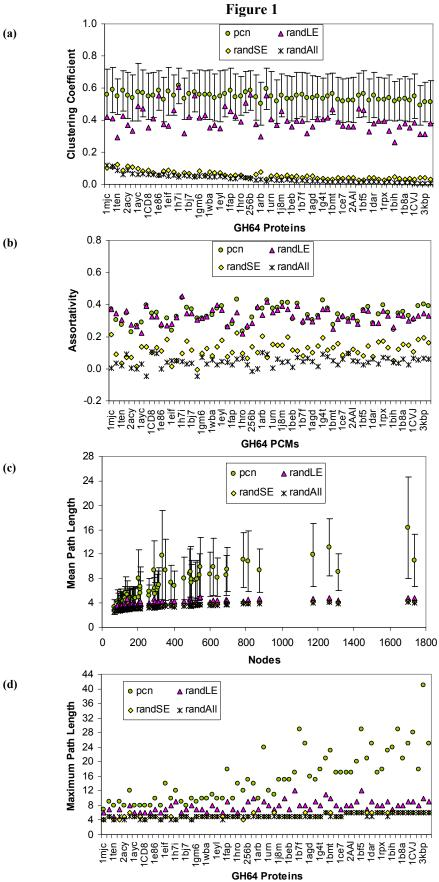
achievable by maximizing $\sum_{i=0}^{N} g(s_i, \mathbf{s_i}) + \sum_{i=0}^{M} f(e_i, s, \mathbf{s})$. The g term ensures a unique global optimum²

while the *f* term introduces frustration, i.e. the required ruggedness feature into the fitness landscape [11 p.585]. Define s_i as the current value of the *i*th element in string *s*. $g(s_i, s_i) = 1$ if $s_i = \mathbf{s}_i$ and 0 otherwise. Define e_i as the *i*th link in a PCN and e_i links nodes *j* and *k*. $f(e_i, s, \mathbf{s}) = 1$ if $|s_j - s_k| = |\mathbf{s}_j - \mathbf{s}_k|$ and 0 otherwise.

The local search algorithm is a hill climber which randomly mutates a single randomly chosen element at a time, and never moves down hill to less fit points. For each run, the hill climbing algorithm is iterated until **s** is found, or the fitness function has been evaluated 1 million times. 20 independent runs are made per PCN. Two sets of proteins are used to generate the PCNs: GH64 which has 64 proteins, and EVA132 which has 132 proteins (details in [8]).

¹ Incidentally, 3^N search spaces are common in discrete models of protein folding, e.g. 3 possible peptide bond torsion angles, and 3 possible bonds between hydrophobic (H) and polar (P) residues.

² It also has a separable or a smoothing effect; without the f term, there is no interaction between variables.



(b)

(c)

(d)

3. Results and Discussion

While both structure and speed is important in the protein folding problem, in this paper we concentrate on the problem of finding the right structure only and so report success rates for all experiments performed. Success rate (SR) is the percentage of total runs performed where the hill climber found the unique global optimum within 1 million function evaluations. A total of 1280 (64 x 20) and 2640 (132 x 20) runs are made for GH64 and EVA132 respectively.

3.1 Experiment 1

The objective is to compare PCNs with lattices, i.e. how differences in their connectivity patterns affect search difficulty for the hill climber given the fitness function in section 2. Lattice V is a linear lattice with V/2 nearest neighbours to the left and to the right where possible (V/2 nodes at each of the two ends of the lattice chain will have fewer links than the rest of the nodes in the middle which will have V links each). PCNs share several network characteristics with Lattice4 and Lattice8. For networks having the same number of nodes, PCNs have the same link density as Lattice8, and similar clustering and positive degree assortativity levels as Lattice4 [8].

Table 1 Results for experiment 1

GH64	SR
Lattice4	57.27
Lattice8	32.89
PCN	33.83

PCN and Lattice8 produced similar success rates (Table 1), but the regular connectivity of a lattice network probably does not produce suitably functional surface structures like those of proteins. However, both are outperformed by Lattice4 (Table 1), which has a significantly longer mean path length. Hence, shorter inter-nodal distances do not guarantee easier searches. The shorter average path lengths of Lattice8 and of PCN are the result of more links, and in this experiment, the fitness function is such that additional links increase frustration (more on this in section 3.4).

3.2 Experiment 2

The objective is to observe the effect of link randomization on search success rate. Randomizing all links (randAll) and randomizing short-range links (randSE) increased SR considerably to almost 100% (Table 2). But randAll and randSE also loses much of the local organizational structure of PCN (Figure 1), and so like lattices, probably does not produce suitably functional surface structures like those of proteins. Randomizing long-range links (randLE) is an interesting case, for reasons explained in section 1. A small increase in SR of about 7% is observed (Table 2). We revisit this point in section 3.4.

GH64	SR
PCN	33.83
randAll	99.45
randSE	99.77
randLE	40.00

Table 2 Results for experiment 2

3.3 Experiment 3

The object is to compare the relative importance of short-range and long-range links to protein folding. There has been quite an evolution of thought in this area [11, 12]. All three possible perspectives have been contemplated: (i) primacy of short-range interactions, (ii) primacy of long-range interactions, and (iii) non-dominance of either set of interactions.

GH64	SR
PCN	33.83
onlySE	13.13
onlyLE	90.70
delay07	37.34
delay08	37.03
delay09	37.89
delay10	12.73

Table 3 Results for experiment 3

Using only short-range links to guide the search (onlySE) reduced SR by 20%, while using only long-range links (onlyLE) increased SR by 60% (Table 3). Given that on average, only about 30% of all links in a PCN are long-range [8], and the satisfaction of all links (constraints) in a PCN are necessary to achieve the globally maximal fitness value, the SR for onlyLE is quite remarkable, and lends credence to the "primacy of long-range interactions" view [11]. On average, about 60% of all nodes in a PCN have long-range interactions [8]. On the other hand, it has been suggested that only 30% of residues are crucial for folding [13 p.1169].

Proteins exist in 3D physical space. The possibility of a long-range link may depend on some prior sequence of events to bring distant nodes on the polypeptide chain into close spatial proximity with each other. Hence, there is some dependency between links. But long-range links are not mere corollaries to short-range links. Gō [12] argues that "…folding cannot be a simple unidirectional sequence of events going from smaller to larger structures; long-range interactions also play a determining role in secondary structures and there should be feedback of logic between the levels of organization".

In our experiments, we observed that a slight delay in the use of long-range links (constraints) to guide the hill climber increased SR by 4% (Table 3). In delayZ, the use of long-range links is

delayed until the fraction of satisfied short-range constraints reaches Z/10. However, if long-range links are included only after all short-range links are satisfied (delay10), SR drops to levels similar to SR for onlySE, i.e. it is as though long-range links are ignored in the search process completely. These results show that long-range links do help the satisfaction of short-range links in PCN, but the involvement of long-range links in the search is more productive once some level of satisfaction in short-range links have occurred.

We collected the search points (strings) at the end of failed runs for one PCN (1wba) which failed fairly evenly under the different scenarios tested, and summarized their fitness values and Hamming distances from the global optimum. There is a positive correlation between fitness and distance. We find that runs which did not have enough opportunity to use long-range links to guide the search (onlySE, delay10) produced strings which are most distant and also least fit (Figure 2). Even though the PCN strings are from failed runs, they are still more fit and closer to the global optimum than strings from delay10 or from onlySE.

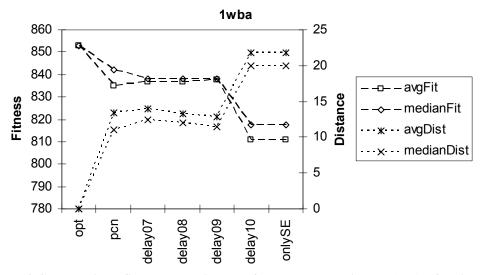


Figure 2 Summarized fitness and distance from global optimum (opt) of strings produced by failed runs for 1wba PCN. Number of strings in PCN, delay07, delay08, delay09, delay10 and onlySE are 18, 16, 17, 18, 20, 20 respectively.

3.4 Experiment 4

To incorporate the outcome of experiment 3 into the optimization function, we added a weight

factor into the f term for the experiments in this section as follows:
$$\sum_{i=0}^{N} g(s_i, \mathbf{s}_i) + \sum_{i=0}^{M} f(e_i, s, \mathbf{s}, \omega).$$

There are three options to ω : (i) *eq* which assigns equal weight or fitness contribution to all links (this is the option used so far); (ii) *bh* which assigns more weight to links with shorter range; and (iii) *th* which assigns more weight to links with longer range. Let e_i link nodes *j* and *k*, d = |j - k| and $|s_j - s_k| = |\mathbf{s}_j - \mathbf{s}_k|$. If $\omega = eq$, $f(e_i, s, \mathbf{s}, \omega) = 1$. If $\omega = bh$, $f(e_i, s, \mathbf{s}, \omega) = 1/d$. If $\omega = th$, $f(e_i, s, \mathbf{s}, \omega) = d$.

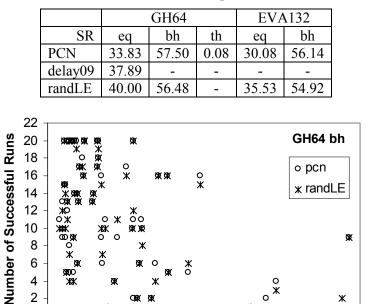


Table 4 Results for experiment 4

0 800 1000 1200 1400 1600 1800 0 200 400 600 Protein size. N

QR.

ж

¥

098(Ж QR.

SX (

SK

ണ

4

2

Figure 3 Search success using PCN has a very similar pattern to that using randLE

When PCN is used as the underlying network of variable interactions, the bh option increased SR by about 20% for both GH64 and EVA132 datasets, while the *th* option produced an almost nil SR (Table 4). Putting more weight on short-range than long-range links introduces a bias towards the satisfaction of short-range links and is akin to putting a delay on long-range links as we did in the delayZ runs where Z < 1.0. However, with the bh option, both sets of interactions are present right from the start, so they have more interplay opportunities. And there seems to be a payoff to this since the SR for PCN with the *bh* option is larger by 20% than the SR for delay09 (Table 4).

Going back to a point left off in section 3.2, with the bh option, the advantage randLE has over PCN in terms of SR is diminished. For GH64 and EVA132, PCNs au natural yield SR values comparable to, if not slightly better than, PCNs with randomized long-range links, i.e. randLE (Table 4). Hence, the shorter average path lengths that randLE can produce (Figure 1) do not confer a search advantage. With this conclusion, we observe as in section 3.1, that shorter average path lengths do not necessarily guarantee better search performance. However, in this case, no additional links are involved.

Shorter average path lengths imply more compactness. That PCNs do not have minimal or at least shorter average path lengths than they do agrees with the notion that native state proteins are not in the most compact conformation possible [11 p. 568]. These experiments also show that there can be explanations, other than the popular excluded volume argument, beneath the topological limits of protein contact networks.

References

- 1 Vendruscolo, M., Dokholyan, N.V., Paci, E., and Karplus, M. (2002) Small-world View of the Amino Acids that Play a Key Role in Protein Folding. *Physical Review E* 65, 061910
- 2 Watts, D.J., and Strogatz, S.H. (1998) Collective Dynamics of 'small-world' Networks. *Nature* 393, pp. 440-442.
- 3 Dokholyan, N.V., Li, L., Ding, F., and Shakhnovich, E.I. (2002) Topological Determinants of Protein Folding. *PNAS* 99(13), pp. 8637-8641.
- 4 Greene, L.H., and Higman, V.A. (2003) Uncovering Network Systems within Protein Structures. *Journal* of *Molecular Biology* 334, pp. 781-791.
- 5 Atilgan, A.R., Akan, P., and Baysal, C. (2004) Small-world Communication of Residues and Significance for Protein Dynamics. *Biophysics Journal* 86, pp. 85-91.
- 6 Bagler, G., and Sinha, S. (2007) Assortative Mixing in Protein Contact Networks and Protein Folding Kinetics. *Structural Bioinformatics* 23(14), pp. 1760-1767.
- 7 Aftabuddin, Md., and Kundu, S. (2007) Hydrophobic, Hydrophilic and Charged Amino Acids' Network within Protein. *Biophysical Journal* 93(1), pp. 225-231.
- 8 Khor, S. (2010) Static and dynamic characteristics of protein contact networks. arXiv:1011.2222v1
- 9 Bryngelson, J.D., and Wolynes, P.G. (1987) Spin Glasses and the Statistical Mechanics of Protein Folding. *PNAS USA* 84, pp. 7524-7528
- 10 Kabsch, W., and Sander, C. (1983) Dictionary of Protein Secondary Structure: Pattern Recognition of Hydrogen-bonded and Geometrical Features. *Biopolymers* 22(12), pp. 2577-2637. <u>http://swift/cmbi.ru.nl/gv/dssp</u>
- 11 Dill, K.A., Bromberg, S., Yue, K., Fiebig, K.M., Yee, D.P., Thomas, P.D. and Chan, H.S. (1995) Principles of protein folding – A perspective from simple exact models. *Protein Science* 4, pp. 561-602
- 12 Gō, N. (1983) Theoretical Studies of Protein Folding. Ann. Rev. Biophys. Bioeng. 12, pp. 183-210
- 13 Dill, K.A. (1999) Polymer principles and protein folding. Protein Science 8, pp. 1166-1180.