Belle time-integrated $\phi_3(\gamma)$ measurements

Yasuyuki Horii (Belle Collaboration)

Department of Physics, Tohoku University 6-3, Aramaki Aza-Aoba, Aoba-ku, Sendai, Miyagi 980-8578, Japan

JSPS Research Fellow

We report recent results by the Belle collaboration on the determination of the *CP*-violating angle ϕ_3 (γ) using time-integrated methods.

Proceedings of CKM2010, the 6th International Workshop on the CKM Unitarity Triangle, University of Warwick, UK, 6-10 September 2010

1 Introduction

Precise measurements of the parameters of the standard model are fundamentally important and may reveal new physics. The Cabibbo-Kobayashi-Maskawa (CKM) matrix [1, 2] consists of weak-interaction parameters for the quark sector, and the phase ϕ_3 (also known as γ) is defined by the elements of the CKM matrix as $\phi_3 \equiv \arg(-V_{ud}V_{ub}^*/V_{cd}V_{cb}^*)$. This phase is less accurately measured than the two other angles ϕ_1 (β) and ϕ_2 (α) of the unitarity triangle.*

In the usual quark phase convention where large complex phases appear only in V_{ub} and V_{td} [3], the measurement of ϕ_3 is equivalent to the extraction of the phase of V_{ub} relative to the phases of other CKM matrix elements except for V_{td} . Figure 1 shows the diagrams for $B^- \to \bar{D}^0 K^ (b \to u)$ and $B^- \to D^0 K^ (b \to c)$ decays.[†] By analyzing the interfering processes produced when \bar{D}^0 and D^0 decay to the same final states, we extract ϕ_3 as well as relevant dynamical parameters. We define the magnitude of the ratio of amplitudes $r_B = |A(B^- \to \bar{D}^0 K^-)/A(B^- \to D^0 K^-)|$ and the strong phase difference $\delta_B = \delta(B^- \to \bar{D}^0 K^-) - \delta(B^- \to D^0 K^-)$, which are crucial parameters needed in the extraction of ϕ_3 . In this report, we show recent results by the Belle collaboration on the determination of ϕ_3 .

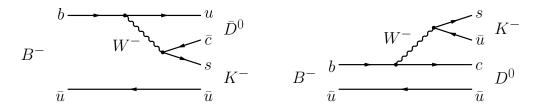


Figure 1: Diagrams for the $B^- \to \bar{D}^0 K^-$ and $B^- \to D^0 K^-$ decays.

2 Result for $B^- \to D^{(*)}K^-$, $D \to K_S \pi^+ \pi^-$

One of most promising ways of measuring ϕ_3 uses the decay $B^- \to DK^-$, $D \to K_S \pi^+ \pi^-$ [4, 5], where D indicates \bar{D}^0 or D^0 . The method is based on the fact that the amplitudes for B^{\pm} can be expressed by

$$M_{\pm} = f(m_{\pm}^2, m_{\mp}^2) + r_B e^{\pm i\phi_3 + i\delta_B} f(m_{\mp}^2, m_{\pm}^2), \tag{1}$$

where m_{\pm}^2 are defined as Dalitz plot variables $m_{\pm}^2 \equiv m_{K_S\pi^{\pm}}^2$, and $f(m_{\pm}^2, m_{-}^2)$ is the amplitude of the $\bar{D}^0 \to K_S \pi^+ \pi^-$ decay. By applying a fit on m_{\pm}^2 , ϕ_3 is extracted with

^{*} The angles ϕ_1 and ϕ_2 are defined as $\phi_1 \equiv \arg(-V_{cd}V_{cb}^*/V_{td}V_{tb}^*)$ and $\phi_2 \equiv \arg(-V_{td}V_{tb}^*/V_{ud}V_{ub}^*)$.

[†] Charge conjugate modes are implicitly included unless otherwise stated.

 r_B and δ_B . The decay $B^- \to D^* K^-$ can also be used by reconstructing D^* from $D\pi^0$ or $D\gamma$, for which the parameters r_B^* and δ_B^* are introduced.

The result [6] is based on a data sample that contains $6.6 \times 10^8 B\bar{B}$ pairs. The amplitude $f(m_+^2, m_-^2)$ is obtained by a large sample of $\bar{D}^0 \to K_S \pi^+ \pi^-$ decays produced in continuum e^+e^- annihilation, where the isobar model is assumed with Breit-Wigner functions for resonances. The background fractions are determined depending on $\Delta E \equiv E_B - E_{\text{beam}}$, $M_{\text{bc}} \equiv \sqrt{E_{\text{beam}}^2 - |\vec{p}_B|^2}$, and event-shape variables for suppressing the $e^+e^- \to q\bar{q}$ (q = u, d, s, c) background, where E_B (\vec{p}_B) and E_{beam} are defined in the e^+e^- center-of-mass frame as the energy (the momentum) of the reconstructed *B* candidates and the beam energy, respectively. Using obtained amplitude $f(m_+^2, m_-^2)$ and background fractions, the fit on m_{\pm}^2 is performed with the parameters $x_{\pm} = r_{\pm} \cos(\pm \phi_3 + \delta_B)$ and $y_{\pm} = r_{\pm} \sin(\pm \phi_3 + \delta_B)$, where we take r_B separately for B^{\pm} as r_{\pm} . The results are shown in Figure 2 for $B^- \to DK^-$ and $B^- \to D^*K^-$. The separations with respect to the charges of B^{\pm} indicate an evidence of the CP violation. From the results of the fits, we measure

$$\phi_3 = 78.4^{\circ} \, {}^{+10.8^{\circ}}_{-11.6^{\circ}}(\text{stat}) \pm 3.6^{\circ}(\text{syst}) \pm 8.9^{\circ}(\text{model}) \tag{2}$$

as well as $r_B = 0.161 {}^{+0.040}_{-0.038} \pm 0.011 {}^{+0.050}_{-0.010}$, $r_B^* = 0.196 {}^{+0.073}_{-0.072} \pm 0.013 {}^{+0.062}_{-0.012}$, $\delta_B = 137.4^{\circ} {}^{+13.0^{\circ}}_{-15.7^{\circ}} \pm 4.0^{\circ} \pm 22.9^{\circ}$, and $\delta_B^* = 341.7^{\circ} {}^{+18.6^{\circ}}_{-20.9^{\circ}} \pm 3.2^{\circ} \pm 22.9^{\circ}$. The model error is due to the uncertainty in determining $f(m_+^2, m_-^2)$. Note that it is possible to eliminate this uncertainty using constraints obtained by analyzing $\psi(3770) \rightarrow D^0 \bar{D}^0$ [7].

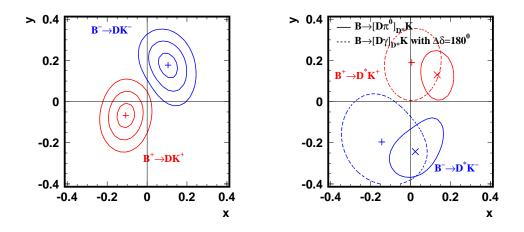


Figure 2: Results of the fits for $B^- \to DK^-$ (left) and $B^- \to D^*K^-$ (right) samples, where the contours indicate 1, 2, and 3 (left) and 1 (right) standard-deviation regions.

3 Result for $B^- \to DK^-, D \to K^+\pi^-$

The effect of CP violation can be enhanced, if the final state of the D decay following to the $B^- \to DK^-$ is chosen so that the interfering amplitudes have comparable magnitudes [8]. The decay $D \to K^+\pi^-$ is a particularly useful mode; the usual observables are the partial rate \mathcal{R}_{DK} and the CP-asymmetry \mathcal{A}_{DK} defined as

$$\mathcal{R}_{DK} \equiv \frac{\mathcal{B}(B^{-} \to [K^{+}\pi^{-}]_{D}K^{-}) + \mathcal{B}(B^{+} \to [K^{-}\pi^{+}]_{D}K^{+})}{\mathcal{B}(B^{-} \to [K^{-}\pi^{+}]_{D}K^{-}) + \mathcal{B}(B^{+} \to [K^{+}\pi^{-}]_{D}K^{+})}$$

$$= r_{B}^{2} + r_{D}^{2} + 2r_{B}r_{D}\cos(\delta_{B} + \delta_{D})\cos\phi_{3}, \qquad (3)$$

$$\mathcal{A}_{DK} \equiv \frac{\mathcal{B}(B^{-} \to [K^{+}\pi^{-}]_{D}K^{-}) - \mathcal{B}(B^{+} \to [K^{-}\pi^{+}]_{D}K^{+})}{\mathcal{B}(B^{-} \to [K^{+}\pi^{-}]_{D}K^{-}) + \mathcal{B}(B^{+} \to [K^{-}\pi^{+}]_{D}K^{+})}$$

$$= 2r_{B}r_{D}\sin(\delta_{B} + \delta_{D})\sin\phi_{3}/\mathcal{R}_{DK}, \qquad (4)$$

where $[f]_D$ indicates that the state f originates from a D meson, $r_D = |A(D^0 \rightarrow K^+\pi^-)/A(D^0 \rightarrow K^-\pi^+)|$, and $\delta_D = \delta(D^0 \rightarrow K^-\pi^+) - \delta(D^0 \rightarrow K^+\pi^-)$. For the parameters r_D and δ_D , external experimental inputs can be used [9].

In this report, we show a preliminary result based on a data sample that contains $7.7 \times 10^8 \ B\bar{B}$ pairs (the full data sample collected by Belle at $\Upsilon(4S)$ resonance). The decay $B^- \to D\pi^-$ is also analyzed similarly as a reference mode. For the largest background from the continuum process $e^+e^- \to q\bar{q}$, we apply the new method of the discrimination based on NeuroBayes neural network [10]. The inputs are a Fisher discriminant of modified Super-Fox-Wolfram moments, cosine of the decay angle of $D \to K^+\pi^-$, vertex separation between the reconstructed B and the remaining tracks, and seven other variables. The signal is extracted by a two-dimensional fit on ΔE and NeuroBayes output (\mathcal{NB}), where we simultaneously fit for DK^- , DK^+ , $D\pi^-$, and $D\pi^+$, as shown in Figure 3. As a result, we obtain

$$\mathcal{R}_{DK} = [1.62 \pm 0.42 (\text{stat}) \,{}^{+0.16}_{-0.19} (\text{syst})] \times 10^{-2},$$
 (5)

$$\mathcal{A}_{DK} = -0.39 \pm 0.26 (\text{stat}) \,{}^{+0.06}_{-0.04} (\text{syst}), \tag{6}$$

$$\mathcal{R}_{D\pi} = [3.28 \pm 0.37 (\text{stat}) \, {}^{+0.22}_{-0.23} (\text{syst})] \times 10^{-3},$$
(7)

$$\mathcal{A}_{D\pi} = -0.04 \pm 0.11 (\text{stat}) \,{}^{+0.01}_{-0.02} (\text{syst}), \tag{8}$$

where the first evidence of the suppressed DK signal is obtained with a significance 3.8σ including systematic error. Our study will make a significant contribution to a model-independent extraction of ϕ_3 by combining relevant observables, e.g., the partial rates and the CP-asymmetries for $D \to CP$ eigenstates [11].

4 Conclusion

In conclusion, recent results on the decays $B^- \to D^{(*)}K^-$ followed by $D \to K_S \pi^+ \pi^$ and $D \to K^+ \pi^-$ are reported. By the Dalitz-plot analysis for $D \to K_S \pi^+ \pi^-$, the value

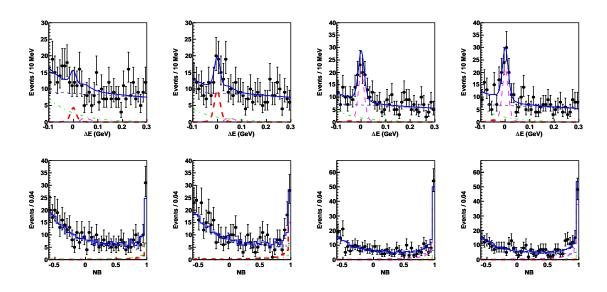


Figure 3: The distributions of ΔE for $\mathcal{NB} > 0.5$ (top) and \mathcal{NB} for $|\Delta E| < 40$ MeV (bottom) on the suppressed modes DK^- , DK^+ , $D\pi^-$, and $D\pi^+$ from left to right. The components are thicker long-dashed red (DK), thinner long-dashed magenta $(D\pi)$, dash-dotted green $(B\bar{B}$ background), and dashed blue $(q\bar{q}$ background).

of ϕ_3 is measured to be $\phi_3 = 78.4^{\circ} {}^{+10.8^{\circ}}_{-11.6^{\circ}}(\text{stat}) \pm 3.6^{\circ}(\text{syst}) \pm 8.9^{\circ}(\text{model})$. For $D \rightarrow K^+\pi^-$, preliminary results on the partial rate \mathcal{R}_{DK} and the *CP*-asymmetry \mathcal{A}_{DK} are reported, where the first evidence of the signal is obtained with a significance 3.8σ .

References

- [1] N. Cabibbo, Phys. Rev. Lett. **10**, 531 (1963).
- [2] M. Kobayashi and T. Maskawa, Prog. Theor. Phys. 49, 652 (1973).
- [3] L. Wolfenstein, Phys. Rev. Lett. **51**, 1945 (1983).
- [4] A. Giri, Yu. Grossman, A. Soffer, and J. Zupan, Phys. Rev. D 68, 054018 (2003).
- [5] A. Bondar, Proceedings of BINP Special Analysis Meeting on Dalitz Analysis, 2002 (unpublished).
- [6] A. Poluektov *et al.* (Belle Collaboration), Phys. Rev. D 81, 112002 (2010).
- [7] A. Bondar, A. Poluektov, Eur. Phys. J. C 55, 51 (2008).
- [8] D. Atwood, I. Dunietz, and A. Soni, Phys. Rev. Lett. 78, 3257 (1997); Phys. Rev. D 63, 036005 (2001).
- [9] HFAG, online update at http://www.slac.stanford.edu/xorg/hfag/charm.
- [10] M. Feindt, U. Kerzel, Nucl. Instrum. Methods Phys. Res., Sect. A 559, 190 (2006).
- [11] M. Gronau and D. Wyler, Phys. Lett. B 265, 172 (1991).