Simple Impurity Embedded in a Spherical Jellium: Approximations of Density Functional Theory compared to Quantum Monte Carlo Benchmarks

Michal Bajdich, P. R. C. Kent, Jeongnim Kim, and Fernando A. Reboredo 1

¹Materials Science and Technology Division, Oak Ridge National Laboratory, Oak Ridge, TN 37831, USA
 ²Center for Nanophase Materials Sciences, Oak Ridge National Laboratory, Oak Ridge, TN 37831, USA
 ³National Center for Supercomputing Applications, University of Illinois at Urbana-Champaign, Urbana, IL 61801, USA
 (Dated: August 29, 2018)

We study the electronic structure of a spherical jellium in the presence of a central Gaussian impurity. We test how well the resulting inhomogeneity effects beyond spherical jellium are reproduced by several approximations of density functional theory (DFT). Four rungs of Perdew's ladder of DFT functionals, namely local density approximation (LDA), generalized gradient approximation (GGA), meta-GGA and orbital-dependent hybrid functionals are compared against our quantum Monte Carlo (QMC) benchmarks. We identify several distinct transitions in the ground state of the system as the electronic occupation changes between delocalized and localized states. We examine the parameter space of realistic densities ($1 \le r_s \le 5$) and moderate depths of the Gaussian impurity (Z < 7). The selected 18 electron system (with closed-shell ground state) presents $1d \to 2s$ transitions while the 30 electron system (with open-shell ground state) exhibits $1f \to 2p$ transitions. For the former system, the accuracy for the transitions is clearly improving with increasing sophistication of functionals with meta-GGA and hybrid functionals having only small deviations from QMC. However, for the latter system, we find much larger differences for the underlying transitions between our pool of DFT functionals and QMC. We attribute this failure to treatment of the exact exchange within these functionals. Additionally, we amplify the inhomogeneity effects by creating the system with spherical shell which leads to even larger errors in DFT approximations.

PACS numbers:

I. INTRODUCTION

Kohn–Sham density functional theory^{1,2} (DFT) is now arguably the most popular computational method in theoretical condensed matter physics and materials science. While the method is exact in principle, in practice it is applied only with approximations to the unknown, exact exchange-correlation functional. The conventional semilocal approximations often fail to describe the structural, defect, and other properties of materials with strong electron-electron correlations—a failure that is not only quantitative but often qualitative. Indeed, even for less strongly correlated materials where the method yields reasonable predictions, further increases in accuracy are highly desired.

On the other hand, the quantum Monte Carlo (QMC) method allows direct solution of the many-body problem of interacting electrons using stochastic techniques^{3–6}. In fact, the local density approximation is based on QMC calculations of the homogeneous electron gas⁷ (HEG). The only significant source of systematic errors in the QMC method is the fixed-node approximation^{8,9} to the Fermion sign-problem. Using fixed-nodes, QMC has proven to been very effective in providing high accuracy results for many real systems such as molecules, clusters and solids with hundreds of valence electrons that are within 1-3% of experiment^{6,10,11}. More recently, new techniques have been developed to reduce the fixed-node errors^{12–14}, further improving the accuracy of the technique.

The spherical jellium system has been extensively investigated as a model of large clusters of simple metals (see, e.g., review [15]). It has been found to have pronounced shell structure with magic numbers $N=\frac{1}{2}$

 $2,8,18,20,34,40,58,92,\ldots$ approximately corresponding to fully-filled closed shell of each orbital momentum as $1s^2|1p^6|1d^{10}|2s^2|1f^{14}|2p^6|1g^{18}|2d^{10}1h^{22}3s^2$. A few benchmark QMC studies exist^{16–18} for the total and correlation energies of closed-shells at magic numbers with up to 106 electrons. These results have been later compared against several DFT approximations^{19,20}. Surface correlation energies¹⁸ and surface exchange-correlation energies^{19,20} have been obtained using extrapolated values to infinite size. In general, the values obtained for correlation surface energies obtained with spheres are consistent with the latest DMC results for jellium slabs²¹ and other methods, but differ to some extent from the original DMC results from slab geometries²².

In this paper, we benchmark four levels of DFT approximations, following the "Jacob's ladder" metaphor of Perdew and co-workers^{23–25}, by performing accurate quantum Monte Carlo calculations on the model of the interacting electron gas subject to a central impurity potential. The interacting electron gas is interpreted as a finite jellium sphere with N electrons of average density r_s . An attractive spherical Gaussian of tunable strength at the origin represents the impurity potential. The proposed system closely relates to an atom in a real material while retaining a simplicity that is amenable to highly accurate solution under a wide range of conditions (slowlyand rapidly-varying density regions as well as a wide range of density values). The purpose of solving this simple model is to understand the role of electronic correlations and exchange, to understand the features that more sophisticated functional must possess in order to describe, e.g., strongly correlated materials, and to provide essentially exact benchmarks for testing new DFT approximations. Tabulated data of our results

is given in Electronic Physics Auxiliary Publication Service (EPAPS) Document No. [].

II. MODELS WITH SPHERICAL SYMMETRY

A. Spherical Jellium Model

One of the simplest ways to neutralize the negative charge of N electrons is to consider a sphere of positive charge ρ_B of uniform density

$$\rho_B(r) = \begin{cases} \frac{3}{4\pi} r_s^{-3}, & r \le R_c \equiv r_s N^{1/3} \\ 0, & r > R_c, \end{cases}$$
 (1)

with r_s as adjustable parameter corresponding to a Wigner–Seitz radius in solids and R_c as the sphere radius. This is a basic description of the spherical jellium model. The external potential due to the positive background is then

$$V_{ext}^{N}(r) = \begin{cases} -\frac{1}{2} \frac{N}{R_c} \left(3 - \frac{r^2}{R_c^2} \right), & r \le R_c \\ -\frac{N}{r}, & r > R_c. \end{cases}$$
 (2)

The Hamiltonian of the electronic system (in atomic units) has the form

$$\mathcal{H} = -\frac{1}{2} \sum_{i}^{N} \nabla_{i}^{2} + \sum_{i}^{N} V_{ext}^{N}(r_{i}) + \frac{1}{2} \sum_{i,j \neq i}^{N} \frac{1}{|\mathbf{r}_{i} - \mathbf{r}_{j}|} + E_{self},$$
(3)

where we have introduced the constant Coulomb self energy of the positive background as

$$E_{self} = \frac{3}{5} \frac{N^{5/3}}{r_s}. (4)$$

The addition of E_{self} ensures that in the thermodynamic limit the energy of jellium spheres approaches the energy of HEG.

B. Spherical Jellium Model with a Gaussian Impurity

In order to further enhance the inhomogeneity effects in the jellium spheres, we propose the addition of the attractive Gaussian shaped impurity at the origin. The external potential is then modified as

$$V_{ext}^{N}(r) = -Z \exp(-r^{2}/\sigma^{2}) + \begin{cases} -\frac{1}{2} \frac{N}{R_{c}} \left(3 - \frac{r^{2}}{R_{c}^{2}}\right), & r \leq R_{c} \\ -\frac{N}{r}, & r > R_{c} \end{cases}$$
(5)

where Z and σ represent the depth and the width of the added Gaussian. The Gaussian form for the impurity is not meant to exactly describe core levels of a real atom, but to create additional localization for valence electrons. Moreover, using this model, we can also avoid the locality approximation required to evaluate conventional pseudopotentials²⁶. As a welcome

consequence, the Gaussian potential also preserves the cuspless property of single-particle orbitals at the origin. To summarize, by controlling the amount of localization at the impurity, we can alter the shape and occupation order of singleparticle states. We note that a similar potential has been used in studies of hetero-atomic clusters of Refs. 27,28.

C. Spherical Jellium Shell with a Gaussian Impurity

Another possibility to further amplify the inhomogeneity effects in the jellium is to create a spherical jellium shell. This can be achieved by combining external potentials [Eq. (2)] of a larger system with N+M electrons and smaller system with M electrons to form

$$V_{shell}^{N}(r) = V_{ext}^{N+M}(r) - V_{ext}^{M}(r) - Z \exp(-r^2/\sigma^2),$$
 (6)

where integer variable $M \leq N$ controls the geometry of a shell [inner radius $R_c^M = r_s M^{1/3}$ and outer radius $R_c^{M+N} = r_s (M+N)^{1/3}$]. Note that in Eq. (6) the Gaussian impurity at the origin is also explicitly included. Above external potential closely resembles the potential of hollow clusters 29,30 . The difference in our model is the addition of Gaussian impurity which attracts electron density towards the origin. In turn, the enhanced inhomogeneity (i.e., charge separation between center and shell) provides even more severe test for the single-particle methods studied here.

III. METHODS

The goal of this paper is to compare the total energies and radial densities of equivalent states of the spherical jellium systems in Hartree–Fock (HF), DFT and quantum Monte Carlo Methods. Due to the spherical symmetry of the system and because the spin-orbit interaction is not considered, the eigenstates of $\mathcal H$ must also be eigenstates of the angular momentum operators L^2 and M_L , spin operators S^2 and M_S . The advantage of the spherical symmetry is that rigorous upper-bound theorems apply for QMC and ground state DFT can be generalized 31 for the lowest energy state states of each value of L and S. Therefore, meaningful phase diagrams can be constructed with each method.

A. Criteria used to select eigenstates of L and S

For benchmark purposes, we only need to compare equivalent states with DFT and QMC. For comparison, we have selected states that are likely but not guaranteed to be the minimum energy configurations. Since we are concerned with jellium densities of $1 \le r_s \le 5$, our system can be characterized as weakly interacting. In this regime it is a reasonable to assume that, in analogy with atoms and 3D quantum dots³², the filling of the orbitals within a single shell of spherical jellium follows Hund's rules, i.e., for a given electron configuration, the state with maximum multiplicity (2S+1) has the lowest

energy, and for a given multiplicity, the state with the largest value of L is likely to have the lowest energy. It is straightforward to construct the eigenfunction of ^{2S+1}L symmetry (in the Russell–Saunders term symbol notation) as the Slater determinant of single-particle orbitals with occupancies chosen such that $M_L \equiv \sum_i m_i = L$ and $M_S \equiv \sum_i s_i = S$. For $M_L \neq 0$, the determinants will be complex-valued, an issue important in the QMC context and discussed further bellow.

The original second Hund's rule only applies to 3D spherically-symmetric systems, since it involves the total angular momentum L. There is debate, however, on the existence and form of a second Hund's rule, with redefined shells, in the case of parabolic models of quantum dots in 2D at the highly correlated limit (see, e.g., Refs. 33,34). While that debate is interesting, it is beyond the scope of this paper to validate the Hund's rules in the range of parameters explored with our 3D models.

B. Single-particle Methods

To obtain the quantities of interest within single-particle methods we employ a non-relativistic atomic solver, originally implemented in Ref. [35] and currently part of the QMCPACK suite³⁶, modified to handle pure HF method, LDA, GGA, meta-GGA and hybrid functionals. The single-particle orbitals are conveniently expressed as radial-functions $R_{n,l}(r)$ multiplied by an angular-part given as a spherical harmonic $Y_{l,m}(\theta,\phi)$. This choice ensures well defined quantum numbers.

The radial equations $[R_{n,l}(r)]$ are iteratively solved via Numerov algorithm on a large logarithmic grid (~ 5000 points) until the tight convergence criteria are met ($\Delta E_{tot} < 10^{-7}$ and $\Delta E_{eig} < 10^{-14}$). For the later cases of the open shells we use the spin-unrestricted formulation of the HF and DFT theories. In short, in our formulation, we perform the spin-dependent average of the effective potentials within each subshell of the same n and l, resulting in a single radial function. As we discuss in the next subsection, these radial functions are then directly imported into QMC methods.

In general, the Kohn–Sham and HF wave functions have a form of a single Slater determinant and are explicit eigenstates of M_S , but they are eigenstates of S^2 only if $|M_S|$ has the maximum value. Therefore, the L and S eigenstates with maximum multiplicity (2S+1) and with the largest value of L automatically have the correct spin symmetry.

In order to simplify the DFT implementation, for open shell cases, we have neglected the angular dependence of the spin-densities for calculation of the exchange-correlation. This treatment is commonly known as the spherical approximation used in many DFT atomic solvers for production of pseudopotentials. A very good numerical agreement (better than 1 mHa) was achieved between our and other atomic solvers (OPIUM³⁷, FHI98PP³⁸ and APE³⁹) for several open and closed shell atomic states and functionals. The four rungs of Perdew's ladder of approximate DFT functionals are represented by the Perdew–Wang (PW) LDA⁴⁰, Perdew–Burke–Ernzerhof (PBE) GGA⁴¹, Tao–Perdew–Staroverov–Scuseria

(TPSS) meta-GGA²⁴ and PBE hybrid (PBE0)⁴² exchange-correlation functionals as implemented in the LIBXC library⁴³ and in the Quantum Espresso suite⁴⁴.

C. Quantum Monte Carlo Methods

The trial many-body wave function serves as the most important input for the quantum Monte Carlo methods within the fixed-node diffusion Monte Carlo approach. For this problem, following the approach used in previous studies $^{16-18}$, we choose a many-body wavefunction that is a product of spin-up and spin-down Slater determinants (D) and a Jastrow correlation factor (J), written as

$$\Psi_{T}(\mathbf{r}_{1}, \mathbf{r}_{2}, \dots, \mathbf{r}_{N}) = D[\varphi_{1}^{\uparrow}(\mathbf{r}_{1}), \dots, \varphi_{M}^{\uparrow}(\mathbf{r}_{M})] \times D[\varphi_{1}^{\downarrow}(\mathbf{r}_{M+1}), \dots, \varphi_{N-M}^{\downarrow}(\mathbf{r}_{N})] \times \exp[J(\mathbf{r}_{1}, \mathbf{r}_{2}, \dots, \mathbf{r}_{N})],$$
(7)

assuming the first M electrons to be spin-up and the remaining N-M to be spin-down. The Slater determinants are constructed from orbitals generated in single-particle methods and have a form

$$\varphi_{k=n,l,m}^{\uparrow(\downarrow)}(\mathbf{r}_i) = R_{n,l}^{\uparrow(\downarrow)}(r_i) Y_{l,m}(\theta_i, \phi_i). \tag{8}$$

The symmetric Jastrow correlation factor includes well-known electron-electron cusp conditions as well as one and two-body correlation functions (for details see, e.g., Ref. [45]). As a note, we did not find it necessary to include the multipolar terms into the Jastrow factor as in Ref. 18.

The Jastrow term is further variationally optimized 12,46 . The optimal Ψ_T is then used in diffusion Monte Carlo (DMC) method to obtain the ground state fixed-node (FN) energies and other expectation values of the system. As a additional step, for selected states, we also perform reptation Monte Carlo (RMC) calculations 47 to obtain pure expectation values of the fixed-node densities. All the QMC calculations were performed using QWalk code 48 .

As we have already mentioned, the L and S eigenfunctions considered in this paper with $M_L \neq 0$ are complex-valued and require the use of the fixed-phase DMC algorithm⁴⁹. However, the associated fixed-phase errors are in general different (and possibly larger) than the fixed-node errors for real-valued wavefunctions⁵⁰. To avoid mixing results with two different approximations, we exclusively use the real-valued $M_L=0$ projections of the same LS eigenfunction (as they are energetically degenerate). The $M_L=0$ projections can be readily obtained from $M_L=L$ states by the recursive application of the momentum lowering L^- operator. As a consequence, the complex-valued single Slater determinant is replaced by the real-valued linear combination of Slater determinants. Please refer to the Appendix for the linear combinations used for each open shell state.

IV. RESULTS

A. Tests and validations

To test the numerical implementation of our HF, DFT and fixed-node (FN) DMC methods we have recalculated previous results for the closed-shell jellium spheres. We achieve an excellent agreement with the PW LDA and PBE GGA energies of Ref. 19 and with TPSS meta-GGA energies of Ref. 20. Obtained results for HF energies are identical to Ref. 51 for model sodium clusters of $r_s=4.0$ with up to 196 electrons. However, we find lower HF energies (by 0.5 mHa per electron) when compared to energies of Ref. 18. This is most likely due to the non-self consistent treatment of HF in Ref. 18. Finally, all our FN-DMC energies using LDA orbitals are within error-bars of FN-DMC energies of the Ref. 18. The sole exception is the 2 electron system at $r_s=1$, where the differences are larger.

The single limitation for the DMC calculations comes from the use of fixed-node approximation. Introduced fixed-node errors can be reduced by expanding the trial wave function in multi-determinants^{12,14} or by using the backflow correlation corrections^{52–55}, or both. Previously, it was found that the QMC calculations for the closed shell jellium spheres¹⁸ did not suffer from large fixed-node errors (by comparing to FN-DMC results with small multi-determinant expansions¹⁷). In order to systematically check for these errors, we have extended the previous FN-DMC calculations to include backflow correlations for all the densities and particle numbers. We find small and uniform gains to correlation energies on the order of 0.3 mHa per electron. Therefore, it is very reasonable to assume that, for the energy differences considered here, these small corrections cancel out.

B. Results for the spherical jellium with impurity

1.
$$1d \rightarrow 2s$$
 transitions for $N=18$

The excellent agreement for the closed-shell energies of jellium spheres, obtained with both with QMC and DFT methods, with earlier publications gives us confidence to study open shells. As the first testing case, we have selected a jellium sphere with 18 electrons, which for the impurity free system is one of the fully-filled closed shells and corresponds to a cluster with a stable configuration. As we increase the attractive Gaussian potential of the impurity, the nearest unoccupied 2s level is lowered in energy below the 1d level. Interestingly, exactly the same crossing of the levels was previously observed in the context of hetero-atomic clusters^{27,28} and 3D quantum dots³². As a result, the ground state of the system will change from closed shell occupation ${}^{1}S(1s^{2}1p^{6}1d^{10})$ to either ${}^3D(1s^21p^61d^92s^1)$ or ${}^3F(1s^21p^61d^82s^2)$ open shell occupations. As a note, each state differs in occupation in more than one shell (1d and 2s) while Hund's rules strictly apply only to occupations within a single shell.

The phase diagram depends on the variables r_s , Z and σ . We limit our discussion to realistic density range between $r_s=1$ and $r_s=5$ found in the majority of bulk systems. Since the σ and Z parameters are effectively coupled together,

TABLE I: Comparison between the total energies of the closed-shell 1S and open-shell 3F states for N=18 and $r_s=1$. The latter state is clearly lower in energy.

state	E^{DMC}	E^{LDA}	E^{PBE}	E^{HF}
^{1}S	0.39104(2)	0.39317	0.38908	0.42786
^{3}F	0.38817(2)	0.39030	0.38628	0.42386

we choose to fix the width of the Gaussian at $\sigma=0.6$ and vary only its depth Z. As a result, we find robust $1d\to 2s$ transitions within 0< Z<7. We summarize our calculations in the phase diagram, Fig. 1.

There are several general observations which can be drawn from the phase diagram, Fig. 1. As we increase the attractiveness of the impurity, we see changes on the occupation of a more delocalized 1d orbital to more localized atomic-like 2s orbital in the following order: $1d^{10} \rightarrow 1d^92s^1 \rightarrow 1d^82s^2$. In addition, we notice the existence of high density region $(r_s < 1.4)$ which has always partial 2s occupation (see also Table I). This region for jellium spheres at $r_s = 1$ was not discussed in previous studies.

From a methodological point of view, Fig. 1 provides detailed comparison between the single-particle methods and our DMC benchmarks. Our first observation is that HF greatly overestimates while LDA underestimates the region of the stability of the $^3D(1s^21p^61d^92s^1)$ state. In fact LDA and HF bracket our best estimate, which is not surprising considering the success of hybrid functionals. Second, the GGA rung of the functional ladder represented by the PBE leads to clear improvement in accuracy over LDA. Next, the TPSS meta-GGA and PBE0 hybrid functionals agree even closer with DMC predictions than PBE however without particular order in accuracy.

Last, to give some measure of the fixed-node errors, we also compare the DMC results using LDA orbitals with DMC results using HF orbitals. Despite the different nodes resulting from these choices the DMC energies are very similar indicating that the nodal errors remain small.

2.
$$1f \rightarrow 2p$$
 transitions for N=30

In general, the behavior of the 30 electron system with a partially-occupied 1f shell is similar to the case with 18 electrons. The main difference is that, for the impurity free system, the ground state configuration is characterized by a high-spin quintet state at 1f shell and with 2p as the closest empty level. Therefore, the role of the extended orbital that transfers the electron is taken by 1f while 1p localizes and receives an electron as the impurity potential is applied.

Since 1p is more degenerate than 1s, the 30 electron systems allows us to study more complicated effects of correlations and exchange at the impurity as we change the impurity potential. The accessible states of the interest are ${}^5I(1s^21p^61d^{10}2s^21f^{10})$, ${}^7I(1s^21p^61d^{10}2s^21f^92p^1)$, ${}^9G(1s^21p^61d^{10}2s^21f^82p^2)$ and ${}^{11}S(1s^21p^61d^{10}2s^21f^72p^3)$.

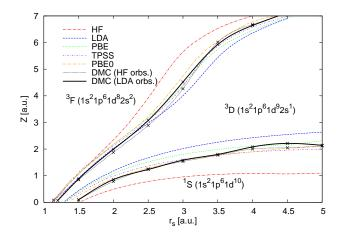


FIG. 1: Phase diagram of spherical jellium with 18 electrons and for fixed $\sigma=0.6$ as a function of density r_s and impurity potential strength Z. The transitions between the three lowest lying states are shown for unrestricted Hartree–Fock (HF) (red dot-dashed), PW LDA (blue dashed), PBE GGA (green short-dashed), TPSS meta-GGA (purple dot-dashed), PBE0 hybrid (orange dot-dashed), DMC with UHF orbitals (black dot-dashed) and DMC with LDA orbitals (black full) lines (see also text). The lines in the figure are extrapolations over the discrete points by cubic splines.

In Fig. 2 we directly compare the phase diagram obtained with DMC and mean field methods used in the 18 electron case. The detailed comparison shown in Fig. 2 reveals several important features. First, LDA, PBE GGA and TPSS meta-GGA, all semilocal functionals, predict almost identical boundaries. When compared with our DMC results, we find that only the locations of ${}^5I \leftrightarrow {}^{11}S$ and ${}^5I \leftrightarrow {}^7I$ phase transitions agree well, while the $^7I \leftrightarrow ^9G$ and $^9G \leftrightarrow ^{11}S$ transitions are shifted to lower Z values. Second, PBE0 hybrid corrects slightly for the lower Z shifts in the ${}^{7}I \leftrightarrow {}^{9}G$ and ${}^9 G \leftrightarrow^{11} S$ transitions. In contrast, HF method produces much more satisfactory agreement with DMC for smaller densities $(r_s > 2.5)$ but greatly overestimates the stability of ^{11}S state at higher densities ($r_s < 2.2$) due to the missing correlation. The behavior described above suggest that a) the inhomogeneity effects in the density are relatively small and well captured by the semilocal functionals; b) the full non-local exchange absent at the semilocal level and only partially present (25%) in PBE0 functional is needed to correct for lower Z shifts.

C. Results for the spherical jellium shell with impurity

1. $1d \rightarrow 2s$ transitions for N=18

As in the first case of the spherical jellium with impurity, we choose to study the 18 electron system in the spherical shell potential [Eq. (6)]. The occupation of the single-particle states for hollow cluster is assumed to be the same as for jellium spheres (as confirmed by Ref. 30). Rather than finding the extensive phase space diagram of the system we limit our

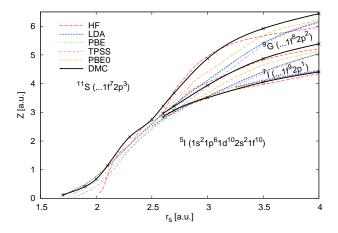


FIG. 2: Phase space diagram for jellium with 30 electrons and for fixed $\sigma=1.5$ as a function of density r_s and impurity strength Z. We have identified 5I , 7I , 9G and ^{11}S states as occupying this section of the r_s -Z space. The convention for lines is identical to Fig. 1.

study to a very small subset of the space. We select M=9, $r_s=3.0$ and $Z\sim8.5$ to illustrate a size of localization errors from HF and DFT based theories.

Figure 3 compares the energy difference between 3D and 3F states as a function of Z calculated with single-particle methods and DMC. Arguably, the main point of interest in Fig. 3 is the slope around $^3D \leftrightarrow ^3F$ transition and secondly the size of the relative errors. As in previous subsection, all semilocal functionals (i.e., LDA, PBE, TPSS) results have a very similar slope (with half the steepness of the DMC curve). On the other hand, the slope of the HF curve is almost identical to DMC curve. Not surprisingly, PBE0 partially recovers the correct slope as it contains 25% of exact exchange.

Finally, it is also instructive to analyze the radial densities for the 3D and 3F states (see Fig. 4). As a benchmark we use the pure expectation of the density operator from reptation Monte Carlo 47 (RMC) method with LDA orbitals. The densities for each state and spin channel in Fig. 4 have a distinct double peak structure – the smallest is due to the presence of the Gaussian impurity and the largest due to the spherical shell itself. Also visible is the relative reduction of the smaller peak for the 3D spin-down channel due to the absence of the more localized 2s state.

From the direct comparison with RMC results we deduce that the density at inner shell regions (i.e., smaller peak) is better described within HF while LDA and PBE GGA provide better densities for the outer shell regions (i.e., larger peak). The PBE0 hybrid smoothly interpolates between PBE and HF limits with the best overall description. Lastly, the TPSS meta-GGA results in an substantial increase of density at both peaks and decrease at the tails when compared to LDA and PBE GGA. We find this overcompensation of the density, presumably due to the kinetic energy density contributions specific to the TPSS functional, to be surprisingly high.

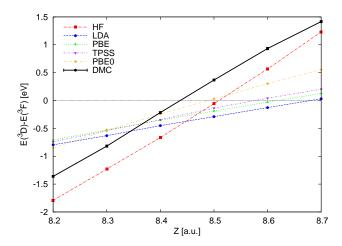


FIG. 3: Total energy difference between 3D and 3F states of the spherical jellium shell of 18 electrons with $M=9,\,r_s=3.0$ and $\sigma=0.6$ in a small window of Z. All the methods are described in the text.

V. SUMMARY

In conclusion, we have studied the performance of a variety of DFT functionals with increasing complexity against quantum Monte Carlo benchmark in a spherical jellium model and an spherical shell model with an attractive Gaussian impurity at the center. The tunable strength of the impurity allowed us to find a number of interesting transitions between closed and open shell states. Our results shows that the development of better density functional approximation is increasingly required as the system departs from the perfect spherical jellium case. We report several regions where the employed approximations of DFT fail to find the same ground state as identified with QMC methods.

The $1d \to 2s$ transitions in 18 electron system are well described on the highest semilocal level (TPSS meta-GGA) as well in global hybrid (PBE0) DFT. On the other hand, not all $1f \to 2p$ transitions in the 30 electron system were accurately captured. We argue that even as the inhomogeneity effects in the density are relatively small and well captured by the semilocal functionals, full non-local exchange is needed to accurately describe the system. Our work therefore further supports the need for the hyper-GGA functionals 56 with fully non-local exchange and accompanying balanced correlation.

In the spherical jellium-shell model with an impurity at the center, where the inhomogeneity in the electronic density is increased, the DFT methods with exact-exchange give better agreement for the studied transitions. The radial electron densities in the inner region closest to the impurity are correctly described at the HF level, while LDA and PBE GGA are more accurate in the outer region. The PBE0 global-hybrid results smoothly interpolates between HF and GGA. We find surprisingly high deviations in density for the TPSS. Finally, we also publish our results in the EPAPS Document No. [] with the purpose of allowing a detailed comparison with newly developed DFT functionals.

Acknowledgments

The authors thank Markus Däne, Markus Eisenbach, Don M. Nicholson and G. Malcom Stocks for their contributions

at the early stages of this project and acknowledge Valentino R. Cooper's careful reading of the manuscript. M.B. would also like to thank to Xiong Zhuang for access to his LS eigenfunction program. This research used computer resources supported by the U.S. DOE Office of Science under contract DE-AC02-05CH11231 (NERSC) and DE-AC05-00OR22725 (NCCS). Research sponsored by U.S. DOE BES Divisions of Materials Sciences & Engineering (FAR) and Scientific User Facilities (PRCK), and the ORNL LDRD program (MB).

Appendix: Real-valued LS eigenfunctions

Application of $(L^-)^L$ operator on the LS eigenfunction with $M_L=L$ leads to real-valued LS eigenfunction with $M_L=0$. The linear combinations of Slater determinants for the open-shell states in 18 electron system are then

$$\Psi[^3D(1d^{4\downarrow})] = D_1 \tag{9}$$

$$\Psi[^{3}F(1d^{3\downarrow})] = \frac{1}{\sqrt{5}}(D_{2} + 2D_{3}), \tag{10}$$

where $D_1 = (2^-, 1^-, -1^-, -2^-)$, $D_2 = (1^-, 0^-, -1^-)$ and $D_3 = (2^-, 0^-, -2^-)$ are determinants with indicated relevant occupied orbitals (numbers stand for the orbital quantum numbers and superscripts indicate the spins).

The $M_L=0$ linear combinations for the 30 electron system are

$$\Psi[{}^{9}G(1f^{\downarrow}2p^{2\uparrow})] = \frac{1}{\sqrt{7}} \left[\sqrt{2}(D_1 + D_2) + \sqrt{3}D_3 \right], \quad (11)$$

where
$$D_1=(-1^-,1^+,0^+),\ D_2=(1^-,0^+,-1^+),\ D_3=(0^-,1^+,-1^+)$$
 and

$$\Psi[^{7}I(1f^{2\downarrow}2p^{\uparrow})] = \frac{1}{6\sqrt{7}\sqrt{11}}[30D_{4} + 24D_{5} + 6D_{6} + 5\sqrt{6}D_{7} + 9\sqrt{5}D_{8} + 5\sqrt{3}D_{9} + 5\sqrt{6}D_{10} + 9\sqrt{5}D_{11} + 5\sqrt{3}D_{12}],$$
(12)

where
$$D_4=(1^-,-1^-,0^+),\ D_5=(2^-,-2^-,0^+),\ D_6=(3^-,-3^-,0^+),\ D_7=(0^-,-1^-,1^+),\ D_8=(1^-,-2^-,1^+),\ D_9=(2^-,-3^-,1^+),\ D_{10}=(1^-,0^-,-1^+),\ D_{11}=(2^-,-1^-,-1^+),\ D_{12}=(3^-,-2^-,-1^+)$$
 and

$$\Psi[^{5}I(1f^{3\downarrow})] = \frac{1}{\sqrt{2}\sqrt{3}\sqrt{7}\sqrt{11}}[5D_{13} + 16D_{14} + 9D_{15} + 5\sqrt{2}(D_{16} + D_{17})], \tag{13}$$

where $D_{13}=(1^-,0^-,-1^-)$, $D_{14}=(2^-,0^-,-2^-)$, $D_{15}=(3^-,0^-,-3^-)$, $D_{16}=(2^-,1^-,-3^-)$, $D_{17}=(3^-,-1^-,-2^-)$. Above results have been also verified numerically using code from Ref. 57.

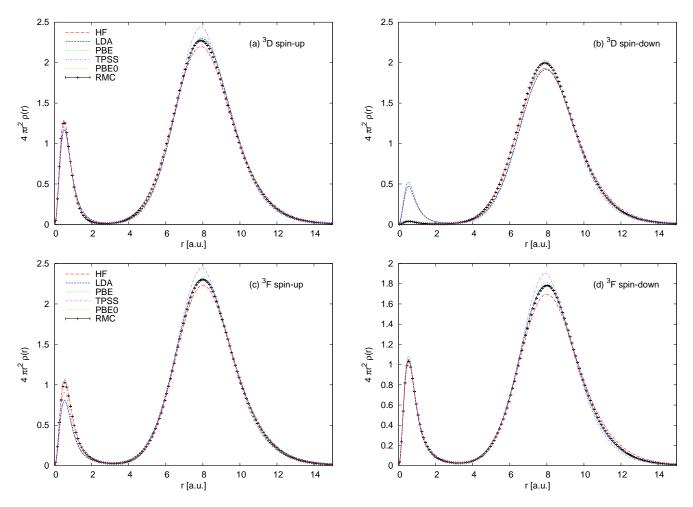


FIG. 4: Radial densities for the spherical jellium shell of 18 electrons for 3D (upper) 3F (lower) states with M=9, $r_s=3.0$, Z=8.5 and $\sigma=0.6$. Spin-up channel (left figure) and spin-down channel (right figure). All the methods are mentioned in the text and the convention for lines is identical to Fig. 1. The pure expectation of the density operator from RMC method employed LDA orbitals.

¹ P. Hohenberg and W. Kohn, Phys. Rev. **136**, B864 (1964).

² W. Kohn and L. J. Sham, Phys. Rev. **140**, A1133 (1965).

³ D. M. Ceperley and M. H. Kalos, in Monte Carlo Methods in Statistical Physics, edited by K. Binger (Springer, Berlin, 1979), pp. 145–194.

⁴ K. E. Schmidt and D. M. Ceperley, in Monte Carlo Methods in Statistical Physics 2, edited by K. Binger (Springer, Berlin, 1984), pp. 279–355.

⁵ B. L. Hammond, W. A. Lester Jr., and P. J. Reynolds, Monte Carlo Methods in ab initio quantum chemistry (World Scientific, Singapore, 1994).

⁶ W. M. C. Foulkes, L. Mitas, R. J. Needs, and G. Rajagopal, Rev. Mod. Phys. **73**, 33 (2001).

Mod. Phys. 75, 35 (2001).
 D. M. Ceperley and B. J. Alder, Phys. Rev. Lett. 45, 566 (1980).

⁸ J. B. Anderson, J. Chem. Phys. **63**, 1499 (1975).

⁹ P. J. Reynolds, D. M. Ceperley, B. J. Alder, and W. A. Lester, J. Chem. Phys. **77**, 5593 (1982).

¹⁰ J. Grossman, J Chem. Phys. **117**, 1434 (2002).

¹¹ N. Nemec, M. D. Towler, and R. J. Needs, J Chem. Phys. **132**, 034111 (pages 7) (2010).

¹² C. J. Umrigar, J. Toulouse, C. Filippi, S. Sorella, and R. G. Hennig, Phys. Rev. Lett. **98**, 110201 (2007).

¹³ F. A. Reboredo, R. Q. Hood, and P. R. C. Kent, Phys. Rev. B **79**, 195117 (2009).

¹⁴ M. Bajdich, M. L. Tiago, R. Q. Hood, P. R. C. Kent, and F. A. Reboredo, Phys. Rev. Lett. **104**, 193001 (2010).

¹⁵ M. Brack, Rev. Mod. Phys. **65**, 677 (1993).

¹⁶ P. Ballone, C. J. Umrigar, and P. Delaly, Phys. Rev. B 45, 6293 (1992).

¹⁷ M. Harris and P. Ballone, Solid State Commun. **105**, 725 (1998).

¹⁸ F. Sottile and P. Ballone, Phys. Rev. B **64**, 045105 (2001).

¹⁹ L. M. Almeida, J. P. Perdew, and C. Fiolhais, Phys. Rev. B 66, 075115 (2002).

²⁰ J. Tao, J. P. Perdew, L. M. Almeida, C. Fiolhais, and S. Kümmel, Phys. Rev. B **77**, 245107 (2008).

²¹ B. Wood, N. D. M. Hine, W. M. C. Foulkes, and P. García-González, Phys. Rev. B 76, 035403 (2007).

²² P. H. Acioli and D. M. Ceperley, Phys. Rev. B **54**, 17199 (1996).

²³ J. P. Perdew and K. Schmidt, in Density Functional Theory and Its Application to Materials,

- edited by P. G. V. Van Doren, C. Van Alsenoy (AIP, Melville, NY, 2001), pp. 1–20.
- J. Tao, J. P. Perdew, V. N. Staroverov, and G. E. Scuseria, Phys. Rev. Lett. 91, 146401 (2003).
- ²⁵ J. P. Perdew, A. Ruzsinszky, J. Tao, V. N. Staroverov, G. E. Scuseria, and G. I. Csonka, J. Chem. Phys. **123**, 062201 (2005), ISSN 00219606.
- ²⁶ L. Mitáš, E. L. Shirley, and D. M. Ceperley, J. Chem. Phys. **95**, 3467 (1991).
- ²⁷ S. B. Zhang, M. L. Cohen, and M. Y. Chou, Phys. Rev. B 36, 3455 (1987).
- ²⁸ C. Baladron and J. A. Alonso, Physica B: Cond. Matt. **154**, 73 (1988).
- ²⁹ Y. Pavlyukh and J. Berakdar, Phys. Rev. A **81**, 042515 (2010).
- ³⁰ R. G. Polozkov, V. K. Ivanov, A. V. Verkhovtsev, and A. V. Solov'yov, Phys. Rev. A 79, 063203 (2009).
- ³¹ O. Gunnarsson and B. I. Lundqvist, Phys. Rev. B **13**, 4274 (1976).
- ³² T. Vorrath and R. Blmel, Eur. Phys. J. B **32**, 227 (2003).
- A. Ghosal, A. D. Güçlü, C. J. Umrigar, D. Ullmo, and H. U. Baranger, Phys. Rev. B 76, 085341 (2007).
- ³⁴ F. Pederiva, C. J. Umrigar, and E. Lipparini, Phys. Rev. B **62**, 8120 (2000).
- ³⁵ J. E. Vincent, Ph.D. thesis, UIUC (2006).
- ³⁶ J. Kim et al., QMCPACK simulation suite, URL http://qmcpack.cmscc.org.
- ³⁷ E. J. Walter, OPIUM pseudopotential package, URL http://opium.sourceforge.net.
- ³⁸ M. S. M. Fuchs, Comput. Phys. Commun. **119**, 67 (1999).
- ³⁹ M. Oliveira and F. Nogueira, Comput. Phys. Comm. **178** (2008).
- ⁴⁰ J. P. Perdew and Y. Wang, Phys. Rev. B **45**, 13244 (1992).

- ⁴¹ J. P. Perdew, K. Burke, and M. Ernzerhof, Phys. Rev. Lett. 77, 3865 (1996).
- ⁴² M. Ernzerhof and G. E. Scuseria, J. Chem. Phys. **110**, 5029 (1999).
- 43 M. A. L. Marques, LibXC library, URL http://www.tddft.org/programs/octopus/wiki/index.php/
- 44 P. G. et. al., Quantum-Espresso package, URL http://www.quantum-espresso.org.
- ⁴⁵ M. Bajdich, Ph.D. thesis, NCSU (2007).
- ⁴⁶ C. J. Umrigar and C. Filippi, Phys. Rev. Lett. **94**, 150201 (2005).
- ⁴⁷ S. Baroni and S. Moroni, Phys. Rev. Lett. **82**, 4745 (1999).
- ⁴⁸ L. K. Wagner, M. Bajdich, and L. Mitas, J. Comp. Phys. **228**, 3390 (2009).
- ⁴⁹ G. Ortiz, D. M. Ceperley, and R. M. Martin, Phys. Rev. Lett. **71**, 2777 (1993).
- ⁵⁰ F. A. Reboredo, arXiv **1008**, 0359 (2010), under review in Phys. Rev. B.
- ⁵¹ M. Madjet, C. Guet, and W. R. Johnson, Phys. Rev. A **51**, 1327 (1995).
- ⁵² R. P. Feynman and M. Cohen, Phys. Rev. **102**, 1189 (1956).
- ⁵³ Y. Kwon, D. M. Ceperley, and R. M. Martin, Phys. Rev. B 58, 6800 (1998).
- ⁵⁴ P. López Ríos, A. Ma, N. D. Drummond, M. D. Towler, and R. J. Needs, Phys. Rev. E **74**, 066701 (2006).
- ⁵⁵ M. Bajdich, L. Mitas, L. K. Wagner, and K. E. Schmidt, Phys. Rev. B 77, 115112 (2008).
- ⁵⁶ J. P. Perdew, V. N. Staroverov, J. Tao, and G. E. Scuseria, Phys. Rev. A 78, 052513 (2008).
- ⁵⁷ X. Zhuang and B. N. C, Chinese Phys. B **18**, 542 (2009).