Three-parameter Lorentz-violating texture for neutrino mixing

Jorge S. Díaz and V. Alan Kostelecký

Physics Department, Indiana University, Bloomington, IN 47405, U.S.A.

IUHET 552, December 2010; accepted for publication in Physics Letters B

Abstract

A three-parameter model of neutrino oscillations based on a simple Lorentz- and CPT-violating texture is presented. The model is consistent with established data and naturally generates low-energy and neutrino-antineutrino anomalies of the MiniBooNE type. A one-parameter extension incorporates the MINOS anomaly, while a simple texture enhancement accommodates the LSND signal.

Abstract
A three-parameter model of neutrino oscillations based on a s
is consistent with established data and naturally generates low-en
A one-parameter extension incorporates the MINOS anomaly, wh
In the minimal Standard Model (SM) of particle physics, the
three types of neutrinos are massless and preserve flavor as they
propagate. However, compelling evidence now exists for neutrino flavor oscillations, including the confirmed disappearance
of solar, reactor, atmospheric, and accelerator neutrinos. The
canonical explanation for these oscillations assumes that the
three known flavors of neutrinos have a tiny mass matrix with
nondiagonal components. In the usual extension of the SM to
three flavors of massive neutrinos (3vSM), the 3×3 matrix governing oscillations involves two mass-squared differences, three
mixing angles, and a CP-violating phase. For suitable values of
these six parameters, the 3vSM successfully describes established oscillation data [1].
In recent years, several experiments have adduced some
evidence for anomalous neutrino oscillations that cannot be
accommodated in the 3vSM. These include the LSND signal [2], the MiniBooNE low-energy excess [3], and neutrinoantineutrino differences in the MiniBooNE [4] and MINOS
[5] experiments. No satisfactory global description of these
anomalies exists to date. Here, we focus on the possibility that
Lorentz and CPT violation could be responsible for a substantial part of the existing oscillation data, including some or all of
the anomalies.
Observable effects of Lorentz and CPT violation are conveniently described by effective field theory [6]. Experimen-

Observable effects of Lorentz and CPT violation are conveniently described by effective field theory [6]. Experimental data can be analyzed using the Standard-Model Extension (SME) [7], which is the comprehensive realistic framework for Lorentz violation containing the SM and General Relativity and incorporating CPT violation [8]. Numerous searches for nonzero coefficients for Lorentz and CPT violation have been undertaken in recent years using a broad range of methods [9]. In the SME context, the phenomenology of neutrino oscillations [10-22] and the development of techniques to extract limits from short- and long-baseline experiments [23] have stimulated several experimental analyses [24-28].

In this work, we study a simple texture h_{eff}^{ν} for the 3 × 3 matrix governing oscillations of three flavors of active left-handed neutrinos that involves isotropic Lorentz and CPT violation in

a chosen frame. This requires breaking boost symmetry, which implies neutrino mixing acquires nonstandard dependence on the neutrino energy E. In contrast to mass terms, which permit only a 1/E dependence, isotropic Lorentz violation from effective field theory introduces nonstandard energy dependence even in vacuum oscillations, a unique signal.

The texture h_{eff}^{ν} , which we call the 'puma' model, was discovered by a systematic hunt through the jungle of possible SMEbased models. Among other criteria, candidate textures were required to have a simple analytical form involving no more than three parameters. Both mass terms and Lorentz-violating operators of arbitrary dimension [29] were included in the analysis. The various candidates were vetted by requiring compatibility with all compelling oscillation data. Here, we present an interesting model that describes established oscillation data with only three parameters instead of the six in the 3ν SM. Remarkably, this model also naturally reproduces the two Mini-BooNE anomalies without extra degrees of freedom, a feature manifestly impossible to achieve by adding to the 3vSM more neutrinos or unconventional interactions. Moreover, comparatively simple enhancements can accommodate the LSND signal and the MINOS anomaly. The results presented here suggest that Lorentz- and CPT-violating models offer a valuable direction to pursue in searches for simple but realistic neutrinomixing textures.

For neutrinos, the 3×3 texture h_{eff}^{ν} can be written in the flavor basis and in the isotropic frame as

$$h_{\text{eff}}^{\nu} = A \begin{pmatrix} 1 & 1 & 1 \\ 1 & 1 & 1 \\ 1 & 1 & 1 \end{pmatrix} + B \begin{pmatrix} 1 & 1 & 1 \\ 1 & 0 & 0 \\ 1 & 0 & 0 \end{pmatrix} + C \begin{pmatrix} 1 & 0 & 0 \\ 0 & 0 & 0 \\ 0 & 0 & 0 \end{pmatrix}, \quad (1)$$

where $A(E) = m^2/2E$, $B(E) = a^2 E^2$, and $C(E) = c^2 E^5$ are real and exhibit a simple energy dependence. Note that this texture involves only one neutrino mass parameter m. In the SME, the coefficients a and c control operators for isotropic Lorentz violation of dimension five and eight, respectively. The operator for a also breaks CPT, so the 3×3 matrix $h_{\text{eff}}^{\overline{v}}$ governing antineutrino mixing is obtained by reversing the sign of a while

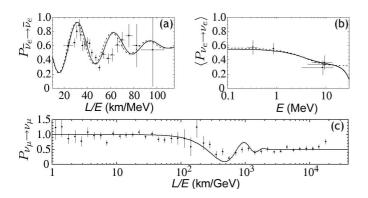


Figure 1: Puma model (solid) and 3vSM (dashed) compared to (a) KamLAND [31], (b) solar [33], and (c) SK [34] data.

keeping *m* and \mathring{c} unchanged. Since h_{eff}^{ν} is T invariant, \mathring{a} also determines CP-violating effects. For definiteness, in this work we fix $m^2 = 2.6 \times 10^{-23} \text{ GeV}^2$, $\mathring{a} = -2.5 \times 10^{-19} \text{ GeV}^{-1}$, and $\mathring{c} = 1.0 \times 10^{-16} \text{ GeV}^{-4}$, but a range of other choices also yields reasonable agreement with data. The value for *m* is consistent with limits from direct mass measurements and cosmological bounds [1]. Intriguingly, the texture (1) is uniformly populated at low energies, while higher energies reveal Lorentz-violating electron-flavor corrections that might emerge from a unified theory at the Planck scale [30].

Inspection reveals that h_{eff}^{ν} has a vanishing eigenvalue. As a result, many calculations reported here can be performed analytically with comparative ease. The eigenvalues $\lambda_1 \equiv \lambda_-$, $\lambda_2 \equiv \lambda_+$, $\lambda_3 \equiv 0$ of h_{eff}^{ν} are readily found by diagonalization via a unitary mixing matrix U(E),

$$\lambda_{\pm} = \frac{1}{2} \left[3A + B + C \pm \sqrt{(A - B - C)^2 + 8(A + B)^2} \right].$$
 (2)

The eigenvalues and mixing angles have nontrivial energy dependence, a feature absent in the 3ν SM. The oscillation probability $P_{\nu_a \rightarrow \nu_b}(E)$ between flavor states a, b has an amplitude formed from products of U(E) and a phase determined by the dimensionless product of the baseline L and the eigenvalue differences $\Delta_{a'b'}(E) = \lambda_{a'} - \lambda_{b'}$ between eigenstates a', b' [10]. The oscillation lengths $L_{a'b'}(E) \equiv 2\pi/\Delta_{a'b'}(E)$ of the model (1) have more complicated energy dependence than those of the 3ν SM, which grow linearly with energy. Since h_{eff}^{ν} and $h_{\text{eff}}^{\overline{\nu}}$ differ by the sign of a, so do the antineutrino mixing matrix $\overline{U}(E)$ and oscillation lengths $\overline{L_{a'b'}}(E)$.

At low energies, the matrix (1) is dominated by the mass parameter. As a result, the phase of the oscillation probability becomes proportional to $m^2 L/E$, matching the behavior in the 3vSM. The texture becomes democratic and exhibits S_3 invariance, so the neutrino flavors are tribimaximally mixed. This guarantees consistency of the model both with the Kam-LAND observation of long-baseline reactor-antineutrino disappearance [31] and also with the disappearance of neutrinos in the low-energy region of the solar-neutrino spectrum [32]. For solar neutrinos, adding to h_{eff}^v the usual effects from forward scattering in the Sun yields results consistent with solar data and

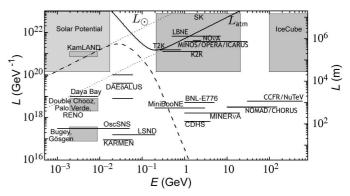


Figure 2: Energy dependence of oscillation lengths in the puma model.

the 3vSM prediction [33]. Differences arise at energies above 30 MeV, which lie beyond the threshold of the solar-neutrino spectrum. In effect, the model eliminates the 3vSM solar mixing angle θ_{12} as a degree of freedom, with the observed mixing reproduced as a direct consequence of the democratic structure of the texture (1) at low energies.

At high energies, the mass term A in h_{eff}^{ν} becomes negligible. The size and energy dependences of the terms B and C trigger a Lorentz-violating seesaw mechanism [10] that makes the eigenvalue λ_{-} proportional to a^{2}/cE . The oscillation phase becomes proportional to L/E, while the combination a^{2}/c behaves like an effective mass. The contributions from B and C break the low-energy S_{3} symmetry to the S_{2} subgroup in the μ - τ sector. As a result, one eigenstate is a uniform mixture of the μ and τ flavors, which produces maximal mixing for atmospheric neutrinos in agreement with observed results [34]. The form of the texture (1) therefore also eliminates the 3ν SM atmospheric mixing angle θ_{23} as a degree of freedom.

Figure 1 compares oscillation probabilities obtained from h_{eff}^{ν} (solid lines) and from the 3ν SM (dashed lines) with Kam-LAND, solar-neutrino, and Super-Kamiokande (SK) data. The simple texture (1) provides a remarkable match. This accomplishment requires only two of the three degrees of freedom in the model, as described above. Achieving comparable results in the 3ν SM involves four of its six degrees of freedom instead.

Plotting a given oscillation length as a function of the energy *E* together with the relevant experimental coverage in *E*-*L* space offers a powerful visual guide to oscillation signals [10]. Provided the relevant oscillation amplitude is appreciable, neutrino oscillations are significant in the region above the curve but are mostly negligible below it. Figure 2 displays the *E*-*L* coverage of several experiments and shows the antineutrino oscillation lengths $\overline{L}_{a'b'}(E)$ from $h_{\text{eff}}^{\overline{V}}(\overline{L}_{31}, \text{ solid curve}; \overline{L}_{21}, \text{ dashed curve})$ and from the 3vSM (L_{\odot} and L_{atm} , dotted straight lines). The figure reveals that the simple texture (1) yields low-energy reactor oscillations controlled by \overline{L}_{21} , which has the 3vSM oscillation length $L_{\odot} \propto E/\Delta m_{\odot}^2$ as an asymptote. Also, high-energy atmospheric oscillation length $L_{\text{atm}} \propto E/\Delta m_{\text{atm}}^2$. The corresponding plot for neutrinos is similar overall, with differ-

ences arising from the sign change of a appearing primarily in the region 10-100 MeV.

Figure 2 also reveals that the texture (1) is compatible with the null data for antineutrino disappearance from short-baseline reactor experiments. The baseline *L* for these experiments lies well below the \overline{L}_{21} curve, so no oscillations occur even though the relevant components of the mixing matrix U(E) are large. In contrast, the 3ν SM accounts for these experimental results as a consequence of a small mixing angle θ_{13} . The texture (1) is also consistent with null oscillation results reported by shortbaseline accelerator experiments at high energies ≥ 1 GeV. For many of these, the mixing angles in U(E) essentially vanish above 500 MeV. Large mixing angles in U(E) appear for a subset of experiments studying $\nu_{\mu} \rightarrow \nu_{\tau}$. However, no mixing is predicted because this oscillation channel is controlled by L_{31} , which lies far above this region in *E*-*L* space.

Since the texture (1) is Lorentz violating, anisotropies must appear in any boosted frame. Boosts of relevance to Earthbased experiments include the solar velocity $\beta \simeq 10^{-3}$ relative to the cosmic microwave background, the Earth's revolution velocity $\beta \simeq 10^{-4}$ about the Sun, and the tangential velocity $\beta \simeq 10^{-5}$ of a laboratory rotating with the Earth. These boosts generate tiny anisotropic contributions to h_{eff}^{ν} and $h_{\text{eff}}^{\overline{\nu}}$ that among other effects imply sidereal variations of oscillations in the laboratory frame [35]. In particular, boosting *B* introduces anisotropies in all the *e* components, while boosting *C* introduces ones in the *ee* component. Of these, only the $e\mu$ components are experimentally constrained to date [24–26]. An analysis reveals that the predicted signals from h_{eff}^{ν} remain a factor of 10-100 below the attained experimental sensitivity, even for the maximal boost $\beta \simeq 10^{-3}$.

Taken together, the above results indicate the matrix h_{eff}^{ν} is compatible with confirmed experimental data at all energies. This match is achieved using only three real parameters, of which two degrees of freedom are fixed by the existing data from accelerator experiments and from solar- and atmosphericneutrino measurements. However, the predictions of the texture (1) and of the 3vSM differ significantly in the range 10 MeV $\leq E \leq 1$ GeV, as can be seen in Fig. 2. One pleasant surprise is that at high energies the small Lorentz-seesaw eigenvalue proportional to 1/E must be accompanied by a large eigenvalue growing rapidly with E. This naturally enforces a steep drop with energy of the length L_{21} relevant for $\nu_{\mu} \rightarrow \nu_{e}$ oscillations. Our value for the third degree of freedom permits L_{21} to pass through the region of sensitivity of the MiniBooNE experiment. Since the oscillation amplitude is large and decreases rapidly with energy in the same region, a signal is generated at energies 200-500 MeV. Moreover, CPT violation involving a makes the oscillation signal greater for neutrinos than antineutrinos. Evidence for both these features is reported in the MiniBooNE data [3, 4]. We emphasize that these features emerge from the texture (1) without additional particles, forces, or degrees of freedom. Figure 3 shows results from h_{eff}^{ν} , $h_{\text{eff}}^{\overline{\nu}}$, the 3*v*SM, and the tandem model [36], which predicted a small low-energy excess prior to its discovery. For both neutrinos and antineutrinos, $h_{\rm eff}^{\rm v}$ and $h_{\text{eff}}^{\overline{\nu}}$ provide a better match using a simple χ^2 statistic per de-

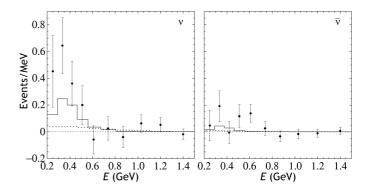


Figure 3: Comparison of the puma model (solid lines; $\chi_v^2 = 1.0$, $\chi_v^2 = 0.9$), the tandem model [36] (dotted lines; $\chi_v^2 = 1.9$, $\chi_v^2 = 1.0$), and the 3*v*SM (dashed lines; $\chi_v^2 = 2.2$, $\chi_v^2 = 1.1$), with MiniBooNE neutrino [3] and antineutrino [4] data.

gree of freedom. They also improve over the 'best fits' obtained by varying non- 3ν SM values of Δm^2 and $\sin^2 2\theta$ independently for neutrinos ($\chi^2_{\nu} = 2.6$) [3] and antineutrinos ($\chi^2_{\overline{\nu}} = 1.1$) [4].

Several forthcoming experiments using reactor antineutrinos and long-baseline accelerator neutrinos are being designed to obtain precise measurements of the 3ν SM mixing angle θ_{13} for CPT-invariant CP violation. Among the experiments involving reactor-antineutrino disappearance [37], most are insensitive to oscillations arising from $h_{\text{eff}}^{\overline{v}}$ because they are located well beneath the \overline{L}_{21} curve in Fig. 2. Analysis reveals that the largest signal from $h_{\text{eff}}^{\overline{v}}$ appears in the Daya Bay experiment in the region of 2-3 MeV, where the 3ν SM predicts no oscillations. Other experiments plan to investigate $v_{\mu} \rightarrow v_e$ and $\overline{v}_{\mu} \rightarrow \overline{v}_e$ transitions using long baselines of several hundred kilometers [38], for which the oscillation amplitude associated with $h_{\rm eff}^{\nu}$ decreases rapidly above 500 MeV. The largest oscillation signal from h_{eff}^{ν} in this group is about 2% near 300 MeV in the T2K experiment, where the 3vSM signal is below 0.5%. Substantial CPT violation also appears in the range 200-300 MeV, with the v_{μ} survival probability reaching a zero minimum while the $\overline{\nu}_{\mu}$ survival remains above 0.8. Another proposal is the DAE δ ALUS experiment [39], which has a common detector for three $\overline{\nu}_{\mu}$ sources with different baselines. For the currently proposed baselines, the model (1) predicts signals an order of magnitude or more lower than the 3ν SM. However, at a baseline of about 100 km, $h_{\text{eff}}^{\overline{v}}$ produces a large oscillation signal that grows with energy, where the 3vSM signal decreases with energy instead.

The effectiveness of the texture (1) in reproducing established data and satisfying constraints suggests it offers an interesting basis from which to attempt the construction of a model that also describes the antineutrino-oscillation anomalies reported by the LSND [2] and MINOS [5] experiments. One simple texture-preserving extension of the three-parameter model involves an additional contribution to the $e-\mu$ and $e-\tau$ sectors of the form $\mathring{c}'E$, where \mathring{c}' is a coefficient for CPT-even Lorentz violation chosen here for definiteness as $\mathring{c}' = 2.0 \times 10^{-20}$. The presence of this fourth degree of freedom leaves unaffected the

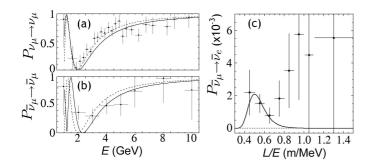


Figure 4: Comparison of texture enhancements of the puma model (solid lines; $\chi_{\nu}^2 = 1.4$, $\chi_{\overline{\nu}}^2 = 0.9$, $\chi_{\text{LSND}}^2 = 1.6$) and the 3 ν SM (dashed lines; $\chi_{\nu}^2 = 1.0$, $\chi_{\overline{\nu}}^2 = 1.6$, $\chi_{\text{LSND}}^2 = 2.6$) with (a) MINOS neutrino data [34], (b) MINOS antineutrino data [5], and (c) LSND antineutrino data [3].

main features of the three-parameter model but combines with the coefficient a to trigger differing oscillation probabilities for neutrinos and antineutrinos at high energies. The difference appears as a relative shift between the minima of the survival probabilities for neutrinos and antineutrinos. This is consistent with the MINOS anomaly, as can be seen in Fig. 4. Similar shifts are also predicted in future long-baseline accelerator experiments [38], with a notable peak in the T2K antineutrino data where the 3ν SM predicts a minimum. We emphasize that these CPT-violating effects are achieved without neutrinoantineutrino mass differences and are consistent with effective field theory [8]. Indeed, the only mass parameter in the model appears in the original texture h_{eff}^{ν} , and it is negligible at MI-NOS energies.

The LSND signal [2] is absent from the three-parameter model $h_{\text{eff}}^{\overline{\nu}}$ because the baseline lies far below the \overline{L}_{21} curve in Fig. 2. However, another option for enhancing the model is an energy-localized modification that preserves compatibility of the texture with established data. We consider here a simple three-parameter gaussian enhancement $\delta h_{\text{eff}}^{\overline{v}}$ = $\alpha \exp \left[-\beta (E-\epsilon)^2\right]$ for the $\overline{e}-\overline{\mu}$ and $\overline{e}-\overline{\tau}$ sectors of $h_{\text{eff}}^{\overline{\nu}}$. The CPTconjugate enhancement is obtained by changing the signs of α and ϵ , which maps its effects outside the physical range and so leaves neutrino oscillations unaffected. Introducing an enhancement $\delta h_{\text{eff}}^{\overline{v}}$ can produce a localized valley in the \overline{L}_{21} curve with minimum approaching the region of LSND sensitivity. For example, Fig. 4 shows the signal from a $\delta h_{\text{eff}}^{\overline{\nu}}$ centered at $\epsilon = 60 \text{ MeV}$ with amplitude $\alpha = 3.0 \times 10^{-19} \text{ GeV}$ and width $\beta = 3.0 \times 10^3 \text{ GeV}^{-2}$. No effects arise in other existing experiments because the valley is localized in E, while sidereal variations lie below current limits. However, this enhancement predicts a nonzero probability for the planned OscSNS experiment [40], growing to about 0.5% at 50 MeV. It also predicts large effects from all three sources in the proposed DAE δ ALUS experiment [39], with a striking signal from the near source that is about 100 times larger than the 3vSM expectation.

The above extension and enhancement lie in disjoint energy regions, so we can incorporate both simultaneously. The result is a seven-parameter doubly enhanced texture that appears glob-

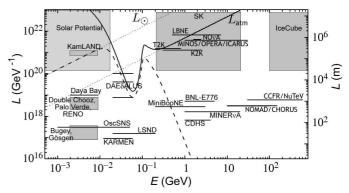


Figure 5: Energy dependence of oscillation lengths in the doubly enhanced puma model.

ally compatible with all compelling data and the various existing anomalies. The changes to the eigenvalues (2) of h_{eff}^{ν} arising from the double enhancement are found by the substitutions $B \to B + \delta h, C \to C - \delta h$ with $\delta h = \mathring{c}' E - \alpha \exp\left[-\beta (E + \epsilon)^2\right]$. The effect on the oscillation lengths is shown in Fig. 5. Since the anomalies remain to be confirmed experimentally and since the doubly enhanced texture requires four more parameters than the frugal three of h_{eff}^{ν} , we interpret this construction primarily as an existence proof revealing the surprising effectiveness of simple Lorentz-violating textures. However, any putative enhancement of the 3vSM will also require extra degrees of freedom, and the seven-parameter texture does appear at present to offer the only global description incorporating all anomalies. Further tests of these ideas can be expected in the near future from additional experimental data elucidating the various anomalies.

This work was supported in part by the Department of Energy under grant DE-FG02-91ER40661 and by the Indiana University Center for Spacetime Symmetries.

References

- [1] K. Nakamura et al., J. Phys. G 37, 075021 (2010).
- [2] A. Aguilar et al., Phys. Rev. D 64, 112007 (2001).
- [3] A.A. Aguilar-Arevalo et al., Phys. Rev. Lett. 102, 101802 (2009).
- [4] A.A. Aguilar-Arevalo et al., Phys. Rev. Lett. 105, 181801 (2010).
- [5] P. Vahle, Nucl. Phys. B Proc. Suppl., in press.
- [6] V.A. Kostelecký and R. Potting, Phys. Rev. D 51, 3923 (1995).
- [7] D. Colladay and V.A. Kostelecký, Phys. Rev. D 55, 6760 (1997); Phys. Rev. D 58, 116002 (1998); V.A. Kostelecký, Phys. Rev. D 69, 105009 (2004).
- [8] O.W. Greenberg, Phys. Rev. Lett. 89, 231602 (2002).
- [9] V.A. Kostelecký and N. Russell, Rev. Mod. Phys. 83, 11 (2011).
- [10] V.A. Kostelecký and M. Mewes, Phys. Rev. D 69, 016005 (2004); Phys. Rev. D 70, 031902 (R) (2004).
- [11] V. Barger, D. Marfatia, and K. Whisnant, Phys. Lett. B 653, 267 (2007).
- [12] N. Cipriano Ribeiro et al., Phys. Rev. D 77, 073007 (2008).
- [13] A.E. Bernardini and O. Bertolami, Phys. Rev. D 77, 085032 (2008).
- [14] B. Altschul, J. Phys. Conf. Ser. **173** 012003 (2009).
- [15] S. Hollenberg, O. Micu, and H. Päs, Phys. Rev. D 80, 053010 (2009).
- [16] S. Ando, M. Kamionkowski, and I. Mocioiu, Phys. Rev. D 80, 123522 (2009).
- [17] M. Bustamante, A.M. Gago, and C. Peña-Garay, J. Phys. Conf. Ser. 171, 012048 (2009).

- [18] P. Arias and J. Gamboa, Int. J. Mod. Phys. A 25, 277 (2010).
- [19] S. Yang and B.-Q. Ma, Int. J. Mod. Phys. A 24, 5861 (2009).
- [20] D.M. Mattingly et al., JCAP 1002, 007 (2010).
- [21] A. Bhattacharya *et al.*, JCAP **1009**, 009 (2010).
- [22] C.M. Ho, arXiv:1012.1053.
- [23] J.S. Díaz et al., Phys. Rev. D 80, 076007 (2009); V.A. Kostelecký and M. Mewes, Phys. Rev. D 70, 076002 (2004).
- [24] L.B. Auerbach et al., Phys. Rev. D 72, 076004 (2005).
- [25] T. Katori, arXiv:1008.0906.
- [26] P. Adamson *et al.*, Phys. Rev. Lett. **101**, 151601 (2008).
- [27] P. Adamson *et al.*, Phys. Rev. Lett. **105**, 151601 (2010).
- [28] R. Abbasi *et al.*, Phys. Rev. D **82**, 112003 (2010).
- [29] V.A. Kostelecký and M. Mewes, Phys. Rev. D 80, 015020 (2009); in preparation.
- [30] V.A. Kostelecký and S. Samuel, Phys. Rev. D 39, 683 (1989); V.A. Kostelecký and R. Potting, Nucl. Phys. B 359, 545 (1991).
- [31] S. Abe *et al.*, Phys. Rev. Lett. **100**, 221803 (2008).
- [32] P.F. Harrison, D.H. Perkins, and W.G. Scott, Phys. Lett. B 530, 167 (2002).
- [33] G. Bellini et al., Phys. Rev. D 82, 033006 (2010).
- [34] M.H. Ahn *et al.*, Phys. Rev. Lett. **90**, 041801 (2003); Y. Ashie *et al.*,
 Phys. Rev. Lett. **93**, 101801 (2004); D.G. Michael *et al.*, Phys. Rev. Lett. **97**, 191801 (2006).
- [35] V.A. Kostelecký, Phys. Rev. Lett. 80, 1818 (1998).
- [36] T. Katori et al., Phys. Rev. D 74, 105009 (2006).
- [37] J.K. Ahn *et al.*, arXiv:1003.1391; X. Guo *et al.*, hep-ex/0701029; F. Ardellier *et al.*, hep-ex/0606025.
- [38] Y. Itow *et al.*, hep-ex/0106019; V. Barger *et al.*, arXiv:0705.4396; D.S. Ayres *et al.*, hep-ex/0503053.
- [39] J. Alonso et al., arXiv:1006.0260.
- [40] G.T. Garvey et al., Phys. Rev. D 72, 092001 (2005).