HFOLD - a program package for calculating two-body MSSM Higgs decays at full one-loop level

W. Frisch^{a,*}, H. Eberl^a, H. Hluchá^a

^aInstitute of High Energy Physics, Austrian Academy of Sciences, A-1050 Vienna, Austria

Abstract

HFOLD (Higgs Full One Loop Decays) is a Fortran program package for calculating all MSSM Higgs two-body decay widths and the corresponding branching ratios at full one-loop level. The package is done in the SUSY Parameter Analysis convention and supports the SUSY Les Houches Accord input and output format.

1. Introduction

The Minimal Supersymmetric Standard Model (MSSM) is the most extensively studied extension of the Standard Model (SM) of elementary particles. Supersymmetry (SUSY) provides a solution to the so called hierarchy problem and furthermore, in the context of this work, it is a renormalizable theory. If the MSSM is realized in nature, supersymmetric particles will be produced at the LHC. However, even if SUSY is discovered, it will still be a long way to determine the parameters of the underlying model, which would shed light on the mechanism of SUSY breaking. A future high–energy e^+e^- linear collider will be the best environment for the precise measurements of masses, cross sections, branching ratios, etc.. Experimental accuracies are expected at the per-cent down to the per-mille level [1, 2, 3]. These must be matched from the theoretical side. Therefore higher order calculations are mandatory.

For the decays of the MSSM Higgs bosons, the one-loop corrections due to gluon and gluino exchange (SQCD) are known analytically, see e.g. [4, 5, 7, 8, 9]. Full one-loop calculations were done e.g. in [6, 10, 11, 12, 14, 15, 16, 17, 18, 19]. For calculating the full (including electroweak corrections) one-loop decay widths automatic tools for generating all Feynman graphs, and subsequently the squared matrix elements, are strongly needed.

There are a few program packages available for the automatic computation of amplitudes at full one-loop level in the MSSM: FeynArts/FormCalc [29], SloopS [20, 21] and GRACE/SUSY-loop [22]. SloopS and GRACE/SUSY-loop

^{*}Corresponding author

also perform renormalization at one–loop level. However, so far there is no publicly available code for the two–body Higgs decays at full one–loop level in the MSSM. Therefore, we have developed the Fortran code HFOLD [23]. It follows the renormalization prescription of the SUSY Parameter Analysis project (SPA) [25] and supports the SUSY Les Houches Accord (SLHA) input and output format [24]. The package HFOLD (Higgs Full One-Loop Decays) computes all two-body decay widths and the corresponding branching ratios of the three neutral and charged Higgs bosons at full one-loop level.

This paper is organized in the following way: First we shortly recapitulate the Higgs sector in the MSSM. Then we will discuss the renormalization used in the program. We will compare the total and partial decay widths of the Higgs bosons at the SPS1a' point with existing programs. The last section will be the program manual.

2. MSSM Higgs sector at tree-level

2.1. Masses and mixing angles

In the MSSM two chiral Higgs superfields with opposite hypercharge are necessary to keep the theory anomaly free. Two Higgs doublets are also necessary in order to give separately masses to down-type fermions and up-type quarks.

The scalar components of the two complex isospin Higgs doublets

$$H_1 = \left(\begin{array}{c} H_1^0 \\ H_1^- \end{array} \right) \,, \quad H_2 = \left(\begin{array}{c} H_2^+ \\ H_2^0 \end{array} \right) \,,$$

represent eight scalar degrees of freedom (d.o.f.) and have hypercharges $Y(H_{1,2})=\mp 1$. After spontaneous electroweak symmetry breaking, their neutral components receive vacuum expectation values, $\langle H_1^0 \rangle = v_1$ and $\langle H_2^0 \rangle = v_2$. The absolute value $v^2 = v_1^2 + v_2^2$ can be determined from the measurements of e.g. m_W and the SU(2) coupling g, but $\tan \beta = \frac{v_2}{v_1}$ remains a free parameter. There remain five physical Higgs bosons, two neutral CP even ones, h^0 and H^0 and one neutral CP odd field A^0 and two charged Higgs bosons H^\pm . The physical states h^0 and H^0 are mixtures described by the mixing angle α . The remaining three d.o.f. are 'eaten' by the longitudinal components of the now massive vector bosons Z^0 and W^\pm .

At tree-level only two free parameters describe the Higgs sector. In the MSSM usually the parameters m_{A^0} and $\tan \beta$ are chosen. The other three Higgs boson masses and the mixing angle α can be expressed at tree-level by m_Z and m_W , e.g. $m_{H^+}^2 = m_W^2 + m_{A^0}^2$. Contrary to the SM, the Higgs self-interactions are completely fixed by EW parameters. At tree-level the mass of the lightest Higgs boson h^0 cannot be larger than m_Z . This value is already ruled out by LEP2. Fortunately, radiative corrections push the theoretical limit up to $m_{h^0} \lesssim 135$ GeV with the leading contributions from top and stop loops proportional to m_t^4/m_W^2 .

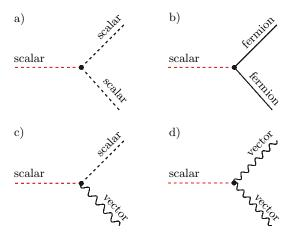


Figure 1: Four possibilities of two-body decays of a scalar particle

2.2. Decay patterns and some properties

As fermion number is conserved we only have four possibilities of Feynman graphs (at any loop level) for a two-body decay of a scalar: the decay into two scalars, into two fermions, into a scalar and a vector particle, and into two vector particles, see Fig. 1. In the case of Higgs bosons the following decays are calculated:

Fig. 1a:
$$\phi \to \tilde{f}_i \, \tilde{f}_j^*$$
, $H^+ \to \tilde{f}_i \, \tilde{f}_j^{'*}$, $H^0 \to h^0 \, h^0$, $A^0 \, A^0$, Fig. 1b: $\phi \to f \, \bar{f}$, $\phi \to \tilde{\chi}_k^0 \, \tilde{\chi}_l^0 \, (k, l = 1, \dots, 4)$, $\phi \to \tilde{\chi}_r^+ \, \tilde{\chi}_s^- \, (i, j, r, s = 1, 2)$, $H^+ \to f \, \bar{f}'$, $H^+ \to f \, \tilde{g}'$, Fig. 1c: $A^0 \to h^0 \, Z^0 \, H^0 \, Z^0$, $H^+ \to h^0 \, W^+ \, H^0 \, W^+$, Fig. 1d: $H^0 \to Z^0 \, Z^0 \, W^+ \, W^-$, $\phi \to \gamma \gamma, gg, \gamma Z^0$ (loop induced),

 $\phi=h^0,\,H^0,\,A^0$ and $f=\nu_l,\,e,\,\mu,\,\tau,\,u,\,d,\,c,\,s,\,t,\,b,\,f'$ denotes the isospin partner to f, e.g. $f=t,\,f'=b,\,\tilde{f}$ and \tilde{f}' denote the SUSY partners of f and $f',\,\tilde{\chi}^0$ and $\tilde{\chi}^\pm$ are the neutralinos and charginos, respectively. The Higgs bosons couple to fermions via their Yukawa couplings. Therefore, the branching ratio (BR) into top quark(s) is large, if the decay is kinematically allowed. The BRs of $h^0\to\bar{b}\,b$ and to $\tau^+\tau^-$ are dominant, especially for large $\tan\beta$. The

decays into the third generation sfermions may become dominant when they are kinematically possible. The decays into quarks and squarks can have large one-loop SQCD corrections. The decays into charginos and/or neutralinos can have significant one-loop contributions from the third generation (s)fermions depending on the gaugino/higgsino mixing.

Decoupling limit: In case of $m_{A^0} \gg m_{Z^0}$ the masses of H^0 , A^0 , and H^+ become degenerate,

$$m_{h^0} \ll m_{H^0} \sim m_{A^0} \sim m_{H^+}$$
.

This limit is already reached to a good approximation for $m_{A^0} \sim 300$ GeV. Furthermore, the (h^0, H^0) mixing angle $\alpha \to \beta - \pi/2$. Thus, the properties of the lightest Higgs boson h^0 are almost indistinguishable from those of the SM Higgs boson. As a consequence, the couplings to the heavier Higgs bosons vanish at tree-level, e.g. the $H^+W^-h^0$ coupling is $\propto \cos(\beta - \alpha) \to 0$.

3. Calculation at full one-loop level

The definition of the MSSM parameters is not unique beyond the leading order and depends on the renormalization scheme. Therefore, a well-defined theoretical framework was proposed within the so-called SPA (SUSY Parameter Analysis) project [25]. The "SPA convention" provides a clear base for calculating masses, mixing angles, decay widths and production processes. It also provides a clear definition of the fundamental parameters using the $\overline{\rm DR}$ (dimensional reduction) renormalization scheme. These fundamental parameters can be extracted from future collider data. The formulae for the wave function and mass counter terms (CTs) for sfermions, fermions and vector bosons in the on-shell scheme derived from their renormalization conditions can be found e.g. in [26, 27, 28].

The code of HFOLD is derived in the SPA convention in the general linear R_{ξ} gauge for the W^{\pm} and Z^0 -boson. All amplitudes are generated by using the tool FeynArts (FA) and the Fortran code is produced with the help of FormCalc (FC). For that purpose we imported all necessary formulae for the CTs into a FA model file.

The renormalized one-loop amplitude is the sum of the tree-level amplitude and the one-loop contributions, see Fig 2.

The tree-level couplings are given at the scale Q, implying that there are no coupling CTs. The $\overline{\rm DR}$ scheme is defined by setting the UV divergence parameter $\Delta=0$. We however work with $\Delta\neq 0$ and take for the coupling CTs only the parts $\propto \Delta$. In case the renormalized amplitudes is finite it is a proof for RGE invariance of the ordinary $\overline{\rm DR}$ scheme.

The vertex corrections and all selfenergy contributions except the diagonal wave function corrections can be directly calculated with FA/FC.

Since there are many decay channels it was worthwhile to develop an automatic code generator at Mathematica level. First of all, it was necessary to work out all counter terms (in Mathematica form) for the whole MSSM. The idea is, not to have all MSSM couplings (which are more than 300 ones) at one-loop

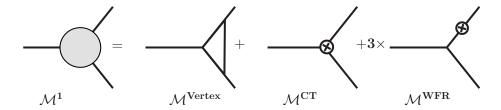


Figure 2: One-loop renormalization procedure of a 1 to 2 process schematically

level hard coded in the MSSM model file of FA, but to calculate locally the amplitudes with the wave function and the coupling CTs (see Fig. 2).

For each external particle we get a contribution to the wave function CTs amplitude by multiplying the bare fields with its wave function constant. The amplitude for the coupling CTs is obtained in the following way: First we calculate the tree-level amplitude, then we shift all tree-level couplings by their corresponding counter terms δg_i , $g_i \to g_i + \delta g_i$ and then take into account only terms linear in δg_i .

The total two-body Higgs decay width can be written in one-loop approximation as

$$\Gamma = N_C \times kin \times \left(|\mathcal{M}_0|^2 + 2 \operatorname{Re}(\mathcal{M}_0^{\dagger} \mathcal{M}_1) \right) ,$$

$$kin = \frac{\kappa(m_0^2, m_1^2, m_2^2)}{16\pi m_0^3} ,$$

with the totally symmetric Källen function $\kappa(x, y, z) = \sqrt{(x - y - z)^2 - 4yz}$ and the colour factor $N_C = 3$ for decays into quarks and squarks and $N_C = 1$ for decays into other particles, respectively.

 \mathcal{M}_1 denotes the UV finite one-loop amplitude. The prefactor kin is a function of the on-shell masses of the incoming Higgs boson and outgoing particles only. Massless particles in loops can cause so-called infrared (IR) divergences in Γ . For this purpose, a regulator mass λ for the photon and gluon is introduced. Adding then real photon or gluon radiation cancels these divergences.

4. Input parameters

HFOLD is designed to be applied to SUSY models like mSUGRA, GMSB or AMSB, where the low energy model parameters are given at some scale Q. The low energy spectrum is derived from a few parameters defined at a high scale using renormalization group equations. At the program start HFOLD reads the spectrum, where the Yukawa couplings, the gauge couplings g_1, g_2, g_3 , the soft breaking terms, the VEVs, m_{A^0} , $\tan \beta$, μ and the on-shell Higgs masses are taken as input parameters. The input parameters are understood as running

parameters in the $\overline{\rm DR}$ scheme at the scale Q. In loops we are free to use $\overline{\rm DR}$ masses because the difference is of higher order in perturbation theory. Since our renomalization is done in the $\overline{\rm DR}$ scheme the coupling counter terms contain only UV-divergent parts. Therefore we do not fix δm_W with G_{Fermi} as input parameter. In the Higgs sector we use m_{A^0} and the running $\tan \beta$ as inputs. We can then simply derive the $\overline{\rm DR}$ running Higgs mixing angle α at the scale Q. We do not take α_{eff} as input parameter because we consider our calculation a self consistent one–loop expansion.

5. Resummation of $\tan \beta$

The down-type fermions couple to the up-type Higgs doublet with radiative corrections,

$$h_b H_d^0 \bar{b}b + h_b \Delta_b \cot \beta H_u^0 \bar{b}b \,, \tag{1}$$

The selfenergy Δ_b is proportional to $\tan \beta$ and can be enhanced for large values of $\tan \beta$. This term can be resummed (in the effective potential approach) by replacing the bottom Yukawa coupling [30]

$$h_b \to \frac{h_b}{1 + \Delta_b}.\tag{2}$$

The resummation can also be performed in the diagrammatic approach [31]. Different renormalization schemes correspond to different choices of counter terms. Therefore the analytic form of the $\tan \beta$ enhanced corrections depend on the chosen renormalization scheme. In the on-shell scheme one takes the measured bottom mass as input parameter. The choice of δm_b fixes δy_b ,

$$y_b = \frac{m_b}{v_d} \to \delta y_b = \frac{\delta m_b}{v_d} \,, \tag{3}$$

The quark mass counterterm δm_b is a source of $\tan \beta$ -enhanced corrections. The selfenergy $\Sigma^{RL}(m_b)$ contains terms proportional to $y_b \sin \beta$ and is therefore $\tan \beta$ enhanced.

$$\Sigma^{RL} = m_b \Delta_b \,, \tag{4}$$

$$\Delta_b = \Delta_b^{\tilde{g}} + \Delta_b^{\tilde{\chi}^{\pm}} + \Delta_b^{\tilde{\chi}^0} \,. \tag{5}$$

In leading order this means: $\delta m_b = -\Sigma_b^{RL} = -m_b \epsilon_b \tan \beta$. We write the bare Yukawa couplings as $y_b^{(0)} = y_b + \delta y_b$, where y_b is the renormalized coupling and δy_b is the counterterm. The choice of δm_b fixes δy_b through

$$\delta y_b = \frac{\delta m_b}{v_d} = -y_b \epsilon_b \tan \beta. \tag{6}$$

The supersymmetric loop effects encoded in ϵ_b enter physical observables only through δy_b . Choosing e.g. a minimal subtraction scheme like the $\overline{\rm DR}$ scheme for δm_b removes the tan β -enhanced terms and there is nothing to resum anymore. Since we do not use the measured bottom mass as input, the resummation of tan β is absent in our approach. However, the resummation eq. (2) is implemented in the code and can be turned on.

5.1. Gauge used

The gauge fixing Lagrangian in the general linear R_{ξ} gauge is

$$\mathcal{L}^{GF} = -\frac{1}{\xi_W} F^+ F^- \frac{1}{\xi_A} |F^A|^2, \quad A = Z, \gamma, g,$$

with $F^+ = \partial_{\mu}W^{\mu +} + i\xi_W m_W G^+$, $F^Z = \partial_{\mu}Z^{\mu} + \xi_Z m_Z G^0$, $F^{\gamma} = \gamma_{\mu}A^{\mu}$, and $F^g = \gamma_{\mu}G^{a\mu}$.

The Higgs-ghost propagators are $i/(q^2-\xi_V m_V^2)$ and the vector-boson propagator reads

$$D_V^{\mu\nu} = \frac{-i \left(g^{\mu\nu} - (1-\xi_V) \frac{q^\mu q^\nu}{q^2 - \xi m_V^2}\right)}{q^2 - m_V^2} \,.$$

The ξ -dependent part is a product of two propagators leading to a (n+1)-point loop integral. Performing an decomposition into partial fractions, it can be split into a form with single propagators only,

$$D_V^{\mu\nu} = \frac{-i\,g^{\mu\nu}}{q^2\!-\!m_V^2} + \frac{i}{m_V^2} \! \left(\! \frac{q^\mu q^\nu}{q^2\!-\!m_V^2} - \frac{q^\mu q^\nu}{q^2\!-\!\xi m_V^2} \! \right) \,. \label{eq:DV}$$

We have implemented this second form into FA in order to check the gauge independence for W and Z. For the massless particles γ and gluon we get derivatives of loop integrals. In these cases it is possible to proof gauge invariance analytically.

5.2. Photon/Gluon radiation

The IR divergences can be removed using soft bremsstrahlung or by adding the corresponding 1 to 3 process with a massless particle (hard bremsstrahlung). Soft radiation is proportional to the tree-level width but dependent on the energy cut ΔE of the radiated–off particle. It is is automatically included in FC, see the formulae in [26] . For an 1 to 3 process with a massless particle the three-body phase space can still be integrated out analytically. We have implemented this radiation by using self-derived generic formulae for all four graphs in Fig. 1 where every charged line can radiate off a photon (or a gluon for colored particles). The IR convergent total width is

$$\Gamma^{\text{total}} = \Gamma(\phi_0 \to p_1 p_2) + \Gamma(\phi_0 \to p_1 p_2 \gamma/g)$$
.

For the simplest case, the decay into two scalars, $\Gamma(\phi \to \phi_1 \phi_2 \gamma/g)$ is proportional to

The 'bremsstrahlung integrals' I are given in [26]. The integrals I_{ij} depend on $\log \lambda$, λ is the auxiliary mass for γ/g . For the cases scalar \to fermion + fermion with one fermion mass zero (e.g. $H^+ \to \tau^+ \nu_{\tau}$), we have derived special formulae for the bremsstrahlung integrals. The other formulae are lengthy and can be found in [33].

6. Program manual

- $6.1.\ Requirements$
 - Fortran 77 (g77, ifort77)
 - C compiler (e.g. gcc)
 - LoopTools [32]
- 6.2. About version 1.0
 - The CKM matrix is set diagonal
 - Real SUSY input parameters
- 6.3. Installation
 - 1. Download the file **hfold.tar** at

http://www.hephy.at/tools

2. expand the file, go to the folder hfold/SLHALib-2.0 and type

```
./configure
```

make

3. to create the Fortran code for hfold, go back to the folder hfold and type

```
./configure
```

make

4. To run HFOLD type

hfold

- 6.4. The input file hfold.in
 - 1. name of the spectrum (SLHA format)
 - 2. Higgs boson = 1,2,3,4,5 $1 = h^0$, $2 = H^0$, $3 = A^0$, $4 = H^+$, 5 = All
 - 3. contribution = 0,1,2
 - 0 = tree-level calculation
 - 1 = full one-loop calculation
 - 2 = SQCD (only diagrams with a gluon/gluino are taken into account)

- 4. bremsstrahlung = 0.1.2
 - 0 = off, 1 = hard bremsstrahlung, 2 = soft bremsstrahlung
- 5. resummation of bottom yukawa coupling = 0.1 0 = off, 1 = on
- 6. esoftmax

cut on the soft photon(gluon) energy, if soft strahlung is used

7. name of output-file

7. Comparison HFOLD with HDECAY 3.53 and FEYNHIGGS 2.7.4

SPS1a' point:

In the following we show some results for the mSUGRA point proposed in the SPA project [25], $(M_{1/2}, M_0, A_0) = (250, 70, -300)$ GeV, $\mathrm{sign}(\mu) = +1$, and $\tan \beta = 10$. Our comparison with other programs is based on the same input file with the MSSM spectrum given in SUSY Les Houches accord form[24] created by SPheno3.0beta. A list of available decay programs is given at http://home.fnal.gov/~skands/slha/. In the following tables the Higgs bosons partial and total decay widths are compared to HDECAY 3.53 and Feyn-Higgs2.7.0. In FeynHiggs 2.7.4 the decays in fermions are at full one-loop level. HDECAY 3.53 [36] has implemented higher order QCD and some EW corrections. Most of these corrections are mapped into running masses.

h^0	$\mathbf{HF}\text{-}\mathbf{tree}$	HF- $SQCD$	$\mathbf{HF} ext{-full}$	FH 2.7.4	HD 3.53
Γ^{total}	1.9	3.0	2.8	3.2	3.7

Table 1: Comparison of the total decay widths of the CP-even Higgs boson h^0 (in MeV)

H^0	$\mathbf{HF}\text{-}\mathbf{tree}$	HF-SQCD	HF-full	FH 2.7.4	$\mathrm{HD}\ 3.53$
Γ^{total}	0.8389	1.0171	1.0274	0.9890	1.0495

Table 2: Comparison of the total decay widths of the CP-even Higgs boson H^0

A^0	$\mathbf{HF}\text{-}\mathbf{tree}$	HF-SQCD	HF-full	FH 2.7.4	HD 3.53
Γ^{total}	1.2471	1.4405	1.5256	1.4183	1.4139

Table 3: Comparison of the total decay widths of the CP-odd Higgs boson A^0

H^+	$\mathbf{HF}\text{-}\mathbf{tree}$	HF- $SQCD$	$\mathbf{HF} ext{-full}$	FH~2.7.4	HD 3.53
Γ^{total}	0.7534	0.9057	0.8414	0.7875	0.9671

Table 4: Comparison of the total decay widths of the charged Higgs boson ${\cal H}^+$

h^0	$\mathbf{BR}\text{-}\mathbf{tree}$	$\mathbf{HF}\text{-}\mathbf{tree}$	$\operatorname{HF-SQCD}$	$\mathbf{HF} ext{-}\mathbf{full}$	FH 2.7.4	$\mathrm{HD}\ 3.53$
$bar{b}$	0.8044	0.0015	0.0026	0.0024	0.0025	0.0029
$ auar{ au}$	0.1544	0.0003	0.0003	0.0003	0.0003	0.0003
$car{c}$	0.0403	0.0001	0.0001	0.0001	0.0001	0.0001

Table 5: Comparison of the partial decay widths of the CP-even Higgs boson h^0

H^0	$\mathbf{BR}\text{-}\mathbf{tree}$	HF-tree	HF-SQCD	HF-full	FH 2.7.4	$\mathrm{HD}\ 3.53$
$bar{b}$	0.5546	0.4652	0.6262	0.6216	0.6283	0.6466
$ auar{ au}$	0.1058	0.0887	0.0887	0.0914	0.0983	0.0909
$tar{t}$	0.0549	0.0460	0.0631	0.0564	0.0607	0.0937
$ ilde{\chi}_{1}^{0} ilde{\chi}_{2}^{0}$	0.0539	0.0452	0.0452	0.0465	0.0429	0.0442
$ ilde{\chi}_1^+ ilde{\chi}_1^-$	0.0515	0.0432	0.0432	0.0527	0.0528	0.0568
$\tilde{\tau}_1\tilde{\tau}_1$	0.0212	0.0177	0.0177	0.0184	0.0183	0.0095
$\tilde{\tau}_1\tilde{\tau}_2$	0.0206	0.0173	0.0173	0.0191	0.0183	0.0262
$ ilde{\chi}_{2}^{0} ilde{\chi}_{2}^{0}$	0.0205	0.0172	0.0172	0.0206	0.0210	0.0225
$ ilde{\chi}_{1}^{ar{0}} ilde{\chi}_{1}^{ar{0}}$	0.0172	0.0144	0.0144	0.0140	0.0122	0.0127

Table 6: Comparison of the partial decay widths of the CP-even Higgs boson ${\cal H}^0$

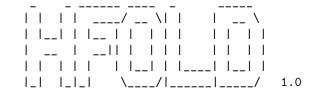
A^0	BR-tree	HF-tree	HF-SQCD	HF-full	FH 2.7.4	$\mathrm{HD}\ 3.53$
$bar{b}$	0.3741	0.4665	0.6282	0.6250	0.6269	0.6439
$ ilde{\chi}_1^+ ilde{\chi}_1^-$	0.1800	0.2245	0.2245	0.2862	0.2395	0.2389
$tar{t}$	0.0862	0.1074	0.1389	0.1289	0.1881	0.1815
$ ilde{\chi}_{1}^{0} ilde{\chi}_{2}^{0}$	0.0755	0.0942	0.0942	0.0972	0.0890	0.0871
$ ilde{\chi}_2^{ar{0}} ilde{\chi}_2^{ar{0}}$	0.0729	0.0909	0.0909	0.1166	0.0975	0.0955
$ar{ au}ar{ au}$	0.0713	0.0889	0.0889	0.0919	0.0980	0.0911
$\tilde{\tau}_1\tilde{\tau}_2$	0.0225	0.0280	0.0280	0.0297	0.0292	0.0272
$ ilde{\chi}_1^0 ilde{\chi}_1^0$	0.0170	0.0212	0.0212	0.0205	0.0181	0.0183

Table 7: Partial decay widths of A^0

H^+	BR-tree	HF-tree	HF-SQCD	HF-full	FH 2.7.4	$\mathrm{HD}\ 3.53$
$tar{b}$	0.6171	0.4649	0.6170	0.5685	0.5060	0.6850
$ ilde{\chi}_1^+ ilde{\chi}_1^0$	0.1712	0.1290	0.1290	0.1253	0.1194	0.1228
$ au u_ au$	0.1203	0.0906	0.0906	0.0804	0.0922	0.0927
$ ilde{ u_{ au}} ilde{ au}_1$	0.0809	0.0610	0.0610	0.0611	0.0630	0.0581

Table 8: Comparison of the decay widths of the charged Higgs boson ${\cal H}^+$

The screen output when running HFOLD is as following:



Higgs Full One Loop Decays by W. Frisch, H. Eberl, H. Hlucha

error 0 abort 173248520 nslhadata 5504

FF 2 0 a package to evaluate england integrals

FF 2.0, a package to evaluate one-loop integrals written by G. J. van Oldenborgh, NIKHEF-H, Amsterdam

for the algorithms used see preprint NIKHEF-H 89/17, 'New Algorithms for One-loop Integrals', by G.J. van Oldenborgh and J.A.M. Vermaseren, published in Zeitschrift fuer Physik C46(1990)425.

ffxdb0: IR divergent B0', using cutoff 1.
ffxc0i: infra-red divergent threepoint function,

working with a cutoff 1.

Flags:

Susyqcd calculation

resummation of bottom yukawa coupling off

Using onshell Higgs masses from : SPS1aprime.spc

hard bremsstrahlung on

the output SLHA will be written to : output.slha

Decay Table :

Total width: 0.905677243

H+ -> mu+ nu_mu : 0.320441E-003 / BR : 0.00 H+ -> tau+ nu_tau : 0.906196E-001 / BR : 0.10

```
H+ -> c sb
                            0.349004E-003 / BR :
                                                      0.00
H+ -> t bb
                                                      0.68
                            0.617035E+000 / BR :
H+ -> ~chi_10 ~chi_1+ :
                            0.128997E+000 / BR :
                                                      0.14
H+ -> ~chi_30 ~chi_1+ :
                                                      0.00
                            0.699102E-003 / BR :
H+ \rightarrow h W+
                            0.277014E-002 / BR :
                                                      0.00
H+ -> ~nu_eL ~el_2+
                            0.126903E-002 / BR :
                                                      0.00
H+ -> ~nu_muL ~mu_1+
                            0.237453E-003 / BR :
                                                      0.00
H+ -> ~nu_muL ~mu_2+
                            0.124702E-002 / BR :
                                                      0.00
H+ -> ~nu_tauL ~tau_1+ :
                            0.609862E-001 / BR :
                                                      0.07
H+ -> ~nu_tauL ~tau_2+ :
                            0.114467E-002 / BR :
                                                      0.00
```

8. Acknowledgments

The authors acknowledge support from EU under the MRTN-CT-2006-035505 network programme and from the "Fonds zur Förderung der wissenschaftlichen Forschung" of Austria, project No. P18959-N16. We thank Walter Majerotto for helpful comments.

References

- [1] ATLAS Technical Design Report, CERN/LHCC/99-15, ATLAS TDR 15 (1999); CMS Technical Proposal, CERN/LHCC/94-38 (1994).
- [2] J.A. Aguilar-Saavedra et al., TESLA Technical Design Report, DESY 01-011 and arXiv:hep-ph/0106315; T. Abe et al. [American LC WG], in Proceedings of the APS/DPF/DPB Summer Study on the Future of Particle Physics (Snowmass 2001), SLAC-R-570 and arXiv:hep-ex/0106055-58; T. Abe et al. [Asian LC WG], KEK-Report-2001-011 and arXiv: hep-ph/0109166.
- [3] LHC/LC Study Group, G. Weiglein *et al.*, *LHC+LC Report*, Phys. Rept. 426 (2006) 47.
- [4] A. Arhrib, A. Djouadi, W. Hollik, C. Jünger, Phys. Rev. D57 (1998) 5860.
- [5] A. Djouadi, M. Spira, P. M. Zerwas, Z. Phys. C70 (1996) 427.
- [6] S. Heinemeyer, W. Hollik, G. Weiglein, Eur. Phys. J. C16 (2000) 139.
- [7] A. Bartl, H. Eberl, K. Hidaka, T, Kon, W. Majerotto, Y. Yamada, Phys. Lett. B402 (1997) 303.
- [8] A. Bartl, H. Eberl, K. Hidaka, T, Kon, W. Majerotto, Y. Yamada, Phys. Lett. B378 (1996) 167.
- [9] J. A. Coarasa, R. A. Jiménez, J. Solà, Phys. Lett. B389 (1996) 312.

- [10] C. Weber, K. Kovarik, H. Eberl, W. Majerotto, Nucl. Phys. B776 (2007) 138.
- [11] H. Eberl, W. Majerotto, Y. Yamada, Phys. Lett. B597 (2004) 275.
- [12] C. Weber, H. Eberl, W. Majerotto, Phys. Rev. D68 (2003) 093011.
- [13] C. Weber, H. Eberl, W. Majerotto, Phys. Lett. B572 (2003) 56.
- [14] H. Eberl, M. Kincel, W. Majerotto, Y. Yamada, Nucl. Phys. B625 (2002) 372.
- [15] H. Eberl, K. Hidaka, S. Kraml, W. Majerotto, Y. Yamada, Phys. Rev. D62 (2000) 055006.
- [16] A. Bartl, H. Eberl, K. Hidaka, S. Kraml, W. Majerotto, W. Porod, Y. Yamada, Phys. Rev. D59 (1999) 115007.
- [17] A. Dabelstein, Nucl. Phys. B456 (1995) 25.
- [18] S. Heinemeyer, Int. J. Mod. Phys. A21 (2006) 2659.
- [19] S. Heinemeyer, Nucl. Phys. B474 (1996) 32.
- [20] N. Baro, F. Boudjema, A. Semenov, Phys. Rev. D78 (2008) 115003.
- [21] N. Baro, F. Boudjema, Phys. Rev. D80 (2009) 076010.
- [22] J. Fujimoto, T. Ishikawa, M. Jimbo, T. Kaneko, T. Kon, Y. Kurihara, M. Kuroda and Y. Shimizu, Nucl. Phys. Proc. Suppl. (2006) 157 157.
- [23] The tool HFOLD can be downloaded from http:/www.hephy.at/tools.
- [24] P. Skands et al., JHEP 0407 (2004) 36.
- [25] J. A. Aguilar-Saavedra et al., EPJ C46 (2006) 43;
 J. Kalinowski, Acta Phys. Polon. B37 (2006) 1215.
- [26] A. Denner, Fortschr. Phys. 41 (1993) 307.
- [27] W. Öller, H. Eberl, W. Majerotto,Phys. Lett. B590 (2004) 273; Phys. Rev. D71 (2005) 115002.
- [28] K. Kovařík, C. Weber, H. Eberl, W. Majerotto, Phys. Rev. D72 (2005) 053010.
- [29] T. Hahn, Comp. Phys. Comm. 140 (2001) 418; T. Hahn, C. Schappacher, Comp. Phys. Comm. 143 (2002) 54.
- [30] M. Carena, D. Garcia, U. Nierste, C. E. M. Wagner, Nucl. Phys. B577 (2000) 88.

- [31] Lars Hofer, Ulrich Nierste, Dominik Scherer, JHEP (2009) 0910.
- [32] T. Hahn, M. Perez-Victoria, Comp. Phys. Comm. 118 (1999) 153.
- [33] PhD Thesis Wolfgang Frisch: MSSM Higgs decays at full one—loop level, HEPHY Vienna/VUT.
- [34] W. Porod, Comp. Phys. Comm. (2003) 153.
- [35] T. Hahn, S. Heinemeyer, FeynHiggs2.7.3 from http://www.feynhiggs.de.
- [36] A. Djouadi, J. Kalinowski, M. Spira, Comp. Phys. Comm. (1) 153.
- [37] A. Djouadi, M. M. Mühlleitner, M. Spira, Acta Pol. B38 (2007) 635.