PROCEEDINGS OF SCIENCE

Pos

Comparison between LQCD and PNJL model at finite chemical potentials

Yuji Sakai^{*1}, Takahiro Sasaki¹, Hiroaki Kouno², Masanobu Yahiro¹

¹Department of Physics, Kyushu University, Fukuoka 812-8581, Japan ²Department of Physics, Saga University, Saga 840-8502, Japan *E-mail: sakai@phys.kyushu-u.ac.jp

Lattice QCD (LQCD) has the sign problem at real quark chemical potential. There are some regions with no sign problem; one is the imaginary quark chemical potential region and the others are the real and imaginary isospin chemical potential regions. We show that the Polyakov-loop extended Nambu–Jona-Lasinio (PNJL) model can reproduce LQCD data in the regions. We also determine the model parameters from the data and predict the QCD phase diagram in the real quark chemical potential region.

The XXVIII International Symposium on Lattice Field Theory, Lattice2010 June 14-19, 2010 Villasimius, Italy

^{*}Speaker.

1. Introduction

The QCD phase diagram is essential for understanding not only natural phenomena such as compact stars and the early universe but also laboratory experiments such as relativistic heavy-ion collisions. Quantitative calculations of the phase diagram from the first-principle lattice QCD (LQCD) have the sign problem at real quark chemical potential (μ_q). Though several approaches have been proposed to circumvent the difficulty, these are still far from perfection.

As an approach complementary to the first-principle LQCD, we can consider effective models such as the Nambu–Jona-Lasinio (NJL) model and the Polyakov-loop extended Nambu–Jona-Lasinio (PNJL) model. The NJL model describes the chiral symmetry breaking, but not the confinement mechanism. The PNJL model is constructed so as to treat both the mechanisms. In the NJL-type models, the input parameters are determined at $\mu_q = 0$. It is then highly nontrivial whether the models predict the dynamics of QCD at finite μ_q properly. This should be tested from QCD. Fortunately, this is possible in some regions without sign problem, such as imaginary μ_q , real and imaginary isospin chemical potential (μ_I).

In this paper, we consider two-flavor QCD and show the reliability of the PNJL model by comparing the model result with LQCD data in their regions.

2. Imaginary Quark Chemical Potential

Roberge and Weiss [1] found that the thermodynamic potential, $\Omega_{QCD}(\theta_q)$, of QCD at imaginary chemical potential $\mu_q = i\theta_q T$ has a periodicity $\Omega_{QCD}(\theta_q) = \Omega_{QCD}(\theta_q + 2\pi k/3)$, showing that $\Omega_{QCD}(\theta_q + 2\pi k/3)$ is transformed into $\Omega_{QCD}(\theta_q)$ by the \mathbb{Z}_3 transformation with integer k. This means that QCD is invariant under a combination of the \mathbb{Z}_3 transformation and a parameter transformation $\theta_q \rightarrow \theta_q + 2\pi k/3$. We call this combination the extended \mathbb{Z}_3 transformation. Thus, $\Omega_{QCD}(\theta_q)$ has the extended \mathbb{Z}_3 symmetry, and hence quantities invariant under the extended \mathbb{Z}_3 transformation have the RW periodicity [2].

We reveal that the PNJL model has the RW periodicity [2]. The two-flavor PNJL Lagrangian [3] in Euclidean spacetime is

$$\mathscr{L} = \bar{q}(i\gamma_{\nu}D_{\nu} - \gamma_{4}\mu_{q} + m_{0})q - G_{s}[(\bar{q}q)^{2} + (\bar{q}i\gamma_{5}\vec{\tau}q)^{2}] + U_{\Phi}(\Phi[A], \Phi^{*}[A], T),$$
(2.1)

where *q* denotes the two-flavor quark field, m_0 does the current quark mass, and $D_v = \partial_v - iA_v \delta_{v0}$ with the gauge field A_v . In the chiral limit ($m_0 = 0$), the Lagrangian density has the exact $SU(2)_R \times SU(2)_L \times U(1)_v \times SU(3)_c$ symmetry. The Polyakov potential U_{Φ} [4] is a function of the Polyakov loop $\Phi = \frac{1}{3} \text{tr}_c L$ with $L = e^{iA_4/T}$ and its Hermitian conjugate Φ^* . The PNJL thermodynamic potential Ω in the mean field approximation (MFA) is

$$\Omega = -4 \int \frac{d^3 \mathbf{p}}{(2\pi)^3} \Big[3\varepsilon(\mathbf{p}) + T \sum_{\lambda = \pm 1} \ln \det_c (1 + L^\lambda e^{-\varepsilon(\mathbf{p})/T + i\lambda\theta_q}) \Big] + G_s \sigma^2 + U_\Phi, \qquad (2.2)$$

where $\varepsilon = \sqrt{\mathbf{p}^2 + M^2}$, $M = m_0 - 2G_s \sigma$, and $\sigma = \langle \bar{q}q \rangle$. The thermodynamic potential Ω is invariant under the extended \mathbb{Z}_3 transformation,

$$L \to e^{-i2\pi k/3}L, \quad \theta_{\rm q} \to \theta_{\rm q} + 2\pi k/3.$$
 (2.3)

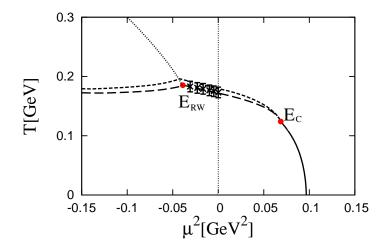


Figure 1: Phase diagram in the real and imaginary μ_q regions by the PNJL model with the parameter set [2] that reproduces the LQCD data at imaginary μ_q . The points E_{RW} and E_C are the endpoints of the RW transition and the first-order chiral transition respectively. The solid line denotes the first-order chiral transition, the dashed (dotted) line does the crossover deconfinement (chiral) transition, and the dot-dashed line does the RW transition. Lattice data (×) are taken from [5].

Therefore, Ω has the RW periodicity.

At the present stage, the PNJL model is only a realistic effective model that possesses both the extended \mathbb{Z}_3 symmetry and the chiral symmetry [2]. This property guarantees that the phase diagram evaluated by the PNJL model has the RW periodicity in the imaginary μ_q region, and therefore makes it possible to compare the PNJL result with LQCD data quantitatively in the imaginary μ_q region. Actually, the PNJL model succeeds in reproducing the LQCD data [5] by introducing the vector-type four-quark interaction and the scalar-type eight-quark interaction [2]. The QCD phase diagram in the real μ_q region is predicted by the PNJL model with the parameter set [2] that reproduces the LQCD data at imaginary μ_q , as shown in Fig. 1.

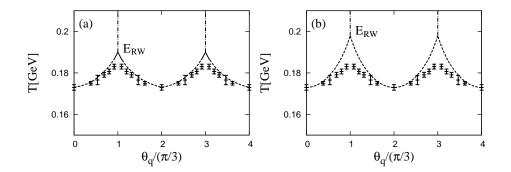


Figure 2: Phase diagrams of the deconfinement and the RW phase transition in the $\theta_q - T$ plane with RRW-type U_{Φ} [4] (panel (a)) and F-type U_{Φ} [3] (panel (b)). The solid (dashed) line denotes the first-order (crossover) deconfinement transition, and the dot-dashed line does the RW transition. Point E_{RW} is the endpoint of the RW transition. Lattice data (+) are taken from [5].

The phase diagrams of the deconfinement and the RW phase transition in the $\theta_q - T$ plane by

using the PNJL models with RRW-type U_{Φ} [4] and F-type U_{Φ} [3] are shown in Fig. 2 (a) and (b), respectively. Thus, the PNJL model with RRW-type U_{Φ} reproduces LQCD data [5] at finite θ_q , but the model with F-type U_{Φ} doesn't. In this sense, the PNJL model with RRW-type U_{Φ} calculation is more reliable.

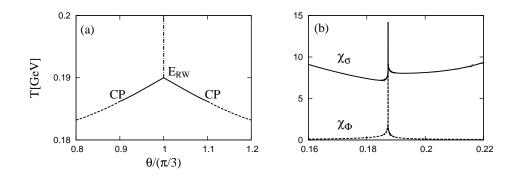


Figure 3: (a) The phase structure near E_{RW} with RRW-type U_{Φ} is magnified. The solid (dashed) line denotes the first-order (crossover) deconfinement transition, and the dot-dashed line does the RW transition. Points E_{RW} and CP are an endpoint of the RW transition and critical endpoints, respectively. (b) *T* dependence of the chiral and Polyakov-loop susceptibilities, χ_{σ} and χ_{Φ} , at the point CP.

The phase diagram for RRW-type U_{Φ} near E_{RW} is magnified in Fig. 3 (a). The RW endpoint is first order for RRW-type U_{Φ} , but it's second order for F-type U_{Φ} [9]. Thus, the order of the deconfinement phase transition near the RW endpoint strongly depends on U_{Φ} taken. The result of the PNJL calculation with RRW-type U_{Φ} is consistent with the LQCD data [6] where the order of the RW phase transition at E_{RW} is first order for small quark mass. Point E_{RW} is the triple point where the three first-order lines meet. Thus, there are two critical endpoints (CP) for each triple point ; CP is a point where the crossover and the first order lines meet. Figure 3 (b) shows the chiral and the Polyakov loop susceptibilities, χ_{σ} and χ_{Φ} , as a function of T near CP. The susceptibilities are divergent at CP. Hence, the chiral and deconfinement transitions are second order at CP.

3. Imaginary Isospin Chemical Potential

LQCD has no sign problem at both real and imaginary μ_I . Recently, LQCD data were measured there and also in the case where both μ_I and μ_q are imaginary [7].

In the chiral limit, QCD has the chiral $SU_L(2) \times SU_R(2)$ symmetry when $\mu_I = 0$. However, at $\mu_I \neq 0$ this symmetry is reduced to $U_{I_3}(1) \times U_{AI_3}(1)$, where $U_{I_3}(1)$ is the isospin subgroup and $U_{AI_3}(1)$ is the axial isospin subgroup. In the case $m_u = m_d \neq 0$, only the $U_{I_3}(1)$ symmetry survives. When QCD vacuum keeps the $U_v(1)$ and $U_{I_3}(1)$ symmetries, the baryon charge $B = V \langle \hat{B} \rangle$ is either zero or integer and the isospin charge $I_3 = V \langle \hat{I}_3 \rangle$ is also either zero or half-integer, where $\hat{B} =$ $\bar{q}\gamma_4 q, \hat{I}_3 = \bar{q}\gamma_4 I_3 q$ and V is the volume. In the partition function Z, the baryon- and the isospincharge operator appear through the form $\exp[V(2i\theta_I \hat{I}_3 + i\theta_q \hat{B})]$ where $\mu_{q,I} = iT\theta_{q,I}$. Therefore, Z has the periodicity $Z(\theta_q, \theta_I) = Z(\theta_q, \theta_I + 2\pi)$. In the isospin symmetric limit $m_u = m_d$, Z is invariant under the interchange $u \leftrightarrow d$, i.e. $\theta_I \rightarrow -\theta_I$. Hence, Z is invariant under charge conjugation, both $\theta_q \rightarrow -\theta_q$ and $\theta_I \rightarrow -\theta_I$. Furthermore we have proved that Z has the RW periodicity at $\theta_I \neq 0$ [9]. All the relations are summarized as

$$Z(\theta_{q}, \theta_{I}) = Z(\pm \theta_{q}, \mp \theta_{I}) = Z(\theta_{q}, \theta_{I} + 2\pi) = Z(\theta_{q} + 2\pi/3, \theta_{I}).$$
(3.1)

Meanwhile, if the pion condensation occurs, the $U_{I_3}(1)$ symmetry is spontaneously broken and the isospin charge is neither zero nor half-integer anymore. In this situation, QCD vacuum doesn't have the periodicities (3.1). We have proved that the pion condensation doesn't take place at imaginary μ_I [9]. This can be understood intuitively. For real μ_I , the Bose-Einstein distribution function has an infrared divergence at $\mu_I \ge m_{\pi}/2$. This induces the Bose-Einstein Condensation, that is, the pion condensation. For imaginary μ_I , such a divergence never happens and hence no pion condensation occurs. As a result of this fact, Z has all the discrete symmetries (3.1).

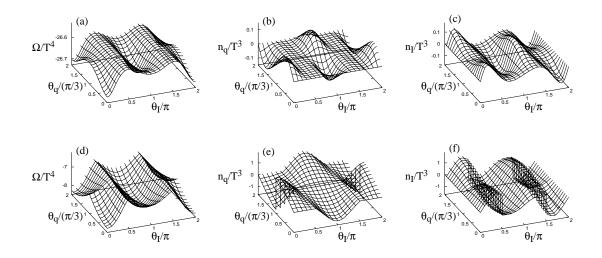


Figure 4: Ω/T^4 , n_q/T^3 and n_I/T^3 as a function of θ_q and θ_I . Panels (a), (b) and (c) correspond to T = 175 MeV, while panels (d), (e) and (f) to T = 250 MeV.

The absence of the pion condensation at imaginary μ_I is true in the PNJL model [9]. The PNJL thermodynamic potential at $\mu_I \neq 0$ in the MFA is

$$\Omega = -2\int \frac{d^3\mathbf{p}}{(2\pi)^3} \sum_{f=\pm 1} \left[3\varepsilon_f(\mathbf{p}) + T \sum_{\lambda=\pm 1} \ln \det_c (1 + L^\lambda e^{-\varepsilon_f(\mathbf{p})/T + i\lambda\theta_q}) \right] + G_s(\sigma^2 + \pi^2) + U_{\Phi}, (3.2)$$

where $\varepsilon_{\pm} = \sqrt{(\varepsilon(\mathbf{p}) \pm \mu_{\rm I})^2 + N^2}$, $N = 2G_{\rm s}\pi$. The pion condensate $\pi = \langle \bar{q}i\gamma_5\tau_1q \rangle$ is an order parameter of the spontaneous breakings of the $U_{\rm I_3}(1)$ symmetry. When there is no pion condensation, Ω is reduced to a simpler form

$$\Omega = -2\int \frac{d^{3}\mathbf{p}}{(2\pi)^{3}} \Big[6\varepsilon(\mathbf{p}) + T \sum_{\lambda, f=\pm 1} \ln \det_{c} (1 + L^{\lambda} e^{-\varepsilon(\mathbf{p})/T + i\lambda\theta_{q} + if\theta_{l}}) \Big] + G_{s}\sigma^{2} + U_{\Phi}, \quad (3.3)$$

which is invariant under the extended \mathbb{Z}_3 transformation (2.3), therefore Ω has the RW periodicity. The potential Ω has also the periodicity of $\theta_I \rightarrow \theta_I + 2\pi$. Furthermore Ω is invariant under the transformation, $\theta_I \rightarrow -\theta_I$, and also under the transformation, $\theta_q \rightarrow -\theta_q$ and $L^{\pm} \rightarrow L^{\mp}$. These properties guarantee that the PNJL model possesses all the symmetries in (3.1), and the model reproduces LQCD data [7] qualitatively at imaginary μ_{I} and μ_{q} .

Figure 4 shows Ω/T^4 , $\text{Im}[n_q]/T^3$ and $\text{Im}[n_I]/T^3$ as a function of θ_q and θ_I in the cases of T = 175 and 250 MeV. Symmetries (3.1) are seen in Fig. 4. This result is consistent with LQCD ones [7]. If the pion condensate is nonzero, symmetries (3.1) break down. Hence, the fact that LQCD has symmetries (3.1) means that the pion condensation doesn't occur also in LQCD. As shown in Fig. 2 (a) for $\theta_I = 0$, at temperature above $T_{RW} = 190$ MeV, there is the RW phase transition at $\theta_q = \pi/3 \mod 2\pi/3$, where $n_q = -d\Omega/d(iT\theta_q)$ is discontinuous. In Fig. 4, T = 175 and 250 MeV are typical temperatures below and above T_{RW} , respectively. For any temperature, the RW periodicity is seen. Below T_{RW} , these quantities are smooth at any θ_q and θ_I . In contrast, above T_{RW} , Ω and n_I have cusps at $\theta_q = \pi/3 \mod 2\pi/3$, while n_q is discontinuous there. The discontinuity means the RW phase transition. Eventually, the transition occurs at $\theta_q = \pi/3 \mod 2\pi/2$ [9].

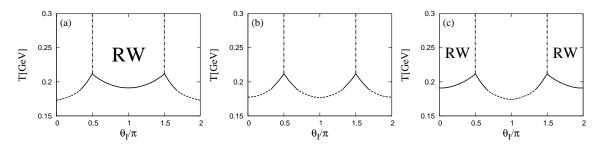


Figure 5: Phase diagram of the deconfinement phase transition in the $\theta_I - T$ plane. Panels (a), (b) and (c) correspond to $\theta_q = 0, \pi/6$ and $\pi/3$, respectively. The solid (dashed) line denotes the first-order (crossover) transition. The area labeled by 'RW' between the two dot-dashed lines represents the region where the RW phase transition occurs.

Figure 5 shows the phase diagram of the deconfinement phase transition in the $\theta_I - T$ plane. Near $\theta_I = \pi/2 \mod \pi$, the deconfinement phase transition is first order in all panel (a)-(c). Near $\theta_I = \pi \mod \pi$, the deconfinement phase transition is first order at $\theta_q = 0$, but crossover at $\theta_q = \pi/6$ and $\pi/3$. The RW phase transition occurs in the area labeled by 'RW' between the two dot-dashed lines.

Quantitative comparison of the PNJL model with LQCD data [7] is made at $T \leq T_c$ by using the hadron resonance gas (HRG) model that can reproduce the LQCD data there. We have shown [9] that the PNJL model reproduces the LQCD data for the oscillatory patterns. For the magnitudes, meanwhile, the PNJL model underestimates the LQCD result. This discrepancy is understandable as follows. Below T_c , hadronic excitations are important, but such an effect is not included in the MFA. By adding the hadronic correction to the PNJL model, the model agrees with the LQCD [9]. The HRG model works well at $T < T_c$, but not at $T > T_c$; especially the HRG model doesn't reproduce the RW phase transition. In contrast, the PNJL model with the hadronic correction works both below and above T_c .

4. Real Isospin Chemical Potential

LQCD data are available at real μ_{I} and $\mu_{q} = 0$ [8]. The scalar-type eight-quark interaction is

necessary to reproduce LQCD data at imaginary μ_q [2]. Figure 4 (a) shows the phase diagram of the PNJL model with the scalar-type eight-quark interaction in the $\mu_I - T$ plane at $\mu_q = 0$. The PNJL model with the eight-quark interaction is also consistent with the LQCD at $\mu_I \neq 0$ [10]. There is a tricritical point (TCP) where the first-order pion-superfluidity phase transition line is connected to the second-order phase transition. The critical points such as CEP and TCP are important as indicators of the chiral and pion-superfluidity phase transitions at compact stars and laboratory experiments where μ_I is nonzero generally. The TCP in the $\mu_I - T$ plane at $\mu_q = 0$ is connected to the CEP in the $\mu_q - T$ plane at $\mu_I = 0$ in the $\mu_q - \mu_I - T$ space [10], as shown in Fig. 6 (b).

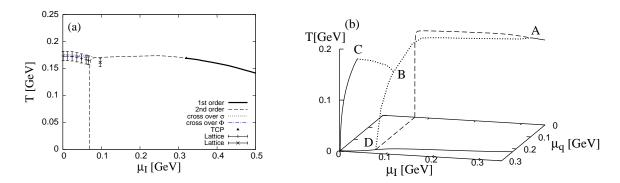


Figure 6: (a) Phase diagram in the $\theta_I - T$ plane at $\theta_q = 0$ with the eight-quark interaction. The thicksolid (dashed) line denotes a first-order (second-order) pion-superfluidity phase transition. The dot-dashed (dotted) line denotes a deconfinement (chiral) crossover transition. Lattice data are taken from [8]. (b) Phase diagram in the $\mu_I - \mu_q - T$ space with the eight-quark interaction. Line ABC denotes the chiral CEP, ABD line does the pion-superfluid TCP. The CEP and the TCP coexist on line AB. The solid (dashed) line denotes the first (second) order transition.

References

- [1] A. Roberge and N. Weiss, Nucl. Phys. **B275**, 734 (1986).
- Y. Sakai, et al., Phys. Rev. D 77, 051901 (2008); Phys. Rev. D 78, 036001 (2008); Phys. Rev. D 78, 076007 (2008); Phys. Rev. D 79, 096001 (2009).
- [3] K. Fukushima, Phys. Lett. B 591, 277 (2004); Phys. Rev. D 77, 114028 (2008).
- [4] S. Rößner, C. Ratti, and W. Weise, Phys. Rev. D 75, 034007 (2007).
- [5] P. de Forcrand and O. Philipsen, Nucl. Phys. B642, 290 (2002).
- [6] M. D'Elia and F. Sanfilippo, Phys. Rev. D 80, 111501 (2010).
- [7] M. D'Elia and F. Sanfilippo, Phys. Rev. D 80, 014502 (2009).
- [8] J. B. Kogut and D. K. Sinclair, Phys. Rev. D 70, 094501 (2004).
- [9] Y. Sakai, H. Kouno, and M. Yahiro, J. Phys. G: Nucl. Part. Phys. 36, 115010 (2009).
- [10] T. Sasaki, Y. Sakai, H. Kouno, and M. Yahiro, arXiv:hep-ph/1005.0910 (2010).