Correlated Dirac Fermions on the Honeycomb Lattice studied within Cluster Dynamical Mean Field Theory

Ansgar Liebsch

Institut für Festkörperforschung, Forschungszentrum Jülich, 52425 Jülich, Germany

The role of non-local Coulomb correlations in the honeycomb lattice is investigated within cluster dynamical mean field theory combined with finite-temperature exact diagonalization. The paramagnetic semi-metal to insulator transition is found to be in excellent agreement with finite-size determinantal Quantum Monte Carlo simulations and with cluster dynamical mean field calculations based on the continuous-time Quantum Monte Carlo approach. As expected, the critical Coulomb energy is much lower than within a local or single-site formulation. Short-range correlations are shown to give rise to a pseudogap and concomitant non-Fermi-liquid behavior within a narrow range below the Mott transition.

I. INTRODUCTION

The recent discovery of graphene¹ has greatly stimulated the study of the electronic properties of the honeycomb lattice.² In view of the vanishing density of states at the Fermi level, an issue of particular interest is the influence of electron-electron interactions. González et al.³ performed renormalization group calculations and showed that the suppression of screening of the longrange Coulomb interaction gives rise to deviations from conventional Fermi-liquid behavior. Lattice field theory simulations⁴ indicated a Coulomb driven secondorder semi-metal to insulator transition. Meng et al.⁵ performed extensive variational Quantum Monte Carlo (QMC) simulations for the Hubbard model with varying cluster sizes and identified a spin-liquid phase between the semi-metallic state characterized by massless Dirac fermions and an antiferromagnetically ordered Mott insulator. The onset of the long-range antiferromagnetic order was found to be consistent with previous QMC calculations for finite-size clusters.^{6,7} The Mott transition of the honeycomb lattice was also investigated^{8,9} within single-site dynamical mean field theory¹⁰ (DMFT). However, because of the small number of nearest neighbors, the neglect of spatial correlations in this system is questionable and gives rise to a significant overestimate of the range of the semi-metallic behavior up to large values of the onsite Coulomb interaction. To account for non-local correlations in the honeycomb lattice, Wu et al.¹¹ recently applied a cluster extension¹² of DMFT (CDMFT) by using continuous-time QMC^{13} as impurity solver. The transition between the semi-metallic and insulating phases was found to occur at a considerably smaller critical Coulomb energy than within the single-site DMFT and to be in good agreement with the variational QMC results by Meng et al.⁵

In the present work we use finite-temperature exact diagonalization¹⁴ (ED) in combination with cluster DMFT to investigate the two-dimensional Hubbard model on the honeycomb lattice for unit cells consisting of six sites. The focus is on the dynamical properties of the non-local self-energy which have not been studied before. Moreover, in view of the large size of this unit cell and the approximate nature of quantum impurity solvers, CDMFT results obtained within complementary schemes are clearly desirable. An important advantage of ED is the accessibility of large Coulomb energies and low temperatures, and the absence of sign problems. Also, in contrast to finite-size variational QMC, ED is applicable away from half-filling. On the other hand, due to the exponential growth of the Hilbert space, the number of levels representing the bath surrounding the cluster is severely limited. Here, we use 12 levels in total, i.e., six impurity levels and six bath levels. Since these bath states are coupled indirectly via the onsite Coulomb repulsion within the six atom cluster, the spacing between excitation energies is very small. Finite-size errors are thereby greatly reduced, even at low temperatures, so that self-energies and spectral functions can be evaluated reliably at rather low real frequencies.

The ED/CDMFT results discussed below reveal a continuous Mott transition in excellent correspondence with the variational QMC simulations by Meng *et al.*⁵ and with the QMC/CDMFT calculations by Wu *et al.*¹¹ The critical onsite Coulomb energy is considerably smaller than the one found in single-site DMFT calculations.^{8,9} Furthermore, short-range correlations included within CDMFT are shown to give rise to metallic and insulating contributions to the self-energy at the Dirac points in the Brillouin Zone, where the former dominate at low Coulomb interactions, and the latter increase essentially quadratically with the nearest-neighbor non-local selfenergy component. These terms lead to the excitation gap above the Mott transition. Below the transition they yield a narrow pseudogap. Thus, short-range correlations induced via onsite Coulomb repulsion give rise to deviations from Fermi-liquid behavior in some range below the critical interaction strength. Also, the effective mass enhancement does not diverge at the Mott transition, but increases to a finite value. The opening of the pseudogap below the transition, and the variation of the effective mass with Coulomb energy, are qualitatively similar to analogous results obtained within cluster DMFT calculations for the square lattice.^{15–17}

The outline of this paper is as follows: In the next section we briefly outline the application of ED/CDMFT to the Hubbard model for the honeycomb lattice. Section III provides the discussion of the results. The summary is presented in section IV. The focus in this work is on the paramagnetic semi-metal to insulator transition. Spin liquid and antiferromagnetic phases will be addressed in a subsequent publication.

II. CLUSTER ED/DMFT FOR HONEYCOMB LATTICE

In this section we discuss the combination of cluster DMFT with finite-temperature ED for the purpose of evaluating the effect of non-local Coulomb interactions on the honeycomb lattice. The Hubbard Hamiltonian is given by

$$H = -t \sum_{\langle ij \rangle \sigma} (c_{i\sigma}^+ c_{j\sigma} + \text{H.c.}) + U \sum_i n_{i\uparrow} n_{i\downarrow}, \qquad (1)$$

where the sum in the first term includes only nearest neighbors, t is the hopping matrix element, and U is the onsite Coulomb repulsion. The band dispersion for the honeycomb lattice may be written as $\epsilon(\mathbf{k}) = \pm t |1 + e^{ik_x\sqrt{3}} + e^{i(k_x\sqrt{3}+k_y3)/2}|$. In the following we define t = 1 as energy unit.

Let us divide the two-dimensional lattice into clusters consisting of six sites. Within the unit cell, the positions are specified as $\mathbf{a}_1 = (0,0)$, $\mathbf{a}_2 = (1,0)$, $\mathbf{a}_3 = (\sqrt{3}/2, 3/2)$, $\mathbf{a}_4 = (\sqrt{3}, 1)$, $\mathbf{a}_5 = (\sqrt{3}, 0)$, and $\mathbf{a}_6 = (\sqrt{3}/2, -1/2)$. The nearest neighbor spacing is taken to be a = 1. The supercell lattice vectors are then given by $A_{1/2} = (3\sqrt{3}/2, \pm 3/2)$. Within CDMFT¹² the interacting lattice Green's function in the cluster site basis is given by

$$G_{ij}(i\omega_n) = \sum_{\mathbf{k}} \left[i\omega_n + \mu - t(\mathbf{k}) - \Sigma(i\omega_n) \right]_{ij}^{-1}, \quad (2)$$

where $\omega_n = (2n + 1)\pi T$ are Matsubara frequencies and μ is the chemical potential. The **k** sum extends over the reduced Brillouin Zone, $t(\mathbf{k})$ denotes the hopping matrix for the superlattice, and $\Sigma_{ij}(i\omega_n)$ represents the cluster self-energy matrix in the site representation. The diagonal elements of the symmetric matrix G_{ij} are identical and there are three independent off-diagonal elements: $G_{12} = G_{16}, G_{13} = G_{15}$ and G_{14} . Because of these symmetry properties, it is convenient to go over to a diagonal "molecular orbital basis", in which the elements $G_m(i\omega_n)$ are given by

$$G_{1/2} = (G_{11} + 2G_{13}) \pm (G_{14} + 2G_{12})$$

$$G_{3/4} = (G_{11} - G_{13}) \pm (G_{14} - G_{12})$$

$$= G_{5/6}.$$
(3)

The self-energy matrix satisfies the same symmetry properties as G and can therefore be diagonalized in

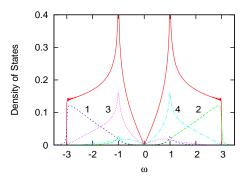


FIG. 1: (Color online) Total density of states $\rho(\omega)$ (solid curve) of honeycomb lattice and cluster components $\rho_m(\omega)$ (dashed curves) within diagonal molecular orbital basis. For clarity, these components are divided by $n_c = 6$. Orbitals 3 and 4 are doubly degenerate. $\omega = 0$ defines the Fermi energy for half-filling.

the same fashion. These elements will be denoted as $\Sigma_m(i\omega_n)$. Below we focus on the special case of halffilling. Since the density of states is then particle-hole symmetric with respect to $\omega = 0$, $G_{ii}(i\omega_n)$ is purely imaginary. The same applies to G_{13} , whereas G_{12} and G_{14} are real, corresponding to odd density of states components. Thus, the diagonal molecular orbital components of Gsatisfy $G_2 = -G_1^*$ and $G_4 = -G_3^*$. Figure 1 illustrates the uncorrelated density of states components in the diagonal basis, where $\rho_m(\omega) = -\frac{1}{\pi} \operatorname{Im} G_m(\omega)$ for $\Sigma = 0$. The even and odd onsite and intersite components may be obtained by inverting Eq. (4).

A central feature of DMFT is that, to avoid doublecounting of Coulomb interactions in the quantum impurity calculation, the self-energy must be removed from the small cluster in which correlations are treated explicitly. This removal yields the impurity Green's function

$$G_0(i\omega_n) = [G(i\omega_n)^{-1} + \Sigma(i\omega_n)]^{-1}.$$
(4)

For the purpose of perfoming the ED calculation we now project the diagonal components of $G_0(i\omega_n)$ onto those of a larger cluster consisting of six impurity levels and six bath levels, i.e., $n_s = 12$ is the total number of levels. Thus,

$$G_{0,m}(i\omega_n) \approx G_{0,m}^{cl}(i\omega_n)$$
$$= \left(i\omega_n + \mu - \epsilon_m - \sum_{k=7}^{12} \frac{|V_{mk}|^2}{i\omega_n - \epsilon_k}\right)^{-1}, (5)$$

where ϵ_m denotes impurity levels, ϵ_k bath levels, and V_{mk} hybridization matrix elements. The incorporation of the impurity level ϵ_m in the fitting procedure yields a more accurate representation of $G_{0,m}(i\omega_n)$ than by projecting only onto bath levels.

Assuming independent baths for the diagonal cluster molecular orbitals, each component $G_{0,m}(i\omega_n)$ is fitted using three parameters: one impurity level ϵ_m , a bath level ϵ_k and a hopping integral V_{mk} . To evaluate the finite-temperature interacting Green's function of the cluster it is useful to transform the impurity orbitals back to the site representation in which the Coulomb interaction is diagonal. We denote this transformation by T, where the matrix elements are given by

$$T_{im} = \begin{pmatrix} \frac{1}{\sqrt{6}} & \frac{1}{\sqrt{6}} & 0 & \frac{1}{\sqrt{3}} & \frac{1}{\sqrt{3}} & 0\\ \frac{1}{\sqrt{6}} & -\frac{1}{\sqrt{6}} & -\frac{1}{2} & \frac{1}{2\sqrt{3}} & -\frac{1}{2\sqrt{3}} & \frac{1}{2}\\ \frac{1}{\sqrt{6}} & \frac{1}{\sqrt{6}} & \frac{1}{2} & -\frac{1}{2\sqrt{3}} & -\frac{1}{2\sqrt{3}} & \frac{1}{2}\\ \frac{1}{\sqrt{6}} & -\frac{1}{\sqrt{6}} & 0 & -\frac{1}{\sqrt{3}} & -\frac{1}{2\sqrt{3}} & 0\\ \frac{1}{\sqrt{6}} & \frac{1}{\sqrt{6}} & -\frac{1}{2} & -\frac{1}{2\sqrt{3}} & -\frac{1}{2\sqrt{3}} & 0\\ \frac{1}{\sqrt{6}} & \frac{1}{\sqrt{6}} & -\frac{1}{2} & -\frac{1}{2\sqrt{3}} & -\frac{1}{2\sqrt{3}} & -\frac{1}{2}\\ \frac{1}{\sqrt{6}} & -\frac{1}{\sqrt{6}} & \frac{1}{2} & \frac{1}{2\sqrt{3}} & -\frac{1}{2\sqrt{3}} & -\frac{1}{2} \end{pmatrix} \end{pmatrix}.$$
 (6)

Thus, the diagonal 6×6 subblock of the cluster Hamiltonian, $h_b = (\epsilon_k \delta_{kk'})$, representing the bath levels remains unchanged, while the 6×6 impurity subblock becomes nondiagonal in the cluster site basis:

$$h_{c} = \begin{pmatrix} \epsilon & \tau & \tau' & \tau'' & \tau' & \tau \\ \tau & \epsilon & \tau & \tau' & \tau'' & \tau' \\ \tau' & \tau & \epsilon & \tau & \tau' & \tau'' \\ \tau'' & \tau' & \tau & \epsilon & \tau & \tau' \\ \tau' & \tau'' & \tau'' & \tau & \epsilon & \tau \\ \tau & \tau' & \tau'' & \tau' & \tau & \epsilon \end{pmatrix},$$
(7)

with

$$\epsilon = [(\epsilon_1 + \epsilon_2) + 2(\epsilon_3 + \epsilon_4)]/6$$

$$\tau = [(\epsilon_1 - \epsilon_2) - (\epsilon_3 - \epsilon_4)]/6$$

$$\tau' = [(\epsilon_1 + \epsilon_2) - (\epsilon_3 + \epsilon_4)]/6$$

$$\tau'' = [(\epsilon_1 - \epsilon_2) + 2(\epsilon_3 - \epsilon_4)]/6.$$
 (8)

We point out that the hopping element t of the original lattice Hamiltonian does not appear since it is absorbed into τ via the molecular orbital cluster levels ϵ_m which are adjusted to fit $G_{0,m}(i\omega_n)$. The procedure above therefore includes not only hopping between cluster and bath. It also introduces four new parameters within the six-site cluster: the onsite level ϵ , and up to third-neighbor hopping parameters: τ , τ' , and τ'' . At half-filling, $\epsilon_2 = -\epsilon_1$ and $\epsilon_4 = -\epsilon_3$ for symmetry reasons, so that $\epsilon = \tau' = 0$. In this mixed site-molecular orbital basis, the hybridization matrix elements V_{mk} between cluster and bath molecular orbitals introduced in Eq. (5) are transformed to new hybridization matrix elements between cluster sites i and bath orbitals k. They are given by

$$V'_{ik} = (TV)_{ik} = \sum_{m} T_{im} V_{mk}$$
 . (9)

The single-particle part of the cluster Hamiltonian now reads

$$h_0 = \begin{pmatrix} h_c & V' \\ V'^t & h_b \end{pmatrix}.$$
(10)

Adding the onsite Coulomb interactions to this Hamiltonian, the non-diagonal interacting cluster Green's function at finite T can be derived from the expression^{18,19}

$$G_{ij}^{cl}(i\omega_n) = \frac{1}{Z} \sum_{\nu\mu} e^{-\beta E_{\nu}} \left(\frac{\langle \nu | c_{i\sigma} | \mu \rangle \langle \mu | c_{j\sigma}^+ | \nu \rangle}{E_{\nu} - E_{\mu} + i\omega_n} + \frac{\langle \nu | c_{i\sigma}^+ | \mu \rangle \langle \mu | c_{j\sigma} | \nu \rangle}{E_{\mu} - E_{\nu} + i\omega_n} \right), \quad (11)$$

where E_{ν} and $|\nu\rangle$ denote the eigenvalues and eigenvectors of the Hamiltonian, $\beta = 1/T$ and $Z = \sum_{\nu} \exp(-\beta E_{\nu})$ is the partition function. Further details concerning the evaluation of the cluster Green's function can be found in Ref. 20 where the analogous procedure is discussed for the square lattice. Since G_{ij}^{cl} satisfies the same symmetry properties as G_{ij} , it is diagonal within the molecular orbital basis, with elements G_m^{cl} . The diagonal cluster self-energy components are then given by an expression analogous to Eq. (4):

$$\Sigma_m^{cl}(i\omega_n) = 1/G_{0,m}^{cl}(i\omega_n) - 1/G_m^{cl}(i\omega_n).$$
(12)

The important assumption in DMFT is now that this impurity cluster self-energy is a physically reasonable representation of the lattice self-energy. Thus,

$$\Sigma_m(i\omega_n) \approx \Sigma_m^{cl}(i\omega_n),\tag{13}$$

where, at real frequencies, $\Sigma_m(\omega)$ is continuous whereas $\Sigma_m^{cl}(\omega)$ is discrete.

In the next iteration step, these diagonal self-energy components are used as input in the lattice Green's function Eq. (2), which in the molecular orbital basis may be written as

$$G_m(i\omega_n) = \sum_{\mathbf{k}} \left[i\omega_n + \mu - Tt(\mathbf{k})T^{-1} - \Sigma(i\omega_n) \right]_{mm}^{-1},$$
(14)

where T is the transformation defined in Eq. (6). Note that $Tt(\mathbf{k})T^{-1}$ is not diagonal at general \mathbf{k} points. As a result, all molecular orbital components of $\Sigma(i\omega_n)$ contribute to all components $G_m(i\omega_n)$. We also point out that, to get adequate resolution at low frequencies, because of the vanishing density of states, a sufficiently large number of \mathbf{k} values near the Dirac points must be included in the Brillouin Zone integration.

III. RESULTS AND DISCUSSION

Figure 2(a) shows the low-energy region of the interacting density of states for several Coulomb energies, at temperature T = 0.005. These distributions are derived from an extrapolation of the local lattice Green's function $G_{11}(i\omega_n)$ to real frequencies. To illustrate the stability of this extrapolation, at each value of U several curves are plotted for 50 to 200 Matsubara points, with an additional small energy broadening of the order of $0.1\omega^2$.

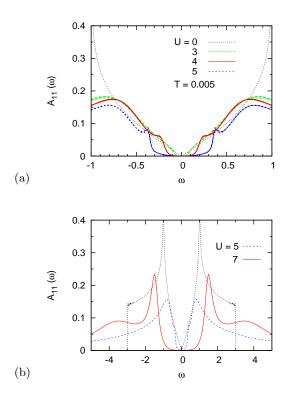


FIG. 2: (Color online) (a) Low-energy region of density of states $A_{11}(\omega) = -\frac{1}{\pi} \operatorname{Im} G_{11}(\omega)$ of honeycomb lattice for several Coulomb energies at T = 0.005. The noninteracting density of states is indicated by the black dotted curve. Between 50 and 200 Matsubara points are used to extrapolate the lattice Green's function to real frequencies. (b) Density of states over wider energy range for U = 5 and U = 7.

(For $|\omega| > 1$ the broadening is kept constant at 0.1.) At U = 3, a tiny gap or pseudogap is seen which is near the limit of what can be resolved within ED/DMFT. At U = 4, a full gap of width $\Delta \approx 0.25$ has opened. Its width increases approximately to $\Delta \approx 0.6$ when the Coulomb energy is increased to U = 5. This trend is consistent with the one found in Refs. 5,11. The variation of the gap over a wider range of U is indicated in Fig. 3(a). The spectral distributions in Fig. 2 show that the van Hove singularity at $\omega = \pm 1$ is strongly broadened and its weight is shifted to lower energies. Above the transition, the Hubbard bands are difficult to resolve as long as U is less than the band width, but they become pronounced once U > W, as shown in Fig. 2(b) for U = 7.

These results suggest that non-local correlations in the honeycomb lattice induce a paramagnetic semi-metal to insulator Mott transition in the range U = 3...4. Because of the continuous nature of the transition (see below), it is difficult to identify the precise value of the critical interaction. Nevertheless, our finding is consistent with the variational QMC simulations⁵ and the QMC/DMFT calculations¹¹ which yield $U_c \approx 3.6$. It is also in qualitative agreement with earlier finite-size cluster QMC simulations which gave $U_c \approx 4.5$ (Ref. 6) and $U_c \approx 4...5$ (Ref. 7). On the other hand, all of these val-

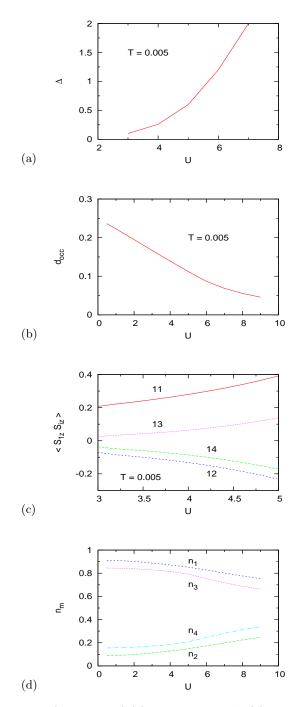


FIG. 3: (Color online) (a) Excitation gap Δ , (b) average double occupancy d_{occ} , (c) local and nonlocal spin correlations $\langle S_{1z}S_{iz}\rangle$, and (d) molecular orbital occupancies n_m as functions of Coulomb energy for T = 0.005. Orbitals 3 and 4 are doubly degenerate. There is no indication of hysteresis behavior in the critical region $U = 3 \dots 4$.

ues are significantly lower than the ones obtained within single-site DMFT which yields $U_c \approx 10...13$.^{8,9} Moreover, in agreement with Refs. 5–7,11 we do not find any hysteresis behavior for increasing versus decreasing U, as shown in Figure 3(b) for the double occupancy, indicating that the transition is continuous. In contrast, within local DMFT the transition was shown to be of first order.⁹ Fig. 3(c) shows the onsite and intersite spin correlations, $\langle S_{1z}S_{iz}\rangle$, for i = 1...4. The onsite and second neighbor components are positive, while the first and third neighbor components are negative, underlining the antiferromagnetic nature of the spin correlations.

One of the interesting effects of Coulomb interactions in multi-orbital systems is the possibility of correlationinduced charge transfer between orbitals. As shown in Figure 1, the six-site unit cell of the honeycomb lattice maybe viewed as consisting of six molecular orbitals which are split by an effective crystal field and therefore have different orbital occupancies. Figure 3(d) shows the variation of these occupancies with Coulomb energy. Evidently, there is little orbital polarization, a result that was also observed in CDMFT calculations for the square and triangular lattices.²¹ Moreover, the double occupancy, the spin correlations, and the orbital occupancies reveal no clear sign of a Mott transition in the region where the spectral distribution exhibits the opening of a gap.

To analyze the nature of the semi-metal to insulator transition, it is therefore necessary to examine the nonlocal contributions to the self-energy. Figure 4 shows the four independent components of the cluster self-energy $\Sigma(i\omega_n)$ within the site basis, for Coulomb energies in the region of interest, U = 3...5. For symmetry reasons, $\Sigma_{11}(i\omega_n)$ and $\Sigma_{13}(i\omega_n)$ are purely imaginary. They behave as $\sim i\omega_n$ at low frequencies. In contrast, $\Sigma_{12}(i\omega_n)$ and $\Sigma_{14}(i\omega_n)$ are real and approach a finite value in the limit $\omega_n = 0$.

In a seminal paper long before the synthesis of graphene, González *et al.*³ studied the influence of electron-electron interactions on the quasiparticle lifetime in a single layer of graphite. Taking into account the long-range nature of the Coulomb interaction, their renormalization group calculations indicate that the suppression of electronic screening at low frequencies yields deviations from conventional Fermi-liquid behavior, with $\text{Im} \Sigma(\omega)$ approximately linear in ω for $\omega = 0.4...3$ eV (for t = 2.4 eV).

To determine possible non-Fermi-liquid contributions to the self-energy derived within the present ED/CDMFT approach, we have carefully searched for $\omega_n \ln(\omega_n)$ behavior in the imaginary components $\Sigma_{11}(i\omega_n)$ and $\Sigma_{13}(i\omega_n)$. Within the accuracy of our results, these functions do not indicate any such deviations and seem to be well proportional to $i\omega_n$ in the entire range U = 0...5. Also, they do not indicate a finite limiting value for $\omega_n \to 0$ which would imply a finite lifetime for states near the Fermi energy. Thus, the non-Fermiliquid properties obtained in Ref. 3 seem to be associated with the long-range part of the Coulomb repulsion which is absent in the Hubbard model for purely onsite interactions.²²

We note, however, that to understand the spectral features of the quasiparticle density of states, it is not

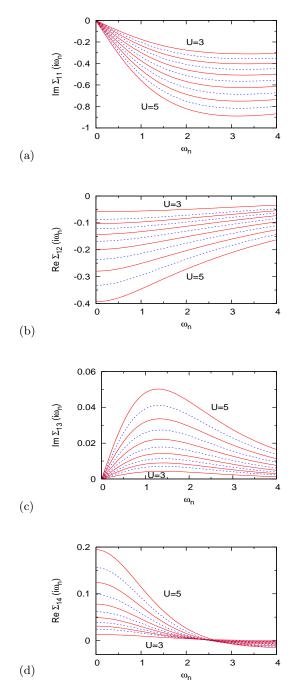


FIG. 4: (Color online) Self-energy components $\Sigma_{1i}(i\omega_n)$, i = 1...4, for honeycomb lattice in cluster site representation as functions of Matsubara frequency for Coulomb energies U = 3...5 in steps of 0.2; T = 0.005.

sufficient to study the self-energy components shown in Fig. 4. In particular, these isolated components do not provide any evidence for a Mott transition in the region $U = 3 \dots 4$, where the density of states shown in Fig. 2 indicates the opening of a gap. To illustrate the smoothness of the self-energy components in this range of Coulomb energies, we show in Fig. 5(a) the slopes of Im Σ_{11} and Im Σ_{13} , and the values of Re Σ_{12} and Re Σ_{14} in the low-

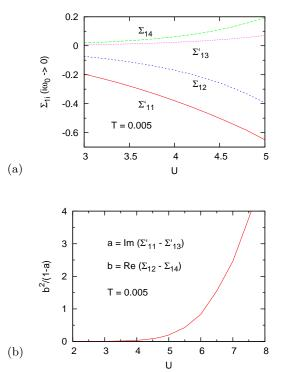


FIG. 5: (Color online) (a) Low-frequency limits of self-energy components: slopes of Im $\Sigma_{11}(i\omega_n)$, Im $\Sigma_{13}(i\omega_n)$, and values of Re $\Sigma_{12}(i\omega_n)$, Re $\Sigma_{14}(i\omega_n)$, as functions of U. (b) Amplitude $b^2/(1-a)$ of insulating contribution to $\Sigma(K, i\omega_n)$, Eq. (20), as a function of U. T = 0.005

frequency limit. Evidently, these individual components do not reveal the existence of the Mott transition seen in the density of states. This behavior differs qualitatively from the Hubbard model for the square lattice at half-filling, where at the metal insulator transition the $(\pi, 0)$ component of the self-energy changes from $\sim i\omega_n$ to $\sim 1/i\omega_n$ at small ω_n , and the real part of the (0, 0)and (π, π) components exhibits a jump.^{16,17}

The origin of this apparent discrepancy is the fact that, as pointed out above, the local interacting density of states depends in a highly nonlinear manner on all nonlocal self-energy components Σ_{ij} . This is evident from the expression for the lattice Green's function, Eq. (2), where the hopping matrix $t(\mathbf{k})$ and $\Sigma(i\omega_n)$ cannot be simultaneously diagonalized, as indicated also in Eq. (14). To account for this admixture of intersite self-energy elements, it is useful to examine the 6×6 cumulant matrix

$$M(i\omega_n) = [i\omega_n - \Sigma(i\omega_n)]^{-1}.$$
 (15)

Since M has the same symmetry properties as Σ , its nonlocal components are given by

$$M_{11} = [(M_1 + M_2) + 2(M_3 + M_4)]/6$$

$$M_{12} = [(M_1 - M_2) - (M_3 - M_4)]/6$$

$$M_{13} = [(M_1 + M_2) - (M_3 + M_4)]/6$$

$$M_{14} = [(M_1 - M_2) + 2(M_3 - M_4)]/6$$
(16)

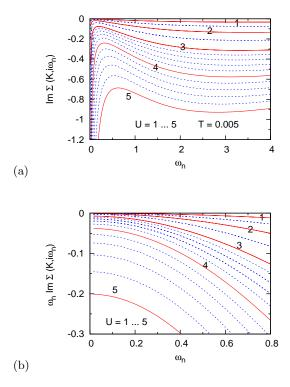


FIG. 6: (Color online) (a) Imaginary part of self-energy at K, Eq. (20), as a function of Matsubara frequency, for $U = 1 \dots 5$ at T = 0.005. (b) $\omega_n \text{Im} \Sigma(K, i\omega_n)$, demonstrating the range of the insulating part of the self-energy at Dirac points K. Solid red curves denote integer values of U, dashed blue curves denote intermediate values of.

where the diagonal molecular orbital elements are

$$M_m(i\omega_n) = [i\omega_n - \Sigma_m(i\omega_n)]^{-1}.$$
 (17)

The opening of the Mott gap takes place at the six K points of the Brillouin Zone. To analyze the behavior of the cumulant at these points, we make use of the periodization²³

$$M(\mathbf{k}, i\omega_n) = \frac{1}{6} \sum_{ij=1}^{6} e^{i\mathbf{k} \cdot (\mathbf{a}_i - \mathbf{a}_j)} M_{ij}(i\omega_n), \qquad (18)$$

where \mathbf{a}_i are the positions within the six-site cluster. At $K = 2\pi(2/3\sqrt{3}, 0)$ and $K' = 2\pi(1/3\sqrt{3}, 1/3)$, this expression simplifies to

$$M(K, i\omega_n) = M_{11}(i\omega_n) - M_{13}(i\omega_n) = [M_3(i\omega_n) + M_4(i\omega_n)]/2.$$
(19)

The self-energy at K is therefore given by

$$\Sigma(K, i\omega_n) = i\omega_n - M^{-1}(K, i\omega_n)$$

$$\approx i\omega_n a + \frac{b^2}{i\omega_n(1-a)}, \quad \omega_n \to 0, \quad (20)$$

where *a* is the initial slope of Im $[\Sigma_{11}(i\omega_n) - \Sigma_{13}(i\omega_n)]$ and *b* the low-frequency limit of Re $[\Sigma_{12}(i\omega_n) - \Sigma_{14}(i\omega_n)]$. This self-energy is shown in Figure 6 for various Coulomb energies. The above expression indicates that $\Sigma(K, i\omega_n)$ is imaginary as expected for particle-hole symmetry at the Dirac points. It consists of metallic ($\sim i\omega_n$) and insulating (~ $1/i\omega_n$) contributions. The insulating term, which is responsible for the opening of the Mott gap, increases quadratically with $b = \operatorname{Re} [\Sigma_{12} - \Sigma_{14}]$. Thus, the semi-metal to insulator transition is driven primarily by the nearest-neighbor component of the non-local selfenergy, with a minor additional contribution due to the third-neighbor self-energy, and a weak renormalization related to the initial slope of $\operatorname{Im} [\Sigma_{11}(i\omega_n) - \Sigma_{13}(i\omega_n)].$ The variation of the amplitude $b^2/(1-a)$ of the insulating term with Coulomb energy is depicted in Fig. 5(b). The comparison with Fig. 3(a) demonstrates that the excitation gap Δ roughly tracks the amplitude of this term.

According to the results shown in Figure 4, $a \approx$ $-0.2\ldots -0.6$ and $b \approx -0.05\ldots -0.6$ in the range U =3...5. Thus at U = 3 the amplitude of the insulating term is about 10^2 times smaller than at U = 5. Nevertheless, this small contribution is responsible for the pseudogap below the Mott transition, indicating the breakdown of Fermi-liquid behavior in the metallic phase. For U < 2 we find $|b| < \omega_0$, so that the pseudogap can no longer be resolved within the accuracy of ED. A similar pseudogap induced by short-range correlations at half-filling was observed below the Mott transition in the Hubbard model for the square lattice.^{15–17} Neglecting the small insulating term of $\Sigma(K, i\omega_n)$ sufficiently far below the transition, the effective mass enhancement of the quasiparticle bands near the Dirac points is given by $m^*/m = 1 - a = 1.0 \dots 1.2$ for $U = 0 \dots 3$, i.e., it does not diverge at the Mott transition, in contrast to results derived within single-site DMFT. This finding is also consistent with the behavior seen on the square lattice.¹⁶

- ¹ K. S. Novoselov, A. K. Geim, S. V. Morosov, D. Jiang, Y. Zhang, S. V. Dubonos, I. V. Gregorieva, and A. A. Firsov, Science, **306**, 666 (2004).
- ² A. H. Castro Neto, F. Guinea, N. M. R. Peres, K. S. Novoselov and A. K. Geim, Rev. Mod. Phys. 81, 109 (2009).
- ³ J. González, F. Guinea, and M. A. H. Vozmediano, Phys. Rev. Lett. 77, 3589 (1996).
- ⁴ J. E. Drut and T. A. Lähde, Phys. Rev. Lett. **102**, 026802 (2009); Phys. Rev. B **79**, 165425 (2009).
- ⁵ Z. Y. Meng, T. C. Lang, S. Wessel, F. F. Assaad, and A. Muramatsu, Nature **464**, 847 (2010).
- ⁶ S. Sorella and E. Tosatti, Europhys. Lett. **19**, 699 (1992).
- ⁷ Th. Paiva, R. T. Scalettar, W. Zheng, R. R. P. Singh, and J. Oitmaa, Phys. Rev. B **72**, 085123 (2005).
- ⁸ S. A. Jafari, Eur. Phys. J. B **68**, 537 (2009).
- ⁹ M. T. Tran and K. Kuroki, Phys. Rev. B **79**, 125125 (2009).
- ¹⁰ A. Georges, G. Kotliar, W. Krauth and M. J. Rozenberg, Rev. Mod. Phys. 68, 13 (1996).
- ¹¹ W. Wu, Y.-H. Chen, H.-Sh. Tao, N.-H. Tong, and W.-M.

IV. SUMMARY

The influence of onsite Coulomb interactions on the electronic properties of the honeycomb lattice has been investigated within cluster dynamical mean field theory combined with exact diagonalization. The interacting density of states exhibits the opening of a Mott gap in the region $U = 3 \dots 4$, which is caused by a change of the self-energy at the Dirac points of the Brillouin Zone from metallic to insulating behavior. This transition is in good agreement with finite-size extrapolations of variational QMC simulations and with continuous-time QMC calculations based on cluster DMFT. As a result of short-range fluctuations, the critical Coulomb energy is significantly smaller than in single-site DMFT calculations. Also, a narrow pseudogap is found close to the Mott transition. Finally, the effective mass shows a moderate enhancement at finite U, but it does not diverge at the transition.

The consistency between the ED and QMC calculations for the honeycomb lattice, including the variation of the Mott gap with onsite Coulomb repulsion, suggests that, as long as the overall size of the Hilbert space is sufficiently large, yielding small enough level spacing, the use of only one bath level per impurity orbital can be adequate. This situation differs from the one for fewer sites or orbitals, where more bath levels per impurity level must be included to achieve sufficiently large Hilbert spaces.

Acknowledgements I like to thank Hiroshi Ishida for valuable discussions. The ED/CDMFT calculations were carried out on the Jülich Juropa computer.

Liu arXiv:1005.2043 (unpublished).

- ¹² G. Kotliar, S. Y. Savrasov, G. Palsson, and G. Biroli, Phys. Rev. Lett. 87, 186401 (2001).
- ¹³ A. N. Rubtsov, V. V. Savkin, and A. I. Lichtenstein, Phys. Rev. B **72**, 035122 (2005).
- ¹⁴ M. Caffarel and W. Krauth, Phys. Rev. Lett. **72**, 1545 (1994).
- ¹⁵ B. Kyung, S. S. Kancharla, D. Sénéchal, A.-M. S. Tremblay, M. Civelli, and G. Kotliar, Phys. Rev. B 73, 165114 (2006).
- ¹⁶ Y. Z. Zhang and M. Imada, Phys. Rev. B **76**, 045108 (2007).
- ¹⁷ H. Park, K. Haule, and G. Kotliar, Phys. Rev. Lett. **101**, 186403 (2008).
- ¹⁸ C. A. Perroni, H. Ishida, and A. Liebsch, Phys. Rev. B 75, 045125 (2007).
- ¹⁹ M. Capone, L. de' Medici, and A. Georges, Phys. Rev. B 76, 245116 (2007).
- ²⁰ A. Liebsch and N.-H. Tong, Phys. Rev. B 80, 165126 (2010).
- ²¹ A. Liebsch, H. Ishida, and J. Merino, Phys. Rev. B 78,

165123 (2008).

 ²²² F. Guinea, M. P. López-Sancho, and M. A. H. Vozmediano, in "Carbon-based magnetism: An overview of the magnetism of metal free carbon-based compounds and materials", edited by T. Makarova and F. Palacio (Elsevier 2005)

²³ O. Parcollet, G. Biroli, and G. Kotliar, Phys. Rev. Lett.
 92, 226402 (2004).