PTOLEMY DIAGRAMS AND TORSION PAIRS IN THE CLUSTER CATEGORY OF DYNKIN TYPE A_n

THORSTEN HOLM, PETER JØRGENSEN, AND MARTIN RUBEY

ABSTRACT. We give a complete classification of torsion pairs in the cluster category of Dynkin type A_n . Along the way we give a new combinatorial description of Ptolemy diagrams, an infinite version of which was introduced by Ng in [12]. This allows us to count the number of torsion pairs in the cluster category of type A_n . We also count torsion pairs up to Auslander-Reiten translation.

1. INTRODUCTION

Let \mathscr{A} be the cluster algebra of Dynkin type A_n , let C be the cluster category of Dynkin type A_n , and let P be a (regular) (n+3)-gon. There are bijections between the following sets:

- (i) Clusters in \mathscr{A} ,
- (ii) Cluster tilting objects in C,
- (iii) Triangulations by non-crossing diagonals of P.

See Caldero, Chapoton, and Schiffler [5] and Iyama [8].

If u is a cluster tilting object in C, then we can consider the full subcategory $U = \operatorname{add}(u)$ consisting of direct sums of direct summands of u. Then $(U, \Sigma U)$ is a so-called torsion pair by Keller and Reiten [10, sec. 2.1, prop.], where Σ is the suspension functor of the triangulated category C. In this paper we will widen the perspective by investigating general torsion pairs in C.

A torsion pair in a triangulated category T is a pair (X, Y) of full subcategories closed under direct sums and direct summands such that

- (i) the morphism space $\mathsf{T}(x, y)$ vanishes for $x \in \mathsf{X}, y \in \mathsf{Y}$,
- (ii) each $t \in \mathsf{T}$ sits in a distinguished triangle $x \to t \to y \to \Sigma x$ with $x \in \mathsf{X}$, $y \in \mathsf{Y}$.

This concept was introduced by Iyama and Yoshino in [9, def. 2.2]. It is a triangulated version of the classical notion of a torsion pair in an abelian category due to Dickson, see [6]. In the triangulated situation it has precursors in the form of

²⁰¹⁰ Mathematics Subject Classification. 05A15, 05E15, 13F60, 18E30.

Key words and phrases. Clique, cluster algebra, cluster tilting object, generating function, recursively defined set, species, triangulated category.

Acknowledgement. This work has been carried out in the framework of the research priority programme SPP 1388 Darstellungstheorie of the Deutsche Forschungsgemeinschaft (DFG). We gratefully acknowledge financial support through the grant HO 1880/4-1.

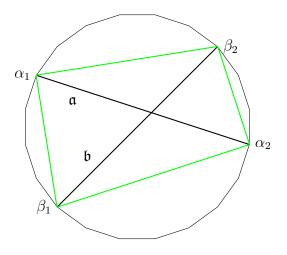


FIGURE 1. The Ptolemy condition

the t-structures of Beilinson, Bernstein, and Deligne, where, additionally, one assumes $\Sigma X \subseteq X$ (see [2]), and the co-t-structures of Bondarko and Pauksztello where, additionally, one assumes $\Sigma^{-1}X \subseteq X$ (see [4], [13]).

There has so far been little systematic investigation of torsion pairs in triangulated categories, but Ng [12] gave a complete classification of torsion pairs in the cluster category of type A_{∞} in terms of certain infinite combinatorial objects. See [7] for details on this category. In particular, Ng introduced the Ptolemy condition which, when supplanted to a finite situation, takes the following form: a Ptolemy diagram is a set of diagonals of a finite polygon (with a distinguished oriented base edge) such that, if the set contains crossing diagonals \mathfrak{a} and \mathfrak{b} , then it contains all diagonals which connect end points of \mathfrak{a} and \mathfrak{b} . See Figure 1 and Definition 2.1 below.

For instance, a polygon with no diagonals (an "empty cell") is a Ptolemy diagram, as is a polygon with all diagonals (a "clique"). The triangle is the only Ptolemy diagram which is both an empty cell and a clique. If A and B are boundary edges of two Ptolemy diagrams, then there is an obvious way of gluing A to B to obtain a new Ptolemy diagram. We will show the following classification result on Ptolemy diagrams and torsion pairs in the cluster category C.

Theorem A.

- (i) There is a bijection between Ptolemy diagrams of the (n+3)-gon and torsion pairs in the cluster category C of Dynkin type A_n.
- (ii) Each Ptolemy diagram can be obtained by gluing empty cells and cliques.

Note that a triangulation by non-crossing diagonals is a Ptolemy diagram. Under the bijection of part (i), it corresponds to a torsion pair coming from a cluster tilting object.

Part (i) is a type A_n analogue of Ng's classification, but our proof is easier because it uses the gluing in part (ii). In fact, the gluing can be organised so as to be unique, and this permits us to prove the following counting result which, by virtue of part (i), also counts torsion pairs in C.

Theorem B. The number of Ptolemy diagrams of the (n+3)-gon is

$$\frac{1}{n+2}\sum_{\ell\geq 0}2^{\ell}\binom{n+1+\ell}{\ell}\binom{2n+2}{n+1-2\ell}.$$

The first few values, starting at n = 0, are

 $1, 4, 17, 82, 422, 2274, 12665, 72326, 421214, 2492112, \\14937210, 90508256, 553492552, 3411758334, 21175624713, \\132226234854, 830077057878, \ldots$

This sequence may not have appeared previously in the literature. It is not yet included in the Online Encyclopedia of Integer Sequences [15].

We are also able to determine the generating function for Ptolemy diagrams up to rotation, see Proposition 3.4. This corresponds to counting torsion pairs up to Auslander-Reiten translation. The first few values are

$$\begin{split} 1, 3, 5, 19, 62, 301, 1413, 7304, 38294, 208052, \\ 1149018, 6466761, 36899604, 213245389, 1245624985, \\ 7345962126, 43688266206, \ldots \end{split}$$

Again it seems that this sequence of numbers was not encountered before.

Köhler [11] recently classified and counted thick subcategories of triangulated categories with finitely many indecomposables. This is the same as counting torsion pairs (X, Y) in which X and Y are triangulated categories; these are known as stable t-structures. One can show that the only stable t-structures in the cluster category C are (C, 0) and (0, C), so our results do not overlap with Köhler's.

Acknowledgement

We are grateful to Christian Krattenthaler for a very useful suggestion leading to the present formula in Theorem B which much improves on a previous version.

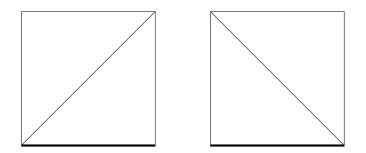
2. CHARACTERIZING TORSION PAIRS COMBINATORIALLY

Let P be an (n+3)-gon with a distinguished oriented edge, which we refer to as the distinguished base edge. We denote the vertices of the polygon by lower case Greek letters. An edge is a set of two neighbouring vertices of the polygon. A diagonal is a set of non-neighbouring vertices. Two diagonals $\{\alpha_1, \alpha_2\}$ and $\{\beta_1, \beta_2\}$ cross if their end points are all distinct and come in the order $\alpha_1, \beta_1, \alpha_2, \beta_2$ when moving around the polygon in one direction or the other. This corresponds to an obvious notion of geometrical crossing. Note that a diagonal does not cross itself and that two diagonals sharing an end point do not cross.

We recall the following from the introduction.

Definition 2.1. Let \mathfrak{A} be a set of diagonals in P. Then \mathfrak{A} is a *Ptolemy diagram* if it has the following property: when $\mathfrak{a} = \{\alpha_1, \alpha_2\}$ and $\mathfrak{b} = \{\beta_1, \beta_2\}$ are crossing diagonals in \mathfrak{A} , then those of $\{\alpha_1, \beta_1\}$, $\{\alpha_1, \beta_2\}$, $\{\alpha_2, \beta_1\}$, $\{\alpha_2, \beta_2\}$ which are diagonals are in \mathfrak{A} . See Figure 1.

Note that, because of the distinguished base edge, drawn in bold below, the following two Ptolemy diagrams are different.



Let C be the cluster category of type A_n . There is a bijection between indecomposable objects of C and diagonals of P. We use lower case roman letters for (indecomposable) objects of C and lower case fraktur letters for the corresponding diagonals. The suspension functor Σ acts on (indecomposable) objects and hence on diagonals; the action on diagonals is counterclockwise rotation by one vertex. Note that Σ is equal to the Auslander-Reiten translation of C since C is 2-Calabi-Yau. We have

$$\operatorname{Ext}^{1}_{\mathsf{C}}(a,b) = \begin{cases} k & \text{if } \mathfrak{a} \text{ and } \mathfrak{b} \text{ cross,} \\ 0 & \text{otherwise,} \end{cases}$$
(1)

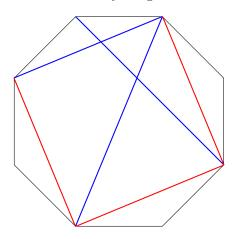
see [5].

The bijection between indecomposable objects of C and diagonals of P extends to a bijection between subcategories of C closed under direct sums and direct summands, and sets of diagonals of P. We use upper case sans serif letters for subcategories and upper case fraktur letters for the corresponding sets of diagonals. The suspension functor acts on diagonals and hence on sets of diagonals.

Definition 2.2. If \mathfrak{A} is a set of diagonals, then we set

 $\operatorname{nc} \mathfrak{A} = \{ \mathfrak{b} \text{ is a diagonal of } P \mid \mathfrak{b} \text{ crosses no diagonal in } \mathfrak{A} \}.$

The following is an example where \mathfrak{A} consists of the blue diagonals and $\operatorname{nc} \mathfrak{A}$ of the red ones. Note that this is not a Ptolemy diagram.



In the example, \mathfrak{A} and nc \mathfrak{A} are disjoint but this is not always the case since a diagonal does not cross itself. In fact, when \mathfrak{A} is a Ptolemy diagram, it is the case if and only if \mathfrak{A} is an empty cell or a clique.

Let A be a subcategory of C closed under direct sums and direct summands. We consider the perpendicular subcategories defined by

$${}^{\perp}\mathsf{A} = \{ c \in \mathsf{C} \mid \mathsf{C}(c, a) = 0 \text{ for each } a \in \mathsf{A} \},\$$
$$\mathsf{A}^{\perp} = \{ c \in \mathsf{C} \mid \mathsf{C}(a, c) = 0 \text{ for each } a \in \mathsf{A} \}.$$

If A corresponds to the set of diagonals \mathfrak{A} , then Equation (1) implies that ${}^{\perp}\mathsf{A}$ corresponds to Σ^{-1} nc \mathfrak{A} and A^{\perp} corresponds to Σ nc \mathfrak{A} ; this follows using $\mathsf{C}(c, \Sigma d) = \operatorname{Ext}^{1}_{\mathsf{C}}(c, d)$. Note that the operator nc commutes with Σ and Σ^{-1} .

Proposition 2.3. The following are equivalent for a subcategory A of C which is closed under direct sums and direct summands.

- (i) A is closed under extensions, that is, if a₁, a₂ ∈ A and a₁ → b → a₂ → Σa₁ is a distinguished triangle of C, then b ∈ A.
- (ii) (A, A^{\perp}) is a torsion pair.
- (iii) $A = {}^{\perp}(A^{\perp}).$
- (iv) $\mathfrak{A} = \operatorname{nc} \operatorname{nc} \mathfrak{A}$.

Proof. (i) \Rightarrow (ii) holds by [9, prop. 2.3(1)] since A is contravariantly finite because it has only finitely many indecomposable objects. (Indeed, C itself has only finitely many indecomposable objects.)

 $(ii) \Rightarrow (iii)$ holds by the remarks following [9, def. 2.2].

 $(iii) \Rightarrow (i)$ is clear.

(iii) \Leftrightarrow (iv) follows from the remarks before the proposition by which A^{\perp} corresponds to $\Sigma \operatorname{nc} \mathfrak{A}$ and ${}^{\perp}(A^{\perp})$ corresponds to $\Sigma^{-1}\operatorname{nc}(\Sigma \operatorname{nc} \mathfrak{A}) = \operatorname{nc} \operatorname{nc} \mathfrak{A}$. \Box

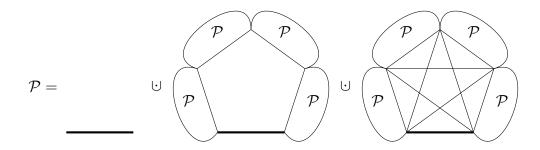


FIGURE 2. The decomposition of the set of Ptolemy diagrams with a distinguished base edge.

We now give a different (global) description of Ptolemy diagrams by establishing a recursive combinatorial equation for the set of all Ptolemy diagrams with a distinguished base edge, on any number of vertices. We denote this set by \mathcal{P} . For this it is convenient to consider the edges of the (n+3)-gon as part of the Ptolemy diagram. Moreover, \mathcal{P} includes the degenerate Ptolemy diagram consisting of two vertices and the distinguished base edge.

Recall the a polygon with no diagonals is called an *empty cell* and that a polygon with all diagonals is called a *clique*; these are both Ptolemy diagrams.

Proposition 2.4. The set \mathcal{P} is recursively given as the disjoint union of

- (i) the degenerate Ptolemy diagram,
- (ii) an empty cell with at least three edges, one of which is the distinguished base edge, where we have glued onto each other edge an element of P along its distinguished base edge,
- (iii) a clique with at least four edges, one of which is the distinguished base edge, where we have glued onto each other edge an element of \mathcal{P} along its distinguished base edge.

These types correspond to the three parts of the right hand side of the equation in Figure 2. In particular, a Ptolemy diagram can be decomposed completely into Ptolemy diagrams which are either empty cells or cliques.

Proof. It is clear that the sets (i), (ii), and (iii) are disjoint. Now suppose that a Ptolemy diagram \mathfrak{A} is given and let $\{\alpha_1, \beta_1\}$ be the distinguished base edge.

If there do not exist crossing diagonals \mathfrak{a} and \mathfrak{b} in \mathfrak{A} ending in α_1 , respectively β_1 , then \mathfrak{A} is of type (ii): it contains a sequence of diagonals and edges $\{\beta_1, \gamma_1\}$, $\{\gamma_1, \gamma_2\}, \ldots, \{\gamma_{m-1}, \gamma_m\}, \{\gamma_m, \alpha_1\}$ with m minimal, and no other diagonal in \mathfrak{A} lies inside the region determined by these. Namely, suppose that \mathfrak{A} contains a diagonal $\mathfrak{d} = \{\delta_1, \delta_2\}$ crossing $\{\gamma_i, \gamma_{i+1}\}$ and $\{\gamma_j, \gamma_{j+1}\}$. Then it must also contain diagonals $\{\gamma_i, \delta_2\}$ and $\{\delta_1, \gamma_{j+1}\}$ by the Ptolemy condition in Definition 2.1. Since these diagonals cross, $\{\gamma_i, \gamma_{j+1}\}$ must be in \mathfrak{A} , contradicting minimality of m. The

part of \mathfrak{A} which lies outside a diagonal in the sequence is itself a (smaller) Ptolemy diagram which is clearly uniquely determined; see Figure 2.

If crossing diagonals \mathfrak{a} and \mathfrak{b} ending in α_1 , respectively β_1 do exist in \mathfrak{A} , then \mathfrak{A} has a clique consisting of all vertices connected to both α_1 and β_1 . Namely, if each of α_2 and β_2 is connected in \mathfrak{A} to each of α_1 and β_1 , then \mathfrak{A} also contains the diagonal $\{\alpha_2, \beta_2\}$ by the Ptolemy condition. Now let α_2 and β_2 be consecutive vertices in the clique. We claim that, again, the part of \mathfrak{A} outside $\{\alpha_2, \beta_2\}$ is itself a (smaller) Ptolemy diagram. To this end, we must show that no diagonal in \mathfrak{A} crosses $\{\alpha_2, \beta_2\}$. But suppose that γ was a vertex outside $\{\alpha_2, \beta_2\}$ and that $\{\gamma, \gamma'\}$ was a diagonal in \mathfrak{A} crossing $\{\alpha_2, \beta_2\}$. Then the Ptolemy condition implies that \mathfrak{A} contains $\{\gamma, \alpha_1\}$ and $\{\gamma, \alpha_2\}$, contradicting that α_2 and β_2 are consecutive vertices in the clique. Now let $\beta_1, \gamma_1, \ldots, \gamma_m, \alpha_1$ be the consecutive vertices in the clique. By the above, the parts of \mathfrak{A} which lie outside each of the diagonals $\{\beta_1, \gamma_1\}, \{\gamma_1, \gamma_2\}, \ldots, \{\gamma_{m-1}, \gamma_m\}, \{\gamma_m, \alpha_1\}$ are themselves (smaller) Ptolemy diagrams which are clearly uniquely determined; see Figure 2.

Remark 2.5. The decomposition in the proposition proves Theorem A(ii) from the introduction: each Ptolemy diagram can be uniquely decomposed into regions, each of which is either an empty cell or a clique.

Moreover, let \mathfrak{A} be a Ptolemy diagram in a polygon. To obtain $\operatorname{nc} \mathfrak{A}$ from \mathfrak{A} , one replaces empty cells by cliques and vice versa in the decomposition.

Namely, let \mathfrak{d} be an arbitrary diagonal in the polygon. If \mathfrak{d} separates two regions of \mathfrak{A} , then \mathfrak{d} is one of the diagonals along which two smaller Ptolemy diagrams have been glued in the decomposition to form \mathfrak{A} , so clearly \mathfrak{d} crosses no diagonal of \mathfrak{A} , so $\mathfrak{d} \in \operatorname{nc} \mathfrak{A}$. If \mathfrak{d} is an internal diagonal in a clique, then it crosses some other internal diagonal which must be in \mathfrak{A} , so $\mathfrak{d} \notin \operatorname{nc} \mathfrak{A}$. If \mathfrak{d} is an internal diagonal of \mathfrak{A} , so $\mathfrak{d} \notin \operatorname{nc} \mathfrak{A}$. If \mathfrak{d} is an internal diagonal in a clique, then it crosses some other internal diagonal which must be in \mathfrak{A} , so $\mathfrak{d} \notin \operatorname{nc} \mathfrak{A}$. If \mathfrak{d} is an internal diagonal in an empty cell, then it crosses no diagonal of \mathfrak{A} , so is in $\operatorname{nc} \mathfrak{A}$.

Note that we have $\mathfrak{A} = \operatorname{nc} \mathfrak{A}$ if and only if \mathfrak{A} is a triangulation of the polygon, since a triangle is the only polygon which is an empty cell and a clique simultaneously.

With the above decomposition, we can show the following alternative characterization of Ptolemy diagrams.

Proposition 2.6. We have $\mathfrak{A} = \operatorname{nc} \operatorname{nc} \mathfrak{A}$ if and only if \mathfrak{A} is a Ptolemy diagram.

Proof. Suppose that $\mathfrak{A} = \operatorname{nc} \operatorname{nc} \mathfrak{A}$. In Figure 1, consider the diagonal $\{\alpha_1, \beta_1\}$. The diagonals crossing it are precisely the diagonals which connect a vertex on one side of $\{\alpha_1, \beta_1\}$ with a vertex on the other side of $\{\alpha_1, \beta_1\}$. But each such diagonal intersects \mathfrak{a} or \mathfrak{b} , so is outside $\operatorname{nc} \mathfrak{A}$. Hence $\{\alpha_1, \beta_1\}$ is in $\operatorname{nc} \operatorname{nc} \mathfrak{A} = \mathfrak{A}$. The other diagonals in the Ptolemy condition follow similarly.

Conversely, suppose that \mathfrak{A} satisfies the Ptolemy condition. By Remark 2.5, the operator nc interchanges empty cells and cliques in the decomposition of \mathfrak{A} according to Proposition 2.4, so it is clear that $\mathfrak{A} = \operatorname{nc} \operatorname{nc} \mathfrak{A}$.

Remark 2.7. Combining Propositions 2.3 and 2.6 proves Theorem A(i) of the introduction. In particular, to count torsion pairs in the cluster category of type

 A_n we only need to determine the number of Ptolemy diagrams of the (n + 3)-gon with a distinguished base edge.

3. Counting the number of Ptolemy diagrams

In this section we deduce expressions for the number of Ptolemy diagrams. First we compute the number of Ptolemy diagrams with a distinguished base edge. In a second step, we also determine the number of Ptolemy diagrams up to rotation.

3.a. Ptolemy diagrams with a distinguished base edge. Using combinatorial reasoning (see for example the book by Bergeron, Labelle and Leroux [3, sec. 1.3]), we shall obtain below an equation for the (ordinary) generating function

$$\mathcal{P}(y) = \sum_{N \ge 1} \#\{\text{Ptolemy diagrams of the } (N+1)\text{-gon}\}y^N.$$
(1)

Let us briefly recall some facts from the general theory of generating functions ([3, sec. 1.3] or Aigner [1, secs. 3.2 and 3.3]). Of course, our objective is to convey the general idea, precise formulations are given in the cited textbooks.

Let \mathcal{F} and \mathcal{G} be sets of objects. Each object is assigned to a non-negative integer, referred to as its size. Let $\mathcal{F}(y)$ and $\mathcal{G}(y)$ be their generating functions. Then the generating function

- for the disjoint union of \mathcal{F} and \mathcal{G} is $\mathcal{F}(y) + \mathcal{G}(y)$, and
- for the set of objects obtained by pairing objects from \mathcal{F} and \mathcal{G} is $\mathcal{F}(y)\mathcal{G}(y)$, where the size of a pair is the sum of the sizes of its two components.

Because of the natural correspondence with the operation on generating functions, we denote the pairing of sets considered in the second item by $\mathcal{F} \cdot \mathcal{G}$.

We can now derive an equation for the generating function of lists of Ptolemy diagrams $\mathcal{L}^{\mathcal{P}}$. Namely, either such a list is empty, or it is a pair whose first component is a Ptolemy diagram and whose second component is a list of Ptolemy diagrams. We thus have

$$\mathcal{L}^{\mathcal{P}} = \emptyset \quad \cup \quad \mathcal{P} \cdot \mathcal{L}^{\mathcal{P}},$$

or, on the level of generating functions

Į

$$\mathcal{L}^{\mathcal{P}}(y) = 1 + \mathcal{P}(y)\mathcal{L}^{\mathcal{P}}(y),$$

which entails

$$\mathcal{L}^{\mathcal{P}}(y) = \frac{1}{1 - \mathcal{P}(y)}.$$

Clearly, we can interpret the set of Ptolemy diagrams of type (ii) in Proposition 2.4 as the set of lists of Ptolemy diagrams with at least two elements. With a slight shift of perspective, this is the same as a triple, whose first two components are Ptolemy diagrams, and whose last component is a list of diagrams. Hence, this set has generating function $\mathcal{P}(y)^2/(1-\mathcal{P}(y))$. Similarly, a Ptolemy diagram of type (iii) in Proposition 2.4 can be interpreted as a list of diagrams with at least three elements. Namely, recall that in the decomposition of Proposition 2.4, the cliques

which occur have at least four edges, one of which is the distinguished base edge; to the other three we can attach Ptolemy diagrams.

In summary, using the combinatorial decomposition of Proposition 2.4 sketched in Figure 2,

$$\mathcal{P}(y) = y + \frac{\mathcal{P}(y)^2}{1 - \mathcal{P}(y)} + \frac{\mathcal{P}(y)^3}{1 - \mathcal{P}(y)}$$

Let us rewrite this equation (essentially multiplying by $1 - \mathcal{P}(y)$), to make it amenable to Lagrange inversion (eg. [3, sec. 3.1] or [1, thm. 3.8]):

$$\mathcal{P}(y) = y \frac{1 - \mathcal{P}(y)}{1 - 2\mathcal{P}(y) - \mathcal{P}(y)^2}$$

i.e., $\mathcal{P}(y) = yA(\mathcal{P}(y))$ with $A(y) = (1-y)/(1-2y-y^2)$. Thus, denoting the coefficient of y^N in $\mathcal{P}(y)$ with $[y^N]\mathcal{P}(y)$, we have

$$[y^{N}]\mathcal{P}(y) = \frac{1}{N}[y^{N-1}]\left(\frac{1-y}{1-2y-y^{2}}\right)^{N}$$

We can now apply the binomial theorem $(1+z)^a = \sum_{k\geq 0} {a \choose k} z^k$, for $a \in \mathbb{Z}$ and ${a \choose k} = a(a-1)\cdots(a-k+1)/k!$, to transform the right hand side into a sum. As pointed out by Christian Krattenthaler the result becomes much nicer if we first rewrite the expression slightly, taking advantage of the fact that $1 - 2y - y^2$ is 'almost' $(1-y)^2$:

$$(1-y)^{N}(1-2y-y^{2})^{-N} = (1-y)^{-N} \left(1 - \frac{2y^{2}}{(1-y)^{2}}\right)^{-N}$$
$$= (1-y)^{-N} \sum_{\ell \ge 0} \binom{-N}{\ell} (-1)^{\ell} \frac{(2y^{2})^{\ell}}{(1-y)^{2\ell}}$$
$$= \sum_{\ell \ge 0} \binom{-N}{\ell} (-1)^{\ell} (2y^{2})^{\ell} \sum_{k \ge 0} \binom{-N-2\ell}{k} (-1)^{k} y^{k}$$
$$= \sum_{k,\ell \ge 0} \binom{-N}{\ell} \binom{-N-2\ell}{k} (-1)^{k+\ell} 2^{\ell} y^{k+2\ell}.$$
(2)

Extracting the coefficient of y^{N-1} in Equation (2) by setting $k = N - 1 - 2\ell$ we obtain

$$[y^{N}]\mathcal{P}(y) = \frac{1}{N} \sum_{\ell \ge 0} {\binom{-N}{\ell} \binom{-N-2\ell}{N-1-2\ell} (-1)^{N-1-\ell} 2^{\ell}}.$$

Finally, using $\binom{-N}{\ell} = (-1)^{\ell} \binom{N+\ell-1}{\ell}$, we get that the number of Ptolemy diagrams of the (N+1)-gon with a distinguished base edge is

$$\frac{1}{N}\sum_{\ell\geq 0} 2^{\ell} \binom{N-1+\ell}{\ell} \binom{2N-2}{N-1-2\ell}.$$

Setting N = n + 2 proves Theorem B of the introduction, and the first few values are given there.

Remark 3.1. Note that Petkovšek's algorithm **hyper** [14, sec. 8] *proves* that the sum above cannot be written as a linear combination of (a fixed number of) hypergeometric terms.

3.b. **Ptolemy diagrams up to rotation.** Let us now turn to the enumeration of Ptolemy diagrams up to rotation. The easiest way to do so is to apply a relatively general technique, known as the 'dissymmetry theorem for trees'. Namely, we will consider the Ptolemy diagrams as trees, where each inner vertex corresponds to either an empty cell or a clique with at least four edges of the diagram. Thus, we have to count trees according to their number of leaves, where the edges incident to an inner vertex are cyclically ordered, and additionally these inner vertices 'know' whether they correspond to an empty cell or such a clique. This situation is covered by Proposition 3.2 below.

This proposition is phrased in the language of combinatorial species (as described in [3]), which is at first a tool to compute with *labelled* objects. Formally, a species is a *functor* from the category of finite sets with bijections into itself. Thus, applying a species \mathcal{F} to a finite set U – namely, a set of labels, we obtain a new set $\mathcal{F}[U]$ – namely the set of objects that can be produced using the given labels. Applying \mathcal{F} to a bijection $\sigma : U \to V$ produces a bijection $F[\sigma] : F[U] \to F[V]$, which, by functoriality, corresponds to relabelling the objects. (However, when defining a particular species here, we refrain from giving a precise definition of this relabelling operation.)

A simple, but nevertheless important species is the singleton species Y, which returns the input set U if U has cardinality one, and otherwise the empty set. Another basic species we will need is the species of unordered pairs E_2 , which returns the input set U if U has cardinality two, and the empty set otherwise. Finally, for $k \ge 1$ we introduce the species of cycles C_k , which consists of all (oriented) cycles with k labelled vertices.

We associate to every species \mathcal{F} a so called *exponential generating function* $\mathcal{F}(y)$, which is given by

$$\mathcal{F}(y) = \sum_{N \ge 1} \# \mathcal{F}[\{1, 2, \dots, N\}] \frac{y^N}{N!},$$

i.e., the coefficient of y^N is the number of objects with labels $\{1, 2, \ldots, N\}$ produced by \mathcal{F} , divided by N!. In particular, the exponential generating function associated to Y is Y(y) = y, and the exponential generating function associated to E_2 is $E_2(y) = y^2/2$. Finally, $C_k(y) = (k-1)! \frac{y^k}{k!} = \frac{y^k}{k}$.

There are natural definitions for the sum $\mathcal{F} + \mathcal{G}$, the product $\mathcal{F} \cdot \mathcal{G}$ and the composition $\mathcal{F} \circ \mathcal{G}$ of two species \mathcal{F} and \mathcal{G} . We only give informal descriptions of the sets of objects which they produce, and refer for precise definitions to [3, sec. 1]. Let Ube a set of labels, then

• the set of objects in $(\mathcal{F} + \mathcal{G})[U]$ is the disjoint union of $\mathcal{F}[U]$ and $\mathcal{G}[U]$,

- the set of objects in $(\mathcal{F} \cdot \mathcal{G})[U]$ are obtained by partitioning the set U in all possible ways into two sets V and W, and producing all pairs of objects $(\mathcal{F}[V], \mathcal{G}[W]),$
- the set of objects in $(\mathcal{F} \circ \mathcal{G})[U]$ are all tuples of the form

$$\left(\mathcal{F}[\{1,2,\ldots,k\}],\mathcal{G}[B_1],\mathcal{G}[B_2],\ldots,\mathcal{G}[B_k]\right),$$

where $\{B_1, B_2, \ldots, B_k\}$ is a set partition of U.

The composition of species can be visualised by taking an object produced by \mathcal{F} , and replacing all its labels by objects produced by \mathcal{G} , such that the set of labels is exactly U. In particular, $\mathcal{F} \circ Y = \mathcal{F}$.

Finally, we need to describe the derivative \mathcal{F}' of a species \mathcal{F} . Given a set of labels U, we set $\mathcal{F}'[U] = F[U \cup \{*\}]$, where * is a 'transcendental' element, i.e., an element that does not appear in U.

It should not come as a surprise (although it certainly needs a proof) that the exponential generating functions associated to the sum, the product, the composition, and the derivative of species are respectively $\mathcal{F}(y) + \mathcal{G}(y), \mathcal{F}(y) \cdot \mathcal{G}(y), \mathcal{F}(\mathcal{G}(y))$ and F'(y).

It remains to introduce the species of R-enriched trees b_R and R'-enriched rooted trees $B_{R'}$: let R be a species with $R(0) = \#R[\emptyset] = 0$ and R'(0) = 1. Then an R-enriched tree on a set of labels U is a tree whose vertices of degree one (i.e., the leaves) correspond to the labels in U, and where every vertex (of any degree) is additionally assigned an object from R[N], with N being the set of neighbours of the vertex.

An R'-enriched rooted tree on a set of labels U is a rooted tree, where, as before, the vertices of degree one (i.e., the leaves) correspond to the labels in U, and where every vertex (of any degree) is additionally assigned an object from R'[N], with Nbeing the set of those neighbours of the vertex which are further away from the root than the vertex itself. We also include the degenerate case of a tree consisting of the root only, in which case the root is considered as a leaf.

In our situation, we set $R = Y + C_{\geq 3} + C_{\geq 4}$, where $C_{\geq k}$ denotes the species of cycles with at least k edges. The derivative of R is

$$R' = 1 + Y^2/(1 - Y) + Y^3/(1 - Y).$$

Thus, $B_{R'}$ is precisely the combinatorial species of Ptolemy diagrams with a distinguished base edge, and generating function $\mathcal{P}(y)$. Namely, a Ptolemy diagram can be regarded as a rooted tree as follows: the region attached to the distinguished base edge corresponds to the root, and the other regions to internal vertices of the tree, i.e., vertices which are not leaves.

Let us informally explain the three summands in R': the first summand, 1, applies if a vertex is a leaf. The second summand, $Y^2/(1-Y)$, applies if a vertex corresponds to a region that is of type (ii) in the decomposition of Proposition 2.4, i.e., an empty cell, in which case the vertex must have at least two successors. Finally, the third summand, $Y^3/(1-Y)$, applies if a vertex corresponds to a region that is type (iii) in Proposition 2.4, in which case the vertex must have at least three successors. In a similar manner we can see that b_R is the species of Ptolemy diagrams up to rotation.

We can now state the announced tool. (We reproduce it in a slightly simplified form, it is the special case of Theorem 4.1.7 in [3] obtained by setting X = 1.)

Proposition 3.2. Let R_0 be a combinatorial species such that R(0) = R'(0) = 0and let R = R + Y. Then the combinatorial species b_R of R-enriched and the combinatorial species of R'-enriched rooted trees $B_{R'}$ are related as follows:

$$b_R + B_{R'}^2 = (E_2 + R_0) \circ B_{R'} + Y \cdot B_{R'}.$$

We have therefore succeeded in determining the generating function of labelled Ptolemy diagrams up to rotation. Namely, setting $R_0 = C_{\geq 3} + C_{\geq 4}$ and observing that the (exponential) generating function for cycles is $\sum_{k\geq 1} y^k/k = \log(1/(1-y))$, we obtain after a little calculation

$$b_R(y) = 2\log\left(\frac{1}{1-\mathcal{P}(y)}\right) + (y-2)\mathcal{P}(y) - \frac{3}{2}\mathcal{P}(y)^2 - \frac{1}{3}\mathcal{P}(y)^3.$$

The first few values (after multiplying the *n*-th coefficient by n!) are

 $1, 2, 24, 408, 9840, 303840, 11460960, 510652800, \ldots$

In the jargon of combinatorial species, the (ordinary) generating function of unlabelled Ptolemy diagrams up to rotation, is the *isomorphism type generating function* $\tilde{b}_R(y)$ of the species b_R with the specific value of R used above. To compute it, we use cycle indicator series. We collect what we need in the following lemma.

Lemma 3.3. Let F be a combinatorial species, and Z_F its cycle indicator series. Then the generating function for the isomorphism types of F is given by

$$\tilde{F} = Z_F(y, y^2, y^3, \dots)$$
 (see [3, thm. 8, sec. 1.2]).

Moreover, let G be another species (with G(0) = 0). Then the generating function for the isomorphism types of $F \circ G$ is given by

$$\widetilde{F \circ G} = Z_F(G(y), G(y^2), G(y^3), \dots)$$
 (see [3, thm. 2, sec. 1.4]).

The cycle indicator series of the species of cycles C is given by

$$Z_C(p_1, p_2, \dots) = \sum_{d \ge 1} \frac{\phi(d)}{d} \log\left(\frac{1}{1 - p_d}\right),$$

where ϕ is Euler's totient (see [3, eq. (18), sec. 1.4]).

The cycle indicator series of the two element set E_2 (which coincides with the two cycle C_2) is given by

$$Z_{E_2}(p_1, p_2, \dots) = \frac{1}{2}(p_1^2 + p_2)$$
 see [3, table 5, app. 2].

The cycle indicator series of the 3-cycle C_3 is given by

$$Z_{C_3}(p_1, p_2, \dots) = \frac{1}{3}(p_1^3 + 2p_3)$$
 (see [3, table 5, app. 2]).

Note that, since $\mathcal{P}(y)$ is algebraic, $\mathcal{P}(y) = \mathcal{P}(y)$. Putting all the bits together, we find:

Proposition 3.4. The generating function for Ptolemy diagrams up to rotation is

$$2\sum_{d\geq 1} \frac{\phi(d)}{d} \log\left(\frac{1}{1-\mathcal{P}(y^d)}\right) - \frac{2}{3} \left(\mathcal{P}(y)^3 + 2\mathcal{P}(y^3)\right) - \frac{1}{2} \left(3\mathcal{P}(y)^2 + \mathcal{P}(y^2)\right) - 2\mathcal{P}(y) + y,$$

where $\mathcal{P}(y)$ is the generating function for Ptolemy diagrams with a distinguished base edge, and $\phi(d)$ is Euler's totient.

The first few coefficients are given in the introduction.

References

- M. Aigner, "A course in enumeration", Grad. Texts in Math., Vol. 238, Springer, Berlin, 2007.
- [2] A. A. Beilinson, J. Bernstein, and P. Deligne, *Faisceaux pervers*, Astérisque **100** (1982) (Vol. 1 of the proceedings of the conference "Analysis and topology on singular spaces", Luminy, 1981).
- [3] F. Bergeron, G. Labelle, and P. Leroux, "Combinatorial species and tree-like structures", Encyclopedia Math. Appl., Vol. 67, Cambridge University Press, Cambridge, 1998.
- [4] M. V. Bondarko, Weight structures vs. t-structures; weight filtrations, spectral sequences, and complexes (for motives and in general), to appear in J. K-theory. math.KT/0704.4003v5.
- [5] P. Caldero, F. Chapoton, and R. Schiffler, Quivers with relations arising from clusters (A_n case), Trans. Amer. Math. Soc. **358** (2006), 1347–1364.
- [6] S. E. Dickson, A torsion theory for abelian categories, Trans. Amer. Math. Soc. 121 (1966), 223–235.
- [7] T. Holm and P. Jørgensen, On a cluster category of infinite Dynkin type, and the relation to triangulations of the infinity-gon, to appear in Math. Z. math.RT/0902.4125v1.
- [8] O. Iyama, Higher dimensional Auslander-Reiten theory on maximal orthogonal subcategories, Adv. Math. 210 (2007), 22–50.
- [9] O. Iyama and Y. Yoshino, Mutation in triangulated categories and rigid Cohen-Macaulay modules, Invent. Math. 172 (2008), 117–168.
- [10] B. Keller and I. Reiten, Cluster tilted algebras are Gorenstein and stably Calabi-Yau, Adv. Math. 211 (2007), 123-151.
- [11] C. Köhler, Thick subcategories of finite algebraic triangulated categories, preprint (2010). math.CT/1010.0146v1.
- [12] P. Ng, A characterization of torsion theories in the cluster category of Dynkin type A_{∞} , preprint, 2010. math.RT/1005.4364v1.
- [13] D. Pauksztello, Compact corigid objects in triangulated categories and co-t-structures, Cent. Eur. J. Math. 6 (2008), 25–42.
- [14] M. Petkovšek, H. Wilf, and D. Zeilberger, "A = B", A K Peters, Ltd., Wellesley, MA, 1996.
- [15] N. Sloane, "The on-line encyclopedia of integer sequences", published electronically at http://oeis.org, 2010.

14 THORSTEN HOLM, PETER JØRGENSEN, AND MARTIN RUBEY

Institut für Algebra, Zahlentheorie und Diskrete Mathematik, Fakultät für Mathematik und Physik, Leibniz Universität Hannover, Welfengarten 1, 30167 Hannover, Germany

E-mail address: holm@math.uni-hannover.de

URL: http://www.iazd.uni-hannover.de/~tholm

School of Mathematics and Statistics, Newcastle University, Newcastle upon Tyne NE1 7RU, United Kingdom

E-mail address: peter.jorgensen@ncl.ac.uk

URL: http://www.staff.ncl.ac.uk/peter.jorgensen

INSTITUT FÜR ALGEBRA, ZAHLENTHEORIE UND DISKRETE MATHEMATIK, FAKULTÄT FÜR MA-THEMATIK UND PHYSIK, LEIBNIZ UNIVERSITÄT HANNOVER, WELFENGARTEN 1, 30167 HAN-NOVER, GERMANY

E-mail address: martin.rubey@math.uni-hannover.de

URL: http://www.iazd.uni-hannover.de/~rubey