Neutron scattering study of the magnetic phase diagram of underdoped $YBa_2Cu_3O_{6+x}$

D Haug¹, V Hinkov¹, Y Sidis², P Bourges², N B Christensen^{3,4,5}, A Ivanov⁶, T Keller^{1,7}, C T Lin¹ and B Keimer¹

- ¹ Max-Planck-Institut für Festkörperforschung, Heisenbergstraße 1, D-70569 Stuttgart, Germany
- ² Laboratoire Léon Brillouin, CEA-CNRS, CE-Saclay, F-91191 Gif-sûr-Yvette, France
- 3 Laboratory for Neutron Scattering, ETH Zürich & Paul Scherrer Institut, CH-5232 Villigen, Switzerland
- ⁴ Materials Research Division, Risø DTU, Technical University of Denmark, DK-4000 Roskilde, Denmark
- ⁵ Nano-Science Center, Niels Bohr Institute, University of Copenhagen, DK-2100 Copenhagen, Denmark
- ⁶ Institut Laue-Langevin, 6 Rue Jules Horowitz, F-38042 Grenoble Cedex 9, France
- 7 ZWE FRM-II, Technische Universität München, Lichtenbergstraße 1, D-85748 Garching, Germany

E-mail: B.Keimer@fkf.mpg.de

Abstract. We present a neutron triple-axis and resonant spin-echo spectroscopy study of the spin correlations in untwinned YBa₂Cu₃O_{6+x} single crystals with x = 0.3, 0.35, and 0.45 as a function of temperature and magnetic field. As the temperature $T \to 0$, all samples exhibit static incommensurate magnetic order with propagation vector along the a-direction in the CuO_2 planes. The incommensurability δ increases monotonically with hole concentration, as it does in $La_{2-x}Sr_xCuO_4$. However, δ is generally smaller than in $La_{2-x}Sr_xCuO_4$ at the same doping level, and there is no sign of a reorientation of the magnetic propagation vector at the lowest doping levels. The intensity of the incommensurate Bragg reflections increases linearly with magnetic field for YBa₂Cu₃O_{6.45} (superconducting $T_c = 35$ K), whereas it is fieldindependent for $YBa_2Cu_3O_{6.35}$ ($T_c = 10 \text{ K}$). These results fit well into a picture in which superconducting and spin-density-wave order parameters coexist, and their ratio is controlled by the magnetic field. They also suggest that $YBa_2Cu_3O_{6+x}$ samples with $x \sim 0.5$ exhibit incommensurate magnetic order in the high fields used for the recent quantum oscillation experiments on this system, which likely induces a reconstruction of the Fermi surface. We present neutron resonant spin-echo measurements (with energy resolution $\sim 1 \ \mu \text{eV}$) for $T \neq 0$ that demonstrate a continuous thermal broadening of the incommensurate magnetic Bragg reflections into a quasielastic peak centered at excitation energy E = 0, consistent with the zero-temperature transition expected for a two-dimensional spin system with full spin-rotation symmetry. Measurements on YBa₂Cu₃O_{6.45} with a conventional triple-axis spectrometer (with energy resolution $\sim 100~\mu\text{eV}$) yield a characteristic crossover temperature $T_{\text{SDW}} \sim 30$ K for the onset of quasi-static magnetic order. Upon further heating, the wavevector characterizing low-energy spin excitations progressively approaches the commensurate antiferromagnetic wave vector, and the incommensurability vanishes in an orderparameter-like fashion at an "electronic liquid-crystal" onset temperature $T_{\rm ELC}$ ~ Neutron scattering study of the magnetic phase diagram of underdoped $YBa_{2}Cu_{3}O_{6+x}$ 2

150 K. Both $T_{\rm SDW}$ and $T_{\rm ELC}$ increase continuously as the Mott-insulating phase is approached with decreasing doping level. These findings are discussed in the context of current models of the interplay between magnetism and superconductivity in the cuprates.

1. Introduction

The phase diagram of the cuprate high-temperature superconductors includes three generic thermodynamic phases at zero temperature: a Mott-insulating phase with commensurate antiferromagnetic order, a d-wave superconducting phase, and a metallic phase at low, intermediate, and high doping levels, respectively. In the limits of zero and large doping levels, the low-energy excitations of these phases are well understood. In the Mott-insulator, spin and charge excitations are separated by a large optical gap, and neutron scattering experiments have shown that the low-energy spin excitations are well described by a Heisenberg spin Hamiltonian [1, 2]. In the metallic phase at high doping levels, various transport experiments indicate that the Fermi liquid theory yields an adequate description of the coupling between spin and charge excitations [3, 4, 5]. In the d-wave superconducting (SC) phase, however, a quantitative description of the coupling between spin and charge excitations remains a challenge for current research, and there are some indications that such a description will also answer the central question about the origin of high-temperature superconductivity.

The recent discovery of quantum oscillations in YBa₂Cu₃O_{6+x} (YBCO_{6+x}) with $x \sim 0.5$ and in YBa₂Cu₄O₈ indicates that the Fermi liquid theory may also be applicable to underdoped cuprates [6, 7, 8, 9, 10], but the small size of the observed pockets is inconsistent with the large hole-like Fermi surface predicted by ab-initio electronic structure calculations. This suggests a reconstruction of the Fermi surface by an electronic superstructure, at least in the presence of the high magnetic fields required for the quantum oscillation experiments. An incommensurate magnetic superstructure has indeed been observed in underdoped La_{2-x}Sr_xCuO₄ (LSCO) [11, 12, 13, 14], but until recently had appeared to be a peculiar property of this family of compounds. Moreover, quantum oscillations have not yet been observed in LSCO, presumably due to a higher level of intrinsic disorder.

We recently reported a related superstructure in a YBCO_{6+x} crystal with x = 0.45 [15], slightly below the doping level at which the quantum oscillations were observed. Although the incommensurability is about a factor of two smaller than the one in LSCO at the same doping level, this implies that incommensurate magnetic order should be regarded as another generic zero-temperature phase in the cuprate phase diagram. It remains to be established whether the incommensurate Bragg reflections observed by neutron scattering are due to a modulation of the amplitude ("stripes") [16] or the direction ("spirals") [17] of the ordered moments, or both. Nonetheless, we refer to this state as a "spin density wave" (SDW), taking account of the observation that the incommensurate magnetic order in YBCO_{6.45} develops out of a metallic state, in contrast to the commensurate antiferromagnetic order in the Mott-insulating state at lower doping levels. The amplitude of the SDW modulation is strongly enhanced by a modest magnetic field $\mathbf{H} \sim 15 \text{ T}$ [18]. It is thus very likely that the same SDW state is present at the much higher fields used in the quantum oscillation experiments on crystals with slightly higher doping levels. A reconstruction of the Fermi surface by the

SDW is then expected on general grounds. Subsequent work has confirmed that the size of the Fermi surface pockets observed in YBCO_{6.5} can be quantitatively explained based on the incommensurate wave vector we have determined [19, 20].

An investigation of the temperature dependence of the magnetic structure and dynamics of YBCO_{6.45} has revealed that the magnetic order disappears in a two-step fashion upon heating [15]. In a first step, muon spin relaxation (μ SR) experiments showed that static magnetic order, which reduces the translational symmetry of the lattice, vanishes at a temperature $T \sim 2$ K. In a second step, the incommensurate wave vector characterizing low-energy magnetic fluctuations continuously approaches the commensurate antiferromagnetic ordering wave vector with increasing temperature, and the incommensurability vanishes in an order-parameter-like fashion at $T_{\rm ELC} \sim 150$ K. While the magnetic fluctuations above $T_{\rm ELC}$ respect the fourfold rotation symmetry of the CuO₂ plane, their wave vector spontaneously aligns with one of the two nearly equivalent copper-oxygen bond directions upon cooling below this temperature. In a wide temperature regime, therefore, the spin system collectively behaves in such a way that the rotational symmetry is broken while the translational symmetry remains intact. Since the symmetry properties of this state are analogous to those of a nematic liquid crystal, we refer to this state as an "electronic liquid-crystal" (ELC) [21]. The small orthorhombicity of the YBCO_{6.45} crystal lattice is required to align the ELC domains such that the ELC state becomes observable in a volume-integrating method such as neutron scattering. In the presence of this aligning field, the ELC transition is rounded into a sharp crossover. While the neutron scattering data are not accurate enough to quantify this rounding, the strong, order-parameter-like temperature dependence of the incommensurability indicates that the loss of rotational symmetry reflects an underlying phase transition that is driven by collective interactions between the spins.

Our work on YBCO_{6.45} raises several questions. How is the incommensurate SDW related to the magnetic order observed in LSCO, and how does it evolve into the commensurate antiferromagnetic order [1, 22] observed in YBCO_{6+x} at lower doping levels? How is the ELC state related to anomalies in the charge dynamics observed by transport (such as Nernst effect measurements [23, 24]) and spectroscopic probes (such as infrared spectroscopy [25]) in the same temperature and doping range? This article describes neutron scattering measurements on untwinned YBCO_{6+x} crystals with x = 0.3 and 0.35 designed to address these questions, and to constrain theoretical models of the collective magnetic ordering phenomena in the cuprates. In conjunction with measurements on x = 0.45 and higher doping levels, the results allow us to determine the doping dependence of the incommensurate wave vector as well as the characteristic crossover temperatures for SDW and ELC ordering in YBCO_{6+x}. For a YBCO_{6.35} crystal, we also present data on the magnetic field dependence of the SDW order parameter at low temperatures, as well as temperature dependent neutron resonant spinecho experiments that bridge the gap in energy scales between μSR and conventional neutron diffraction data. The results of our study allow us to draw an outline of the phase diagram of underdoped YBCO_{6+x} as a function of doping, magnetic field, and Neutron scattering study of the magnetic phase diagram of underdoped $YBa_2Cu_3O_{6+x}$ 5 temperature.

2. Experimental details

The measurements were performed on crystal arrays with three different hole doping levels in the strongly underdoped regime of the YBCO_{6+x} phase diagram. The samples are listed in Table 1. The oxygen content of the single crystals was carefully adjusted by a thermal treatment during which oxygen diffusion takes place. A variation of temperature at fixed oxygen partial pressure results in different oxygen contents and thus different hole concentrations [26]. The oxygen content and hole concentration per planar Cu ion, p, were extracted from the known doping dependence of the out-of-plane lattice parameter c and T_c [27].

Sample	$T_{ m c}$	lattice parameter c (Å)	hole doping p	total mass $m_{\rm tot}$ (g)
$YBCO_{6.45}$	35 K	11.761	0.082	2.0
$YBCO_{6.35}$	10 K	11.781	0.062	1.4
YBCO _{6.3}	0 K	11.791	0.052	1.0

Table 1. Summary of the underdoped YBCO_{6+x} samples. The SC transition temperature T_c was determined by magnetometry. The out-of-plane lattice parameter c at room temperature was determined by X-ray powder diffraction on selected samples from the same batch. From this value the hole doping level per planar Cu ion p could be extracted [27]. Several tens of crystals were co-aligned by X-ray Laue diffractometry, mimicking a large single-domain crystal with a total mass $m_{\rm tot}$.

In YBCO_{6+x}, a unique axis in the CuO₂ plane is established by the orthorhombic distortion of the crystal structure. However, as-grown samples show crystallographic twinning, because the difference of the in-plane lattice parameters a and b is small. In order to observe the anisotropy of the electron system with a volume-averaging probe such as neutron scattering, a single-domain state has to be prepared in which the orientation of the two in-plane axes is maintained throughout the entire sample volume. This was accomplished by individually detwinning single crystals of YBCO_{6+x} (with typical size $a \times b \times c = 2 \times 2 \times 0.5 \,\mathrm{mm}^3$) by application of uniaxial mechanical stress along the crystallographic (1,0,0) direction.

The crystals were characterized by magnetometry and were found to exhibit SC transitions with widths of 2–4 K, testifying to their high quality. In order to obtain a sample volume sufficient for inelastic neutron scattering experiments, several tens of crystals were co-aligned on a single-crystalline silicon disc by X-ray Laue diffractometry. The resulting crystal arrays, mimicking large single-domain crystals, had mosaicities of $\leq 1.5^{\circ}$ and a majority twin domain population close to 90%. The contribution of the minority twin domains to the observed magnetic scattering signal is thus below the detection limit.

The neutron experiments were performed at the triple-axis spectrometers IN8 and IN14 (ILL, Grenoble, France), 4F1 and 4F2 (LLB, Saclay, France), Rita-II (SINQ, PSI Villigen, Switzerland), and on the resonant spin-echo triple-axis spectrometer TRISP (FRM-II, Garching, Germany). Pyrolytic-graphite crystals were used to monochromate and analyze the neutron beam. In order to extinguish higher-order contaminations of the neutron beam, a beryllium filter was inserted into the beam for those measurements which were performed with fixed final wave vector $k_{\rm f} = 1.55\,{\rm \AA}^{-1}$. For the same purpose a pyrolytic-graphite filter was used when measuring at $k_{\rm f} = 2.57\,{\rm Å}^{-1}$ and $k_{\rm f} = 2.66\,{\rm Å}^{-1}$, respectively. On TRISP, two radio-frequency coil sets, located between the monochromator and sample and between sample and analyzer, were used to manipulate the Larmor phase of the neutron spin before and after the scattering event, and the relaxation rate of magnetic excitations was extracted from spin-echo profiles [28].

The scattering vector $\mathbf{Q} = (H, K, L)$ is expressed in reciprocal lattice units (r.l.u.), i.e. in units of the reciprocal lattice vectors a^* , b^* , and c^* ($a^* = 2\pi/a$, etc.). As in the undoped (x = 0) parent compound, magnetic intensity is concentrated around the antiferromagnetic wave vector $\mathbf{Q}_{\text{AFM}} = (0.5, 0.5, L)$. Scans were thus performed either around \mathbf{Q}_{AFM} or around the equivalent points (0.5, 1.5, L) and (1.5, 0.5, L) in higher Brillouin zones.

For the measurements in high magnetic field the sample was mounted in a 15-T vertical-field cryomagnet. The scattering plane was spanned by the vectors (1,0,0) and (0,1,2), and scans were performed along a^* around $\mathbf{Q}=(0.5,0.5,1)$. The scattering geometry implies an angle of 33° between the magnetic field \mathbf{H} and the c-axis. Thus, for the field-dependent experiments, the external magnetic field has a major component perpendicular to the CuO_2 planes. All scans for $\mathbf{H} \neq 0$ were performed after field cooling.

3. Results

3.1. Doping dependence

We first discuss the behavior of the spin system at the lowest temperatures studied in our experiments (T=2 K). Figure 1 shows the low-temperature neutron scattering function $S(\mathbf{Q},\omega)$ of YBCO_{6.35} around the antiferromagnetic ordering wave vector $\mathbf{Q}_{\text{AFM}}=(0.5,0.5,1)$ as a function of excitation energy $E=\hbar\omega$. It is apparent that the spectrum is comprised of two components: a sharp, intense "quasi-elastic" peak centered at E=0, and a weaker inelastic component that depends smoothly on energy. The two components are analogous to the Bragg peak and the spin wave spectrum of an antiferromagnetically ordered state. At the lowest temperatures, the energy width of the quasielastic peak is at the resolution limit of neutron resonant spin-echo spectroscopy ($\sim 1\mu\text{eV}$, see below), and μSR experiments indicate magnetic order that persists much longer than the muon lifetime ($\sim 2\mu\text{sec}$). At temperatures of order 2 K, which includes

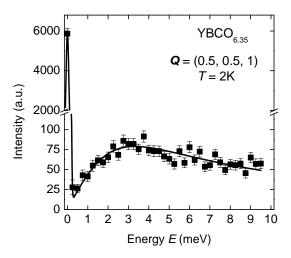


Figure 1. Magnetic neutron scattering function of YBCO_{6.35} at T = 2 K and $\mathbf{Q} = (0.5, 0.5, 1)$, showing distinct quasielastic and inelastic components.

the temperature range in which the quantum oscillation experiments were carried out, the quasielastic peak can therefore be regarded as a signature of static magnetic order. The two-component form of the magnetic spectrum is common to all three samples studied here‡.

In order to determine the spatial character of the magnetic correlations, we have performed constant-energy scans through the low-energy spin excitation spectrum. Figure 2 shows a comparison of constant-energy scans for $E=3\,\mathrm{meV}$ along the inplane crystallographic directions a^* and b^* for YBCO_{6.45}, YBCO_{6.35}, and YBCO_{6.3}. Note that these are raw data, without any background subtraction. Scans through the quasielastic peak are of lower quality because they are superposed by a background due to incoherent scattering from the sample and the sample mount, but the scan profiles are nearly identical [15]. Clearly, the magnetic response of all three samples shows a pronounced in-plane anisotropy. The cuts through the YBCO_{6.45} spectrum (Fig. 2a,b) demonstrate that the anisotropic intensity distribution is a consequence of two incommensurate peaks that are symmetrically displaced from \mathbf{Q}_{AFM} along a^* , whereas the distribution is commensurate along b^* . For YBCO_{6.35} the anisotropy is qualitatively similar, but less pronounced (Fig. 2c,d), and it is further reduced for YBCO_{6.3} (Fig. 2e,f). Note that even in this latter case we can rule out any influence of the instrumental resolution on the anisotropic peak profile§. Although the splitting

 $[\]ddagger$ For YBCO_{6.3} and YBCO_{6.35}, both commensurate quasielastic reflections centered at integer L and incommensurate peaks with continuous L-dependence characteristic of two-dimensional magnetic order are detected. Both sets of reflections exhibit a similar temperature dependence.

[§] The full-width-at-half-maximum of the elastic resolution function was determined at $\mathbf{Q}_{AFM} = (0.5, 0.5, 1)$ using the $\lambda/2$ harmonic of the Bragg reflection (1 1 2) by removing the filters; it is $\sim (0.025 \pm 0.002)$ r.l.u. in the a^* - and $\sim (0.023 \pm 0.002)$ r.l.u. in the b^* -direction. The effective inelastic resolution is somewhat larger, but still much smaller than the width of the scan profiles both along a^* and b^* .

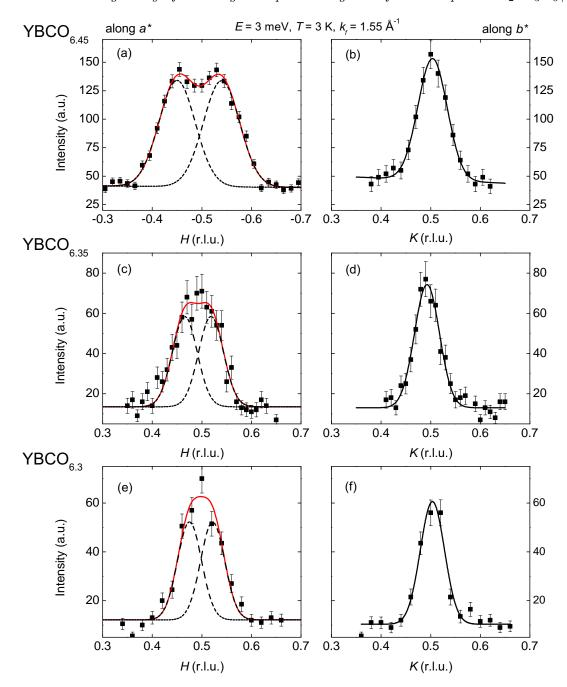


Figure 2. Constant-energy scans (raw data, without background correction) at $E=3\,\mathrm{meV}$ and $T=3\,\mathrm{K}$ along a^* and b^* for (a,b) YBCO_{6.45}, (c,d) YBCO_{6.35}, and (e,f) YBCO_{6.3}. The lines are single Gaussian (b^*) and double-Gaussian (a^*) profiles fitted to the data. The two incommensurate peaks symmetrically displaced from $\mathbf{Q}_{\mathrm{AFM}}$ along a^* are shown as dashed lines.

between the two incommensurate peaks in the a^* direction is no longer resolved for YBCO_{6.35} and YBCO_{6.35}, fits to two-Gaussian profiles with individual peak widths matching the one in the b^* direction provide excellent descriptions of the data (lines in Fig. 2). Together with the observation of a split profile for YBCO_{6.45} (Fig. 2a), this

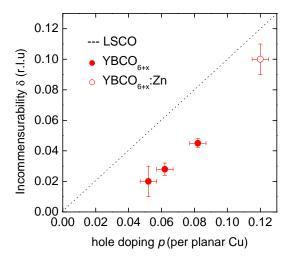


Figure 3. Doping dependence of the incommensurability δ (i.e. the displacement of the peaks from \mathbf{Q}_{AFM}) for an energy transfer of $E=3\,\mathrm{meV}$ at low temperatures, extracted from the fits in Fig. 2 (closed symbols). The open symbol denotes the incommensurability of the low-energy spin excitations for Zn-substituted YBCO_{6.6} (from [29]). For comparison, the linear δ-versus-p relation for LSCO is shown as a dashed line [11, 12].

indicates an incommensurability of the magnetic response that increases continuously with increasing hole content in the CuO₂ planes.

Figure 3 summarizes the doping dependence of the incommensurability δ in the three YBCO_{6+x} samples that exhibit static magnetic order. We have also included data obtained from a YBCO_{6.6} sample in which static incommensurate magnetic order was induced by substituting 2% of the Cu atoms by spinless Zn impurities [29]. It is instructive to compare these data to the doping dependence of δ in the LSCO family of cuprates, where the propagation vector of the incommensurate modulation of the spin system is along the Cu-O bond direction for $p \ge 0.05$, as it is in YBCO_{6+x} [11, 12]. However, δ is systematically lower in YBCO_{6+x} than it is in LSCO at the same p. While in LSCO a linear relationship between the incommensurability and the doping level $(\delta = p)$ is observed for $p \lesssim 0.12$, δ in YBCO_{6+x} extrapolates to zero as $p \to 0.04$ from above, close to the doping level at which the propagation vector switches from the Cu-O bond direction to the diagonal of a CuO₄ plaquette in LSCO [13, 14]. In contrast, we have not found any evidence for a 45° reorientation of the incommensurate modulation in YBCO_{6+x} in the doping range we have investigated. Possible origins of this materialsspecific behavior include exchange interactions between directly adjacent copper oxygen planes in the crystallographic unit cell (which is comprised of bilayer units in YBCO_{6+x} and a single-layer unit in LSCO), and the lower disorder in YBCO_{6+x} which allows metallic conduction at lower p than in LSCO. Calculations considering the impact of these factors in the framework of a model in which the magnetic incommensurability arises from spiral order are indeed consistent with the behavior we have observed [30].

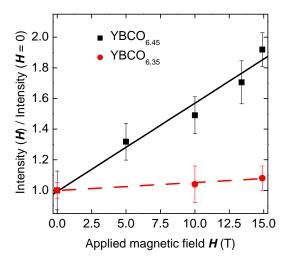


Figure 4. Magnetic field dependence of the elastic magnetic peak at $T = 2 \,\mathrm{K}$ for YBCO_{6.45} (reproduced from [18]) and YBCO_{6.35}. The data were normalized to the intensity at $\mathbf{H} = 0$.

3.2. Magnetic field dependence

As discussed in Section 1, we have shown that the intensity of the quasielastic peak in YBCO_{6.45} is strongly enhanced in an external magnetic field, while its shape is only weakly affected [18]. This effect is analogous to a similar phenomenology previously established in LSCO for $x \sim 1/8$ [31, 32, 33]. It is naturally explained as a consequence of a competition between SDW and d-wave superconducting phases, which coexist in YBCO_{6.45} for $\mathbf{H} = 0$ [34]. Since the magnetic field destabilizes d-wave superconductivity by orbital depairing, the SC order parameter is reduced, and the SDW order parameter consequently enhanced for $\mathbf{H} \neq 0$.

In order to further explore the validity of this scenario, we have extended our high-magnetic-field measurements to YBCO_{6.35}. Fig. 4 shows the **H**-dependence of the quasielastic peak intensity at $T=2\,\mathrm{K}$ for the two different doping levels. Whereas the peak intensity for YBCO_{6.45} increases linearly with increasing magnetic field [18], the magnetic intensity is field-independent within the error bar for YBCO_{6.35}. The field-independence is consistent with earlier observations on a twinned YBCO_{6.35}. The field-independence is consistent with earlier observations on a twinned YBCO_{6.35} with similar hole concentration [35] and on LSCO samples in which the SDW order is already well established for $\mathbf{H}=0$ [36]. It also fits well into a two-phase competition scenario in which the SDW phase fraction in YBCO_{6.35} is already close to 100% for $\mathbf{H}=0$.

3.3. Temperature dependence

3.3.1. Spin density wave We now address the temperature dependence of the spin correlations, beginning with the intensity of the quasielastic peak. Figure 5a shows the temperature dependence of the quasielastic peak intensity of YBCO_{6.35} measured on a conventional cold-neutron triple-axis spectrometer with energy resolution ~ 0.1 meV

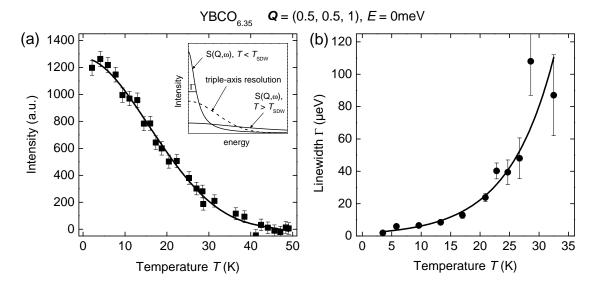


Figure 5. Intensity of the quasielastic peak in YBCO_{6.35} determined by conventional cold-neutron triple-axis spectrometry (a) and energy width (HWHM) of the same peak determined by resonant spin-echo spectroscopy (b) as a function of temperature. The lines are guides-to-the-eye. The inset shows a sketch of the Lorentzian lineshape of the quasielastic peak determined by spin-echo spectroscopy at different temperatures (solid lines) in relation to the Gaussian resolution of the triple-axis spectrometer (dashed line).

(half-width-at-half-maximum, HWHM). The data appear to show a SDW transition at a temperature of $T_{\rm SDW} \sim 40$ K. However, the rounding of the transition, which substantially exceeds the width of the SC transition in these samples ($\sim 2\text{--}4$ K), and the lack of saturation at low temperatures are unusual. Moreover, μ SR experiments indicate "spin freezing" transitions at much lower temperatures in this range of the phase diagram [15, 22, 37]. Similar observations have been reported for underdoped LSCO [38, 39].

In order to explore the origin of this behavior, we have carried out neutron resonant spin-echo measurements [28] with an energy resolution of $\sim 1~\mu \text{eV}$, which bridge the gap in energy scales between conventional neutron diffraction and μSR . The spin-echo profiles indicate that the quasielastic peak exhibits a Lorentzian lineshape with an intrinsic energy width (HWHM), Γ , that exceeds the resolution of the spin-echo instrument for $T \geq 5~\text{K}$ (Fig. 5b). Γ increases continuously with increasing temperature and exceeds the HWHM of the Gaussian resolution function of the triple-axis instrument for $T \geq 40~\text{K}$ (inset in Fig. 5a). These results show that the rounding observed in Fig. 5a is of dynamic origin, and not due to an inhomogeneous distribution of transition temperatures as one might have suspected. They also imply that the SDW transition suggested by Fig. 5a is actually a crossover whose specific form is determined by the energy window sampled by the experimental method. For comparison with the results of transport experiments and other experimental probes of the charge dynamics, it is nonetheless useful to monitor the strength of the quasi-static SDW correlations at $T \neq 0$,

which can be characterized by the crossover temperature $T_{\rm SDW}$ above which the width of the quasielastic peak exceeds the energy scale ~ 0.1 meV. We have therefore extracted this temperature from the data of Fig. 5a and analogous data collected for the other doping levels.

The diverging fluctuation time scale implied by the data of Fig. 5b is naturally explained as a consequence of the zero-temperature phase transition expected for a two-dimensional spin system with full spin-rotation symmetry. In this scenario, the intensity of the quasielastic peak for $T \to 0$ is proportional to the SDW order parameter. In contrast to the divergence of the correlation length expected for a T=0 phase transition, the width of the scattering profiles in momentum space (Fig. 2) saturates at low temperature. This may reflect either an inhomogeneous broadening of the profiles due to slight variation of doping levels across the large single-crystal array, or finite-size effects imposed by the random distribution of dopant atoms and/or the coexistence of SDW and SC phases. We note, however, that the two-component form of the scattering function shown in Fig. 1 is closely similar to the spectrum of an undoped two-dimensional square-lattice antiferromagnet at $T \neq 0$, where thermal fluctuations generate a finite, intrinsic correlation length [40, 41]. Possible origins for the intensity decrease of the inelastic component as $\omega \to 0$ in the low-temperature data of Fig. 1 include disorder-induced finite-size correlations and the intra-atomic spin-orbit coupling, which leads to anisotropy gaps in the spin-wave spectra of undoped cuprates [1].

3.3.2. Electronic liquid crystal At temperatures exceeding $T_{\rm SDW} \sim 40$ K, the quasielastic peak of Fig. 1 is no longer visible, but prominent low-energy incommensurate spin fluctuations persist. Since the incommensurability could not be resolved in most of the inelastic scattering profiles for $x \leq 0.35$, we have extracted the momentum widths (FWHM) of the profiles in the a^* and b^* directions, Δ_a and Δ_b , from scans like those shown in Fig. 2 at different temperatures. Whenever the incommensurate peak separation 2δ exceeded Δ_b , Δ_a was extracted from a two-Gaussian fit. Otherwise the a^* scan was fitted by a single Gaussian for the sake of simplicity. For either way of fitting, Δ_a is the difference of the H values for which the intensity drops to half of the maximum intensity.

Figure 6 shows the resulting widths Δ_a and Δ_b , corrected for the instrumental resolution. While Δ_b increases gradually upon heating, Δ_a decreases and continuously approaches Δ_b . The temperature dependence of Δ_a was therefore fitted by a polynomial function, while for Δ_b a simple linear fit was applied which accounts for the thermal broadening of the peaks. The point of intersection of these two curves marks $T_{\rm ELC}$, the onset temperature of the incommensurability. Above $T_{\rm ELC}$, both widths are nearly identical and increase in a parallel manner upon further heating.

In order to compare the three different samples directly, we have plotted the temperature dependence of the anisotropy, defined as the deviation from unity of the ratio of Δ_a and the linear fit of Δ_b (Fig. 7). While the low-temperature limit of the anisotropy decreases with decreasing hole concentration, reflecting the doping

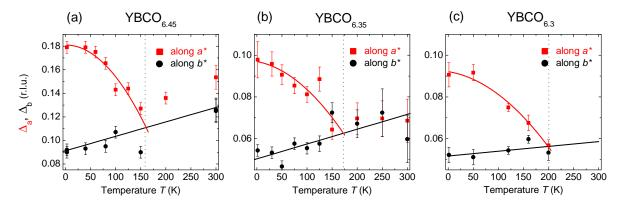


Figure 6. Temperature evolution of the effective momentum widths (FWHM) along the a and b directions of the spin excitation profiles at $E=3\,\mathrm{meV}$ for (a) YBCO_{6.45} (b) YBCO_{6.35}, and (c) YBCO_{6.3}. The widths were extracted from constant-energy scans, as shown in Fig. 2, and corrected for the instrumental resolution.

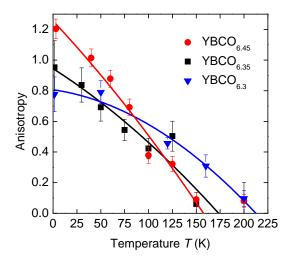


Figure 7. Comparison of the temperature-dependent anisotropy, Δ_a/Δ_b-1 , of the effective momentum widths Δ_a and Δ_b for $E=3\,\mathrm{meV}$ for the three different hole doping levels. The temperature for which the polynomial fit yields $\Delta_a/\Delta_b-1=0$ is defined as the ELC transition temperature T_{ELC} .

dependence of the incommensurability (Fig. 2), the temperature where $\Delta_a/\Delta_b - 1 \to 0$ increases with decreasing p.

The strong temperature dependence of the in-plane anisotropy of the spin fluctuations in all three samples and its appearance at a well-defined, doping dependent onset temperature confirms that this phenomenon arises from collective interactions between spins. The "Ising nematic" transition expected on general grounds for a two-dimensional incommensurate magnet [21, 42, 43, 44, 45], possibly associated with a "Pomeranchuk" instability of the Fermi surface [46, 47, 48], provides an interesting qualitative explanation of our observations, but a quantitative assessment of this scenario will have to await further theoretical progress. Meanwhile, it is interesting to compare our YBCO_{6+x} data to analogous observations on the Ba₂Fe_{2-x}(Co,Ni)_xAs₂

system, where a strong, doping dependent in-plane anisotropy of the spin excitations has also been found [49, 50]. In contrast to the cuprates, however, this anisotropy is temperature independent and can be associated with nesting features of the Fermi surface [50]. The SDW and ELC states in YBCO_{6+x}, which are observed in immediate vicinity of the Mott insulator, thus do not appear to be straightforwardly related to the more conventional SDW state in the iron pnictides.

4. Summary

Figure 8a summarizes the overall layout of the p-T phase diagram of underdoped YBCO_{6+x}. The SDW and ELC crossover lines established by our neutron scattering results are shown along with the previously determined phase boundaries for commensurate antiferromagnetism [22] and superconductivity [51]. At T=0, the SDW and SC phases coexist over some range of p. Our data are consistent with μ SR evidence of coexistence between magnetic order and superconductivity in this doping regime [22, 52], but μ SR does not contain information about the spatial character of the local magnetization. The neutron scattering data presented here demonstrate that the magnetic order coexisting with superconductivity is incommensurate. At the present time, they are insufficient to determine whether the coexistence is spatially uniform, as predicted by spiral models [17, 30], or spatially modulated in the form of stripes [16, 53] or spin vortex lattices [54]. In any case, unavoidable oxygen defects in the YBCO_{6+x} crystal lattice are expected to induce some degree of spatial inhomogeneity.

Both the SDW order parameter extracted from the intensity of the quasielastic peak as $T \to 0$ and the crossover temperature $T_{\rm SDW}$ that characterizes its onset at $T \neq 0$ are continuously reduced with increasing p. This indicates that the SDW phase boundary ends at a quantum critical point (QCP) at $p \sim 0.1$, close to the chemical composition YBCO_{6.5}. Further evidence for quantum criticality is derived from the scaling properties of the dynamical spin correlations of YBCO_{6.45} [55]. In line with this scenario, the scattering function at T = 0 exhibits a spin gap for p > 0.1 [56], but a dilute concentration of nonmagnetic impurities restores the SDW [29].

The low-p end of the incommensurate SDW regime is complicated by a confluence of several factors including the tetragonal-to-orthorhombic transition [26], the onset of appreciable effective interactions between CuO_2 bilayers ($\sim J_{\perp}\xi^2$, where $J_{\perp} \sim 0.02$ meV is the bare inter-bilayer interaction [1] and ξ is the intra-layer correlation length, which increases with decreasing p), and dopant-induced disorder, which may lead to the formation of local Cu^{2+} moments on the CuO chains for samples with low oxygen content [57]. Nonetheless, it is interesting to note that the onset of incommensurability in the spin correlations (Fig. 3) nearly coincides with the onset of superconductivity (Fig. 8). The YBCO_{6+x} system is less dominated by disorder than strongly underdoped LSCO [58] and thus provides an interesting complementary forum for future exploration of the interplay between spin and charge correlations close to the Mott insulating state.

In order to relate our low-temperature neutron scattering data to the results of the

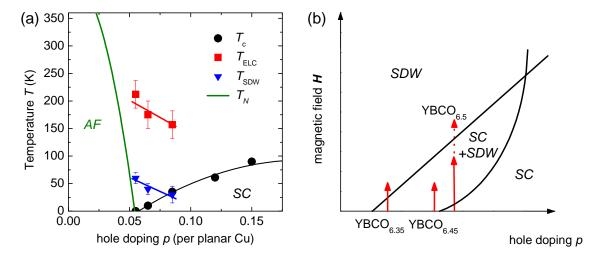


Figure 8. Magnetic phase diagram of underdoped YBCO_{6+x}. Panel (a) shows a p-T section of the phase diagram with the crossover temperatures $T_{\rm SDW}$ and $T_{\rm ELC}$ extracted from Figs. 5a (and similar data for other samples) and 7, respectively, along with the phase boundaries of commensurate antiferromagnetism [22] and superconductivity [51]. Panel (b) shows a schematic of a p- \mathbf{H} section of the phase diagram derived in a field-theoretical treatment of competing SDW and SC order parameters [34]. The control parameter in the field theory was heuristically identified with the doping level p. The field range covered by the data of Fig. 4 and the larger field range covered by the quantum oscillation experiments on YBCO_{6.5} samples are indicated by red arrows.

quantum oscillation experiments, we have schematically drawn the range of magnetic fields covered by our experiments on top of the zero-temperature phase diagram for coupled SDW and d-wave SC parameters derived from field theory [34] (Fig. 8b). Here, the control parameter in the field theory was heuristically identified with the hole concentration p, without claims to theoretical rigor or quantitative accuracy. Whereas YBCO_{6.35} appears to be near the SDW end of the coexistence regime, far away from the QCP, both our YBCO_{6.45} sample and the YBCO_{6.5} samples used in the quantum oscillation experiments are close to the QCP. The limited magnetic fields currently available for neutron scattering are incapable of promoting the electron system into the uniform SDW phase expected at high H, but sufficient to substantially increase the SDW order parameter in the coexistence regime. In models with uniform SDW-SC coexistence for $\mathbf{H} = 0$, this proceeds via a spatially periodic enhancement of the SDW order in the vicinity of magnetic vortices in the mixed state of the d-wave SC. It will be interesting to explore a possible relation between the spatially modulated SDW order and the series of field-induced transitions recently observed in the magnetic vortex lattice of optimally doped YBCO_{6+x} [59]. The much higher fields used for the quantum oscillation experiments are expected to bring the electron system of samples with doping levels near the zero-field QCP either close to the high-field boundary of the SDW-SC coexistence range or into the uniform SDW phase (Fig. 8b). An extrapolation of our low-field measurements of the SDW order parameter of YBCO_{6.45} to $\mathbf{H} = 50 \text{ T}$

yields $\sim 0.13\mu_B$ per Cu ion [18], comparable to the zero-field sublattice magnetization of stripe-ordered Nd- or Eu-substituted LSCO, where recent photoemission experiments have uncovered evidence of a reconstructed Fermi surface [60, 61]. It is thus likely that a SDW reconstruction of the multiband Fermi surface of YBCO_{6.5} contributes to the formation of the small pockets observed in the quantum oscillation experiments. This conclusion is supported by recent quantitative assessments of the quantum oscillation data [19, 20]. It is interesting to note that the QCP indicated by our neutron scattering study coincides with the insulator-metal transition inferred from transport experiments in high magnetic fields [62, 63], and that the transport data indicate a critical divergence of the cyclotron mass at this doping level [63, 64]. A comprehensive explanation of the neutron-scattering and quantum-oscillation data therefore requires a transition from "SDW insulator" to "SDW metal" at high fields [65], for which there is thus far no direct experimental evidence.

Going back to the zero-field phase diagram of Fig. 8a, we note that the ELC onset temperature also increases with decreasing p, such that the ELC and SDW crossover lines are nearly parallel. In view of the minute size ($\sim 0.5\%$ for YBCO_{6.35}) and opposite doping trend of the orthorhombic distortion of the crystal structure [26, 66], this observation supports our contention [15] that the anisotropy is not a simple consequence of the crystal symmetry [67], but arises spontaneously from many-body interactions between spins. The ELC onset temperature is substantially lower than the onset of the "charge pseudogap" detected by infrared spectroscopy [25, 68, 69], which at these doping levels is well above room temperature. However, it coincides with the onset of signatures of phase-incoherent superconductivity in the infrared spectra of YBCO_{6+x} samples from the same batch as ours [69]. The theoretical description of the subtle interplay between superconducting and spin correlations for $T \sim T_{\rm ELC}$ is an interesting subject of further investigation, as is the relationship between the ELC phenomenon reported here and the spontaneous onset of in-plane anisotropies in dc resistivity [66] and Nernst effect [24] measurements. While the temperature evolution of the in-plane resistivity anisotropy [66] is in good qualitative agreement with the anisotropy of the spin dynamics shown in Fig. 7, corresponding Nernst-effect data are not yet available for the doping levels investigated here.

Finally, it will be important to follow the ELC crossover line to higher doping levels, where the SDW phase is no longer present at T=0. For YBCO_{6.6} ($p\sim0.12$), the spin excitation spectrum exhibits a gap in the superconducting state at T=0 [56]. Weak low-energy spin excitations are present above T_c , but their temperature dependence has not yet been studied in detail. The intensity of higher-energy excitations with $E\sim30$ meV, however, shows a strong upturn upon cooling below ~150 K [70], in qualitative agreement with transport [66, 24] and infrared [69] data. Taken together, these results suggest that the ELC phenomenon persists at least up to $p\sim0.12$. It will be interesting to explore the relationship between this transition and the "spin pseudogap" detected by nuclear magnetic resonance [71], as well as the magnetic reflections with $\mathbf{Q}=0$ detected by elastic neutron scattering [72, 73] in this doping regime.

Acknowledgements

We thank O. Sushkov, G. Khaliullin, C. Bernhard, Ch. Niedermayer, A. Dubroka, Y. Pashkevich, D. Inosov, and Y. Li for discussions, S. Lacher, B. Baum and H. Wendel for their help in sample preparation, C. Busch and H. Bender for technical support, and C. Stefani and R. Dinnebier for determining the lattice parameters using X-ray powder diffraction. We acknowledge financial support by the DFG under Grant No. FOR538.

References

- Tranquada J M, Shirane G, Keimer B, Shamoto S and Sato M 1989 Neutron scattering study of magnetic excitations in YBa₂Cu₃O_{6+x} Phys. Rev. B 40 4503
- [2] Coldea R, Hayden S M, Aeppli G, Perring T G, Frost C D, Mason T E, Cheong S-W and Fisk Z 2001 Spin Waves and Electronic Interactions in La₂CuO₄ Phys. Rev. Lett. 86 5377
- [3] Proust C, Boaknin E, Hill R W, Taillefer L and Mackenzie A P 2002 Heat Transport in a Strongly Overdoped Cuprate: Fermi Liquid and a Pure d-Wave BCS Superconductor Phys. Rev. Lett. 89 147003
- [4] Nakamae S, Behnia K, Mangkorntong N, Nohara M, Takagi H, Yates S J C and Hussey N E 2003 Electronic ground state of heavily overdoped nonsuperconducting $La_{2-x}Sr_xCuO_4$ *Phys. Rev.* B **68** 100502(R)
- [5] Vignolle B, Carrington A, Cooper R A, French M M J, Mackenzie A P, Jaudet C, Vignolles D, Proust C and Hussey N E 2008 Quantum oscillations in an overdoped high- T_c superconductor Nature 455 952
- [6] Doiron-Leyraud N, Proust C, LeBoeuf D, Levallois J, Bonnemaison J-B, Liang R, Bonn D A, Hardy W N and Taillefer L 2007 Quantum oscillations and the Fermi surface in an underdoped high-T_c superconductor Nature 447 565
- [7] LeBoeuf D et al 2007 Electron pockets in the Fermi surface of hole-doped high- $T_{\rm c}$ superconductors Nature 440 533
- [8] Yelland E A, Singleton J, Mielke C H, Harrison N, Balakirev F F, Dabrowski B and Cooper J R 2008 Quantum Oscillations in the Underdoped Cuprate YBa₂Cu₄O₈ Phys. Rev. Lett. 100 047003
- [9] Bangura A F et al 2008 Small Fermi Surface Pockets in Underdoped High Temperature Superconductors: Observation of Shubnikov-de Haas Oscillations in YBa₂Cu₄O₈ Phys. Rev. Lett. 100 047004
- [10] Sebastian S E, Harrison N, Palm E, Murphy T P, Mielke C H, Liang R, Bonn D A, Hardy W N and Lonzarich G G 2008 A multi-component Fermi surface in the vortex state of an underdoped high- T_c superconductor *Nature* **454** 200
- [11] Yamada K et al 1998 Doping dependence of the spatially modulated dynamical spin correlations and the superconducting-transition temperature in $\text{La}_{2-x}\text{Sr}_x\text{CuO}_4$ Phys. Rev. B 57 6165
- [12] Fujita M, Yamada K, Hiraka H, Gehring P M, Lee S H, Wakimoto S and Shirane G 2002 Static magnetic correlations near the insulating-superconducting phase boundary in La_{2-x}Sr_xCuO₄ Phys. Rev. B 65 064505
- [13] Wakimoto S et al 1999 Observation of incommensurate magnetic correlations at the lower critical concentration for superconductivity in $\text{La}_{2-x}\text{Sr}_x\text{CuO}_4$ (x=0.05) Phys. Rev. B **60** R769
- [14] Wakimoto S et al 2000 Direct observation of a one-dimensional static spin modulation in insulating La_{1.95}Sr_{0.05}CuO₄ Phys. Rev. B 61 3699
- [15] Hinkov V, Haug D, Fauqué B, Bourges P, Sidis Y, Ivanov A, Bernhard C, Lin C T and Keimer B 2008 Electronic Liquid Crystal State in the High-Temperature Superconductor YBa₂Cu₃O_{6.45} Science 319 597
- [16] Kivelson S A, Bindloss I P, Fradkin E, Oganesyan V, Tranquada J M, Kapitulnik A and Howald

- C 2003 How to detect fluctuating stripes in the high-temperature superconductors *Rev. Mod. Phys.* **75** 1201
- [17] Kotov N V and Sushkov O P 2005 Theory of anisotropic hopping transport due to spiral correlations in the spin-glass phase of underdoped cuprate superconductors *Phys. Rev.* B 72 184519
- [18] Haug D et al 2009 Magnetic-Field-Enhanced Incommensurate Magnetic Order in the Underdoped High-Temperature Superconductor YBa₂Cu₃O_{6.45} Phys. Rev. Lett. 103 017001
- [19] Harrison N 2009 Spin-Density Wave Fermi Surface Reconstruction in Underdoped YBa₂Cu₃O_{6+x} Phys. Rev. Lett. **102** 206405
- [20] Sebastian S E, Harrison N, Goddard P A, Altarawneh M M, Mielke C H, Liang R, Bonn D A, Hardy W N, Andersen O K and Lonzarich G G 2010 Compensated electron and hole pockets in an underdoped high-T_c superconductor Phys. Rev. B 81 214524
- [21] Kivelson S A, Fradkin E and Emery V J 1998 Electronic liquid-crystal phases of a doped Mott insulator *Nature* **393** 550
- [22] Coneri F, Sanna S, Zheng K, Lord J and De Renzi R 2010 Magnetic states of lightly hole-doped cuprates in the clean limit as seen via zero-field muon spin spectroscopy *Phys. Rev.* B 81 104507
- [23] Wang Y, Li L and Ong N P 2006 Nernst effect in high- T_c superconductors *Phys. Rev.* B **73** 024510
- [24] Daou R et al 2010 Broken rotational symmetry in the pseudogap phase of a high- T_c superconductor Nature 463 519
- [25] Timusk T and Statt B 1999 The pseudogap in high-temperature superconductors: an experimental survey Rep. Prog. Phys. 62 61
- [26] Jorgensen J D, Veal B W, Paulikas A P, Nowicki L J, Crabtree G W, Claus H and Kwok W K 1990 Structural properties of oxygen-deficient YBa₂Cu₃O_{7-δ} Phys. Rev. B 41 1863
- [27] Liang R, Bonn D A and Hardy W N 2006 Evaluation of CuO_2 plane hole doping in $YBCO_{6+x}$ single crystals *Phys. Rev.* B **73** 180505(R)
- [28] Bayrakci S P, Keller T, Habicht K and Keimer B 2006 Spin-Wave Lifetimes Throughout the Brillouin Zone Science 312 1926
- [29] Suchaneck A et al 2010 Incommensurate Magnetic Order and Dynamics Induced by Spinless Impurities in YBa₂Cu₃O_{6.6} Phys. Rev. Lett. 105 037207
- [30] Sushkov O P 2009 Spin spirals in underdoped $La_{2-x}Sr_xCuO_4$ and $YBa_2Cu_3O_{6+y}$: Differences and similarities *Phys. Rev.* B **79** 174519
- [31] Katano S, Sato M, Yamada K, Suzuki T and Fukase T 2000 Enhancement of static antiferromagnetic correlations by magnetic field in a superconductor $\text{La}_{2-x}\text{Sr}_x\text{CuO}_4$ with $x=0.12~Phys.~Rev.~B~\mathbf{62}~\text{R14677}$
- [32] Lake B et al 2002 Antiferromagnetic order induced by an applied magnetic field in a high-temperature superconductor Nature 415 299
- [33] Khaykovich B, Wakimoto S, Birgeneau R J, Kastner M A, Lee Y S, Smeibidl P, Vorderwisch P and Yamada K 2005 Field-induced transition between magnetically disordered and ordered phases in underdoped $\text{La}_{2-x}\text{Sr}_x\text{CuO}_4$ Phys. Rev. B **71** 220508(R)
- [34] Demler E, Sachdev S and Zhang Y 2001 Spin-Ordering Quantum Transitions of Superconductors in a Magnetic Field Phys. Rev. Lett. 87 067202
- [35] Stock C, Buyers W J L, Rule K C, Chung J-H, Liang R, Bonn D and Hardy W N 2009 Magnetic field resonantly enhanced free spins in heavily underdoped YBa₂Cu₃O_{6+x} Phys. Rev. B 79 184514
- [36] Chang J et al 2008 Tuning competing orders in La_{2-x}Sr_xCuO₄ cuprate superconductors by the application of an external magnetic field Phys. Rev. B 78 104525
- [37] Niedermayer C, Bernhard C, Blasius T, Golnik A, Moodenbaugh A and Budnick J I 1998 Common Phase Diagram for Antiferromagnetism in La_{2-x}Sr_xCuO₄ and Y_{1-x}Ca_xBa₂Cu₃O₆ as Seen by Muon Spin Rotation *Phys. Rev. Lett.* 80 3843

- [38] Sternlieb B J et al 1990 Muon-spin-relaxation and neutron-scattering studies of magnetism in single-crystal La_{1.94}Sr_{0.06}CuO₄ Phys. Rev. B **41** 8866
- [39] Keimer B et al 1992 Magnetic excitations in pure, lightly doped, and weakly metallic La₂CuO₄ Phys. Rev. B 46 14034
- [40] Auerbach A and Arovas D P 1988 Spin Dynamics in the Square-Lattice Antiferromagnet Phys. Rev. Lett. 61 617
- [41] Katanin A A and Sushkov O P 2010 Quasielastic neutron scattering from two dimensional antiferromagnets at a finite temperature arXiv:1007.3722
- [42] For a review, see Vojta M 2009 Lattice symmetry breaking in cuprate superconductors: stripes, nematics, and superconductivity Adv. Phys. 58 699
- [43] Kee H-Y, Kim E H and Chung C-H 2003 Signatures of an electronic nematic phase at the isotropic-nematic phase transition *Phys. Rev.* B **68** 245109
- [44] Huh Y and Sachdev S 2008 Renormalization group theory of nematic ordering in d-wave superconductors Phys. Rev. B 78 064512
- [45] Sun K, Lawler M J and Kim E-A 2010 Spin-Charge Interplay in Electronic Liquid Crystals: Fluctuating Spin Stripe Driven by Charge Nematic Ordering *Phys. Rev. Lett.* **104** 106405
- [46] Halboth C J and Metzner W 2000 d-Wave Superconductivity and Pomeranchuk Instability in the Two-Dimensional Hubbard Model Phys. Rev. Lett. 85 5162
- [47] Yamase H and Kohno H 2000 Possible Quasi-One-Dimensional Fermi Surface in $La_{2-x}Sr_xCuO_4$ J. Phys. Soc. Japan **69** 332
- [48] Yamase H 2009 Spontaneous Fermi surface symmetry breaking in bilayer systems Phys. Rev. B 80 115102
- [49] Lester C, Chu J-H, Analytis J G, Perring T G, Fisher I R and Hayden S M 2010 Dispersive spin fluctuations in the nearly optimally doped superconductor $Ba(Fe_{1-x}Co_x)_2As_2$ (x = 0.065) Phys. Rev. B 81 064505
- [50] Park J T, Inosov D S, Yaresko A, Graser S, Sun D L, Bourges Ph, Sidis Y, Li Y, Kim J-H, Haug D, Ivanov A, Hradil K, Schneidewind A, Link P, Faulhaber E, Glavatskyy I, Lin C T, Keimer B, Hinkov V 2010 Symmetry of spin excitation spectra in the tetragonal paramagnetic and superconducting phases of 122-ferropnictides arXiv:1007.3722
- [51] Liang R, Bonn D A, Hardy W N and Broun D 2005 Lower Critical Field and Superfluid Density of Highly Underdoped YBa₂Cu₃O_{6+x} Single Crystals *Phys. Rev. Lett.* **94** 117001
- [52] Miller R I, Kiefl R F, Brewer J H, Callaghan F D, Sonier J E, Liang R, Bonn D A and Hardy W 2006 Coexistence of magnetism and superconductivity in ultraclean underdoped YBa₂Cu₃O_{6.37} Phys. Rev. B 73 144509
- [53] Berg E, Fradkin E, Kim E-A, Kivelson S A, Oganesyan V, Tranquada J M and Zhang S C 2007 Dynamical Layer Decoupling in a Stripe-Ordered High-T_c Superconductor Phys. Rev. Lett. 99 127003
- [54] Fine B V 2007 Magnetic vortices instead of stripes: Another interpretation of magnetic neutron scattering in lanthanum cuprates *Phys. Rev.* B **75** 060504(R)
- [55] Hinkov V et al 2010 unpublished data
- [56] Fong H F, Bourges P, Sidis Y, Regnault L P, Bossy J, Ivanov A, Milius D L, Aksay I A and Keimer B 2000 Spin susceptibility in underdoped YBa₂Cu₃O_{6+x} Phys. Rev. B 61 14773
- [57] Kadowaki H, Nishi N, Yamada K, Takeya H, Takei H, Shapiro S M and Shirane G 1988 Successive magnetic phase transitions in tetragonal YBCO_{6+x} Phys. Rev. B 37 7932
- [58] Chen W, Khaliullin G and Sushkov O P 2009 Coulomb disorder effects on angle-resolved photoemission and nuclear quadrupole resonance spectra in cuprates Phys. Rev. B 80 094519
- [59] White J S et al 2009 Fermi Surface and Order Parameter Driven Vortex Lattice Structure Transitions in Twin-Free YBa₂Cu₃O₇ Phys. Rev. Lett. 102 097001
- [60] Chang J et al 2008 Electronic structure near the 1/8-anomaly in La-based cuprates New J. Phys. 10 103016
- [61] Zabolotnyy V B et al 2009 Evidence for Fermi surface reconstruction in the static stripe phase

- of $La_{1.8-x}Eu_{0.2}Sr_xCuO_4$, x = 1/8 Europhys. Lett. **86** 47005
- [62] Sun X F, Segawa K and Ando Y 2004 Metal-to-Insulator Crossover in YBa $_2$ Cu $_3$ O $_y$ Probed by Low-Temperature Quasiparticle Heat Transport *Phys. Rev. Lett.* **93** 107001
- [63] Sebastian S E, Harrison, Altarawneh M M, Mielke C H, Liang R, Bonn D A, Lonzarich G G 2010 Metal-insulator quantum critical point beneath the high T_c superconducting dome Proc. Natl. Acad. Sci. U.S.A. 107 6175
- [64] Norman M R, Lin J and Millis A J 2010 Lifshitz transition in underdoped cuprates Phys. Rev. B 81 180513(R)
- [65] Sachdev S 2010 Quantum phase transitions of antiferromagnets and the cuprate superconductors arXiv:1002.3823
- [66] Ando Y, Segawa K, Komiya S and Lavrov A N 2002 Electrical Resistivity Anisotropy from Self-Organized One Dimensionality in High-Temperature Superconductors *Phys. Rev. Lett.* 88 137005
- [67] Singh D J and Mazin I I 2010 Experimental evidence for nematic order of cuprates in relation to lattice structure arXiv:1007.0255
- [68] Yu L, Munzar D, Boris A V, Yordanov P, Chaloupka J, Wolf T, Lin C T, Keimer B and Bernhard C 2008 Evidence for Two Separate Energy Gaps in Underdoped High-Temperature Cuprate Superconductors from Broadband Infrared Ellipsometry it Phys. Rev. Lett. 100 177004
- [69] Dubroka A et al 2010 Evidence of precursor superconductivity as high as 180 K from infrared spectroscopy preprint
- [70] Hinkov V, Bourges P, Pailhès S, Sidis Y, Ivanov A, Frost C D, Perring T G, Lin C T, Chen D P and Keimer B 2007 Spin dynamics in the pseudogap state of a high-temperature superconductor Nature Phys. 3 780
- [71] For a review, see Alloul H, Bobroff J, Gabay M and Hirschfeld P J 2009 Defects in correlated metals and superconductors Rev. Mod. Phys. 81 45
- [72] Fauqué B, Sidis Y, Hinkov V, Pailhès S, Lin C T, Chaud X and Bourges P 2006 Magnetic Order in the Pseudogap Phase of High-T_c Superconductors Phys. Rev. Lett. 96 197001
- [73] Mook H A, Sidis Y, Fauqué B, Balédent V and Bourges P 2008 Observation of magnetic order in a superconducting YBa₂Cu₃O_{6.6} single crystal using polarized neutron scattering it *Phys.* Rev. B 78 020506