Far Ultraviolet Spectroscopy of Seven Nova-Like Variables

Trisha Mizusawa

Dept. of Astronomy and Astrophysics, Villanova University, Villanova, PA 19085, email: trisha.Mizusawa@villanova.edu

Jason Merritt

Dept. of Astronomy and Astrophysics, Villanova University, Villanova, PA 19085, email: jason.meritt@villanova.edu

Ronald-Louis Ballouz

Dept. of Astronomy and Astrophysics, Villanova University, Villanova, PA 19085, email: ronald-louis.ballouz@villanova.edu

Michael Bonaro

Dept. of Astronomy and Astrophysics, Villanova University, Villanova, PA 19085, email: michael.bonaro@villanova.edu

Sean Foran

Dept. of Astronomy and Astrophysics, Villanova University, Villanova, PA 19085, email: sean.foran@villanova.edu

Christopher Plumberg

Dept. of Astronomy and Astrophysics, Villanova University, Villanova, PA 19085, and Eastern University, Dept. of Physical Science, St.Davids, PA 19087, email: astrophysicist87@gmail.com

Heather Stewart

Dept. of Astronomy and Astrophysics, Villanova University, Villanova, PA 19085, email: heather.stewart@villanova.edu

Trayer Wiley

Dept. of Astronomy and Astrophysics, Villanova University, Villanova, PA 19085, and Eastern University, Dept. of Physical Science, St.Davids, PA 19087, email: trayer3@gmail.com

Edward M. Sion

Dept. of Astronomy & Astrophysics, Villanova University, Villanova, PA 19085, e-mail: edward.sion@villanova.edu

ABSTRACT

We present the results of a multi-component synthetic spectral analysis of the archival far ultraviolet spectra of several key nova-like variables including members of the SW Sex, RW Tri, UX UMa and VY Scl subclasses: KR Aur, RW Tri, V825 Her, V795 Her, BP Lyn, V425 Cas and HL Aqr. Accretion rates as well as the possible flux contribution of the accreting white dwarf are included in our analysis. Except for RW Tri which has a reliable trigonometric parallax, we computed the distances to the nova-like systems using the method of Knigge (2006). Our analysis of seven archival IUE spectra of RW Tri at its parallax distance of 341 pc consistently indicates a low mass (~ $0.4 M_{\odot}$) white dwarf and an average accretion rate, $\dot{M} = 6.3 \times 10^{-9} M_{\odot}/yr$. For KR Aur, we estimate that the white dwarf has $T_{eff} = 29,000 \pm 2000$ K, log g = 8.4 and contributes 18% of the FUV flux while an accretion disk with accretion rate $\dot{M} = 3 \times 10^{-10}$ M_{\odot}/yr at an inclination of 41 degrees, contributes the remainder. We find that an accretion disk dominates the far UV spectrum of V425 Cas but a white dwarf contributes non-negligibly with approximately 18% of the FUV flux. For the two high state nova-likes, HL Aqr and V825 Her, their accretion disks totally dominate with $\dot{M}=1 \times 10^{-9} M_{\odot}/yr$ and $3 \times 10^{-9} M_{\odot}/yr$, respectively. For BP Lyn we find $\dot{M}=1\times 10^{-8} M_{\odot}/yr$ while for V795 Her, we find an accretion rate of $\dot{M}= 1 \times 10^{-10} M_{\odot}/yr$. We discuss the implications of our results for the evolutionary status of nova-like variables.

Subject Headings: Stars: cataclysmic variables, white dwarfs, Physical Processes: accretion, accretion disks

1. Introduction

Non-magnetic Cataclysmic variables (CVs) are short-period binaries in which a latetype, Roche-lobe-filling main-sequence dwarf transfers gas onto a rotating, accretion-heated white dwarf (WD). In a non-magnetic system, the white dwarf does not have a magnetic field strong enough to prevent the formation of an accretion disk. Hence, the gas carrying angular momentum is expected to accrete preferentially onto the equatorial latitudes of the white dwarf and spread rapidly with latitude Piro & Bildsten (2004); Balsara et al. (2009). For accretion rates below a critical threshold when the accretion flow would be so high (hot) that the accretion disk would become fully ionized (Shafter et al. 1986). This critical threshold (Cannizzo et al. 1982; Cannizzo & Wheeler 1984) is given by

 $\dot{\mathrm{M}}\mathrm{crit} = 1.38 \times 10^{16} r_{10}^{2.6} M_1^{-0.87} \mathrm{g/s}.$

For a dwarf nova, a thermal-viscous instability in the disk leads to repetitive (limit cyclelike) disk accretion events in which gravitational energy is released (the dwarf nova outburst) in a few days followed by weeks to months of lower level accretion (dwarf nova quiescence) before the disk builds up to trigger the next outburst. If a cataclysmic variable white dwarf accretes enough envelope mass, then every few thousand years to tens of thousands of years (depending upon the white dwarf mass and average accretion rate), a thermonuclear explosion occurs in the white dwarf's accreted envelope which is identified as the classical nova outburst.

However, there is a subclass of CVs, known as the nova-like variables, in which the mass-transfer rate tends to be higher and the light of the system is typically dominated by a very bright accretion disk (Warner 1995). The spectra of nova-like variables generally resemble those of classical novae (CNe) that have settled back to quiescence. Yet the nova-like variables have never had a recorded CN outburst, dwarf nova outburst or any outburst. Hence their evolutionary status is still unclear. They could be close to having their next CN explosion, or they may have had an unrecorded explosion, in the recent past. Their distribution of orbital periods covers a broad range above the upper boundary of the CV period gap. Within the CV period gap between orbital periods of two and three hours, very few CVs are found.

The nova-like variables comprise a number of subgroups with differing photometric and spectroscopic behavior. The various subclasses of nova-like variables are defined in Warner (1995). Some nova-likes (classified as the VY Sculptoris systems) exhibit the behavior of being in a high optical brightness state for most of the time, but unpredictably plummet into a deep low optical brightness state with little or no ongoing accretion. Then, just as unpredictably, their optical brightness returns to the high state (cf. Kafka & Honeycutt 2004 and references therein).

These precipitous drops in brightness are possibly related to the cessation of mass transfer from the K-M dwarf secondary star either by starspots that drift into position under the inner Lagrangian point, L1 (Livio & Pringle 1998) or irradiation feedback in which an inflated outer disk can modulate the mass transfer from the secondary by blocking its irradiation by the hot inner accretion disk region (Wu et al. 1995). Other nova-like systems, the UX UMa subclass, do not appear to exhibit low states but remain in a state of high accretion, sometimes referred to as dwarf novae stuck in permanent outburst (Warner 1995). It is widely assumed that the absence of dwarf novae outbursts in nova-likes is explained by their mass transfer rates being above the critical threshold where accretion rates are so high that the accretion disk is largely ionized, thus suppressing the viscous-thermal instability (the disk instability mechanism or DIM) which drives dwarf nova limit cycles (Shafter et al. 1986). However, in recent years, a number of authors (e.g., Borges & Baptista 2005; Baptista et al. 2007) have presented evidence questioning the validity of the disk instability mechanism.

Still another nova-like subclass, this one spectroscopically-defined, is the SW Sextantis stars, which display a multitude of observational characteristics: orbital periods between 3 and 4 hours, one third of the systems non-eclipsing and two-thirds showing deep eclipses of the WD by the secondary, single-peaked emission lines despite the high inclination, and high excitation spectral features including He II (4686) emission and strong Balmer emission on a blue continuum, high velocity emission S-waves with maximum blueshift near phase ~ 0.5 , delay of emission line radial velocities relative to the motion of the WD, and central absorption dips in the emission lines around phase $\sim 0.4 - 0.7$ (Rodríguez-Gil et al. 2007b). The white dwarfs in many, if not all, of these systems are suspected of being magnetic (Rodríguez-Gil et al. 2007a). Since these objects are found near the upper boundary of the period gap, their study is of critical importance to understanding CV evolution as they enter the period gap (Rodríguez-Gil et al. 2007a).

The time-averaged accretion rates of all subtypes of nova-like variables must be known in order to understand their secular evolution and to compare their accretion rates with each other and with the various classes of dwarf novae. These will in turn shed light on the evolutionary properties, including the possible relation to supersoft sources and Type Ia supernovae. In this paper, we use synthetic spectra of accretion disks and white dwarf photospheres to carry out analyses of the previously unmodeled far ultraviolet spectra of seven nova-like variables with a special focus on determining their accretion rates. Two of the best-observed nova-likes, KR Aur and RW Tri, each have relatively good quality FUV coverage. RW Tri in particular also has an accurate trigonometric parallax. These two objects together with V825 Her, V795 Her, BP Lyn, V425 Cas and HL Aqr represent three different subclasses of nova-like systems. Four of the systems, BP Lyn, V795 Her, HL Aqr and RW Tri, are also classified as SW Sextantis systems, while HL Aqr and RW Tri are also classified as UX UMa systems. Two of the nova-like systems, KR Aur and V425 Cas, are classified as VY Sculptoris systems. We briefly describe their presently known overall properties.

1.1. KR Aur

This nova-like system is classified as a VY Scl subtype with high states at magnitude 12.7 and the deepest low state being 17.9 (Ritter & Kolb 2003, Edition 7.12). The system underwent a deep minimum during 1994-95 when optical spectra revealed emission lines possibly indicative of a disk still being present (Antov et al. 1996). The minimum lasted eight months. However, usually the system brightness is magnitude 12 to 14 with 13.5 being the most typical brightness. KR Aur is one of six out of 23 VY Scl nova-likes which have negative superhumps. Negative superhumps may arise when a disk becomes tilted due to intense radiation from a very hot white dwarf and thus could be an indirect indicator of nuclear burning (Kozhevnikov 2007). The other systems with negative superhumps are V442 Oph, DW UMa, TT Ari and V751 Cyg. The orbital inclination is low with an upper limit of 38 degrees and a lower limit of 10 degrees (Ritter & Kolb 2003). The orbital period is 0.1628 days. The white dwarf masss has been estimated to be in the range of 0.59 to 0.17 M_{\odot} (Ritter & Kolb 2003).

1.2. RW Tri

This very bright eclipsing nova-like variable (V = 12.5) is classified as both an SW Sex star and a UX UMa system since it never been observed to go into a low brightness state. It has an accurate Hubble FGS trigonometric parallax of $341\frac{1}{+}38\pm41$] pc (McArthur et al. 1999), and a moderately high orbital inclination of 70.5 ± 2.5 degrees (Smak 1995b). The component masses given in (Ritter & Kolb (2003); update 7.12) are $M_{wd} = 0.45\pm0.15 M_{\odot}$ and a secondary mass of $0.63\pm0.1 M_{\odot}$ while Poole et al.(2003) found $M_{wd} = 0.55\pm0.15 M_{\odot}$.

1.3. V825 Her

This thick disk object, discovered as PG 1717+413, is a luminous, nova-like CV classified as a UX UMa-type nova-like variable (Ferguson et al. 1984; Ringwald et al. 2005), as though it were a dwarf nova stuck in outburst continuously. There is no evidence of coherent optical pulsations expected for a magnetic accretor and only very weak He II, whereas He II is typically strong in magnetic CVs. No physical parameters were previously determined for V825 Her (Ritter & Kolb 2003). Its white dwarf mass, orbital inclination and accretion rate are unknown. Ringwald et al. (2005) reported no spectroscopic trace of the secondary star in their optical spectra thus suggesting relatively high luminosity and mass transfer rate.

1.4. V795 Her

V795 Her is an SW Sex-subtype nova-like variable (Casares et al. 1996) which has an uncertain classification as an intermediate polar (it shows a coherent X-ray period which could be from a non-synchronously spinning, magnetized white dwarf and is a strong X-ray source). It exhibits a highly variable line spectrum with a periodicity seen in IUE spectra (4.8 hours) that was mistakenly identified with its orbital period and a continuum steeply rising toward short wavelengths. The correct orbital period appears to be 2.6 hours. (Rosen et al. 1998) found the 2.6 hour orbital signature in the UV lines detected on HST FOS time series spectra. Nevertheless, there is still some uncertainty associated with the origin of both detected periodicities. No eclipses have been observed. There is possibly a P Cygni profile at C IV.

1.5. BP Lyn

BP Lyn (PG0859+4150) is a low inclination SW Sex-type nova-like variable where the white dwarf primary is not eclipsed by the secondary star (Hoard & Szkody 1996). There is a shallow V-shaped eclipse suggesting an eclipse of a hot spot in the system around 0.9 phase. There are high excitation emission lines and the high Balmer lines have broad absorption wings, characteristic of an optically thick accretion disk. The H-alpha emission line radial velocity lags the expected position for the location of the accretion disk at phase 0.4-0.5. Most of the radiation appears to emanate from the opposite side of the disk from the hot spot location. (Hoard & Szkody 1996) invoke an enhanced thickness line absorption region at the edge of the disk at phases 0.6 to 0.9.

1.6. V425 Cas

V425 Cas is a VY Scl-type nova-like variable viewed at low inclination (Ritter & Kolb 2003). Its FUV flux level and absence of P Cygni profiles indicate that V425 Cas was in an intermediate brightness state when it was observed with the IUE telescope (Szkody 1985). The IUE FES optical magnitude at the time of the IUE observation (see below) was V = 16 while in its deepest low state V425 Cas has V = 18, thus confirming the intermediate state. Kato (2001) discovered large amplitude oscillations with a 2.65 day period which they attribute to suppression of a disk instability by irradiation. If the variation were really due to a dwarf nova type instability, then this object could be transitional between a VY Scl system and an ultra-short outburst period dwarf nova. If that were the case, this would be the

shortest recurrence time for dwarf nova outbursts ever seen in an H-rich CV citepHunger85.

1.7. HL Aqr

HL Aqr (PHL227) is a UX UMa-type nova-like variable (Downes et al. 1995) with a highly variable optical spectrum and is also classified as a SW Sextantis member. It has a reddening value E(B-V) = 0.05, but the white dwarf mass and accretion rate are unknown. Rodríguez-Gil et al. (2007b) estimate that HL Aqr has an orbital inclination in the range 19? < i < 27?, which is much lower than that of the emission-dominated, non-eclipsing SW Sex stars ($i \sim 60-70$). This suggests the possibility of many low-inclination nova-likes actually being SW Sex stars, but with a very different spectroscopic appearance as they show significant absorption rather than being emission line-dominated (Rodríguez-Gil et al. 2007a). HL Aqr is a virtual spectroscopic twin of V3885 Sgr (Haefner & Schoembs (1987) and references therein). It shows pronounced irregular variations and coherent rapid oscillations with a period of 19.6 s.

In order to constrain the synthetic spectral fitting and try to reduce the number of free parameters, we carried out a thorough search of the published literature for the most accurately known system parameters. This included the compilations in Ritter & Kolb (2003) and the Goettingen CV Cat website as well as publications documented in the Astrophysics Data Service. The most critical parameter for the model fitting, the distance, is one of the least known. Unlike dwarf novae which reveal a correlation between their absolute magnitude at maximum and their orbital period, there is no such relation for the nova-likes. However, a new method (Knigge 2006) utilizing 2MASS JHK photometry and the observed properties of CV donor stars has proven useful for constraining nova-like distances. At present, this is the only reliable handle one has on nova-like distances although caution should be exercised because for some nova-like systems (e.g. TT Ari), the method appears to break down. For each system, we obtained the J,H,K apparent magnitudes from 2MASS photometry. For a given orbital period, Knigge (2006) provides absolute J, H and K magnitudes based upon his semi-empirical donor sequence for CVs. If it is assumed that the donor provides 100% of the light in J, H and K, then the distance is a strict lower limit. If the donor emits 33% of the light (the remainder being accretion light), then an approximate upper limit is obtained. The latter limit is a factor of 1.75 times the lower limit distance. The adopted distances used as constraints in the synthetic spectral fitting procedure are given in Table 1, where we list the adopted parameters for the orbital period (hours), the apparent V-magnitude, the inclination $i(\circ)$, the white dwarf mass (M_{\odot}) , the interstellar reddening, E(B-V), and the distance or distance range in parsecs.

2. Far Ultraviolet Spectroscopic Observations

All the spectral data obtained from the Multimission Archive at Space Telescope (MAST) IUE archive are in a high activity state, very near or at outburst. We restricted our selection to those systems with SWP spectra, with resolution of 5Å and a spectral range of 1170Å to 2000Å. All spectra were taken through the large aperture at low dispersion. When more than one spectrum with adequate signal-to-noise ratio was available, the spectra were co-added or the two best spectra were analyzed. In Table 2, an observing log of the IUE archival spectra is presented in which, by column: (1) lists the SWP spectrum number, (2) the aperture diameter, (3) the exposure time in seconds, (4) the date and time of the observation, (5) the continuum to background counts, and (6) the brightness state of the system. Transition refers to an intermediate state between the highest optical brightness state and the deepest low state.

The activity state corresponding to each spectrum was determined by examining the AAVSO light curves as well as the flux level of the IUE spectrum that typically made it obvious the spectrum was obtained in a high state or intermediate state. In the case of those systems not covered by the AAVSO, their activity state was assessed based upon either mean photometric magnitudes taken from the Ritter & Kolb (2003) catalogue or from IUE Fine Error Sensor (FES) measurements at the time of the IUE observation. The FES counts, when available, can be converted to optical magnitudes to help ascertain the brightness state at the time of the IUE observation. In addition, the presence of P-Cygni profiles, absorption lines, and a comparison with spectral data and flux levels of other systems during different activity states was also used to ascertain or confirm the brightness state of the system. The reddening of the systems was taken from estimates listed in the literature, usually determined from the strength of the 2200Å interstellar absorption feature if present. The three principal sources of reddening were the compilations of Verbunt (1987), La Dous (1991) and (Bruch & Engel 1994). The IUE spectra were de-reddened with the IUERDAF IDL routine UNRED.

3. Synthetic Spectral Fitting Models

We adopted model accretion disks from the optically thick disk model grid of Wade & Hubeny (1998). In these accretion disk models, the innermost disk radius, R_{in} , is fixed at a fractional white dwarf radius of $x = R_{in}/R_{wd} = 1.05$. The outermost disk radius, R_{out} , was chosen so that $T_{eff}(R_{out})$ is near 10,000K since disk annuli beyond this point, which are cooler zones with larger radii, would provide only a very small contribution to the mid and far UV disk flux, particularly the SWP FUV bandpass. The mass transfer rate is assumed to be the same for all radii.

System	\mathbf{P}_{orb} (hours)	V - Range	$i(^{\circ})$	$M_{wd} (M_{\odot})$	E(B-V)	$\mathbf{d}_{knigge} \; (\mathrm{pc})$
KR Aur	3.907	11.3 - 16.9	38 ± 10	0.59 ± 0.17	0.05	779 - 1362
RW Tri	5.57	12.5 - 15.6	70.5 ± 2.5	0.55 ± 0.15	0.10	204 - 357
V825 Her	4.944	14.1 -	-	-	-	380 - 665
V795 Her	2.598	12.7 - 16.9	-	-	-	115 - 202
BP Lyn	3.741	14.5 - 17.2	79.8 ± 5	-	-	251 - 440
V425 Cas	3.590	14.5 - 18	25 ± 9	0.86 ± 0.32	-	282 - 494
HL Aqr	3.25	13.4 - 13.6	18	-	0.05	174 - 304

 Table 1.
 Nova-Like System Parameters

Table 2. IUE Observing Log

System	SWP	t_{exp}	Disp.	Ap.	Date of Observation	State
KR Aur	13584	1920	LOW	Lg	1981-3-26	High
RW Tri	07915	9000	LOW	Lg	1980-2-11	High
RW Tri	10135	7500	LOW	Lg	1980-9-15	High
RW Tri	16037	5400	LOW	Lg	1982-1-13	High
RW Tri	16041	5000	LOW	Lg	1982-1-14	High
RW Tri	16064	7200	LOW	Lg	1982-1-18	High
RW Tri	17617	3000	LOW	Lg	1982-8-7	High
RW Tri	17621	3500	LOW	Lg	1982-8-7	High
V825 Her	17353	2400	LOW	Lg	1982-7-04	High
V795 Her	45334	3600	LOW	Lg	1992-8-13	High
BP Lyn	32940	7200	LOW	Lg	1988-2-18	High
V425 Cas	14735	6900	LOW	Lg	1981-8-12	Intermediate
HL Aqr	23325	3600	LOW	Lg	1984-6-24	High

Theoretical, high gravity, photospheric spectra were computed by first using the code TLUSTY (Hubeny 1988) to calculate the atmospheric structure and SYNSPEC (Hubeny & Lanz 1995) to construct synthetic spectra. We compiled a library of photospheric spectra covering the temperature range from 15,000K to 70,000K in increments of 1000 K, and a surface gravity range, log g = 7.0 - 9.0, in increments of 0.2 in log g.

After masking emission lines in the spectra, we determined separately for each spectrum, the best-fitting white dwarf-only models and the best-fitting disk-only models using IUEFIT, a χ^2 minimization routine. A χ^2 value and a scale factor were computed for each model fit. The scale factor, S, normalized to a kiloparsec and solar radius, can be related to the white dwarf radius R through: $F_{\lambda(obs)} = SH_{\lambda(model)}$, where $S = 4\pi R^2 d^{-2}$, and d is the distance to the source. For the white dwarf radii, we use the mass-radius relation from the evolutionary model grid of Wood (1995) for C-O cores. We combined white dwarf models and accretion disk models using a χ^2 minimization routine called DISKFIT. Using this method the bestfitting composite white dwarf plus disk model is determined on the basis of the minimum χ^2 value achieved, visual inspection of the model consistency with the continuum slope and Lyman Alpha region, and consistency of the scale factor-derived distance with the adopted Knigge (2006) distance for each system. Based upon formal error analyses carried out on synthetic spectral fitting of IUE spectra having comparable quality to the spectra studied here (e.g. Winter & Sion (2003)), we estimate that our accretion rates are accurate to within a factor of two to three.

3.1. KR Aur

Its two far UV spectra are dominated by absorption features due to metals with the strongest features due to N V (1240), Si III (1300), C II (1335), and Si IV (1400). Of the two SWP spectra, SWP 13584 has a slightly higher flux level and a better signal to noise. At the time the IUE spectra were taken, the system had an FES visual magnitude of 13.3 which is close to its most typical optical brightness of 13.5 but fainter than its highest brightness state at 12.5. There are no P Cygni profiles indicating wind outflow. We find that neither an accretion disk alone nor a white dwarf photosphere alone provides a satisfactory fit to the observed continuum slope and absorption spectrum of KR Aur. However, we found that a statistically significant improvement (lower χ^2) in the fitting was evident when we combined an accretion disk model with a white dwarf model. We find that the optimal combination for KR Aur consists of an accretion disk model with a white dwarf model with a white dwarf mass of 0.55 M_o, an inclination angle i = 41 degrees and an accretion rate of $3 \times 10^{-10} M_{\odot}/yr$ together with a white dwarf photosphere model with $T_{eff} = 29,000 \text{K} \pm 2000 \text{K}, \log g = 8$, for a distance of

204 pc. This best combination fit to the IUE spectrum of KR Aur is displayed in Fig. 1. In this fit, the accretion disk provides 82% of the FUV flux and the white dwarf contributes 18% of the flux.

3.2. RW Tri

Between February 1980 and August 1982, twelve far ultraviolet SWP spectra were obtained with the IUE. These spectra can be characterized by prominent emission lines of Lyman Alpha, N V (1240), Si IV (1400), and C IV (1550) with weaker emission components at C III (1175), O III (1590), and He II (1640). However, absorption features are also seen at Si II (1264), Si III (1303), Si IV (1393,1402), C II (1721) and unidentified absorption features at 1655Å, 1670Å, and 1710Å. The continuum flux level among the twelve spectra remains fairly constant. However, some of the spectra are quite noisy and thus unusable for our analysis. In Table 2, we list the IUE spectra suitable for our analysis, their exposure times, aperture size, dispersion, date of observation and the brightness state of the system at the time the IUE spectrum was obtained. On the basis of the seven most suitable IUE spectra for model analysis, we have found the best-fitting accretion disk models for the parallax distance of 340 pc to have inclination angles ranging from 60 degrees to 75 degrees, and in all seven spectra, a corresponding white dwarf mass of $0.4 M_{\odot}$. The accretion rate of RW Tri, averaged over the seven spectra, is $6 \times 10^{-9} M_{\odot}/yr$. The best-fitting solution to each IUE spectrum is displayed in Figs. 2a,b,c,d,e,f,g for spectra SWP07915, SWP10135, SWP16037, SWP16041, SWP16064, SWP17617, and SWP17621, respectively.

3.3. V825 Her

Fortunately, V825 Her has a usable IUE archival spectrum. This one spectrum reveals a FUV continuum with a continuum slope typical of nova-like variables in their high brightness state. There is very strong absorption in the SiV (1393, 1402) resonance lines with the components of the doublet blended into one deep absorption feature. In addition, the C IV doublet is seen in P Cygni structure indicating wind outflow when the IUE spectrum was obtained while C III (1175), N V (1238, 1240) are seen in weak absorption. Possible absorption at He II (1640) is difficult to discern from the noise level in the spectrum. We carried out accretion disk model fitting to its archival IUE spectrum. The range of distances to V825 Her (see Table 1) led us to adopt 500 pc. For this distance, we found that the best-fitting accretion disk model out of the entire Wade and Hubeny disk grid has a low mass white dwarf ($M_{wd} = 0.35M_{\odot}$), inclination of 18 degrees and an accretion rate of $3 \times 10^{-9}M_{\odot}/yr$.

This accretion disk fit is shown in figure 3.

3.4. V795 Her

The IUE line spectrum is dominated by absorption features at NV (1240), C IV (1550), Si III + O I (1300), C II (1335), possible O V (1371) Si IV (1393, 1402; both components resolved), possible He II (1640), N IV (1718), and Al III (1854, 1862). The IUE spectra have flux levels 25% lower than the flux level in HST FOS spectra of V795 Her. The white dwarf mass, orbital inclination, reddening, and accretion rate are unknown. Moreover, the spectra, to our knowledge, have never been analyzed with actual disk and photosphere models. For our adopted distance of 159 pc, we found the best-fitting accretion disk model to have $M_{wd} = 0.8M_{\odot}$, inclination i = 41 degrees, and $\dot{M} = 10^{-10}M_{\odot}/yr$. This best-fit disk model is displayed in Fig.4.

3.5. BP Lyn

The IUE line spectrum is dominated by a strong C III (1175) emission line and markedly variable absorption features at NV (1240), Si III + O I (1300), C II (1335), possible O V (1371) Si IV (1393, 1402; both components resolved), C IV (1548, 1551) some spectra in P Cygni structure; some spectra no C IV present), possible He II (1640), N IV (1718), and Al III (1854, 1862). The IUE spectrum itself (SWP32940) has a signal to noise ratio of about 3:1. In Fig. 5, we display our best-fitting optically thick steady state accretion disk model to BP Lyn's IUE spectrum and derive an accretion rate of $10^{-8}M_{\odot}/yr$ for our distance of 344 pc.

3.6. V425 Cas

The low flux level is consistent with an intermediate to low brightness state and definable continuum but the signal to noise is insufficient to identify any lines with certainty. There is a strong emission feature at 1660A and a possible emission feature at C IV (1550) but no line features are clearly identifiable. With our adopted distance of 278 pc, we find that the bestfitting accretion disk model corresponds to $M_{wd} = 0.8 \text{ M}_{\odot}$, i = 75 degrees, and an accretion rate $\dot{M} = 1 \times 10^{-10} M_{\odot}$. This best-fitting solution is displayed in Fig.6. Szkody (1990) using Williams & Ferguson (1982) models found $\dot{M} = 1 \times 10^{-9} M_{\odot}/\text{yr}$ while the Patterson (1984) P_{orb} versus \dot{M} relation yields $5 \times 10^{-10} M_{\odot}/\text{yr}$. Using the H β equivalent widths and Patterson's relation, $\dot{M} = 10^{-10} M_{\odot}/yr$, which is in agreement with our FUV-derived value.

3.7. HL Aqr

The FUV spectrum of this UX UMa system is characteristic of the UX UMa systems viewed at low orbital inclination. Strong wind absorption features of C IV (1550; in P Cygni structure), Si IV (1400) and N V (1240) are seen along with absorption due to C III (1175), Si III + O I (1300), C II (1335) and He II (1640). For the Knigge (2006) distance of 213 pc, our best-fitting disk model, shown in Fig.7, indicates a low mass white dwarf (~ $0.4M_{\odot}$), a low disk inclination angle of 18 degrees and an accretion rate of $1 \times 10^{-9} M_{\odot}/yr$.

In Table 3, we summarize the best-fitting parameters of this selected sample of nova-like variables where the entries by column are (1) the system name, (2) nova-like subclass, (3) white dwarf mass, (4) inclination angle, (5) the distance in pc, (6) best-fitting model distance in pc, (7) \dot{M} (M_{\odot} yr⁻¹), and (6) minimum χ^2 value.

4. Conclusions

For the VY Sculptoris nova-like KR Aur, we find that combinations of models consisting of a hot white dwarf and an optically thick accretion disk provides a significantly improved model fit to its FUV spectrum compared with fits utilizing an accretion disk alone or a white dwarf photosphere alone. The best-fitting model is a combination of a white dwarf with $T_{eff} = 29,000 \pm 2000$ K, log g = 8.4, contributing 18% of the FUV flux and an accretion disk with accretion rate $\dot{M}= 3 \times 10^{-10} M_{\odot}/yr$ at an inclination of 41 degrees, contributing 82%. Our results are broadly consistent with the analysis of Puebla et al. (2007) who applied a multi-parametric optimization fitting method to KR Aur. They explored a range of white dwarf masses 0.4 to 0.8 M_{\odot}, inclinations i = 30 - 50 and an adopted Patterson (1984) distance of d = 180 pc. They found an accretion rate $\dot{M}= 4.5 \times 10^{-10} M_{\odot}/yr$ which is atypically low for a VY Scl nova-like variable in its high state. Moreover, Puebla et al. (2007) found that KR Aur should have a significant flux contribution of a hot white dwarf in addition to an accretion disk. Our results are not inconsistent with their reported analysis.

Further, the distance implied by our best-fitting model solution is similar to the Patterson (1984) distance used by Puebla et al. (2007). Thus, KR Aur represents a second case (TT Ari being the other) of a a nova-like variable whose distance using Knigge's method yields a large disagreement with existing distance estimates from other methods. Taking the temperature of the white dwarf indicated by our solution at face value, then the white dwarf temperature (29,000K) would be cooler than other white dwarfs of known temperature in VY Scl systems. For example, the white dwarf in TT Ari has $T_{eff} = 39,000$ K, in MV Lyra 47,000K and in DW UMa, 49,000K. It is unfortunate that a FUSE spectrum of KR Aur was not obtained since this would provided a definitive check on the white dwarf temperature.

Our analysis of seven archival IUE spectra of the SW Sex-type nova-like RW Tri using its parallax distance consistently yields a low mass (~ $0.4M_{\odot}$) white dwarf and an average accretion rate, $\dot{M} = 6.3 \times 10^{-9} M_{\odot}/yr$. On the other hand, Puebla et al. (2007), using their statistical fitting solution, constrained the white dwarf mass to be in the range 0.4 to 0.8 M_{\odot}, and the inclination angle between 60 and 80 degrees for the fixed distance of 340 pc. Our modeling strongly favors a low mass white dwarf ($M_{wd} < 0.6 M_{\odot}$). Our low white dwarf mass also favors the low end of the most likely mass range (0.4 to 0.7 M_{\odot}) estimated by Poole et al. (2003). A comparison of our accretion rate with other derived accretion rates for RW Tri reveals it is lower than the value $10^{-8}M_{\odot}/yr$ determined by Groot et al. (2004) but agrees with the accretion rate of $4.7 \times 10^{-9}M_{\odot}/yr$ derived independently by Puebla et al. (2007). However, our accretion rate is a factor of two larger than the accretion rate published by Rutten et al. (1992) from eclipse mapping and a factor of ten smaller than the accretion rate of Horne & Stiening (1985), also derived from eclipse mapping.

Our model analysis of the UX UMa system V825 Her reveals an accretion rate of $3 \times 10^{-9} M_{\odot}/yr$ with a low inclination angle (18 degrees) and a low white dwarf mass ($M_w d < 0.6 M_{\odot}$). For UX UMa systems which are stuck in permanent outburst, this high accretion rate is not unreasonable. Likewise for HL Aqr, another UX UMa systems, our best fit model indicates a low mass white dwarf, a low inclination angle but with an accretion rate $\times 10^{-9} M_{\odot}/yr$, a factor of 3 lower than V825 Her. Since HL Aqr is considered a spectroscopic twin of V3885 Sgr, we note that a likely FUSE + HST STIS detection of the hot accreting white dwarf with $T_{eff} = 57,000$ K in the UX UMa system, V3885 Sgr, by Linnell et al. (2009) raises the possibility of an object with similar surface temperature being present in the UX UMa system HL Aqr.

For BP Lyn we find a high accretion $\dot{M}=1\times 10^{-8}M_{\odot}/yr$. Hoard & Szkody (1996) commented that the continuum slope is consistent with that of an accretion disk-only although no detailed accretion disk model with vertical structure was applied to the data. It is clear from Hoard & Szkody (1996) that BP Lyn is a bona fide SW Sex member and appears to be a low inclination analog of RW Tri (Still et al. 1995).

Finally, for V425 Cas, based upon a single IUE spectrum of this VY Scl system taken during an intermediate brightness state, we find that an accretion disk dominates its far UV spectrum but with a non-negligible contribution from a hot white dwarf. Our derived accretion rate of $\dot{M} = 1 \times 10^{-10} M_{\odot}/yr$ is lower than typical accretion rates of nova-likes during high brightness states which appears consistent with V425 Cas being in an intermediate brightness state. Szkody (1990) using Williams (1982) models found $\dot{M}=1 \times 10^{-9} M_{\odot}/yr$ while the Patterson (1984) P_{orb} versus \dot{M} relation yields $5 \times 10^{-10} M_{\odot}/yr$. Using the H β equivalent widths and Patterson's relation, $\dot{M}=10^{-10} M_{\odot}/yr$, this is in agreement with our FUV-derived value.

Ballouz & Sion (2009) applied multi-component modeling to the archival FUV spectra of nova-like variables that are members of the SW Sextantis subclass and those which are not classified as members. They found no difference between the average derived accretion rates of SW Sex members and non-SW Sex members. The present study adds the modeling of seven nova-like systems to the sample of 15 nova-like systems analyzed by Ballouz & Sion (2009), 23 nova-likes analyzed by Puebla et al. (2007), and three nova-likes analyzed by Zellem et al. (2009). The nova-like systems in the present study represent a mix of different subclasses (UX UMa-type, VY Scl-type and SW Sex-type) whose archival FUV spectra have been compared, typically for the first time, with reasonably realistic models of accretion disks and photospheres. All but one had FUV spectra taken in their high brightness states.

The accretion rates we have derived in this paper are only as good as the distances we have adopted. The method of Knigge (2006) represents the best handle we presently have on the distances to nova-like variables. Since any derived accretion rates depend very sensitively upon distance, precision trigonometric parallaxes from the ground and from space (e.g. GAIA) are required to determine the most accurate accretion rates for the different subtypes of nova-like variables. In the meantime, more nova-like parallaxes are needed from the ground and with the fine guidance sensor (FGS) on HST.

We thank an anonymous referee for useful comments. This work is supported by NSF grant AST-0807892 to Villanova University and by the Delaware Space Grant Consortium.

REFERENCES

- Antov, A. P. Konstantinova-Antova, R. Semkov, E., Borissov, N., Georgiev, T. & Umlenski, V. 1996, IBVS, 4315, 1
- Ballouz, R.-L. & Sion, E. M. 2009, ApJ, 697, 1717
- Balsara, D. S., Fisker, J. L., Godon, P. & Sion, E. M. 2009, ApJ, 702, 1536
- Borges, B. W. & Baptista, R. 2005, A&A, 437, 235
- Baptista, R., Santos, R. F. Faúndez-Abans, M., & Bortoletto, A. 2007, AJ, 134, 867

- Bruch, A. & Engel, A. 1994, A&AS, 104, 79
- Cannizzo, J. K., Ghosh, P., & Wheeler, J. C. 1982, ApJ, 260, L83
- Cannizzo, J. K., & Wheeler, J. C. 1984, ApJS, 55, 367
- Casares, J., Martinez-Pais, I. G., Marsh, T. R., Charles, P. A., & Lazaro, C. 1996, MNRAS, 278, 219
- Downes, R., Hoard, D. W., Szkody, P., & Wachter, S. 1995, AJ, 110, 1824
- Fesen, R. A., Downes, R. A., Wallace, D., & Normandeau, M. 1995, AJ110, 2876
- Ferguson, D. H., Green, R. F., & Liebert, J. 1984, ApJ, 287, 320
- Groot, P. J., Rutten, R. G. M., & van Paradijs, J. 2004, A&A, 417, 283
- Haefner, R., & Schoembs, R. 1987, MNRAS, 224, 231
- Hoard, D. W., & Szkody, P. 1996, ApJ, 470, 1052
- Kafka, S., & Honeycutt, R. K. 2004, AJ, 128, 2420
- Horne, K., & Stiening, R. F. 1985, MNRAS, 216, 933
- Hubeny, I. 1988, Comp.Phys.Comm., 52, 103
- Hubeny, I., & Lanz, T. 1995, ApJ, 439, 875
- Hunger, K., Heber, U., & Koester, D. 1985, A&A, 149, L4
- Knigge, C. 2006, MNRAS, 373, 484
- Ishioka, R., Kato, T., Uemura, M., Iwamatsu, H., Matsumoto, K., Martin, B. E., Billings, G. W., & Novak, R. 2001, PASJ, 53, L51
- Kozhevnikov, V.P. 2007, MNRAS, 378, 955
- La Dous, C. 1991, A&A, 252, 100
- Linnell, A. P., Godon, P., Hubeny, I., Sion, E. M., Szkody, P., & Barrett, P. E. 2009, ApJ, 703, 1839
- Livio, M., & Pringle, J. E. 1998, ApJ, 503, 339

- McArthur, B. E., Benedict, G. F., Lee, J., Lu, C.-L., van Altena, W. F., Deliyannis, C. P., Girard, T., Fredrick, L. W., Nelan, E., Duncombe, R. L., Hemenway, P. D., Jefferys, W. H., Shelus, P. J., Franz, O. G., & Wasserman, L. H. 1999, ApJ, 520, L59
- Patterson, J. 1984, ApJS, 54, 443
- Piro, A. L., & Bildsten, L. 2004, ApJ, 610, 977
- Poole, T., Mason, K. O., Ramsay, G., Drew, J. E., & Smith, R. C. 2003, MNRAS, 340, 499
- Puebla, R. E., Diaz, M. P., & Hubeny, I. 2007, AJ, 134, 1923
- Ringwald, F. A., Chase, D. W., & Reynolds, D. S. 2005, PASP, 117, 1223
- Ritter, H., & Kolb, U. 2003, A&A, 404, 301
- Rodríguez-Gil, P. et al. 2007a, MNRAS, 377, 1747
- Rodríguez-Gil, P., Schmidtobreick, L., & Gänsicke, B. T. 2007b, MNRAS, 374, 1359
- Rosen, S. R., Prinja, R. K., Drew, J. E., Mason, K. O., & Howell, S. B. 1998, MNRAS, 299, 305
- Rutten, R. G. M., van Paradijs, J., & Tinbergen, J. 1992, A&A, 260, 213
- Shafter, A. W., Wheeler, J. C., & Cannizzo, J. K. 1986, ApJ, 305, 261
- Smak, J. 1995a, Acta Astronomica, 45, 361
- Smak, J. 1995b, Acta Astronomica, 45, 355
- Smak, J. 1995c, Acta Astronomica, 45, 259
- Smak, J. 1998, Acta Astronomica, 48, 59
- Still, M. D., Dhillon, V. S., & Jones, D. H. P. 1995, MNRAS, 273, 849
- Szkody, P. 1985, AJ, 90, 1837
- Verbunt, F. 1987, A&AS, 71, 339
- Wade, R. A., & Hubeny, I. 1998, ApJ, 509, 350
- Williams, R. E. 1982, ApJ, 261, 170
- Williams, R. E. & Ferguson, D.H. 1982, ApJ, 257, 672

Warner, B., Cataclysmic variable stars, Cambridge: Cambridge Univ. Press, 1995,

- Winter, L., & Sion, E. M. 2003, ApJ, 582, 352
- Wood, M., White Dwarfs, Proceedings of the 9th European workshop on White Dwarfs, Lecture Notes in Physics, 1995, 443, 41
- Wu, K., Wickramasinghe, D. T., & Warner, B., 1995, PASP, 12, 60
- Zellem, R., Hollon, N., Ballouz, R.-L., Sion, E. M., Godon, P., Gänsicke, B. T., & Long, K. 2009, PASP, 121, 942

This preprint was prepared with the AAS ${\rm IAT}_{\rm E}{\rm X}$ macros v5.0.

System	$M_{wd} (M_{\odot})$	i(°)	d_{model} (pc)	$\dot{M}(M_{\odot}yr^{-1})$	χ^2
KR Aur	0.55	41	204	3×10^{-10}	7.65
RW Tri	0.35	75	341	$6.3 imes 10^{-9}$	-
V825 Her	0.35	18	500	3×10^{-9}	1.87
V795 Her	0.80	41	159	1×10^{-10}	3.47
BP Lyn	0.35	75	344	1×10^{-8}	2.81
V425 Cas	0.80	75	278	1×10^{-10}	4.29
HL Aqr	0.35	18	213	1×10^{-9}	4.99

 Table 3.
 Nova-Like System Parameters

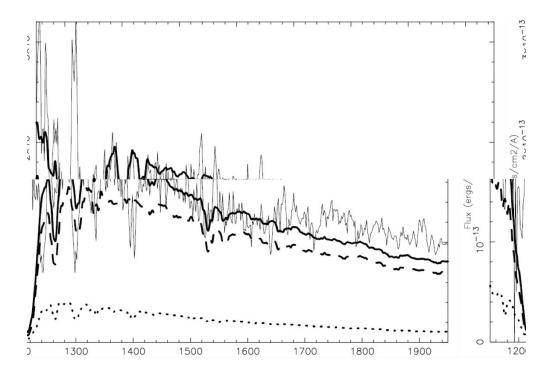


Fig. 1.— The best-fitting combination accretion disk+white dwarf photosphere synthetic fluxes to the spectrum SWP27096 of the VY Scl-type nova-like variable KR Aur during a high state. The accretion disk corresponds to $\dot{M}=3 \times 10^{-10} M_{\odot} \text{ yr}^{-1}$, $i=41^{\circ}$, and $M_{wd}=0.55 M_{\odot}$. The top solid curve is the best-fitting combination, the dotted curve is the contribution of the white dwarf alone and the dashed curve is the accretion disk synthetic spectrum alone. In this fit, the white dwarf with $T_{eff}=29,000$ K, Log g=8 contributes 18% of the FUV light and the accretion disk contributes 82% of the far UV flux.

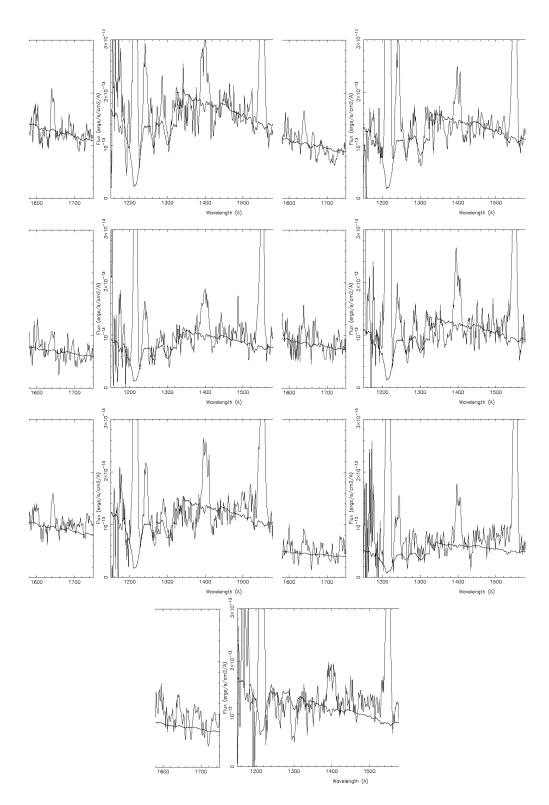


Fig. 2.— The best-fitting accretion disk models to the IUE SWP spectra of the SW Sextantistype nova-like system RW Tri during its high state. The seven panels from top to bottom are for spectra SWP07915, SWP10135, SWP16037, SWP16041, SWP16064, SWP17617, and SWP17621, respectively. The average accretion rate over the best disk model fits to the seven spectra corresponds to $\dot{M}=6.3 \times 10^{-9} M_{\odot} yr^{-1}$, $i=75^{\circ}$, and $M_{wd}=0.4 M_{\odot}$.

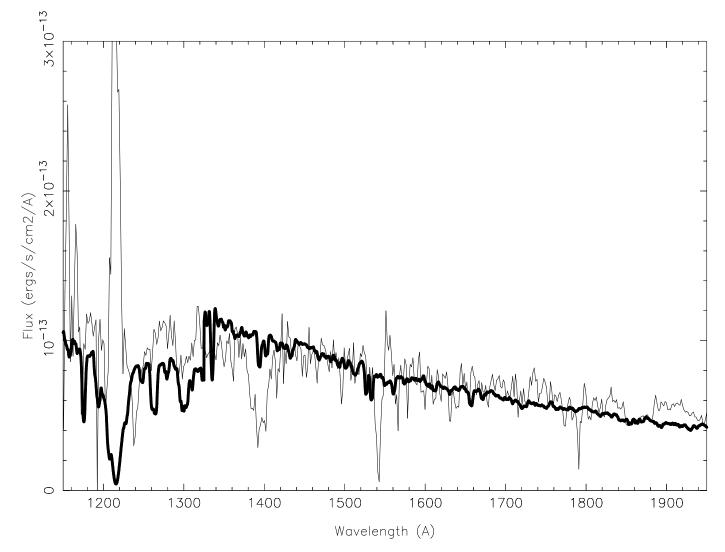


Fig. 3.— The best-fitting accretion disk model to the IUE spectrum SWP17353 of the novalike system V825 Her during its high state. The accretion disk corresponds to $\dot{M}=3.0\times10^{-9}$ M_{\odot} yr⁻¹, $i=18^{\circ}$, and $M_{wd}=0.4$ M_{\odot} and a distance of 500 pc.

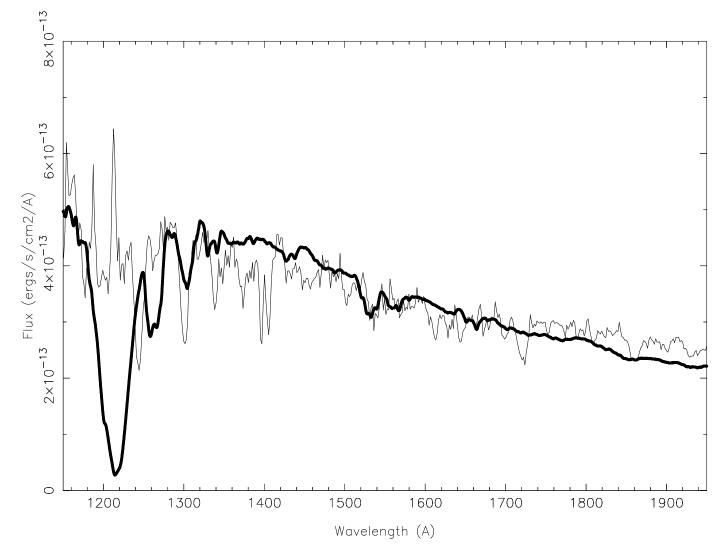


Fig. 4.— The best-fitting accretion disk model to the IUE spectrum SWP45334 of the SW Sex-type nova-like system V795 Her during its high state. The accretion disk corresponds to $\dot{\rm M} = 1.0 \times 10^{-10} {\rm M}_{\odot} {\rm yr}^{-1}$, $i = 41^{\circ}$, and ${\rm M}_{wd} = 0.8 {\rm M}_{\odot}$ and a distance of 159 pc.

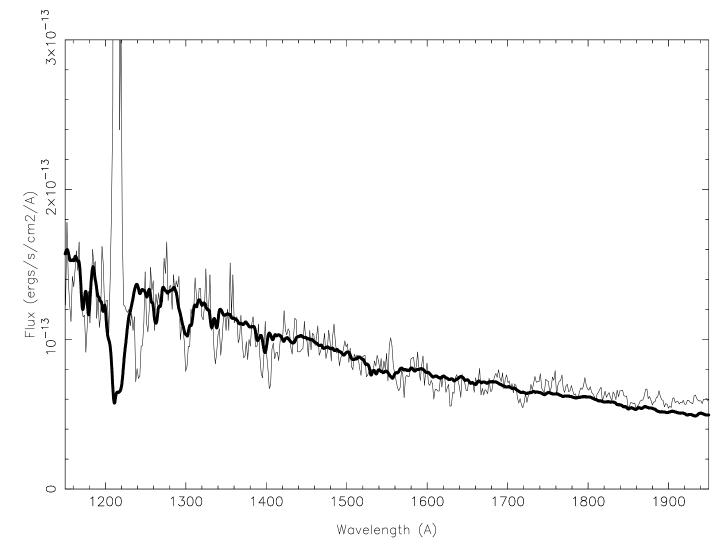


Fig. 5.— The best-fitting accretion disk model to the IUE spectrum SWP32940 of the SW Sex-type (and a VY Scl-type) nova-like system BP Lyn during its high state. The accretion disk corresponds to $\dot{\rm M} = 1.0 \times 10^{-8} {\rm M}_{\odot} {\rm yr}^{-1}$, $i = 75^{\circ}$, and ${\rm M}_{wd} = 0.4 {\rm M}_{\odot}$ and a distance of 344 pc.

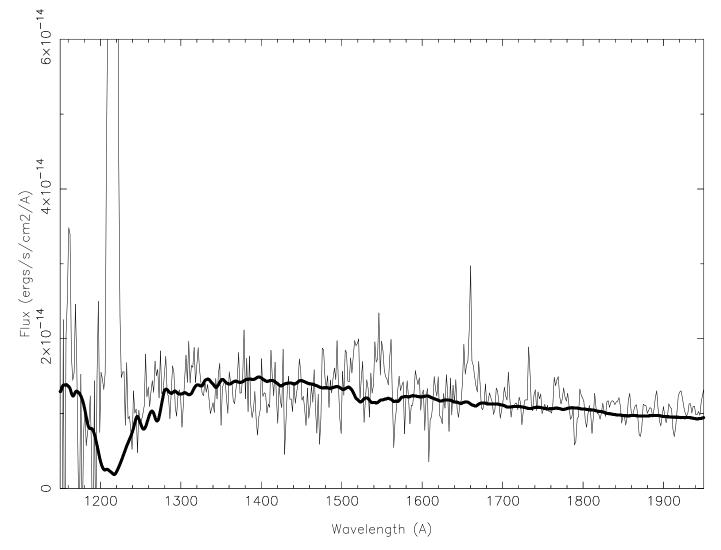


Fig. 6.— The best-fitting accretion disk model to the IUE spectrum SWP14735 of the VY Scl-type nova-like system V425 Cas during its high state. The accretion disk corresponds to $\dot{M} = 1.0 \times 10^{-10} M_{\odot} \text{ yr}^{-1}$, $i = 75^{\circ}$, and $M_{wd} = 0.8 M_{\odot}$ and a distance of 278 pc.

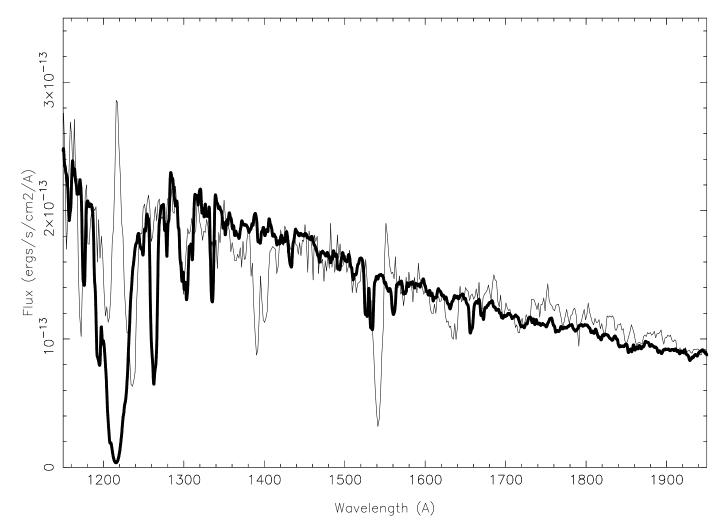


Fig. 7.— The best-fitting accretion disk model to the IUE spectrum SWP23325 of the SW Sex-type nova-like system HL Aqr during its high state. The accretion disk corresponds to $\dot{\rm M} = 1.0 \times 10^{-9} {\rm M}_{\odot} {\rm yr}^{-1}$, $i = 18^{\circ}$, and ${\rm M}_{wd} = 0.4 {\rm M}_{\odot}$ and a distance of 213 pc.