Single-Dirac-Cone topological surface states in TlBiSe₂ class of Topological Insulators

Hsin Lin¹, R.S. Markiewicz¹, L.A. Wray^{2,3}, L. Fu⁴, M.Z. Hasan^{2,3}, A. Bansil¹

¹Department of Physics, Northeastern University, Boston, Massachusetts 02115, USA

² Joseph Henry Laboratories of Physics, Princeton University, Princeton, New Jersey 08544, USA

³Princeton Center for Complex Materials, Princeton University, Princeton, New Jersey 08544, USA and

⁴Department of Physics, Harvard University, Cambridge, Massachusetts 02138, USA

We have investigated several strong spin-orbit coupling ternary chalcogenides related to the (Pb,Sn)Te series of compounds. Our first-principles calculations predict the low temperature rhombohedral ordered phase in TlBiTe₂, TlBiSe₂, and TlSbX₂ (X=Te, Se, S) to be topologically $Z_2 = -1$ nontrivial. We identify the specific surface termination that realizes the single Dirac cone through first-principles surface state computations. This termination minimizes effects of dangling bonds making it favorable for photoemission (ARPES) experiments. Our analysis predicts that thin films of these materials would harbor novel 2D quantum spin Hall states, and support odd-parity topological superconductivity. For a related work also see arXiv:1003.2615v1. Experimental ARPES results will be published elsewhere.

PACS numbers:

Topological insulators are a recently discovered new phase of quantum matter [1-3]. The search for topological insulators in real materials has benefitted from the fruitful interplay between topological band theory of Kane and Mele (2005) and realistic band structure calculations [4–12]. As a result, Bi_xSb_{1-x} , Bi_2Se_3 and Bi_2Te_3 have been experimentally realized as three-dimensional topological insulators [6-9, 11, 12]. Recently, this search has been extended to ternary compounds [13, 14]. Here, we report first-principles band calculations of Tl-based $III-V-VI_2$ ternary chalcogenide series, and compare the results to those of the related (Pb,Sn)Te series studied previously in connection with Dirac fermion physics in the 1980s [15]. The low temperature rhombohedral ordered phase in $TlBiTe_2$, $TlBiSe_2$, and $TlSbX_2$ (X=Te, Se, S) is predicted to be topologically nontrivial. Moreover, we have carried out first-principles slab computations in order to identify the specific surface termination which gives rise to the simple Dirac-cone surface band for ARPES measurements. An analysis of the symmetry of states indicates that thin films of the present materials would support 2D-quantum spin Hall states.

Designing new topological insulators involves modifying atomic structure or doping to shift band orders out of the natural sequence. Consider, for example, the wellknown case of (Pb,Sn)Te with rocksalt structure. The end phase PbTe with face-centered cubic (FCC) lattice is topologically trivial. In contrast, SnTe has band inversions at four equivalent *L*-points where parities of conduction and valence bands are switched (Fig. 2E). Since this inversion occurs at an even number of points in the Brillouin zone, SnTe is also a topologically trivial band insulator. Fu and Kane[5] proposed that a rhombohedral distortion along a particular 111 direction can induce (Pb,Sn)Te into a strong topological phase because then the band inversion occurs only at the *L*-point along the 111 direction which is distinguished from the other

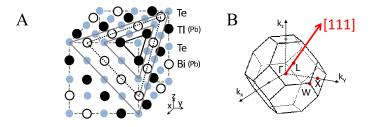


FIG. 1: (Color Online) (A) Crystal structure of idealized FCC TlBiTe₂. Tl surface is emphasized by black lines, Bi surface by dotted lines, and the Te surface by gray lines. (B) FCC Brillouin zone. Thick red arrow marks the 111 rhombohedral distortion direction.

three *L*-points (Fig. 1B).

The Tl-based III-V-VI₂ ternary chalcogenides $MM'X_2$ are, or can be, approximately viewed as a rhombohedral structure with space group $R\bar{3}m[16]$ with a center of inversion symmetry. The unit cell contains four atoms: M= Tl, M' = Bi or Sb, and X = Te, Se, or S atoms, which occupy the Wyckoff 3a, 3b, and 6c positions, respectively. If M = M' and the corresponding hexagonal lattice constants a and c satisfy the relation $c = 2\sqrt{6}a$, a rocksalt FCC structure is restored with $a' = \sqrt{2}a$ with only two atoms/unit cell. The rhombohedral lattice is embedded in a 2×2 supercell of the FCC lattice as shown in Fig. 1A. This relation between rhombohedral and FCC lattices is analogous to the type II antiferromagnet NiO with M =Ni spin up, M' = Ni spin down, and X = O. In this sense, Tl-based III-V-VI₂ ternary chalcogenides constitute an offshoot of the IV-VI semiconductors and can be called pseudo IV-VI semiconductors[17–22]. Taking the example of TlBiTe₂, because Tl and Bi precede and follow Pb in the periodic table, $TlBiTe_2$ resembles PbTe where M = M' = Pb. Therefore, by distorting the PbTe crystal along a 111 direction and replacing Pb by Bi and Tl alternating along that 111 direction, one obtains TlBiTe₂

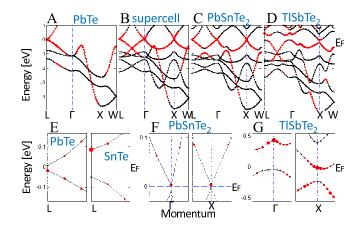


FIG. 2: (Color Online) (A)-(D) Band structures of PbTe; PbTe in a supercell rhombohedral structure with 4 atoms/unit cell; PbSnTe₂; and TlSbTe₂ with FCC atomic positions. FCC symbols for points in the Brillouin zone are used as in Fig. 1(B) for ease of comparison. Size of red dots denotes the probability of s-orbital occupation on the M atoms. (E) Band inversion at L for SnTe relative to PbTe. (F) and (G) highlight band inversion at the Γ - and X-points for PbSnTe₂ (C) and TlSbTe₂ (D), respectively.

with rhombohedral structure. In the ordered crystalline phase, the X atom moves away from the FCC position.

Since Tl-based III-V-VI₂ ternary chalcogenides provide a rhombohedral version of (Pb,Sn)Te, one may expect these compounds to display topologically non-trivial phases. We have explored this possibility by performing first-principles calculations [23] within the framework of the density functional theory (DFT) using the generalized gradient approximation (GGA)[24]. Spin orbital coupling (SOC) was included as a second variational step. The lattice constants were taken from the optimized values given in table I of Ref. 16.

To better explain the relationship between (Pb,Sn)Te and the Tl-based III-V-VI₂ ternary chalcogenides, Fig. 2 shows the evolution of bands for a sequence of structures going from FCC PbTe (Fig. 2A) to TlSbTe₂ (Fig. 2D). For FCC PbTe, the top of the valence bands is located at the L-points with a small gap. When the same calculation is repeated by assuming a rhombohedral unit cell with two chemical formula units, doubled along a 111 axis, we obtain the folded bands of Fig. 2B. In particular, the top of the valence band at one L-point is folded to the Γ -point, and the other three *L*-points are folded to three equivalent X points. Since no distortions are introduced yet, the bands do not interact with the folded bands. In the next step (Fig. 2C), we replace one of the Pb atoms by an Sn atom, resulting in alternating Pb and Sn planes along the selected 111 direction. The original and folded bands now interact, inducing new band gaps and avoided crossings for the hypothetical ternary compound PbSnTe₂. Otherwise, the band structure is superficially similar to that in Fig. 2B. The conduction and valence

bands now become inverted at high symmetry points. The band inversion effect can be monitored through the probability of s-orbital occupation (red dots)[25] on the M atom (here M = Pb) at the inversion center. Comparing the band sequence with red dots for PbTe and PbSnTe₂, we see that band inversion indeed occurs at both Γ and X-points (Fig. 2F). Due to an even number of band inversions, PbSnTe₂ is also topologically trivial similar to SnTe. But, since PbSnTe₂ only has rhombohedral instead of cubic symmetry, its band gaps at the Γ and Xpoints become unequal. The band gaps at X points are smaller, which indicates that band inversion from PbTe to PbSnTe₂ occurs first at Γ and then at X. This suggests that by introducing a small rhombohedral lattice distortion or by replacing Pb and Sn with other atoms, the second band inversion associated with the three X-points might be removed, leaving only a single band inversion relative to PbTe (in supercell) at Γ , which would lead to a topologically non-trivial band structure. This leads us to replace Pb (Sn) by Tl (Sb) and introduce rhombohedral lattice distortion to obtain the bands in Fig. 2D, which resemble those of (Pb,Sn)Te. The rhombohedral lattice distortion enhances all band gaps, especially at Γ , and shifts the band edges at the X-points. The bottom of the conduction band at the X-point overlaps the top of the valence band at a low symmetry point (not shown), leading to a semi-metal ground state. Nevertheless, since a direct band gap between the conduction and valence bands exists throughout the Brillouin zone, the Z_2 topology of the valence bands is well defined. To determine the band topology, one should focus on the band inversion relative to supercell PbTe at Γ and three X-points. The s-orbital occupation in Fig. 2D shows that band inversion occurs at all four points as in PbSnTe₂. Hence, in FCC structure, TlSbTe₂ and indeed all six Tl-based III-V-VI2 ternary chalcogenides presented here, would be topologically trivial semi-metals.

However, experiments [18, 21, 22] find that the X atom moves away from the FCC position towards the M' layer in the ordered crystalline phase. We define z_X to be the distance away from the FCC position for the X atom. Fig. 3 gives band structures of TlSbTe2 for the DFT-GGA total-energy optimized $z_{Te} = 0.21$ Å value as well as for two shifted values of z_{Te} to illustrate the sensitivity of band structure to the value of z_{Te} . The optimized value is in good agreement with experiments[22]. For $z_{Te} = 0$, the band parities at Γ and M have the same ordering as that in SnTe (Fig. 2E) or $PbSnTe_2$ (Fig. 2F), and the material is topologically trivial. For $z_{Te} = 0.21$ Å, the band parity at X-point changes and the Z_2 index picks up a factor of -1. In addition, the gap between the conduction and valence bands becomes large enough to make the compound an insulator. Thus, $TlSbTe_2$ is predicted to be a topological insulator for the optimized Te position. For $z_{Te} = 0.33$ Å, the gap at Γ is close to zero. As Te atoms move further away, the material

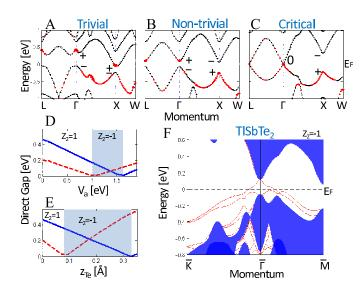


FIG. 3: (Color Online) (A)-(C) show the bulk band structure of TlSbTe₂ for $z_{Te} = 0$, 0.21, and 0.33 Å, respectively. FCC notation for the high-symmetry points is used as in Fig. 1B. Panels (D) and (E) show the direct gaps at Γ (blue solid line) and X (red dashed line) as a function of V_a and z_{Te} , respectively. The gray area highlights features related to topological non-triviality. Panel (F) shows the surface state dispersions at optimized value of z_{Te} in red lines. Projected bulk bands are shown as blue areas.

once again becomes topologically trivial with $Z_2 = 1$. The range of z_{Te} values which yield a non-trivial phase is shown by the gray area in Fig. 3E. This range can be ascertained by monitoring the gap sizes at Γ and X. At the critical point where the band inverts, the gap goes to zero. We have repeated the preceding procedure for other Tl-compounds and find that all these compounds become topologically nontrivial at the optimal X-atom position except for TlBiS₂, which is predicted to be a topologically trivial band insulator.[26, 27]

In order to test the robustness of our results to effects of band gap corrections or alloying, we have considered effects of adding an orbital-dependent potential into the Hamiltonian. For Tl-based III-V-VI $_2$ ternary chalcogenides, the orbital character of the conduction (valence) band is p-type for M'(X) atoms. We specifically add orbital-dependent potentials V_a to all three p-orbitals of M', which moves the conduction band upwards. As an example, we start with a topologically trivial phase in TlSbTe₂ with $z_{Te} = 0$. With increasing V_a , as Fig. 3D shows, the gap at X vanishes at $V_a=1$ eV and band inversion occurs. This transition occurs for the Γ point at a larger V_a value of 1.6 eV. Between these two critical points, bands are inverted only at the Γ -point relative to PbTe and the system becomes topologically non-trivial (shaded area in Fig. 3D). We have found a similar behavior in other compounds of this family. Despite uncertainties inherent in first-principles computations, our calculations establish band inversion at Γ and X-points

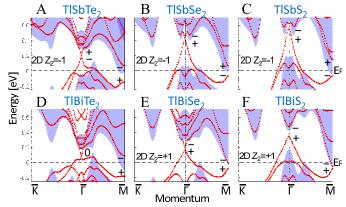


FIG. 4: (Color Online) Band structures based on thin slab calculations for TlSbTe₂ (A), TlSbSe₂ (B), TlSbS₂ (C), TlBiTe₂ (D), TlBiSe₂ (E), and TlBiS₂ (F) with $z_X = 0$, but without bandgap corrections. Blue area marks projected bulk bands. Red dots are 2D bands for the thin slab. Parity analysis of states at $\bar{\Gamma}$ and \bar{M} indicates that thin films in panels (A)-(C) would harbor topologically nontrivial 2D quantum spin Hall states.

(relative to PbTe) as the decisive factor of their topological class.

A non-trivial band topology will generate metallic surface states which are the hallmark of topological insulators. For the 111 surface in Tl-based III-V-VI₂ ternary chalcogenides, the atoms are sequenced as -M-X-M'-X- and there are four possible surface terminations (see Fig. 1A). Unlike Bi₂Se₃ and Bi₂Te₃, the bonding between the layers in $TlM'X_2$ is not weak. As a result, the topologically protected surface states may coexist with nontopological ones arising from dangling bonds, leading to a complicated surface spectrum. We have carried out extensive slab calculations on all possible surface terminations for all six compounds to search for a simple surface spectrum. We find that the number of trivial danglingbond surface states is minimized for a termination with Xatoms exposed and M' atoms beneath the surface, since fewer bonds are broken in forming this surface, making this the likely candiate for the naturally occuring surface. Fig. 3F shows the surface band structure of TlSbTe₂ with optimized atomic positions in a topologically non-trivial phase. The calculation is based on a slab with 47 atomic layers. The Dirac point is at the edge of the conduction band at $\overline{\Gamma}$. Between $\overline{\Gamma}$ and \overline{M} , there is only one surface band (red lines) connecting conduction and valence bands. This is unambiguous evidence for a non-trivial topology.

Even if the compounds are in a topologically trivial phase, their surface states may have Dirac-cone dispersions due to band inversion. In Fig. 4, we show the calculated surface dispersions with $z_{Te} = 0$ without bandgap corrections for a 23 layer slab where the X atoms are exposed at both sides of the slab. The slab thickness is about 50Å. Dirac cones with small gaps are obtained at $\overline{\Gamma}$ and \overline{M} due to the projection of Γ and X points to the surface Brillouin zone. The Dirac cones have smaller gaps at $\overline{\Gamma}$ in TlSbTe₂ (A), TlSbSe₂ (B), TlSbS₂ (C), TlBiTe₂ (D), and TlBiSe₂ (E), and at \overline{X} in TlBiS₂ (F). Consider TlBiTe₂ as an example. The gap at Γ decreases rapidly as the slab thickness increases, indicating that a gapless Dirac band exists at Γ on the surface in the infinite thickness limit. Note however that the existence of a surface Dirac band at Γ by itself does not reveal the band topology, and the surface spectrum near the *M*-points must also be considered. Hence a $k \cdot p$ model around Γ is not adequate for these compounds. In our slab calculations, surface states near \overline{M} have strong finite size effects arising from interactions between the two end surfaces of the slab. This sensitivity to finite size effects could be utilized to design thin film samples which have quantum spin Hall states. In these films, the Dirac points are all gapped, as in Fig. 4, and we can calculate the 2D topological index Z_2 by analyzing only the points $\overline{\Gamma}$ and \overline{M} . From wavefunction parity analysis at these points, illustrated in Fig. 4, we obtain $Z_2 = -1$ for $TlSbTe_2$, $TlSbSe_2$, $TlSbS_2$. Hence these compounds are topologically non-trivial quantum spin Hall systems. In the case of TlBiTe₂, the upper and lower Dirac cones are almost degenerate at $\overline{\Gamma}$.

Interestingly, AgBiTe₂, AgBiSe₂, and AgInSe₂ all possess a crystal structure similar to the present compounds, but with M = Ag. However, our first-principles bulk and surface state computations on these Ag-compounds indicate lack of band inversions. In particular, the surface and bulk bands display similar dispersions and there is no evidence for the presence of a protected Dirac cone surface band or other signatures of topologically interesting behavior.

Apart from the fact that Tl-compounds are usually semi-metallic or very weakly semiconducting, they are topologically similar to the Bi₂Se₃ series discovered previously. Recently, it was found that upon Cu doping, Bi₂Se₃ becomes a superconductor with a $T_c = 3.8$ K and exhibits unconventional band topology [28–30]. The doped topological states in the Tl-based compounds thus are also a likely candidate for finding odd-parity topological superconductor similar to the Cu_xBi₂Se₃ series [28–30].

In conclusion, we have shown that the Tl-based III-V-VI₂ ternary chalcogenides are highly favorable for supporting $Z_2 = -1$ topological states. Their topological nature is driven by the band inversions at *both* Γ and Xpoints. We identify the optimal surface termination for single Dirac cone surface states and predict that thin films could harbor 2D topologically non-trivial quantum spin Hall states. Our study indicates thus that the present Tl-based compounds constitute a fertile ground for observing and engineering topologically interesting phases of quantum matter.

We acknowledge discussions with R.J. Cava and B.

Barbiellini. The work at Northeastern and Princeton is supported by the Basic Energy Sciences, US Department of Energy (DE-FG02-07ER46352, DE-FG-02-05ER46200 and AC03-76SF00098), and benefited from the allocation of supercomputer time at NERSC and Northeastern University's Advanced Scientific Computation Center (ASCC). Support of A. P. Sloan Foundation (LAW and MZH at Princeton) and Harvard Society of Fellows (LF) is acknowledged.

- For a review see, M.Z. Hasan and C.L. Kane, arXiv:1002.3895 (Rev. of Mod. Phys., *in press*) (2010).
- [2] J. E. Moore, Nature **464**, 194 (2010).
- [3] X.-L. Qi and S.-C. Zhang, Physics Today 63, 33 (2010).
- [4] B.A. Bernevig *et al.*, Science **314**, 1757 (2006).
- [5] L. Fu and C.L. Kane, Phys. Rev. B 76, 045302 (2007).
- [6] D. Hsieh et al., Nature (London) 452, 970 (2008).
- [7] D. Hsieh et al., Science **323**, 919 (2009).
- [8] Y. Xia *et al.*, Nature Phys. **5**, 398 (2009).
- [9] D. Hsieh et al., Nature (London) 460, 1101 (2009).
- [10] H. Zhang *et al.*, Nature Phys. 5, 438 (2009).
- [11] Y.L. Chen *et al.*, Science **325**, 178 (2009).
- [12] D. Hsieh et al., Phys. Rev. Lett. 103, 146401 (2009).
- [13] H. Lin *et al.*, Nature Mater. **9**, 546 (2010).
- [14] S. Chadov *et al.*, Nature Mater. 9, 541 (2010).
- [15] E. Fradkin et al., Phys. Rev. Lett. 57, 2967 (1986).
- [16] K. Hoang and S. D. Mahanti, Phys. Rev. B 77, 205107 (2008).
- [17] K. M. Paraskevopoulos, J. Phys. C: Solid State Phys. 18, 4941-4949 (1985).
- [18] O. Valassiades et al., Phys. Stat. Sol. (a) 66, 215 (1981).
- [19] D. V. Gitsu *et al.*, J. Phys.: Condens. Matter 2, 1129-1140 (1990).
- [20] K. M. Paraskevopoulos *et al.*, J. Alloys Compd. **467**, 65 (2009).
- [21] M. Ozer et al., Semicond. Sci. Technol. 11, 1405 (1996).
- [22] E. F. Hockings and J. C. White, Acta Cryst. 14, 328 (1961).
- [23] P. Blaha et al., WIEN2k, (Tech. Univ., Vienna, 2001).
- [24] J. P. Perdew et al., Phys. Rev. Lett. 77, 3865 (1996).
- [25] Since the probability of s-orbital occupation (denoted by the size of red dots) must vanish for an odd-parity band at high symmetry points, we can use this as a measure of band parity.
- [26] After completing this work, we became aware of a preprint by (Ref. 27) predicting several of the Tlcompounds to be topological insulators using bulk band structure and k-dot-p theory. While our conclusion concerning the topological nature of these compounds is similar to that of Ref. 27, our analysis based on firstprinciples bulk and slab computations also identifies the specific surface that features the protected single Dirac cone suitable for ARPES studies. Moreover, we have clarified the relationship of the Tl-compounds to the preexisting PbTe, obtaining insight into pathways for engineering topologically interesting properties.
- [27] B. Yan *et al.*, arXiv:1003.0074 (2010).
- [28] Y.S. Hor *et al.*, Phys. Rev. Lett. **104**, 057001 (2010).
- [29] L.A. Wray *et al.*, arXiv:0912.3341v1 (2009).

[30] L. Fu and E. Berg, arXiv:0912.3294v1 (2009).