Analysis of a Collaborative Filter Based on Popularity Amongst Neighbors

Kishor Barman

School of Technology and Computer Science Tata Institute of Fundamental Research Mumbai, India Email: kishor@tcs.tifr.res.in

Onkar Dabeer School of Technology and Computer Science Tata Institute of Fundamental Research Mumbai, India Email: onkar@tcs.tifr.res.in

Abstract

In this paper, we analyze a collaborative filter that answers the simple question: What is popular amongst your "friends"? While this basic principle seems to be prevalent in many practical implementations, there does not appear to be much theoretical analysis of its performance. In this paper, we partly fill this gap. While recent works on this topic, such as the low-rank matrix completion literature, consider the probability of error in recovering the *entire* rating matrix, we consider probability of an error in an individual recommendation (bit error rate (BER)). For a mathematical model introduced in [1], [2], we identify three regimes of operation for our algorithm (named Popularity Amongst Friends (PAF)) in the limit as the matrix size grows to infinity. In a regime characterized by large number of samples and large degrees of freedom, the asymptotic BER is zero; in a regime characterized by large number of samples and large degrees of freedom, the asymptotic BER is bounded away from 0 and 1/2 (and is identified exactly except for a special case); and in a regime characterized by a small number of samples, the algorithm fails. We then compare these results with the performance of the optimal recommender. We also present numerical results for the MovieLens and Netflix datasets. We discuss the empirical performance in light of our theoretical results and compare with an approach ([3]) based on low-rank matrix completion.

I. INTRODUCTION

Recommendation systems suggest relevant content to users based on their previous choices. For example, it is common to predict user-item ratings based on available ratings and recommend items based on the predicted values

1

The work of Kishor Barman was supported by the Infosys fellowship.

(see [4]). In the collaborative filtering (CF) approach to recommender systems [5], information about a group of users is used to make recommendations to an individual user. There are two popular classes of CF techniques: a) neighborhood based methods ([6], [7], [8], [9]), and b) latent factor models [10]. Neighborhood based methods compute similarities amongst the users (and/or amongst the items), and use information about a set of "similar" users (and/or "similar" items) to make recommendations. On the other hand, the latent factor models assume that the entire user-item rating matrix is described by a small number of parameters, which are then estimated from available data. For example, the low-rank matrix model in [3], [11] is an example of this class. In the remainder of this section, we outline our goals in the context of existing works, and briefly describe the nature of our results.

A. Prior Work and Our Goals

Recently there has been a lot of interest in obtaining fundamental limits on the number of samples needed to recover a low-rank matrix with high probability ([12], [3], [13], [11]). Most of these methods try to find a matrix with lowest possible rank that agree with the observed samples. This is reminiscent of compressed sensing, where one tries to find the sparsest vector that satisfies certain affine constraints [14], [15]. In another model ([1], [2]), the rating matrix is assumed to be obtained from a block constant matrix by applying unknown row and column permutations, a noisy discrete memoryless channel representing noisy user behavior, and an erasure channel denoting missing entries. Instead of matrix completion, the goal for such a model is to estimate the underlying "noiseless" matrix and the performance is dictated by the cluster size (the size of the block of constancy). For their respective models, the above listed works derive a threshold result: If the number of degrees of freedom (defined appropriately for the model) is larger than a threshold, then error free recovery is not possible, but otherwise, there is a polynomial time algorithm that recovers the entire matrix with high probability. Since empirical results ([16], [7], [17]) suggest that perfect recovery of the entire matrix might not be possible in practice, it is natural to seek a finer analysis in the regime where perfect recovery is not possible. In practice, we need not predict all the missing ratings - it suffices to recommend a few items with high ratings. With this in mind, in this paper we recommend one item to each user, and consider the probability that a given recommendation is incorrect as the performance metric. Using this metric, we seek to develop a theoretical understanding of a basic principle that is prevalent in practical systems. This basic principle recommends items to an individual based on their popularity amongst similar users and is the main motivation for neighborhood based methods ([8], [7], [6]). This principle is also similar to the k-nearest neighbors (KNN) algorithms for classification [18]. In this paper, we analyze a collaborative filter based on this principle for the data model proposed in [1], [2]. Further, we also evaluate and discuss performance on the MovieLens and Netflix datasets in light of our theoretical results and earlier works inspired by low-rank matrix completion/approximation. Below, we summarize our main results.

B. Organization and Summary of Results

Typical rating data belongs to a finite alphabet. In this paper, we consider a binary alphabet ('like' or 'dislike'), which is of special interest (see Section III-A for a discussion of this point). In Section II-A, we describe our

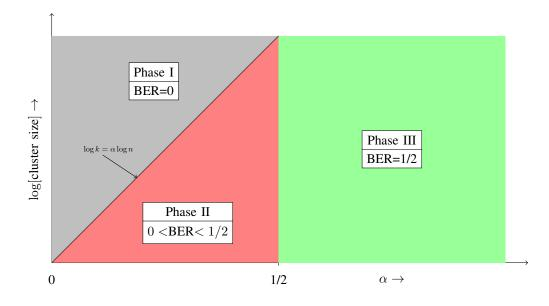


Fig. 1. A schematic view of the main results. The three shaded regions correspond to the three different parts of the theorem. Only the asymptotic behaviour is presented in the figure.

algorithm - named Popularity Amongst Friends (PAF) - for a binary rating matrix. In Section II-B, we show some experimental results on the MovieLens and Netflix datasets. We compare with OptSpace [3], which is motivated by the low-rank completion problem and is a representative of this class of works. The empirical results reveal that the PAF algorithm has similar BER compared to OptSpace. We also present results for different values of the algorithm parameter (size of list of friends). Having demonstrated the algorithm performance on real data, in Section III, we turn to its theoretical analysis. We consider the data model proposed in [1], [2].

Summary of the data model: To motivate this model, consider an ideal situation where users and items are clustered, and users within a cluster rate items within a cluster by the same value. The rating matrix in this ideal situation (denoted by X) is then a block constant matrix. The observations are obtained from X by passing its entries through a binary symmetric channel (BSC) with parameter p (defined in Section III-A), and an erasure channel with erasure probability ϵ (defined in Section III-A). Moreover, the row and column clusters are *unknown*. The block constant model captures the fact that similar users rate similar items similarly, and the unknown row (column) clusters represent the fact that the sets of similar users (items) are not known. The erasures represent missing data, while the BSC represents the noisy behavior of the users. This model is described in detail in Section III-A. In this paper, we present a detailed analysis of PAF for this model for the underlying data.

To give an outline of our results, suppose that the rating matrix is of size $n \times n$ and the erasure probability $\epsilon = 1 - c/n^{\alpha}$ for c > 0, $\alpha \in [0, 1]$ and the BSC error probability p. We note that α controls the rate at which the erasure probability approaches 1. This rate plays a crucial role in determining the performance of PAF. Suppose the rows, as well as the columns are clustered with each cluster having size k. We identify three different performance

regimes, which are illustrated in Fig. 1, in the limit as $n \to \infty$.

- When α ∈ [0, 1/2), if the cluster size (k) is greater than n^{α-γ_n} where γ_n → 0, then the BER approaches 0 (Phase I of Fig. 1). This result in stated in Theorem 1 of Section III-B.
- When α ∈ [0, 1/2), if the cluster size (k) is less than n^{α-γ}, γ > 0, the BER is bounded away from zero and a lower bound is obtained in terms of the BSC error probability and γ (Phase II of Fig. 1). This result is stated in Theorem 2 of Section III-B. Further, in Theorem 2, we also identify the exact limiting BER (except for some special cases of γ) and also the optimal parameter for PAF.
- For $\alpha > 1/2$, the BER always approaches 1/2 (Phase III of Fig. 1). This result is stated in Theorem 3 of Section III-B.
- We then study a lower bound on the performance of such a recommender, and compare this with the performance of PAF. We state this result in Theorem 4 of Section III-B.

The main results are proven in Section IV, Section V and Section VI, followed by a conclusion in Section VIII. We present the proofs of several related lemmas in the Appendix.

II. THE ALGORITHM AND ITS PERFORMANCE ON REAL DATA

In Section II-A, we describe the PAF algorithm, and in Section II-B we evaluate its performance on some real datasets.

A. The PAF algorithm

Suppose Y is an $m \times n$ user-item matrix with entries in $\{0, 1, *\}$. The rows represent the users and the columns represents the items. If the (i, j)th entry Y(i, j) is 1 (or 0), then we interpret it as "user *i* likes (or does not like) the item *j*". A '*' indicates an unobserved rating. Upon observing Y, we want to recommend an item (a column) to user 1. For rows *i* and *j*, consider the number of entries that they agree on:

$$s_{ij} := \sum_{k=1}^{n} \mathbf{1}_{\{\mathbf{Y}(i,k)\neq *\}} \cdot \mathbf{1}_{\{\mathbf{Y}(j,k)\neq *\}} \cdot \mathbf{1}_{\{\mathbf{Y}(i,k)=\mathbf{Y}(j,k)\}},\tag{1}$$

where $\mathbf{1}_{\{.\}}$ denotes the indicator function. We use the following PAF algorithm to recommend an item j_0 to user 1.

PAF(T):

- 1) (Select the top T nearest rows) Compute s_{1i} , for i = 1, 2, 3, ..., m. Select the top T rows with the highest values of similarity, where T is a parameter whose choice is discussed later.
- 2) (Pick the most popular column) Amongst the columns j such that $\mathbf{Y}(1, j) = *$, select the column having maximum number of 1's amongst the top T neighbors. Break ties randomly.

Suppose we represent each row by a vertex in a graph with an edge between vertex i and j iff $s_{ij} > 0$. Then to recommend an item to user 1, the above algorithm depends only on the rows neighboring to user 1, and chooses the most popular item amongst the top few neighbors. Let \bar{d} denote the average degree of a vertex in this graph.

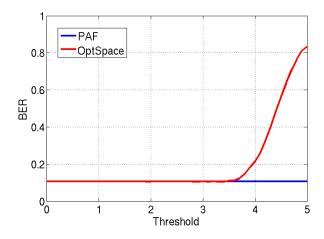


Fig. 2. Performance comparison of OptSpace with PAF for the MovieLens dataset (1,000,209 ratings), as the threshold used to quantize the estimated values of OptSpace changes.

Then the complexity of Step 1 is $O(\bar{d}m)$, and since \bar{d} is usually much smaller than m, the overall complexity of Step 1 is *low*.

We note that several variants of the similarity metric are feasible, but as we show below, the PAF algorithm described above has competitive performance on real datasets, and is also amenable to analysis.

B. Experimental results and discussion

We consider the MovieLens data [19] (consisting of 1,000,209 ratings for 3952 movies made by 6040 users) as well as a snapshot of the Netflix data [4] (consisting of 818,229 ratings for 4289 movies made by 7457 users, obtained in year 2000). For both MovieLens and Netflix, the ratings are integers between 1 and 5. To apply the PAF algorithm, we quantize the ratings: 4 and 5 are mapped to 1 ("recommended" movies), while 1, 2 and 3 are mapped to 0 ("not recommended" movies). We split the ratings as train and test data as follows. For each user, we randomly hide 30% of the ratings, and use these as the test data. We train our algorithms on the remaining data. We can check correctness of a recommendation only if the rating of the recommended movie is hidden.

We compare the performance of the PAF algorithm with OptSpace (the algorithm proposed in [3]). OptSpace uses ratings on the scale 1-5 as input and outputs real valued rating estimates. Since OptSpace outputs real values, in order to compute the BER, we map the predicted ratings below 3.5 to 0, and the predicted ratings above 3.5 to 1. The BER is computed over the same set as for the PAF algorithm. Using a threshold of 3.5 is not necessarily optimal. In Fig. 2, we see how the performance of OptSpace vary for the MovieLens dataset as we change the threshold from 1 to 5. When the threshold is 0, OptSpace estimate all the entries as 1's, and it's performance exactly matches with PAF. At the other extreme, when the threshold is 5, OptSpace estimates everything as 0's, and it's performance degrades. Because of the rating quantization scheme that we use (mapping $\{1, 2, 3\}$ to 0, and $\{4, 5\}$ to 1), only a threshold between 3 and 4 makes sense. Since we do not see any significant improvement of

performance by optimizing over this threshold, we continue to use 3.5 as the threshold. Similar behavior is also observed for the Netflix dataset. For both PAF and OptSpace, we have chosen the parameters that yield the best performance on the test data.

								(c) MovieLens data, after removing			
(a) Original MovieLens data (b) A snapshot of Netflix dat						a t	the popular movies (1,000,209 rat-				
(1,000,209 ratings) (818,229 ratings)							i	ings)			
	PAF(100)	OptSpace			PAF(80)	OptSpace			PAF(55)	OptSpace	
BER	0.103	0.108		BER	0.116	0.127		BER	0.321	0.327	
RMSE	0.748	0.733		RMSE	0.942	0.742		RMSE	1.010	0.901	

TABLE I COMPARISON OF BER AND RMSE OF PAF WITH OPTSPACE

Table I(a) and I(b) show that in terms of BER, the PAF algorithm and OptSpace are close for both the MovieLens as well as the Netflix data. We see that PAF is comparable to OptSpace. We also compare both these methods in terms of their root mean square error (RMSE). To compute the RMSE for PAF we map the binary estimates to a scale a 1-5 as the following. A 0 is mapped to 2 (average of $\{1, 2, 3\}$), and a 1 is mapped to 4.5 (average of $\{4, 5\}$). (Although this mapping is not necessarily optimal, we do not try to optimize it.) From the RMSE values in Table I(a) and Table I(b), we see that for the MovieLens dataset both the algorithms are comparable and for the snapshot of Netflix dataset, OptSpace performs better than PAF in terms of RMSE. A comparison of this with the BER comparison tells us that improvement in RMSE has little impact on BER, which is a reflection of the poor confidence interval in the estimate. For this reason, we believe binary alphabet and the BER metric are more relevant for these datasets. This point is discussed further in Section III-A in the paragraph Why binary.

Fig. 3(a) shows how the PAF(T) performs for different values of T for the MovieLens data. We see that the BER is minimized around T = 100. We also note that for the snapshot of Netflix data we consider, the BER is minimized at around T = 80. In Theorem 2 of Section III-B, we show that the minimum BER is achieved at T = k (the "true" cluster size), and hence the minimum in Fig. 3(a) is related to the degrees of freedom in the data.

If we use T = m, then we get the global popularity algorithm, and it has a BER of about 0.16 for the MovieLens dataset. This indicates that the dataset has several movies, which are popular amongst most users, and hence their ratings are easy to predict. The true test of a collaborative filter is on datasets where a single row or column does not reveal too much information about its missing entries. Since PAF algorithm is biased towards globally popular movies, to test its performance further, for the MovieLens dataset we remove all movies with more than 60% ratings as 1. Even for this "filtered" dataset, we see from Table I(c) that the PAF algorithm and OptSpace are comparable. Fig. 3(b) shows that the minimum BER is achieved when T is around 55.

Remark 1: If we look at PAF, we see that most of its computational time is spent in finding the row correlations. As the data evolves with time, in the sense that new user/movie enters in the data or users rate more existing movies, then the row correlations can be updated efficiently since usually only a few of the row correlations are

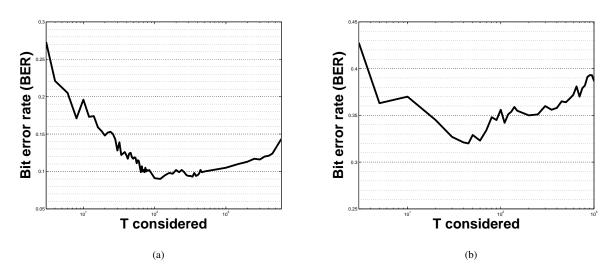


Fig. 3. Bit error rate of PAF for different values of T, for the MovieLens data with 1,000,209 ratings. While (a) compares the BER for the original MovieLens data, (b) compares the BER for the MovieLens data after filtering out the popular movies with more than 60 % of their ratings as 1's.

affected at a time.

In summary, the PAF algorithm yields competitive performance on real data, even though it used only quantized ratings (as against to 1-5 for OptSpace). To explain the competitive performance of the PAF algorithm, in the following section, we analyze its performance for a binary matrix model introduced in [1].

III. ANALYSIS OF THE PAF ALGORITHM

In Section III-A we describe our mathematical model (first introduced in [1], [2]) and in Section III-B we state and discuss our main results. But before we begin with analyzing PAF, we set up some notation.

Notation: By $X \sim B(n, p)$ we mean that a random variable X is binomially distributed with parameters n and p. For two real valued functions f(n) and g(n), if there exist strictly positive M and n_0 such that $|f(n)| \leq M|g(n)|$ for all $n > n_0$, then we denote f(n) = O(g(n)) and $g(n) = \Omega(f(n))$. If f(n) = O(g(n)) and $f(n) = \Omega(g(n))$ then we say $f(n) = \Theta(g(n))$. We say f(n) = o(g(n)) if $\lim_{n\to\infty} \frac{f(n)}{g(n)} = 0$, and $f(n) \doteq g(n)$ if $\lim_{n\to\infty} \frac{f(n)}{g(n)} = 1$. For a sequence of real valued functions $\{f_i(n)\}_{i\in I}$ and g(n), if there exist strictly positive M and n_0 (both independent of i) such that for $i \in I$ and for $n > n_0$ we have $|f_i(n)| \leq M|g(n)|$, then we denote $\{f_i(n)\}_{i\in I} = O(g(n))$. Other order notations for sequence of functions are defined in a similar manner. For a matrix **X**, **X**(:, j) denotes the jth column of **X**. For a vector $\bar{y} \in \{0, 1, *\}^n$ where * denotes an erasure, $|\bar{y}|_0$, $|\bar{y}|_1$ and $|\bar{y}|$ represent number of 0's, number of 1's and the total number of 0's and 1's respectively. For a sequence of events $\{A_n\}$, if $P[A_n] \to 1$ with n, then we say that A_n occurs w.h.p. . For parameters that depend on the data size n (e.g., ϵ , k, etc.), we do not show this dependence explicitly unless it is not clear from the context.

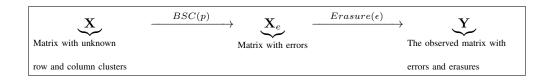


Fig. 4. Summary of the data model.

A. The Data Model

We consider an $n \times n$ matrix **X** whose entries are binary. The rows of the matrix represent users and the columns represent items. Suppose $\mathcal{A} = \{A_i\}_{i=1}^r$ and $\mathcal{B} = \{B_i\}_{i=1}^r$ are two partitions of [1:n], representing sets of similar users and items. We call the sets $A_i \times B_j$ clusters, and call A_i 's $(B_j$'s) the row (column) clusters. We assume that for all i = 1, 2, ..., r, we have $|A_i| = |B_i| = k$. The matrix **X** is constant over the cluster $A_i \times B_j$ and the entries are i.i.d. Bernoulli (1/2) ¹ across the clusters. Formally, if $(p,q) \in A_i \times B_j$, then $\mathbf{X}(p,q) = \chi_{ij}$ where $\{\chi_{ij}\}_{i,j=1}^r$ are i.i.d. Bernoulli(1/2). The observed matrix **Y** is obtained by passing the entries of **X** independently through binary symmetric channel (BSC) (defined below) with parameter p, and then through a binary erasure channel (defined below) with erasure probability ϵ . The entries of the observed matrix **Y** are from $\{0, 1, *\}$, where * denotes an erased entry. Fig. 4 Summarizes our data model.

The BSC is a binary input, binary output channel that makes an error with probability p ([20]). In our case, it models noisy behavior of users. In the binary erasure channel, every bit is erased with probability ϵ , and the receiver knows which bits have been erased ([20]). The erasure channel models the missing entries in the rating matrix.

Why binary?: We consider the case of binary entries for simplicity, and like in [2], this can be relaxed to allow any finite alphabet. The choice of the binary alphabet not only leads to a simpler description of the main ideas, but as explained below, it is also a case of practical interest.

- For datasets such as Netflix, even the best known methods have a root mean square error (RMSE) of 0.8567 [16], which on a scale of 1-5 elicits poor confidence in the estimate. This is because, even in the absence of variance (i.e., when all the contribution to RMSE comes from the bias), the confidence interval for such an estimate is ±0.8567, which shows poor confidence on a scale of 1-5. However, the task of determining whether a movie is liked (say rating ≥ 4) or not can be done with more reliability, suggesting the importance of the binary alphabet in what appears to be very noisy data. (In fact, in Section II-B, we saw that the PAF algorithm uses quantized inputs on the binary scale (instead of 1-5) but still yields competitive performance compared to OptSpace, which uses the unquantized inputs.)
- In many datasets, users tend to rate items either very high or very low. For example, this was observed in a recent study by Youtube [21], [22], which prompted the switch to a binary rating scale instead of 1-5.

¹A random variable X is called Bernoulli(p), if Pr[X = 1] = p, and Pr[X = 0] = 1 - p.

We also note that all our results can be extended to the case when X is $m \times n$ and the clusters are nonuniform, provided $m = \Theta(n)$ and all the cluster sizes are of same order. Since the non-uniform case does not offer any additional new insights, in this paper we have chosen to use the uniform case, which leads substantially simpler notation.

B. Main Results and Discussion

Upon observing \mathbf{Y} , suppose PAF(T) recommends a column j_{max} . The probability of error for this recommendation is

$$P_e[\mathsf{PAF}(T)] = Pr[\mathbf{X}(1, j_{max}) = 0].$$

Here we study how the PAF algorithm performs for the matrix model discussed above, and identify three different performance regimes based on the erasure rate and the cluster size. In the following, we assume that the erasure probability $\epsilon = 1 - \frac{c}{n^{\alpha}}$ for some c > 0 and $\alpha > 0$, and assume that the true cluster size k is known. The value of α determines the rate at which the erasure probability approaches unity as n grows. We have the following theorems.

1) Low Erasure Rate, Large Cluster Size: This regime is illustrated by the Phase I of Fig. 1 and the main result is as follows. Recall that without loss of generality, we recommend an item to user 1.

Theorem 1 ($\alpha < 1/2$, large cluster size): Assume that $\alpha \in (0, 1/2)$, and the BSC error probability $p \in [0, 1/2)$. Suppose there exists a sequence $\gamma_n \ge 0$ such that $\gamma_n \to 0$ and $k \ge n^{\alpha - \gamma_n}$. Then the following are true.

a) If k = o(n), then $P_e[PAF(k)] \to 0$.

b) If $k = \Theta(n)$, then $P_e[PAF(k)]$ not all entries of the 1st row of X are 0's] $\rightarrow 0$.

For $\alpha = 0$, the error probability goes to zero as long as k increases to infinity with n.

This result is proved in Section IV but next we describe the main intuition behind the result. When $\alpha < 1/2$, there are enough samples to distinguish the neighbors from A_1 ("good" neighbors) from the neighbors outside A_1 ("bad" neighbors). In fact, all the top k neighbors selected by the PAF algorithm are good with high probability. Moreover, when $\gamma_n \rightarrow 0$, we show that the most popular column has overwhelming number of 1's compared to 0's. We then show that this cannot happen unless the true rating of the most popular column is 1 with high probability (w.h.p.).

Remark 2: When r is bounded (i.e., $k = \Theta(n)$), we need the assumption that not all entries in the 1st row of **X** are 0's, because there is a nonzero probability that all entries of the 1st row of **X** are 0's. In this case we will always make a wrong recommendation.

Remark 3: It is also of interest to know the rate at which the error probability goes to zero. The convergence rate crucially depends on γ_n in a non-trivial manner and we are unable to find a clean bound. However, for $\gamma_n = 0$ we can find a bound on the error probability, and we have $P_e[PAF(k)] = O\left(1/c_1^{\sqrt{\log n}}\right)$ for some $c_1 > 1$. We also note that this bound is not tight in general.

2) Low Erasure Rate, Small Cluster Size: From the empirical results in Section II-B, we see that 0 < BER < 1/2. If we assume that our asymptotic model is applicable to the data size considered, then the regime of Theorem 1 does not seem to capture this. Theorem 2 stated below identifies a regime where the asymptotic BER of the PAF algorithm is bounded away from both 0 and 1/2. (Phase II of Fig. 1 illustrates this regime.)

Theorem 2 ($\alpha < 1/2$, small cluster size): Assume that $\alpha \in (0, 1/2)$, and the BSC error probability $p \in [0, 1/2)$. Suppose there is a constant $\gamma \in (0, \alpha]$ and $g_n = o(1)$ such that the cluster size $k = n^{\alpha - \gamma + g_n}$. Then the limit $\lim_{n\to\infty} P_e[PAF(k)]$ exists, and we have the following.

• If $1/\gamma$ is not an integer, then

$$\lim_{n \to \infty} P_e[\mathtt{PAF}(k)] = \frac{p^{\left\lfloor \frac{1}{\gamma} \right\rfloor}}{p^{\left\lfloor \frac{1}{\gamma} \right\rfloor} + (1-p)^{\left\lfloor \frac{1}{\gamma} \right\rfloor}}$$

• If $1/\gamma$ is an integer, then

$$\frac{p^{\frac{1}{\gamma}}}{p^{\frac{1}{\gamma}} + (1-p)^{\frac{1}{\gamma}}} \leq \lim_{n \to \infty} P_e[\mathsf{PAF}(k)] \leq \frac{p^{\frac{1}{\gamma}-1}}{p^{\frac{1}{\gamma}-1} + (1-p)^{\frac{1}{\gamma}-1}}.$$

Moreover T = k is optimal, in the sense, that $\forall T$,

$$\lim_{n \to \infty} P_e[\mathsf{PAF}(k)] \le \lim \inf_{n \to \infty} P_e[\mathsf{PAF}(T)].$$

We prove this theorem in Section V, but below we provide some intuition.

As in Theorem 1, when $\alpha < 1/2$, for T = k most neighbors picked are good with high probability. However, since $\gamma > 0$, the number of 1's for the most popular movie is concentrated on $\lfloor 1/\gamma \rfloor$ when $1/\gamma$ is not an integer (and is concentrated on $\{1/\gamma - 1, 1/\gamma\}$ when $1/\gamma$ is an integer), which is finite. Thus, even though the algorithm picks the good neighbors, it fails to average out the noise in the ratings completely, leading to a BER bounded away from 0.

Furthermore, Theorem 2 states that in the limit as $n \to \infty$, T = k is optimal. This is expected since for T < kwe do not use the full set of good neighbors, and for T > k, we pick bad neighbors. As T approaches n, the PAF algorithm approaches the global popularity algorithm, and for our mathematical model, its BER is 1/2. We note that for the MovieLens dataset with popular movies removed, Fig. 3 suggests an optimal value of T = 55, which is a reflection of the user cluster size.

3) High Erasure Rate: The above two theorems discuss the case when $\alpha < 1/2$. In this case, w.h.p. the PAF algorithm can filter out the bad neighbors. But when $\alpha > 1/2$, there are few samples to distinguish the good neighbors from the bad ones. In fact, amongst the top T neighbors, only a vanishingly small fraction are good neighbors. This forces the BER to approach 1/2, and is stated in Theorem 3 below, which is proved in Section VI.

Theorem 3 ($\alpha > 1/2$): Assume that $\alpha > 1/2$, the BSC error probability p = 0, and k = o(n). Then $\forall T$,

$$P_e[\mathtt{PAF}(T)] \to 1/2.$$

In the regime of Theorem 3, the errors occur mainly due to the fact that the PAF algorithm cannot identify the good neighbors. Some side information about the similarity amongst users (for example information about social connections, locations, etc.) would help the algorithm to find the good neighbors. In Fig. 1, Phase III represents this high erasure rate regime.

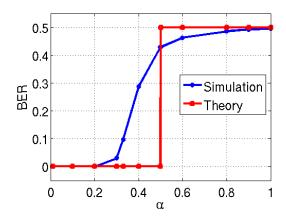


Fig. 5. Comparison of the asymptotic analysis vs simulation for n = 1000, k = 10, p = 0.2, and varying α .

Remark 4: In the regime of Theorem 3, i.e., for $\alpha > 1/2$, we need that $r \to \infty$ to prove that BER goes to 1/2. If r stays bounded, then we believe that the BER would be bounded away from 1/2 and 0. But we are unable to prove this yet.

A numerical example: Given the above three theorems describing the asymptotic performance of PAF under various regimes, it is of interest to understand if such asymptotics are valid for finite data size. To answer this, we simulate datasets using the our data model with n = 1000, k = 10, p = 0.2, and with varying α . Fig. 5 shows that even for this small dataset, the asymptotic theory matches well with the simulation for $\alpha < 1/3$ and $\alpha > 1/2$. Since $k = n^{1/3}$, $\alpha < 1/3$ represents the regime of Theorem 1. Similarly, $\alpha > 1/2$ represents the regime of Theorem 3. In the regime of Theorem 2 (i.e., for $1/3 < \alpha < 1/2$), there is a gap between the asymptote and simulation, and we need to consider larger dataset to reduce this gap.

4) Suboptimality of PAF: Having seen the performance of PAF in the above theorems, from a mathematical perspective it is natural to ask if PAF is optimal for the above data model. Let $P_e(n)$ denotes the error probability of a given recommender, parametrized by the matrix size n.

Theorem 4: Suppose the BSC error probability $p \in [0, 1/2)$.

• Converse: If $k^2 \leq n^{\alpha - \gamma + g_n}$ for $\gamma \in [0, \min(\alpha, 1)]$ and $g_n = o(1)$, then for any recommender

$$\lim \inf_{n \to \infty} P_e(n) \ge \frac{p^{\left\lfloor \frac{1}{\gamma} \right\rfloor}}{p^{\left\lfloor \frac{1}{\gamma} \right\rfloor} + (1-p)^{\left\lfloor \frac{1}{\gamma} \right\rfloor}}$$

• Achievability: Assume $\alpha \in (0, 1/2)$, and suppose that k = o(n). If there exists $\gamma_n = o(1)$ such that $k^2 \ge n^{\alpha - \gamma_n}$, then there exists an algorithm (described in the proof) s.t.,

$$P_e(n) \to 0$$

Moreover, if $k^2 = n^{\alpha - \gamma + g_n}$ for $\gamma \in (0, \min(\alpha, 1)]$ and $g_n = o(1)$, then

$$\frac{p^{\left\lfloor\frac{1}{\gamma}\right\rfloor}}{p^{\left\lfloor\frac{1}{\gamma}\right\rfloor} + (1-p)^{\left\lfloor\frac{1}{\gamma}\right\rfloor}} \le \lim_{n \to \infty} P_e(n) \le \frac{p^{\left\lceil\frac{1}{\gamma} - 1\right\rceil}}{p^{\left\lceil\frac{1}{\gamma} - 1\right\rceil} + (1-p)^{\left\lceil\frac{1}{\gamma} - 1\right\rceil}}.$$

12

Remark 5: We note that the lower and upper bound in the final expression of Theorem 4 are identical, unless $1/\gamma$ is an integer.

The lower bound in the converse is obtained by using an oracle, which tells us the true clusters (\mathcal{A} and \mathcal{B}), and then using techniques similar to ones used in proving Theorem 2. The achievability proof uses that for $\alpha < 1/2$ and $r > c_1 \log n$, w.h.p. we can cluster the matrix correctly. Then the result for $k^2 \ge n^{\alpha - \gamma_n}$ follows from arguments similar to those used in proving Theorem 1; and the result for $k^2 = n^{\alpha - \gamma + g_n}$ is obtained by using arguments similar to those used in proving Theorem 2. A more detailed proof is presented in Section VII.

Comparing Theorem 1 and Theorem 2 with Theorem 4, we see that PAF is suboptimal. But PAF is computationally faster than the algorithm that achieves the bounds in Theorem 4 (described in the proof), since it does not require to do any explicit clustering of the rows and the columns. This is one of the main reasons why we consider PAF in this paper (instead of the clustering based algorithm in [2] or in the proof of Theorem 4). In Section II-B, we have already seen the competitive performance of PAF on real world datasets, which makes PAF even more appealing.

In the following, we present the proofs of these four theorems.

IV. PROOF OF THEOREM 1

The PAF algorithm has two steps. First we find the neighbors, and then we recommend using the popularity amongst the neighbors. We analyze the errors in these steps separately.

A. Analysis of Step 1 of the Algorithm

We show that for $\alpha < 1/2$, w.h.p. the top k rows are all from the cluster of user 1, namely A_1^2 . First we obtain the following two lemmas that will help us in proving this. Recall that p denotes the error probability of the BSC.

Lemma 1 (Overlap with rows within cluster): For any $\delta \in (0,1)$, we have w.h.p. for all i in A_1 ,

$$s_{1i} \ge n^{1-2\alpha}((1-p)^2 + p^2)(1-\delta)$$

Proof: We see that $s_{11} \sim B(n, 1-\epsilon)$ and for $i \in A_1 \setminus \{1\}$, $s_{1i} \sim B(n, (1-\epsilon)^2((1-p)^2+p^2))$. In other words, for $i \in A_1 \setminus \{1\}$, s_{1i} is a Binomial random variable with $\mathbb{E}[s_{1i}] = n(1-\epsilon)^2((1-p)^2+p^2) = cn^{1-2\alpha}((1-p)^2+p^2)$; and s_{11} is a Binomial random variable with $\mathbb{E}[s_{11}] = n(1-\epsilon) = cn^{1-\alpha}$. The lemma is now a direct consequence of the Chernoff bound [23, Theorem 1.1], together with the union bound.

Lemma 2 (Overlap with rows outside cluster): There is a constant $c_1 \in (0, 1)$, such that for any $\delta \in (0, 1)$, we have w.h.p. for all *i* outside A_1 ,

$$s_{1i} \le n^{1-2\alpha} [(1-p)^2 + p^2 - c_1(1-2p)^2](1+\delta).$$

Proof: The proof is given in Appendix A.

²If for a row cluster A_i , \mathbf{X}_{A_i} (**X** restricted to the rows of A_i) is identical to \mathbf{X}_{A_1} , then for all practical purpose we can include all the rows of A_i in A_1 itself. Throughout this proof, we assume that the rows from all the clusters identical to A_1 have already been included in A_1 . Thus for $i \notin A_1$, the *i*th row and the 1st row differ at least at one column cluster.

Since p < 1/2, the lower bound of Lemma 1 is greater than the upper bound of Lemma 2 for a sufficiently small value of δ . Thus, w.h.p. we have $\min_{i \in A_1} s_{1i} \ge \max_{j \notin A_1} s_{1j}$, i.e., all the top k rows chosen by PAF(k) are from A_1 . In other words, if $E_{1,n}$ denotes the event that there is an error in Step 1 of the algorithm, i.e., PAF(k) chooses some rows from outside A_1 , then

$$Pr[E_{1,n}] \to 0, \text{ as } n \to \infty.$$
 (2)

Remark 6: The above two lemmas are valid for both case a) with k = o(n) and case b) with $k = \Theta(n)$.

B. Analysis of Step 2 of the Algorithm

Suppose $\alpha \in (0, 1/2)$. First we condition on the event that Step 1 does not make an error (i.e., the event $E_{1,n}^c$). Let S denote the set of column indices such that $\mathbf{X}(1, j) = 1$ and $\mathbf{Y}(1, j) = *$, and suppose \mathbf{X}_k and \mathbf{Y}_k denote the sub-matrices of \mathbf{X} and \mathbf{Y} respectively, consisting of the top k neighbors. Also let j_{max} denote the most popular column chosen by PAF(k), i.e., $j_{max} := \arg \max_{j \in S} |\mathbf{Y}_k(:, j)|_1$. The statistics of the columns in S are independent of the event $E_{1,n}$. Thus, conditioned on $E_{1,n}^c$, for $j \in S$, we have $|\mathbf{Y}_k(:, j)|_1 \sim B(k, (1 - \epsilon)(1 - p))$. Define $\mu_Y := E[|\mathbf{Y}_k(:, j)|_1]$ and $\sigma_Y^2 := Var(|\mathbf{Y}_k(:, j)|_1)$. We note that because of the i.i.d. nature of the columns of \mathbf{Y} , the mean μ_Y and the variance σ_Y^2 do not depend on j. We have the following lemma.

Lemma 3 (1's form overwhelming majority in the most popular column): Let j_{max} be the most popular column. Under both case a) and b), there exists a sequence of positive reals $\{c_n\}$, such that $c_n \to \infty$ with n, and w.h.p.

$$\mathbf{Y}_k(:, j_{max})|_1 - |\mathbf{Y}_k(:, j_{max})|_0 \ge c_n.$$

Proof: The proof is given in Appendix B.

Now we use Lemma 3 to prove that PAF makes vanishingly small probability of error. Suppose

$$\mathcal{M}_n := \{ \bar{y} \in \{0, 1, *\}^k : (|\bar{y}|_1 - |\bar{y}|_0) \ge c_n \},\$$

where $\{c_n\}$'s are as in Lemma 3. We also observe that for a column j,

$$\mathbf{X}_{k}(:,j) \longrightarrow \mathbf{Y}_{k}(:,j) \longrightarrow \{j_{max} = j\},\tag{3}$$

i.e., the random variables $\{\mathbf{X}_k(:,j), \mathbf{Y}_k(:,j), \{j_{max} = j\}\}$ form a Markov chain. We are interested in finding the overall probability of error. Due to the i.i.d. nature of the data model, all the columns of **X** have same distribution. Thus we have

$$P_{e}[\mathsf{PAF}(k)] = \sum_{j=1}^{n} Pr[j_{max} = j] \cdot Pr[\mathbf{X}(1, j) = 0 | j_{max} = j]$$
$$= Pr[\mathbf{X}(1, 1) = 0 | j_{max} = 1].$$
(4)

Here on, we analyze the error probability conditioned on the event that $j_{max} = 1$. In the following, by $p_{k,j}(\bar{y})$ we mean $Pr[\mathbf{Y}_k(:,j) = \bar{y}|j_{max} = j, E_{1,n}^c]$. Thus

$$\begin{split} P_{e}[\text{PAF}(k)] &= Pr[\mathbf{X}(1,1) = 0 | j_{max} = 1] \\ &\stackrel{(a)}{=} Pr[\mathbf{X}(1,1) = 0 | j_{max} = 1, E_{1,n}^{c}] + o(1) \\ &= \sum_{\bar{y} \in \{0,1,*\}^{k}} Pr[\mathbf{X}(1,1) = 0, \mathbf{Y}_{k}(:,1) = \bar{y} | j_{max} = 1, E_{1,n}^{c}] + o(1) \\ &\stackrel{(b)}{=} \sum_{\bar{y} \in \mathcal{M}_{n}} Pr[\mathbf{X}(1,1) = 0, \mathbf{Y}_{k}(:,1) = \bar{y} | j_{max} = 1, E_{1,n}^{c}] + o(1) \\ &\stackrel{(c)}{=} \sum_{\bar{y} \in \mathcal{M}_{n}} Pr[\mathbf{X}(1,1) = 0 | \mathbf{Y}_{k}(:,1) = \bar{y}, E_{1,n}^{c}] \cdot p_{k,1}(\bar{y}) + o(1) \\ &\stackrel{(d)}{=} \sum_{\bar{y} \in \mathcal{M}_{n}} \frac{Pr[\mathbf{Y}_{k}(:,1) = \bar{y} | \mathbf{X}(1,1) = 0, E_{1,n}^{c}]}{2Pr[\mathbf{Y}_{k}(:,1) = \bar{y} | E_{1,n}^{c}]} p_{k,1}(\bar{y}) + o(1) \\ &= \sum_{\bar{y} \in \mathcal{M}_{n}} \frac{p^{|\bar{y}|_{1}(1-p)|\bar{y}|_{0}}}{p^{|\bar{y}|_{1}(1-p)|\bar{y}|_{0}} + p^{|\bar{y}|_{0}(1-p)|\bar{y}|_{1}}} p_{k,1}(\bar{y}) + o(1) \\ &= \sum_{\bar{y} \in \mathcal{M}_{n}} \frac{p^{|\bar{y}|_{1}-|\bar{y}|_{0}}}{p^{|\bar{y}|_{1}-|\bar{y}|_{0}}} p_{k,1}(\bar{y}) + o(1) \\ &\leq \max_{\bar{y} \in \mathcal{M}_{n}} \frac{p^{|\bar{y}|_{1}-|\bar{y}|_{0}}}{p^{|\bar{y}|_{1}-|\bar{y}|_{0}}} + (1-p)^{|\bar{y}|_{1}-|\bar{y}|_{0}}} + o(1) \\ &\stackrel{(e)}{=} o(1), \end{split}$$
 (5)

where (a) follows from (2), (b) is true because Lemma 3 says that \mathcal{M}_n happens w.h.p., (c) is due to the Markov property (3) and the notation of $p_{k,j}(\bar{y})$, (d) is the Bayes' expansion, and (e) is true since for $\bar{y} \in \mathcal{M}_n$, $|\bar{y}|_1 - |\bar{y}|_0 \ge c_n$, and the fact that for p < 1/2, $\frac{p^x}{p^x + (1-p)^x} \to 0$ ans $x \to \infty$. This proves that $P_e[\mathsf{PAF}(k)] \to 0$.

When $\alpha = 0$ and k increases to infinity with n, by following a similar line of statements as above, we see that there are increasingly many 1's in the most popular column, and 1's also for a majority in that column, thus the error probability approaches 0. We omit the details here.

V. PROOF OF THEOREM 2

The analysis for the Step 1 of the algorithm is exactly same as in Section IV-A. Here we analyze the Step 2 of PAF(k), conditioned on the event that all the top k neighbors are good (the event $E_{1,n}^c$).

Recall that $k = n^{\alpha - \gamma + g_n}$. We show that in this case the most popular column of \mathbf{Y}_k (the top k rows of \mathbf{Y}) has a finite number of unerased entries. This allows us to find a lower bound on the probability of error. Let \mathcal{H} denote the set of column indices such that $\mathbf{Y}(1, j) = *$, i.e., the columns where entries of the first row are "hidden".

Lemma 4 (Finite number of unerased entries): W.h.p.

$$\max_{j \in \mathcal{H}} |\mathbf{Y}_k(:,j)| \le \lfloor 1/\gamma \rfloor.$$

Proof: The proof is given in Appendix C.

15

As in the previous section, let j_{max} be the column that is recommended by the PAF algorithm. Due to Lemma 4, we have $|\mathbf{Y}_k(:, j_{max})|_1 \leq \lfloor 1/\gamma \rfloor$ w.h.p.. When $1/\gamma$ is not an integer, the following lemma says that w.h.p. it is infact equal to $\lfloor 1/\gamma \rfloor$, i.e., in the most popular column, all the observed entries are 1's.

Lemma 5: If $\lfloor 1/\gamma \rfloor$ is not an integer, then w.h.p.

$$|\mathbf{Y}_k(:, j_{max})|_1 = \lfloor 1/\gamma \rfloor$$
, and $|\mathbf{Y}_k(:, j_{max})|_0 = 0$.

Proof: The proof is given in Appendix D.

Suppose

$$\mathcal{I}_n := \{ \bar{y} \in \{0, 1, *\}^k : |\bar{y}|_1 = \lfloor 1/\gamma \rfloor, \text{ and } |\bar{y}|_0 = 0 \}.$$

Lemma 5 says that \mathcal{I}_n happens with high probability. We want to find the limiting behavior of the total probability of error. By following the steps as in (5) and replacing the event M by the event I (this replacement is justified due to Lemma 5), we have

$$\begin{split} P_{e}[\mathtt{PAF}(k)] &= \sum_{\bar{y} \in \mathcal{I}_{n}} \frac{p^{|\bar{y}|_{1} - |\bar{y}|_{0}}}{p^{|\bar{y}|_{1} - |\bar{y}|_{0}} + (1 - p)^{|\bar{y}|_{1} - |\bar{y}|_{0}}} p_{k,1}(\bar{y}) + o(1) \\ &\stackrel{(a)}{=} \frac{p^{\lfloor \frac{1}{\gamma} \rfloor}}{p^{\lfloor \frac{1}{\gamma} \rfloor} + (1 - p)^{\lfloor \frac{1}{\gamma} \rfloor}} \sum_{\bar{y} \in \mathcal{I}_{n}} p_{k,1}(\bar{y}) + o(1) \\ &\stackrel{(b)}{=} \frac{p^{\lfloor \frac{1}{\gamma} \rfloor}}{p^{\lfloor \frac{1}{\gamma} \rfloor} + (1 - p)^{\lfloor \frac{1}{\gamma} \rfloor}} (1 - o(1)) + o(1) \\ &= \frac{p^{\lfloor \frac{1}{\gamma} \rfloor}}{p^{\lfloor \frac{1}{\gamma} \rfloor} + (1 - p)^{\lfloor \frac{1}{\gamma} \rfloor}} + o(1), \end{split}$$

where (a) is true due to the definition of the set I, and (b) is true because of Lemma 5 (\mathcal{I}_n happens w.h.p.). Thus we have proved that

$$\lim_{n \to \infty} P_e[\mathsf{PAF}(k)] = \frac{p^{\lfloor \frac{1}{\gamma} \rfloor}}{p^{\lfloor \frac{1}{\gamma} \rfloor} + (1-p)^{\lfloor \frac{1}{\gamma} \rfloor}}.$$

B. When $1/\gamma$ is an Integer

We first prove the lower bound on the probability of error. Due to Lemma 4, we have that $|\mathbf{Y}_k(:, j_{max})|_1 \le 1/\gamma$ w.h.p.. Define

$$\mathcal{J}_n := \{ \bar{y} \in \{0, 1, *\}^k : |\bar{y}| \le 1/\gamma \}.$$

Thus Lemma 4 says that \mathcal{J}_n happens with high probability. By following the steps as in (5) and replacing the event M by the event J (this replacement is justified due to Lemma 4), we have

$$\begin{split} P_e[\mathtt{PAF}(k)] &= \sum_{\bar{y} \in \mathcal{J}_n} \frac{p^{|\bar{y}|_1 - |\bar{y}|_0}}{p^{|\bar{y}|_1 - |\bar{y}|_0} + (1 - p)^{|\bar{y}|_1 - |\bar{y}|_0}} p_{k,j}(\bar{y}) + o(1) \\ &\geq \min_{\bar{y} \in \mathcal{J}_n} \frac{p^{|\bar{y}|_1 - |\bar{y}|_0}}{p^{|\bar{y}|_1 - |\bar{y}|_0} + (1 - p)^{|\bar{y}|_1 - |\bar{y}|_0}} \sum_{\bar{y} \in \mathcal{J}_n} p_{k,j}(\bar{y}) + o(1) \\ &\stackrel{(a)}{=} \min_{\bar{y} \in \mathcal{J}_n} \frac{p^{|\bar{y}|_1 - |\bar{y}|_0}}{p^{|\bar{y}|_1 - |\bar{y}|_0} + (1 - p)^{|\bar{y}|_1 - |\bar{y}|_0}} (1 - o(1)) + o(1) \\ &\stackrel{(b)}{\geq} \frac{p^{\frac{1}{\gamma}}}{p^{\frac{1}{\gamma}} + (1 - p)^{\frac{1}{\gamma}}} (1 - o(1)) + o(1) \\ &= \frac{p^{\frac{1}{\gamma}}}{p^{\frac{1}{\gamma}} + (1 - p)^{\frac{1}{\gamma}}} + o(1), \end{split}$$

where (a) is true because of Lemma 4, and (b) is true since $|\bar{y}|_1 - |\bar{y}|_0 \le |\bar{y}| \le 1/\gamma$ for $\bar{y} \in I$, and for $x \in \mathbb{R}$, $\frac{p^x}{p^x + (1-p)^x}$ is a decreasing function of x for p < 1/2. Thus we have

$$\lim \inf_{n \to \infty} P_e[\operatorname{PAF}(T)] \ge \frac{p^{\frac{1}{\gamma}}}{p^{\frac{1}{\gamma}} + (1-p)^{\frac{1}{\gamma}}},\tag{6}$$

which proves the lower bound. To prove the upper bound, we need the following lemma.

Lemma 6: If $1/\gamma$ is an integer, we have w.h.p.

$$|\mathbf{Y}_k(:, j_{max})|_1 - |\mathbf{Y}_k(:, j_{max})|_0 \ge 1/\gamma - 1$$

Proof: The proof is given in Appendix E.

Define

$$\mathcal{K}_n := \{ \bar{y} \in \{0, 1, *\}^k : |\bar{y}|_1 - |\bar{y}|_0 \ge 1/\gamma - 1 \}.$$

The above lemma say that K_n occurs with high probability. Then following the steps as in (5), and due to Lemma 6, we have

$$\begin{split} P_e[\mathtt{PAF}(k)] &= \sum_{\bar{y} \in \mathcal{K}_n} \frac{p^{|\bar{y}|_1 - |\bar{y}|_0}}{p^{|\bar{y}|_1 - |\bar{y}|_0} + (1-p)^{|\bar{y}|_1 - |\bar{y}|_0}} p_{k,j}(\bar{y}) + o(1) \\ &\leq \max_{\bar{y} \in \mathcal{K}_n} \frac{p^{|\bar{y}|_1 - |\bar{y}|_0}}{p^{|\bar{y}|_1 - |\bar{y}|_0} + (1-p)^{|\bar{y}|_1 - |\bar{y}|_0}} + o(1) \\ &\stackrel{(a)}{\leq} \frac{p^{\frac{1}{\gamma} - 1}}{p^{\frac{1}{\gamma} - 1} + (1-p)^{\frac{1}{\gamma} - 1}} + o(1), \end{split}$$

where (a) is true because of Lemma 6, the definition of K and the observation that for $x \in \mathbb{R}$, $\frac{p^x}{p^x + (1-p)^x}$ is a decreasing function of x for p < 1/2. Thus we have

$$\lim \sup_{n \to \infty} P_e[\mathtt{PAF}(k)] \leq \frac{p^{\frac{1}{\gamma}-1}}{p^{\frac{1}{\gamma}-1} + (1-p)^{\frac{1}{\gamma}-1}},$$

and this together with (6) proves the Theorem when $1/\gamma$ is an integer.

To prove optimality of T = k, we consider neighborhood sizes T_1 and T_2 such that $T_1 < k < T_2$. We then consider a related estimation problem, for which the maximum a posteriori (MAP) estimator has probability of error equal to that of the PAF(k). We also show that the probability of error for PAF(T_1) and PAF(T_2) equals that of two sub-optimal estimators of the above mentioned related estimation problem. Since MAP estimator minimizes probability of error over all estimators [24, p. 8], this would prove the lemma. The detailed proof is presented in Appendix F.

The optimality of T = k shows that $\forall T$, $\limsup_{n \to \infty} P_e[\mathsf{PAF}(k)] \leq \liminf_{n \to \infty} P_e[\mathsf{PAF}(T)]$. By substituting T = k, we obtain

$$\lim \sup_{n \to \infty} P_e[\mathtt{PAF}(k)] \leq \lim \inf_{n \to \infty} P_e[\mathtt{PAF}(k)] \leq \lim \sup_{n \to \infty} P_e[\mathtt{PAF}(k)].$$

Thus the limit $\lim_{n\to\infty} P_e[PAF(k)]$ exists. This completes the proof of Theorem 2.

VI. PROOF OF THEOREM 3

Assume that $\alpha = \frac{1}{2} + \beta$, with $\beta > 0$. We assume that there are no errors (only erasures). i.e., p = 0, and show that the algorithm fails. To start with, we show that w.h.p. every row overlaps with the first row at most a finite number of places. This in turn implies that amongst the top T neighbors, only a vanishingly small fraction are good neighbors. Recall the definition of s_{ij} from (1) that measures the similarity between two rows.

Lemma 7 (Finite overlap): There exists a constant $t_{max} > 0$ (which depends on β) such that w.h.p. $max_{i\neq 1}s_{1i} \le t_{max}$.

Proof: The proof is given in Appendix G.

Using Lemma 7, we first show that most neighbors of row 1 are bad.

A. Most Neighbors are bad

Suppose for a non-negative integer m, $N_{good}(m)$ denotes the number of neighbors (excluding row 1 itself) from A_1 that has m commonly sampled entries with row 1, i.e.,

$$N_{good}(m) := |\{i \in A_1 : s_{1i} = m\}|.$$
(7)

More generally, for a row cluster A_i , we define

$$N_i(m) := |\{j \in A_i : s_{1i} = m\}|,\tag{8}$$

to be the number of neighbors in A_i with m commonly sampled entries. We see that $N_1(m) = N_{good}(m)$. The total number of neighbors outside A_1 are denoted by

$$N_{bad}(m) := N_2(m) + \dots + N_r(m).$$
(9)

Let

$$N(m) := N_{good}(m) + N_{bad}(m) \tag{10}$$

denote the total number of neighbors. We show that for all $m \leq t_{max}$, $N_{good}(m)$ forms a vanishingly small fraction of N(m). In the following lemma, we show that for "large" values of k, w.h.p. all the row clusters contribute equally to the top T neighbors (upto a constant factor), and for "moderate" values of k, w.h.p. the contribution of the first row cluster is vanishingly small compared to the total contribution of the other row clusters, and for "small" values of k, w.h.p. the first row cluster does not contribute to the top T neighbors. For all the three cases, amongst the top T neighbors, w.h.p. we have vanishingly small number good neighbors compared to the bad neighbors.

Lemma 8 (Most neighbors are bad): There exists a constant $c_4 > 0$ such that for $m = 1, 2, ..., t_{max}$,

1) If $k > c_4 n^{m(2\alpha-1)} \log r$, then w.h.p.

$$\{N_j(m)\}_{j=1}^r = \Theta\left(\mathbb{E}[N_1(m)]\right) = \Theta\left(\frac{k}{n^{m(2\alpha-1)}}\right)$$

2) If there exists a constant $c_5 > 0$ such that $c_5 n^{m(2\alpha-1)} \le k \le c_4 n^{m(2\alpha-1)} \log r$, then w.h.p.

$$\{N_j(m)\}_{j=1}^r = O(\log r)$$

Moreover, there exists a subset S of $[r] \setminus \{1\}$ such that $|S| = \Omega(r)$, and for all $j \in S$ we have $N_j(m) \ge 1$. 3) If $k = o(n^{m(2\alpha-1)})$, then w.h.p. $N_{qood}(m) = 0$.

Proof: The proof is given in Appendix H.

Since $N_{bad}(m) = \sum_{i=2}^{r} N_i(m)$ and r goes to infinity with n, Lemma 8 implies that good neighbors form a vanishingly small fraction of the total number of neighbors. Let $N_j(m^+)$ denote the number of neighbors from the cluster A_j with an overlap at m or more entries. In other words,

$$N_j(m^+) := \sum_{t=m}^{t_{max}} N_j(t).$$
(11)

Also let $N(m^+)$ denote the total number of neighbors with an overlap of more than or equal to m entries, i.e.,

$$N(m^{+}) := \sum_{j=1}^{r} N_{j}(m^{+}).$$
(12)

Lemma 8 implies the following corollary.

Corollary 1: There exists a constant $c_4 > 0$ such that for $m = 1, 2, ..., t_{max}$,

1) If $k > c_4 n^{m(2\alpha-1)} \log r$, then w.h.p.

$$\{N_j(m^+)\}_{j=1}^r = \Theta\left(\frac{k}{n^{m(2\alpha-1)}}\right).$$

2) If there exists a constant $c_5 > 0$ such that $c_5 n^{m(2\alpha-1)} \le k \le c_4 n^{m(2\alpha-1)} \log r$, then w.h.p.

$${N_j(m^+)}_{j=1}^r = O(\log r).$$

Moreover, there exists a subset S of $[r] \setminus \{1\}$ such that $|S| = \Omega(r)$, and for all $j \in S$ we have $N_j(m^+) \ge 1$. 3) If $k = o(n^{m(2\alpha-1)})$, then w.h.p. $N_{qood}(m^+) = 0$.

Proof: The proof is given in Appendix I.

DRAFT

B. Even the Top Few Neighbors are Mostly bad

Now we analyze what happens when we pick the top T rows (neighbors). We show that even amongst the top T neighbors, only a vanishingly small fraction are good neighbors.

Recall that \mathbf{Y}_T denotes the $T \times n$ sub-matrix of \mathbf{Y} obtained by picking the top T neighboring rows. Let T_i denote the number of rows picked from the cluster i (excluding the first row itself). Thus $T = \sum_{i=1}^r T_i + 1$. Suppose m_0 is a positive integer such that

$$N((m_0 + 1)^+) < T \le N(m_0^+).$$
(13)

Then amongst the top T neighbors, we have all the rows that overlap at $m_0 + 1$ positions or more, and some of the rows that overlap at m_0 entries. To be precise,

$$T_i = N_i((m_0 + 1)^+) + \xi_i, \tag{14}$$

where ξ_i is a hyper-geometric random variable with parameters $(N(m_0), N_i(m_0), T - 1 - N((m_0 + 1)^+))^3$, implying

$$\mathbb{E}[\xi_i] = \frac{N_i(m_0)}{N(m_0)} (T - 1 - N((m_0 + 1)^+)).$$
(15)

Summing both the sides of (14) over i, we observe that

$$\sum_{i=1}^{r} \xi_i = T - 1 - N((m_0 + 1)^+).$$
(16)

From (14) and (15) we obtain

$$\mathbb{E}[T_i] = N_i((m_0 + 1)^+) + \frac{N_i(m_0)}{N(m_0)}(T - 1 - N((m_0 + 1)^+)).$$
(17)

Lemma 8 and Corollary 1 now imply that that $\mathbb{E}[T_1]$ forms a vanishingly small fraction of of T. Using the Chvatal's hyper-geometric concentration lemma (see Lemma 16 in Appendix N), we show in the following lemma that this is not just true for the expectation, but w.h.p. also for T_1 .

Lemma 9 (Top neighbors are bad too): There is a positive integer d and positive constants c_6, c_7 , such that depending on the value of T, w.h.p. one of the following occurs.

 (C_1) $T_1 > c_6 \log r$, and for i = 2, 3, ..., r we have $dT_i \ge T_1$.

(C₂) $0 < T_1 \le c_6 \log r$, and there is a subset S of $[r] \setminus \{1\}$ with $|S| \ge c_7 \frac{r}{\log^2 r}$ such that $\forall i \in S$ we have $T_i \ge 1$. (C₃) $T_1 = 0$.

Proof: The proof is given in Appendix J.

This implies that amongst the top T neighbors, only a vanishingly small fraction are good neighbors. Step 2 of the PAF algorithm now performs a majority decoding on \mathbf{Y}_T , i.e., it recommends a column

$$j_{max} = \arg \max_{j: \mathbf{Y}_T(1,j) = *} |\mathbf{Y}_T(:,j)|_1,$$

³After picking all the neighbors with an overlap of $m_0 + 1$ or more places, we need to pick $T - 1 - N((m_0 + 1)^+)$ more neighbors with an overlap of m positions. But there are $N(m_0)$ neighbors with an overlap of m_0 positions, out of which $N_i(m_0)$ are from the cluster *i*. See Appendix N for the definition of a hyper-geometric random variable and some useful tail bounds.

leading to a probability of error $P_e^{maj}[\mathbf{Y}_T] := Pr[\mathbf{X}(1, j_{max}) = 0]$. Thus we have

$$P_e\left[\mathsf{PAF}(T)\right] = P_e^{maj}\left[Y_T\right]. \tag{18}$$

In the following section, we show that probability of error for the majority decoding approaches 1/2 w.h.p..

C. Analysis of Step 2 of the Algorithm

In this section, we show that since the top T rows include many bad rows, choosing the most popular item amongst the top T rows does not perform well. To this end, since direct calculations are not analytically tractable, we take a somewhat circuitous route. We first show that when we increase the number of good neighbors and decrease the number of bad neighbors in a certain way, and some of the missing entries are revealed, then the probability of error reduces. We then lower bound the probability of error for this modified case, which is easier to analyze. We first introduce a new notation to represent the class of binary matrices with non-uniform cluster sizes. Suppose a and b are two vectors of length r.

Definition 1 (Random binary matrix): Let X be a binary block constant matrix, whose *i*th row cluster A_i is of size $\mathbf{a}(i)$ and the *j*th column cluster B_j is of size $\mathbf{b}(j)$. Suppose the entries of the matrix are filled as below. If $(p,q) \in A_i \times B_j$, then $\mathbf{X}(p,q) = \chi_{ij}$ where $\{\chi_{ij}\}_{i,j=1}^r$ are i.i.d. Bernoulli(1/2). This class of random binary matrices is denoted as $\mathbf{X} \in M_R(\mathbf{a}, \mathbf{b})$.

First we condition on the event that w.h.p. $T_1 = 0$ (i.e., condition (C_3) of Lemma 9 is true). In this case, we see that the outcome of the majority decoding is independent of A_1 , and hence we have

$$P_e^{maj}\left[\mathbf{Y}_T \middle| C_1\right] = 1/2. \tag{19}$$

We now consider the cases when either of the conditions (C_1) or (C_2) of Lemma 9 are true. For this we consider a different matrix which has more good neighbors and fewer bad neighbors compared to \mathbf{Y}_T . Let u_n be the smallest multiple of d greater than or equal to T_1 , i.e.,

$$u_n := d \left\lceil \frac{T_1}{d} \right\rceil,$$

and suppose there is a subset S of $[r] \setminus \{1\}$ such that w.h.p. for $j \in S$, $T_j \geq l_n$ (we have such lower bounds on T_j , due to Lemma 9). Let \mathbf{a}_e (subscript "e" is for extreme values of the row cluster sizes) be the vector such that $\mathbf{a}_e(1) = u_n + 1$, $\mathbf{a}_e(j) = l_n$ for $j \in S$, and $\mathbf{a}_e(j) = 0$ otherwise. Also let b_U be the r-length vector with all the entries equal to k.

Suppose $\mathbf{X}^{(e)} \in M_R(\mathbf{a}_e, \mathbf{b}_U)$, and only the first row of this matrix is passed through a memoryless erasure channel with erasure probability ϵ to obtain the matrix $\mathbf{Y}^{(e)}$. We note that there are no erasures in the rows other than the first one. We now perform a majority decoding for $\mathbf{Y}^{(e)}$, and let $j_{maj}(\mathbf{Y}^{(e)})$ and $P_e^{maj}[\mathbf{Y}^{(e)}]$ be the column selected by the majority decoder, and the corresponding probability of error respectively. We then have the following lemma.

Lemma 10: For $\mathbf{Y}^{(e)}$ as defined above, we have

$$P_e^{maj}[\mathbf{Y}_T] \ge P_e^{maj}[\mathbf{Y}^{(e)}].$$

Proof: The proof is given in Appendix K.

We now analyze the majority decoding on the matrix $\mathbf{Y}^{(e)}$, when one of the conditions (C_1) or (C_2) of Lemma 9 is true. We state this in the following lemma.

Lemma 11: $P_e^{maj}[\mathbf{Y}^{(e)}|C_1] = 1/2 - o(1)$, and $P_e^{maj}[\mathbf{Y}^{(e)}|C_2] = 1/2 - o(1)$.

Proof: The proof is given in Appendix L.

Due to (18) and Lemma 10, we see that

$$P_{e}[\text{PAF}(T)] \geq P_{e}^{maj}[\mathbf{Y}^{(e)}]$$

$$\stackrel{(a)}{=} \sum_{i=1}^{3} P_{e}^{maj}[\mathbf{Y}^{(e)}|C_{i}]Pr[C_{i}] + o(1)$$

$$\stackrel{(b)}{=} 1/2 + o(1).$$
(20)

where (a) is due to Lemma 9 which says that $\bigcup_{i \in \{1,2,3\}} C_i$ occurs w.h.p., and (b) follows from (19) and Lemma 11. This completes the proof of Theorem 3.

VII. PROOF OF THEOREM 4

Proof of the converse: To prove this lower bound, we first assume that an oracle tells us the true row and column clusters (i.e., \mathcal{A} and \mathcal{B}). Let $P_{e,oracle}(n)$ denote the error probability of the MAP estimator, when we know the clusters. Thus $P_{e,oracle}(n)$ is a lower bound on the error probability of any recommender. As before, we assume wlog that we want to recommend an item to user 1 in A_1 .

Since entries across clusters are i.i.d., the MAP estimator would choose an item from the column cluster B_j for which we have maximum number of 1's in the cluster $A_1 \times B_j$ of **Y**. We note that while PAF picks a maximum weight column, this algorithm picks a maximum weight cluster and recommends a movie from that cluster. Because of the i.i.d. nature of the data model, the analysis for this algorithm is similar to that of analyzing PAF.

Suppose $\mathbf{Y}_{A_i \times B_j}$ denotes the matrix \mathbf{Y} restricted to the cluster $A_i \times B_j$. By using the steps similar to those used in proving Lemma 4, we obtain that

$$\max_{j \in \{1,2,\dots,r\}} |\mathbf{Y}_{A_1 \times B_j}| \le \lfloor 1/\gamma \rfloor.$$

Then by defining

$$\mathcal{L}_n := \{ \bar{y} \in \{0, 1, *\}^{k \times k} : |\bar{y}| \le \lfloor 1/\gamma \rfloor \},\$$

and using the steps similar to those used for proving the lower bound in Section V-B, we see that

$$P_{e,oracle}(n) \ge \frac{p^{\lfloor \frac{1}{\gamma} \rfloor}}{p^{\lfloor \frac{1}{\gamma} \rfloor} + (1-p)^{\lfloor \frac{1}{\gamma} \rfloor}} + o(1).$$

Since $P_{e,oracle}(n)$ is a lower bound for the error probability of any recommender, we have

$$P_e(n) \ge P_{e,oracle}(n) \ge \frac{p^{\lfloor \frac{1}{\gamma} \rfloor}}{p^{\lfloor \frac{1}{\gamma} \rfloor} + (1-p)^{\lfloor \frac{1}{\gamma} \rfloor}} + o(1).$$

Taking $\liminf_{n\to\infty}$ of both the sides proves the converse.

22

Proof of achievability: We want to recommend an item to user 1 in row cluster A_1 . We use the following algorithm to achieve the bounds. First we cluster the rows and the columns of the matrix as below. Each row chooses the k most similar rows, and each column chooses the k most similar columns (see Section II-A for the definition of "similarity"). For $\alpha < 1/2$, below we show that all the rows (or columns) find the right set of neighbors, and thus we can find the true clusters of the matrix. Let the row clusters be denoted by A_i 's, while B_j 's denote the column clusters. To recommend, we choose an (unseen) item from the column cluster B_j for which we have the maximum number of 1's in the cluster $A_1 \times B_j$. Let $P_e(n)$ denote the probability of error for this algorithm.

First we show that indeed w.h.p. the above method leads to correct clustering of the matrix. Let $E_{3,n}$ denote the event that we make an error in clustering. For a row cluster A_i , let \mathbf{X}_{A_i} denote the matrix \mathbf{X} restricted to the rows in A_i . For row clusters A_i and A_j , suppose D_{ij} denotes the number of column clusters at which \mathbf{X}_{A_i} and \mathbf{X}_{A_j} differ. Then for $i \neq j$, $D_{ij} \sim B(r, 1/2)$, and the Chernoff bound [23, Theorem 1.1] implies that for $\delta \in (0, 1)$ we have $Pr[D_{ij} \leq \frac{r}{2}(1-\delta)] \leq e^{-r\delta^2/4}$. Thus using the union bound, we obtain

$$Pr\left[\min_{i\neq j} D_{ij} \le \frac{r}{2}(1-\delta)\right] \le r^2 e^{-r\delta^2/4},$$

which approaches 0 if $r \to \infty$. Thus w.h.p. all the D_{ij} 's are greater than $\frac{r}{2}(1-\delta)$. Now using arguments similar to those used in proving Lemma 1 and Lemma 2 along with the union bound, we observe that w.h.p. all the rows find the right set of neighbors. Similarly, we can also prove that w.h.p. all the columns find the right set of neighbors. In other words, $Pr[E_{3,n}^c] \to 1$ as $n \to \infty$.

For the rest of the proof, we condition on $E_{3,n}^c$. Since $E_{3,n}^c$ happens w.h.p., wlog we can assume that the statistics of the individual clusters do not change asymptotically conditioned on $E_{3,n}^c$ (i.e., they are still i.i.d. as in the original data model). This is because if $Pr[A_n] \to 1$, and $Pr[B_n] \to b$, then $Pr[B_n|A_n] \to b$ as well.

Once we know the clusters, we recommend an item from the column cluster B_j for which we have the maximum number of 1's in the cluster $A_1 \times B_j$. Suppose we denote this item by j_0 . As before, suppose $\mathbf{Y}_{A_i \times B_j}$ denotes the matrix \mathbf{Y} restricted to the cluster $A_i \times B_j$.

For $k^2 \ge n^{\alpha - \gamma_n}$, using steps similar to those used in proving Lemma 3, we see that there exists a sequence of positive reals c_n , such that $c_n \to \infty$, and w.h.p,

$$|\mathbf{Y}_{A_1 \times B_{j_0}}|_1 - |\mathbf{Y}_{A_1 \times B_{j_0}}|_0 \ge c_n$$

In other words, the chosen cluster has overwhelming number of 1's compared to 0's. Then using the steps very similar to those in Section IV-B, we see that

$$P_e(n) \to 0.$$

For $k^2 = n^{\alpha - \gamma + g_n}$, using the steps similar to those used in proving Lemma 4, we obtain that

$$\max_{j \in \{1,2,\dots,r\}} |\mathbf{Y}_{A_1 \times B_j}| \le \lfloor 1/\gamma \rfloor.$$

Then by defining

$$\mathcal{L}_n := \{ \bar{y} \in \{0, 1, *\}^{k \times k} : |\bar{y}| \le \lfloor 1/\gamma \rfloor \},\$$

October 24, 2018

23

and using the steps similar to those used for proving the bounds in Section V-A and Section V-B, we see that

$$\frac{p^{\left\lfloor\frac{1}{\gamma}\right\rfloor}}{p^{\left\lfloor\frac{1}{\gamma}\right\rfloor} + (1-p)^{\left\lfloor\frac{1}{\gamma}\right\rfloor}} \le \lim_{n \to \infty} P_e(n) \le \frac{p^{\left\lfloor\frac{1}{\gamma} - 1\right\rceil}}{p^{\left\lceil\frac{1}{\gamma} - 1\right\rceil} + (1-p)^{\left\lceil\frac{1}{\gamma} - 1\right\rceil}}.$$

Note that the above lower bound and the upper bound match, unless $1/\gamma$ is an integer. This proves the achievability.

VIII. CONCLUSION

We have considered a neighborhood based method (the PAF algorithm) for recommending items to users when some ratings are available. On MovieLens data and a snapshot of Netflix data, the BER of the PAF algorithm is similar to that of OptSpace[3], a method based on low-rank matrix completion. To explain this performance, we analyzed the PAF algorithm for a binary random matrix model introduced in [1]. We consider the probability that a given recommendation is incorrect, and we identify the regimes where the PAF algorithm works well, as well as the regimes where it does not. In particular, the regime of $\alpha < 1/2$ and $k = n^{\alpha - \gamma + g_n}$ where $\gamma > 0$ and $g_n \rightarrow 0$ seems to be the most suitable to describe the observed empirical results. Several extensions of this work are feasible, that can perhaps provide further insight into the performance on real data.

Throughout this paper, we consider the case when PAF recommends only one item to each user. A natural generalization is to recommend multiple items (say, q items), instead of just one. Then we are interested in the probability that t ($t \le q$) of these recommended items are correct. Although, because of the dependencies among the recommended items, this is not a straightforward generalization of the analysis of this paper and is an open direction for future work. One other important direction is to consider an alternative sampling mechanism that has "power law" characteristics similar to that seen in real data. Another direction is to generalize the class of underlying matrices.

APPENDIX

A. Proof of Lemma 2

For a row $i \notin A_1$, suppose D_i denotes the number of column clusters of X that have different values in the 1st and the *i*-th row. Then there are $r - D_i$ column clusters where the 1st and the *i*-th row of X match. Then $D_i k$ denotes the number of columns of X that have different values in the 1st and the *i*-th row. First we observe that there exists a constant $c_1 \in (0, 1)$, such that

w.h.p. for all
$$i, D_i k \ge c_1 n.$$
 (21)

This is true when r is bounded, because the *i*th row and the 1st row of X differ at atleast one column cluster, implying $D_i \ge 1$, and hence $D_i k \ge k = n/r$. Using $c_1 := 1/r$ proves (21). When $r \to \infty$ with n, we have $D_i = B(r, 1/2)$. Thus, the Chernoff bound [23, Theorem 1.1] imply that for any $\delta \in (0, 1)$, w.h.p. $\min_{i \notin A_1} D_i \ge \frac{r}{2}(1 - \delta)$. Thus, $\min_{i \notin A_1} D_i k \ge \frac{n}{2}(1 - \delta)$. Using $c_1 := \frac{1-\delta}{2}$ now completes the proof of (21).

Suppose we condition on the event that for all i, $D_i k \ge c_1 n$. We call this the event $S_{1,n}$. If two given entries of X match, then the corresponding entries of Y are not erased and match with probability $(1 - \epsilon)^2((1 - p)^2 + p^2)$.

Similarly, if two entries of X differ, then the corresponding entries of Y are not erased and match with probability $2(1-\epsilon)^2 p(1-p)$. Thus we have $s_{1i} = B((r-D_i)k, (1-\epsilon)^2((1-p)^2+p^2)) + B(D_ik, 2(1-\epsilon)^2p(1-p))$. In other words, s_{1i} is a sum of n independent Bernoulli trials with

$$\begin{split} \mathbb{E}[s_{1i}] &= (r - D_i)k(1 - \epsilon)^2((1 - p)^2 + p^2)) + 2D_ik(1 - \epsilon)^2p(1 - p)) \\ &= n^{1 - 2\alpha}((1 - p)^2 + p^2) - D_ik(1 - \epsilon)^2((1 - p)^2 + p^2 - 2p(1 - p))) \\ &= n^{1 - 2\alpha}((1 - p)^2 + p^2) - D_ikn^{-2\alpha}(1 - 2p)^2 \\ &\stackrel{(a)}{\leq} n^{1 - 2\alpha}((1 - p)^2 + p^2) - c_1n^{1 - 2\alpha}(1 - 2p)^2, \end{split}$$

where (a) is true because $D_i k \ge c_1 n$. Thus, due to the Chernoff bound [23, Theorem 1.1], conditioned on $S_{1,n}$, we have that w.h.p. $s_{1i} \le n^{1-2\alpha}((1-p)^2+p^2) - c_1 n^{1-2\alpha}(1-2p)^2(1+\delta)$. The lemma is now proven by observing from (21) that $S_{1,n}$ happens w.h.p..

B. Proof of Lemma 3

We prove the lemma by first obtaining the following two lemmas proving a lower bound for $|\mathbf{Y}_k(:, j_{max})|_1$, and an upper bound for $|\mathbf{Y}_k(:, j_{max})|_0$ respectively, which we prove towards the end of this section.

Lemma 12 (Many 1's in the most popular column): For different values of k, we have the following lower bounds on $|\mathbf{Y}_k(:, j_{max})|_1$.

1) If $k = n^{\alpha - \gamma_n}$ such that $\gamma_n \ge 0$ and $\gamma_n \to 0$, then w.h.p.

$$|\mathbf{Y}_k(:, j_{max})|_1 \ge \min\left\{\sqrt{\log n}, \frac{1}{2\gamma_n}\right\}.$$

2) If $k = n^{\alpha}g_n$ for $g_n \ge 1$, then w.h.p.

$$|\mathbf{Y}_k(:, j_{max})|_1 \ge \max\left\{\mu_Y + \min\left\{\sigma_Y^{1/4}, \sqrt{\log n}\right\}\sigma_Y, \sqrt{\log n}\right\}.$$

Lemma 13 (Few 0's in the most popular column): For different values of k, we have the following upper bounds on $|\mathbf{Y}_k(:, j_{max})|_1$.

1) If $k = n^{\alpha - \gamma_n}$ such that $\gamma_n \ge 0$ and $\gamma_n \to 0$, then w.h.p.

$$|\mathbf{Y}_k(:, j_{max})|_0 \le \min\left\{\frac{\sqrt{\log n}}{2}, \frac{1}{4\gamma_n}\right\}.$$

2) If $k = n^{\alpha}g_n$ for $g_n \ge 1$, then w.h.p.

$$|\mathbf{Y}_k(:, j_{max})|_0 \le \max\left\{\mu_Y + \frac{1}{2}\min\left\{\sigma_Y^{1/4}, \sqrt{\log n}\right\}\sigma_Y, \frac{\sqrt{\log n}}{2}\right\}$$

These two lemmas together imply that there exist a sequence of positive reals $\{c_n\}$ such that $c_n \to \infty$ with n, and w.h.p.

$$|\mathbf{Y}_k(:, j_{max})|_1 - |\mathbf{Y}_k(:, j_{max})|_0 \ge c_n.$$

This proves Lemma 3. Below we prove Lemma 12 and Lemma 13.

Proof of Lemma 12: Conditioned on the event that the top k neighbors picked by PAF are all good, $\mathbf{Y}_k(:, j)$ is binomially distributed for $j \in S$. We prove the lemma by carefully lower bounding the upper tail of this binomial using a theorem on moderate deviations.

 Recall that we have conditioned on the event that all the rows in the top k neighbors chosen by PAF are good. Suppose k = n^{α-γn}. Recall that S denotes the set of column indices such that X(1, j) = 1 and Y(1, j) = *. Claim 1: There exist a constant c₂ > 0, such that w.h.p. |S| ≥ c₂n.

Proof of Claim 1: We see that $|S| \sim B(M, \epsilon)$ where $M \sim k \cdot B\left(r, \frac{1}{2}\right)$. Here M denotes the number of columns of **X** with 1's as the true ratings of user 1. For case a), where r increase to ∞ with n (since k = o(n)), due to Chernoff bound [23, Theorem 1.1] we have w.h.p. $|S| \ge n/3$. For case b), where $k = \Theta(n)$, r stays bounded (suppose $r \le r_0$ always) and since the first row of **X** is not all zero, we have $M \ge k \ge n/r_0$. Thus due to the Chernoff bound, we have w.h.p. $|S| \ge n/2r_0$. This proves the claim.

For a column $j \in S$ we see that $|\mathbf{Y}_k(:,j)|_1 \sim B(k,(1-\epsilon)(1-p))$, and they are independent for different values of j. Thus, for $j \in S$,

$$Pr[|\mathbf{Y}_{k}(:,j)|_{1} \geq t] \geq Pr[|\mathbf{Y}_{k}(:,j)|_{1} = t]$$

$$\stackrel{(a)}{\geq} \binom{k}{t} ((1-\epsilon)(1-p))^{t} \epsilon^{k-t}$$

$$\stackrel{(b)}{\geq} \binom{k}{t}^{t} \left(\frac{c(1-p)}{n^{\alpha}}\right)^{t} e^{-2\ln(2)c/n^{\gamma_{n}}}, \text{ for large } n$$

$$\stackrel{(c)}{\geq} \left(\frac{c(1-p)}{tn^{\gamma_{n}}}\right)^{t} e^{-2\ln(2)c}.$$

$$(22)$$

where (a) is true since $1 - (1 - \epsilon)(1 - p) \ge \epsilon$, (b) follows since $\epsilon = 1 - c/n^{\alpha}$, $1 - x \ge e^{-2\ln(2)x}$ for $x \in [0, 1/2]$, and $\binom{k}{t} \ge \left(\frac{k}{t}\right)^t$ (see [25, p. 434]), and (c) is true because $\gamma_n \ge 0$. Since w.h.p. $|\mathcal{S}| \ge c_2 n$, we now have

$$Pr[|\mathbf{Y}_{k}(:,j_{max})|_{1} < t] \leq Pr\left[\max_{j \in \mathcal{S}} |\mathbf{Y}_{k}(:,j)|_{1} < t ||\mathcal{S}| \geq c_{2}n\right] + o(1)$$
$$\leq \left(1 - \left(\frac{c(1-p)}{tn^{\gamma_{n}}}\right)^{t} e^{-2\ln(2)c}\right)^{c_{2}n} + o(1)$$
$$\leq e^{-c_{2}n\left(\frac{c(1-p)}{tn^{\gamma_{n}}}\right)^{t} e^{-2\ln(2)c}} + o(1)$$
(23)

Suppose we put $t = t_0 := \min\{\sqrt{\log n}, \frac{1}{2\gamma_n}\}$. Then

$$\left(\frac{tn^{\gamma_n}}{c(1-p)}\right)^t = \frac{n^{\gamma_n t}t^t}{(c(1-p))^t} \stackrel{(a)}{\leq} \sqrt{n} \left(\frac{\sqrt{\log n}}{c(1-p)}\right)^{\sqrt{\log n}} = o(n),$$

where (a) follows since $\gamma_n t \leq 1/2$ and $t \leq \sqrt{\log n}$. Thus, from (23) we obtain

$$Pr[|\mathbf{Y}_k(:, j_{max})|_1 < t_0] \le e^{-\frac{1}{o(1)}} + o(1) = o(1).$$

This proves the first part of the lemma.

Recall that we have assumed k = n^αg_n for g_n ≥ 1. By following a very similar analysis as in the first part, we see that w.h.p. |Y_k(:, j_{max})|₁ ≥ √log n. In particular for g_n = 1 (or equivalently for k = n^α), (22) becomes

$$Pr\left[|\mathbf{Y}_{k}(:,j)|_{1} \geq t\right] \geq \left(\frac{k}{t}\right)^{t} \left(\frac{c(1-p)}{n^{\alpha}}\right)^{t} e^{-2\ln(2)c}$$
$$= \left(\frac{c(1-p)}{t}\right)^{t} e^{-2\ln(2)c}.$$
(24)

Observe that for two random variables X and Y such that $X \sim B(n_1, p)$ and $Y \sim B(n_2, p)$ with $n_1 \ge n_2$, we have $Pr[X \ge t] \ge Pr[Y \ge t]$. Thus, using (24) we have

$$Pr\left[|\mathbf{Y}_{k}(:,j)|_{1} \ge t \left| g_{n} \ge 1 \right] \ge Pr\left[|\mathbf{Y}_{k}(:,j)|_{1} \ge t \left| g_{n} = 1 \right] \right]$$
$$\ge \left(\frac{c(1-p)}{t}\right)^{t} e^{-2\ln(2)c}.$$

Hence for $t = \sqrt{\log n}$, (23) has the following counterpart,

$$Pr[|\mathbf{Y}_k(:, j_{max})|_1 < t] \le e^{-c_2 n \left(\frac{c(1-p)}{t}\right)^t e^{-2\ln(2)c}} + o(1)$$
$$= e^{-\frac{1}{o(1)}} + o(1) = o(1).$$

But in Lemma 3 we need better bounds for $g_n \to \infty$, and we consider this case now. Recall that for $j \in S$, $\mu_Y = E[|\mathbf{Y}_k(:,j)|_1] = c(1-p)g_n$ and $\sigma_Y^2 = Var(|\mathbf{Y}_k(:,j)|_1) = c(1-p)g_n(1-(1-\epsilon)(1-p))$. We define $t_n := \min\{\sigma_Y^{1/4}, \sqrt{\log n}\}$. Then $t_n^6 = o(\sigma_Y^2)$ and Theorem 5 implies that for a column $j \in S$,

$$Pr[|\mathbf{Y}_k(:,j)|_1 > \mu_Y + t_n \sigma_Y] \doteq Q(t_n) \stackrel{(a)}{\doteq} \frac{1}{\sqrt{2\pi}t_n} e^{-t_n^2/2}$$
$$\geq \frac{1}{2} \frac{1}{\sqrt{2\pi}t_n} e^{-t_n^2/2}, \text{ for large } n$$
$$\stackrel{(b)}{=} \Omega\left(\frac{1}{\sqrt{n\log n}}\right).$$

where (a) is true because $Q(t) \doteq \frac{1}{\sqrt{2\pi t}}e^{-t^2/2}$ [26, Lemma 1.2], and (b) is true since $t_n \leq \sqrt{\log n}$. Since w.h.p. $|S| \geq c_2 n$, we have

$$\begin{aligned} Pr[|\mathbf{Y}_k(:, j_{max})|_1 &\leq \mu_Y + t_n \sigma_Y] \leq Pr\left[\max_{j \in \mathcal{S}} |\mathbf{Y}_k(:, j)|_1 \leq \mu_Y + t_n \sigma_Y \Big| |\mathcal{S}| \geq c_2 n\right] + o(1) \\ &\leq \left(1 - \Omega\left(\frac{1}{\sqrt{n\log n}}\right)\right)^{c_2 n} + o(1) \\ &\leq e^{-\Omega\left(\frac{n}{\sqrt{n\log n}}\right)} + o(1) = o(1). \end{aligned}$$

Thus, w.h.p. $|\mathbf{Y}_k(:, j_{max})|_1 \ge \mu_Y + t_n \sigma_Y$, if $g_n \to \infty$. We have already observed that w.h.p. $|\mathbf{Y}_k(:, j_{max})|_1 \ge \sqrt{\log n}$. Thus the lemma is implied.

Proof of Lemma 13: First we condition on the event that $\mathbf{X}(1, j_{max}) = 1$. We observe that

$$|\mathbf{Y}_k(:,j)|_0 \longrightarrow |\mathbf{Y}_k(:,j)|_1 \longrightarrow \{j_{max} = j\}.$$

Then conditioned on the value of $|\mathbf{Y}_k(:, j_{max})|_1 = t$, the distribution of $|\mathbf{Y}_k(:, j_{max})|_0$ does not depend on the fact that j_{max} is the most popular column chosen by the algorithm, and hence $|\mathbf{Y}_k(:, j_{max})|_0 \sim B(k - t, p_0)$, where $p_0 := \frac{p(1-\epsilon)}{p(1-\epsilon)+\epsilon}$. This is because for a given column j of \mathbf{Y}_k , upon observing that there are exactly t 1's, the other k-t entries are i.i.d. with probability of 0 being p_0 .

1) Suppose $k = n^{\alpha - \gamma_n}$ such that $\gamma_n \to 0$. We define $b(k, p, i) := {k \choose i} p^i (1-p)^{n-i}$ to be the *i*th binomial term, and observe that $b(k, p, i) \leq (kpe/i)^i$, since $\binom{k}{i} \leq (ke/i)^i$ (see [25, p. 434]). We see that

$$\begin{aligned} \Pr\left[|\mathbf{Y}_{k}(:,j_{max})|_{0} \geq \frac{\sqrt{\log n}}{2}\right] &= \sum_{i=\frac{\sqrt{\log n}}{2}}^{k-t} b(k-t,p_{0},i) \\ &= \sum_{i=\frac{\sqrt{\log n}}{2}}^{2\log n} b(k-t,p_{0},i) + \sum_{i=2\log n+1}^{k-t} b(k-t,p_{0},i) \\ &\stackrel{(a)}{\leq} 2\log n \cdot b\left(k-t,p_{0},\frac{\sqrt{\log n}}{2}\right) + k \cdot b(k-t,p_{0},2\log n+1) \\ &\stackrel{(b)}{\leq} 2\log n\left(\frac{(k-t)p_{0}e}{\sqrt{\log n}/2}\right)^{\frac{\sqrt{\log n}}{2}} + (k-t)\left(\frac{(k-t)p_{0}e}{2\log n+1}\right)^{2\log n+1} \\ &\stackrel{(c)}{\leq} 2\log n\left(\frac{2c'}{n^{\gamma_{n}}\sqrt{\log n}}\right)^{\frac{\sqrt{\log n}}{2}} + k\left(\frac{c'}{n^{\gamma_{n}}(2\log n+1)}\right)^{2\log n+1} \\ &= o(1). \end{aligned}$$

where (a) is true since b(k, p, i) is a decreasing function of i for i more than kp and we have $(k-t)p_0 = o(1)$, (b) is due to the fact that $b(k, p, i) \leq (kpe/i)^i$, and (c) follows by observing that $kp_0e \leq \left(\frac{c'}{n^{\gamma_n}}\right)$ for a constant c' > 0. Thus w.h.p. we have $|\mathbf{Y}_k(:, j_{max})|_0 < \frac{\sqrt{\log n}}{2}$. Now suppose $\gamma_{1} > -\frac{1}{1}$ Then we see that

k-t

The suppose
$$\gamma_n > \frac{1}{2\sqrt{\log n}}$$
. Then we see that

$$Pr\left[|\mathbf{Y}_{k}(:,j_{max})|_{0} \geq \frac{1}{4\gamma_{n}}\right] = \sum_{i=\frac{1}{4\gamma_{n}}}^{k-t} b(k-t,p_{0},i)$$

$$\leq \sum_{i=\frac{1}{4\gamma_{n}}}^{\infty} b(k-t,p_{0},i)$$

$$\stackrel{(a)}{\leq} \sum_{i=\frac{1}{4\gamma_{n}}}^{\infty} ((k-t)p_{0}e/i)^{i}$$

$$\stackrel{(b)}{\leq} \sum_{i=\frac{1}{4\gamma_{n}}}^{\infty} \left(\frac{4c'\gamma_{n}}{n^{\gamma_{n}}}\right)^{i}$$

$$\stackrel{(c)}{\equiv} \Theta\left(\left(\frac{4c'\gamma_{n}}{n^{\gamma_{n}}}\right)^{1/4\gamma_{n}}\right)$$

$$\stackrel{(d)}{\leq} \Theta\left(\frac{(4c'\gamma_{n})\sqrt{\log n/2}}{n^{1/4}}\right)$$

$$= o(1),$$

where (a) is true since $b(k, p, i) \leq (kpe/i)^i$, (b) follows because $kp_0e \leq \left(\frac{c'}{n^{\gamma n}}\right)$ for a constant c', (c) is true by observing that for x = o(1), we have $\sum_{i=m}^{\infty} x^i = \Theta(x^m)$, and (d) follows since $\frac{1}{4\gamma_n} < \frac{\sqrt{\log n}}{2}$ whenever $\gamma_n > \frac{1}{2\sqrt{\log n}}$.

Thus we have proved that w.h.p. $|\mathbf{Y}_k(:, j_{max})|_0 < \min\{\frac{\sqrt{\log n}}{2}, \frac{1}{4\gamma_n}\}.$

2) Now we consider the other case of k = n^αg_n for g_n ≥ 1. If g_n is upper bounded by a constant, then arguments very similar to those used in the first part tell us that w.h.p. |Y_k(:, j_{max})|₀ < √log n/2. In the remaining part of the proof, we assume that g_n → ∞. Recall that for a column j such that X(1, j) = 1, we have μ_Y := E[|Y_k(:, j)|₁] = k(1 - ε)(1 - p) and σ_Y² := Var(|Y_k(:, j)|₁) = k(1 - p)(1 - ε)(1 - (1 - p))

 ϵ)(1-p)). Conditioned on the value of $|\mathbf{Y}_k(:, j_{max})|_1 = t$, suppose $\mu_{\bar{Y}}$ and $\sigma_{\bar{Y}}^2$ denote the conditional mean and variance of $|\mathbf{Y}_k(:, j_{max})|_0$. We observe that for $t \ge \mu_Y$ and large enough n,

$$\mu_{\bar{Y}} = (k-t)p_0 \le \mu_Y$$
, and $\sigma_{\bar{Y}}^2 = (k-t)p_0(1-p_0) \le 2\sigma_Y^2$.

Suppose $t_n := \min\{\sigma_Y^{1/4}, \sqrt{\log n}\}$. Then we have $t_n^6 = o(\sigma_Y^2)$, and since w.h.p. $y_1 := |\mathbf{Y}_k(:, j_{max})|_1 \ge \mu_Y$ (see Lemma 12), using Theorem 5 we obtain

$$Pr\left[|\mathbf{Y}_{k}(:,j_{max})|_{0} > \mu_{Y} + \frac{t_{n}}{2}\sigma_{Y}\right]$$

$$\leq Pr\left[|\mathbf{Y}_{k}(:,j_{max})|_{0} > \mu_{\bar{Y}} + \frac{1}{2\sqrt{2}}t_{n}\sigma_{\bar{Y}}|y_{1} \ge \mu_{Y}\right] + o(1)$$

$$\stackrel{.}{=} Q\left(\frac{t_{n}}{2\sqrt{2}}\right)$$

$$= o(1).$$

Thus w.h.p. $|\mathbf{Y}_k(:, j_{max})|_0 \le \max\{\sqrt{\log n}/2, \mu_Y + \frac{t_n}{2}\sigma_Y\}.$

Remark 7: In the above proof, we had conditioned on the event that $\mathbf{X}(1, j_{max}) = 1$. When we condition on $\mathbf{X}(1, j_{max}) = 0$, we have $p_0 = \frac{(1-p)(1-\epsilon)}{(1-p)(1-\epsilon)+\epsilon}$, and a very similar set of steps prove the lemma.

C. Proof of Lemma 4

We condition on the event $E_{1,n}^c$ that all the top k rows are good. Due to 2, this event $E_{1,n}^c$ occurs w.h.p.. Then we observe that for a column $j \in \mathcal{H}$, $|\mathbf{Y}_k(:,j)| \sim B(k, 1-\epsilon)$. Thus

$$\begin{split} \Pr[|\mathbf{Y}_{k}(:,j)| \geq m] &= \sum_{t=m}^{k} \binom{k}{t} (1-\epsilon)^{t} \epsilon^{k-t} \\ &\leq \sum_{t=m}^{k} \left(\frac{kc}{n^{\alpha}}\right)^{t}, \text{ since } \binom{k}{t} \leq k^{t} \\ &\leq \sum_{t=m}^{k} \left(\frac{c}{n^{\gamma}}\right)^{t}, \text{ since } k \leq n^{\alpha-\gamma} \\ &\leq \sum_{t=m}^{\infty} \left(\frac{c}{n^{\gamma}}\right)^{t} \\ &= \frac{\frac{c^{m}}{n^{\gamma m}}}{1-\frac{c}{n^{\gamma}}} \leq 2\frac{c^{m}}{n^{\gamma m}}, \text{ for large } n \end{split}$$

Thus we have using union bound,

$$\Pr[\max_{j \in \mathcal{H}} |\mathbf{Y}_k(:,j)| \ge m] \le n \cdot 2\frac{c^m}{n^{\gamma m}} = 2c^m n^{1-\gamma m} \to 0,$$

if $m > 1/\gamma$. In other words, w.h.p. we have $\max_{j \in \mathcal{H}} |\mathbf{Y}_k(:, j)| \le \lfloor 1/\gamma \rfloor$, conditioned on $E_{1,n}^c$. Since $Pr[E_{1,n}^c] = o(1)$, we have w.h.p. $\max_{j \in \mathcal{H}} |\mathbf{Y}_k(:, j)| \le \lfloor 1/\gamma \rfloor$.

D. Proof of Lemma 5

Conditioned on the event $E_{1,n}^c$, for a column $j \in \mathcal{H}$, $|\mathbf{Y}_k(:,j)| \sim B(k, 1-\epsilon)$. Thus

$$Pr\left[|\mathbf{Y}_{k}(:,j)| = \lfloor 1/\gamma \rfloor\right] = \binom{k}{\lfloor 1/\gamma \rfloor} (1-\epsilon)^{\lfloor 1/\gamma \rfloor} \epsilon^{k-\lfloor 1/\gamma \rfloor}$$
$$\stackrel{(a)}{=} \Theta\left(\left(\frac{k}{n^{\alpha}}\right)^{\lfloor 1/\gamma \rfloor}\right)$$
$$\stackrel{(b)}{=} \Theta\left(n^{(-\gamma+g_{n})\lfloor 1/\gamma \rfloor}\right)$$
(25)

where (a) is true since for a constant m, $\binom{k}{m} = \Theta(k^m)$, $1 - \epsilon = c/n^{\alpha}$, and $\epsilon^{k - \lfloor 1/\gamma \rfloor} \to 1$, and (b) follows since $k = n^{\alpha - \gamma + g_n}$. Let A be the set of columns $j \in \mathcal{H}$ for which $\mathbf{X}(1, j) = 1$ and $|\mathbf{Y}_k(:, j)| = \lfloor 1/\gamma \rfloor$. For every column j, let

$$\chi_j = \begin{cases} 1, & \text{if } j \in A \\ 0, & \text{otherwise.} \end{cases}$$

Then by linearity of expectation, we have

$$\mathbb{E}[|A|] = \mathbb{E}\left[\sum_{j=1}^{n} \chi_j\right] = \sum_{j=1}^{n} \mathbb{E}[\chi_j] = \sum_{j=1}^{n} \Pr[j \in A] \stackrel{(a)}{=} \Theta\left(n^{1 + (-\gamma + g_n)\lfloor 1/\gamma \rfloor}\right),\tag{26}$$

where (a) is true due to (25). We see that the rightmost expression in (26) increases to infinity, since $g_n = o(1)$ and $1/\gamma$ is not an integer. Moreover, for $j \in \mathcal{H}$, χ_j 's are independent. Thus using the Chernoff bound we have w.h.p.

$$|A| = \Theta\left(n^{1+(-\gamma+g_n)\lfloor 1/\gamma\rfloor}\right).$$
⁽²⁷⁾

For a column $j \in A$,

$$Pr[|\mathbf{Y}_k(:,j)|_1 = \lfloor 1/\gamma \rfloor] = (1-p)^{\lfloor 1/\gamma \rfloor}.$$

Thus there exists a column $j \in A$ with $|\mathbf{Y}_k(:,j)|_1 = \lfloor 1/\gamma \rfloor$ (and hence $|\mathbf{Y}_k(:,j)|_0 = 0$), with a probability not less than $\left(1 - \left(1 - (1 - p)^{\lfloor 1/\gamma \rfloor}\right)^{|A|}\right) \to 1$. Thus we have w.h.p. $|\mathbf{Y}_k(:,j_{max})|_1 \ge \lfloor 1/\gamma \rfloor$. But due to Lemma 4, we have w.h.p. $|\mathbf{Y}_k(:,j_{max})| \le \lfloor 1/\gamma \rfloor$. Thus we have w.h.p.

$$|\mathbf{Y}_{k}(:, j_{max})|_{1} = \lfloor 1/\gamma \rfloor$$
, and $|\mathbf{Y}_{k}(:, j_{max})|_{0} = 0$.

E. Proof of Lemma 6

Conditioned on the event $E_{1,n}^c$, for a column $j \in \mathcal{H}$, $|\mathbf{Y}_k(:,j)| \sim B(k, 1-\epsilon)$. Suppose A be the set of columns $j \in \mathcal{H}$ for which $|\mathbf{Y}_k(:,j)| = 1/\gamma$. Then using similar steps as in the proof of Lemma 5, we obtain for a column j

$$Pr[j \in A] = \Theta\left(n^{(-\gamma+g_n)1/\gamma}\right) = \Theta\left(n^{-1+g_n/\gamma}\right),\tag{28}$$

and by linearity of expectation, we have

$$\mathbb{E}[|A|] = \Theta\left(n^{g_n/\gamma}\right). \tag{29}$$

Using Lemma 14 with $t = n^{g_n/\gamma} \log n$, we have w.h.p.

$$|A| = O\left(n^{g_n/\gamma}\log n\right). \tag{30}$$

Now suppose B denotes the set of columns $j \in \mathcal{H}$ for which $\mathbf{X}(1,j) = 1$, and $|\mathbf{Y}_k(:,j)| = 1/\gamma - 1$. Then by using similar steps as above, we obtain

$$Pr[j \in B] = \Theta\left(n^{-1+\gamma+g_n(1/\gamma-1)}\right),\tag{31}$$

and by linearity of expectation,

$$\mathbb{E}[|B|] = \Theta\left(n^{\gamma + g_n(1/\gamma - 1)}\right).$$
(32)

Thus using the Chernoff bound, we obtain w.h.p.

$$|B| = \Theta\left(n^{\gamma+g_n(1/\gamma-1)}\right). \tag{33}$$

For a column $j \in B$,

$$Pr[|\mathbf{Y}(:,j)|_1 = 1/\gamma - 1] = (1-p)^{1/\gamma - 1}.$$
(34)

Thus by defining

$$C := \{j : |\mathbf{Y}(:,j)|_1 = 1/\gamma - 1, |\mathbf{Y}(:,j)|_0 = 0\},\$$

we see that for a column $j \in B$,

$$Pr[j \in C] = (1-p)^{1/\gamma - 1},$$

and by using linearity of expectation and (33),

$$\mathbb{E}[|C|] \ge \mathbb{E}[|C \cap B|]$$

$$= |B|(1-p)^{1/\gamma-1}$$

$$= \Omega\left(n^{\gamma+g_n(1/\gamma-1)}\right),$$
(35)

which together with the Chernoff bound implies that w.h.p.

$$|C| = \Omega\left(n^{\gamma + g_n(1/\gamma - 1)}\right).$$
(36)

Thus, for the recommended column j_{max} , we have the following two possibilities.

1) We have $|\mathbf{Y}(:, j_{max})|_1 = 1/\gamma$. Since w.h.p. $|\mathbf{Y}(:, j_{max})| \le 1/\gamma$ due to Lemma 4, we have w.h.p.

$$|\mathbf{Y}(:, j_{max})|_1 - |\mathbf{Y}(:, j_{max})|_0 = 1/\gamma.$$

We have |Y(:, j_{max})|₁ = 1/γ − 1. Then either j_{max} ∈ A, or j_{max} ∈ C. From (30) and (36), since g_n = o(1) and γ > 0, we see that w.h.p. |A| is vanishingly small compared to |C|. Thus w.h.p. j_{max} ∈ C. Thus, from the definition of C, we obtain

$$|\mathbf{Y}(:, j_{max})|_1 = 1/\gamma - 1$$
, and $|\mathbf{Y}(:, j_{max})|_0 = 0$.

These two observations together proves the lemma.

F. Proof of optimality of T = k

Recall (2), which says that all the top k neighbors picked by the PAF algorithm are good w.h.p.. As before, let $E_{1,n}$ denote the event that a bad neighbor is picked amongst the top k neighbors. For the remainder of this proof, we condition on the event $E_{1,n}^c$, i.e., all the top k neighbors are good.

Throughout this proof, a column j is good if $\mathbf{X}(1, j) = 1$, and it is bad if $\mathbf{X}(1, j) = 0$. Suppose $T_1 < k < T_2$, and $A^{(1)}$ denotes a set of T_1 good neighbors, $A^{(2)}$ denotes the rest of the $k - T_1$ rows of A_1 , and B_1 is all the rows not in A_1 that are picked amongst the top T_2 rows. We see that $|B_1| = T_2 - k$. Recall that \mathcal{H} denotes the set of columns j such that $\mathbf{Y}(1, j) = *$. Now suppose, we do not get to observe \mathbf{Y} ; instead we get to observe the following random variables related to \mathbf{Y} .

- For all the columns j ∈ H, we observe the corresponding number of 1's restricted to A⁽¹⁾ and A⁽²⁾. To be more precise, let y_j⁽ⁱ⁾ denotes the j-th column of Y_{T₂}, restricted to A⁽ⁱ⁾. Then we observe (|y_j⁽¹⁾|₁, |y_j⁽²⁾|₁) = (s_j⁽¹⁾, s_j⁽²⁾) for all columns j ∈ H. Let I₁ denote this collection of observed random variables.
- For all the columns j ∈ H, we also observe the corresponding number of 1's restricted to B₁. To be more precise, let y_j^(b) denotes the j-th column of Y_{T₂}, restricted to B₁ (the superscript b is for bad). Then we observe |y_j^(b)|₁ = s_j^(b) for all columns j ∈ H. Let I₂ denote this collection of observed random variables.

Upon observing \mathcal{I}_1 and \mathcal{I}_2 , we want to find a column $j \in \mathcal{H}$ such that $\mathbf{X}(1, j) = 1$. First we consider the MAP estimator for this problem, which selects a column j_{MAP} satisfying

$$j_{MAP} := \arg\max_{j \in \mathcal{H}} \Pr[\mathbf{X}(1,j) = 1 | \mathcal{I}_1, \mathcal{I}_2].$$
(37)

We again note that we get to observe only \mathcal{I}_1 and \mathcal{I}_2 , not \mathbf{Y} . This MAP decoder makes an error with probability $P_e^{MAP} := Pr[X(1, j_{MAP}) \neq 1]$. We would now show that this probability of error is same as the error probability of the PAF algorithm with T = k. Amongst the columns $j \in \mathcal{H}$, let \mathcal{G} denote the set good columns (with $\mathbf{X}(1, j) = 1$) and \mathcal{B} denote the set of bad columns (with $\mathbf{X}(1, j) = 0$). With this notation, conditioned on $|\mathcal{G}| = m$, we now

have,

$$j_{MAP} = \arg \max_{j \in \mathcal{H}} \Pr[\mathbf{X}(1, j) = 1 | \mathcal{I}_1, \mathcal{I}_2]$$

$$\stackrel{(a)}{=} \arg \max_{j \in \mathcal{H}} \Pr[\mathbf{X}(1, j) = 1 | \mathcal{I}_1]$$

$$= \arg \max_{j \in \mathcal{H}} \sum_{\substack{\{i_1, \dots, i_{m-1}\} \subseteq \mathcal{H} \\ j \notin \{i_1, \dots, i_{m-1}\}}} \Pr[\mathcal{G} = \{j, i_1, \dots, i_{m-1}\} | \mathcal{I}_1]$$

$$\stackrel{(b)}{=} \arg \max_{j \in \mathcal{H}} \sum_{\substack{\{i_1, \dots, i_{m-1}\} \subseteq \mathcal{H} \\ j \notin \{i_1, \dots, i_{m-1}\}}} \Pr[\mathcal{I}_1 | \mathcal{G} = \{j, i_1, \dots, i_{m-1}\}], \quad (38)$$

where (a) follows since $\mathbf{X}(1, j)$ is independent of \mathcal{I}_2 , and (b) is true due to the Bayes' rule, since all the *m*-tuples are equiprobable candidates for \mathcal{G} , because of the i.i.d. nature of the columns of \mathbf{X} . We observe that if $j \in \mathcal{G}$, then

$$\left|\mathbf{y}_{j}^{(1)}\right|_{1} \sim B(T_{1}, (1-p)(1-\epsilon)), \text{ and } \left|\mathbf{y}_{j}^{(2)}\right|_{1} \sim B(k-T_{1}, (1-p)(1-\epsilon)),$$

and if $j \in B$, then

$$\left|\mathbf{y}_{j}^{(1)}\right|_{1} \sim B(T_{1}, p(1-\epsilon)), \text{ and } \left|\mathbf{y}_{j}^{(2)}\right|_{1} \sim B(k-T_{1}, p(1-\epsilon)).$$

It is also true that $\left\{ \left\{ \left| y_{j}^{(1)} \right|_{1} \right\}_{j \in \mathcal{G}}, \left\{ \left| y_{j}^{(2)} \right|_{1} \right\}_{j \in \mathcal{G}}, \left\{ \left| y_{j}^{(1)} \right|_{1} \right\}_{j \in \mathcal{B}}, \left\{ \left| y_{j}^{(2)} \right|_{1} \right\}_{j \in \mathcal{B}} \right\}$ are all independent of each other (conditioned on $\mathbf{X}(1, \mathcal{H})$). Thus we have

$$Pr[\mathcal{I}_{1}|\mathcal{G} = \{j, i_{1}, ..., i_{m-1}\}]$$

$$\stackrel{(a)}{=} Pr\left[\left\{ (|\mathbf{y}_{j}^{(1)}|_{1}, |\mathbf{y}_{j}^{(2)}|_{1}) = (s_{j}^{(1)}, s_{j}^{(2)}) : j \in \mathcal{H} \right\} |\mathcal{G} = \{j, i_{1}, ..., i_{m-1}\}\right]$$

$$= \prod_{t \in \{j, i_{1}, ..., i_{m-1}\}} {\binom{T_{1}}{s_{t}^{(1)}}} {\binom{k - T_{1}}{s_{t}^{(2)}}} ((1 - p)(1 - \epsilon))^{s_{t}^{(1)} + s_{t}^{(2)}} (1 - (1 - p)(1 - \epsilon))^{k - (s_{t}^{(1)} + s_{t}^{(2)})}$$

$$\cdot \prod_{\substack{l \notin \{j, i_{1}, ..., i_{m-1}\}\\ l \in \mathcal{H}}} {\binom{T_{1}}{s_{l}^{(1)}}} {\binom{k - T_{1}}{s_{l}^{(2)}}} (p(1 - \epsilon))^{s_{l}^{(1)} + s_{l}^{(2)}} (1 - p(1 - \epsilon))^{k - (s_{l}^{(1)} + s_{l}^{(2)})}, \quad (39)$$

where (a) follows due to the definition of \mathcal{I}_1 . Thus, for $j, j' \in \mathcal{H}$ such that $j, j' \notin \{i_1, ..., i_{m-1}\}$, we have

$$\frac{Pr[\mathcal{I}_{1}|\mathcal{G} = \{j, i_{1}, ..., i_{m-1}\}]}{Pr[\mathcal{I}_{1}|\mathcal{G} = \{j', i_{1}, ..., i_{m-1}\}]} = \frac{((1-p)(1-\epsilon))^{s_{j}^{(1)}+s_{j}^{(2)}}(1-(1-p)(1-\epsilon))^{-(s_{j}^{(1)}+s_{j}^{(2)})}(p(1-\epsilon))^{s_{j'}^{(1)}+s_{j'}^{(2)}}(1-p(1-\epsilon))^{-(s_{j'}^{(1)}+s_{j'}^{(2)})}}{((1-p)(1-\epsilon))^{s_{j'}^{(1)}+s_{j'}^{(2)}}(1-(1-p)(1-\epsilon))^{-(s_{j'}^{(1)}+s_{j'}^{(2)})}(p(1-\epsilon))^{s_{j}^{(1)}+s_{j}^{(2)}}(1-p(1-\epsilon))^{-(s_{j}^{(1)}+s_{j'}^{(2)})}} = \left(\frac{(1-p)}{p}\frac{(1-p(1-\epsilon))}{(1-(1-p)(1-\epsilon)}\right)^{s_{j'}^{(1)}+s_{j'}^{(2)}-(s_{j'}^{(1)}+s_{j'}^{(2)})}}{(1-(1-p)(1-\epsilon))^{s_{j'}^{(1)}+s_{j'}^{(2)}}}.$$
(40)

Since p < 1/2, we now see that if $s_j^{(1)} + s_j^{(2)} \ge s_{j'}^{(1)} + s_{j'}^{(2)}$, then from (40)

$$Pr[\mathcal{I}_1 | G = \{j, i_1, ..., i_{m-1}\}] \ge Pr[\mathcal{I}_1 | G = \{j', i_1, ..., i_{m-1}\}].$$
(41)

From the above calculations, we also see that for $j, j' \in \mathcal{H}$ such that $\{j, i_1, ..., i_{m-1}\} = \{j', i'_1, ..., i'_{m-1}\}$, we have

$$\frac{Pr[\mathcal{I}_1|\mathcal{G} = \{j, i_1, \dots, i_{m-1}\}]}{Pr[\mathcal{I}_1|\mathcal{G} = \{j', i_1', \dots, i_{m-1}'\}]} = 1.$$
(42)

Thus in (38), each term in the summation is maximized for the column j with maximal $s_j^{(1)} + s_j^{(2)}$. Thus we have from (38),

$$j_{MAP} = \arg \max_{j: \mathbf{Y}_k(1,j) = *} s_j^{(1)} + s_j^{(2)},$$
(43)

and hence is the same as choosing the column j of Y_k with most number of 1's. Thus the probability of error for this MAP decoder is same as the error probability of the PAF algorithm for T = k. To be precise, we have now shown that

$$P_e^{MAP} = P_e \left[\mathsf{PAF}(k) \middle| E_{1,n}^c \right]. \tag{44}$$

Instead of using the MAP decoder, if we use the decoder that chooses the column that maximizes $s_j^{(1)}$, then it's error probability is same as that of choosing the column j of \mathbf{Y}_{T_1} with most number of 1's. To be precise, suppose we use the following sub-optimal decoder that chooses

$$j_{sub-optimal}^{(1)} := \arg \max_{j: \mathbf{Y}_k(1,j) = *} s_j^{(1)}$$

Then it's error probability is

$$P_e^{sub-optimal,(1)} = P_e \left[\mathsf{PAF}(T_1) \middle| E_{1,n}^c \right].$$
(45)

Similarly a different sub-optimal decoder that chooses

$$j_{sub-optimal}^{(2)} := \arg \max_{j: \mathbf{Y}_k(1,j) = *} s_j^{(1)} + s_j^{(2)} + s_j^{(b)},$$
(46)

has error probability

$$P_e^{sub-optimal,(2)} = P_e \left[\mathsf{PAF}(T_2) \middle| E_{1,n}^c \right].$$

Since MAP is a minimum error probability [24, p. 8] decoder, and since $T_1 < k < T_2$, (44), (45) and (46) together now imply that if $T \neq k$, then

$$P_e\left[\mathsf{PAF}(T)\big|E_{1,n}^c\right] \ge P_e\left[\mathsf{PAF}(k)\big|E_{1,n}^c\right]. \tag{47}$$

By observing that $P[E_{1,n}] = o(1)$ due to (2), we now obtain

$$P_e\left[\mathsf{PAF}(T)\right] \ge P_e\left[\mathsf{PAF}(k)\right] + o(1). \tag{48}$$

Using $\liminf_{n\to\infty}$ to the left hand side, and $\limsup_{n\to\infty}$ to the right hand side of (48) implies the lemma.

G. Proof of Lemma 7

To prove this lemma we show that $\forall i = 2, 3, ..., n$, s_{1i} is dominated by a binomial random variable $\bar{s}_{1i} \sim B(n, (1-\epsilon)^2)$. The lemma will follow by upper bounding the upper tail of \bar{s}_{1j} .

We first define another quantity to measure the overlap between two rows.

$$\bar{s}_{ij} := \sum_{k=1}^{n} \mathbf{1}\{y_{ik} \neq *\} \cdot \mathbf{1}\{y_{jk} \neq *\}.$$
(49)

From 1, we see that $\bar{s}_{1j} \ge s_{1j}$ for all j. We first lower bound the upper tail of \bar{s}_{1j} . We see that $\forall j = 2, 3, ..., n$ we have $\bar{s}_{1j} \sim B(n, (1-\epsilon)^2)$. Hence

$$Pr[\bar{s}_{1j} \ge t] = \sum_{s=t}^{n} Pr[\bar{s}_{1j} = s]$$

$$= \sum_{s=t}^{n} {n \choose s} (1-\epsilon)^{2s} (1-(1-\epsilon)^2)^{n-s}$$

$$\stackrel{(a)}{\le} \sum_{s=t}^{\infty} (c^2 n^{-2\beta})^s$$

$$= \frac{c^{2t} n^{-2\beta t}}{1-c^2 n^{-2\beta}}$$

$$\stackrel{(b)}{\le} 2c^{2t} n^{-2\beta t}, \text{ for large } n,$$

where (a) follows since $\binom{n}{s} \leq n^s$, $1 - \epsilon = \frac{c}{n^{\alpha}}$, and $1 - (1 - \epsilon)^2 \leq 1$, and (b) is true because $1 - cn^{-2\beta t} \to 1$ with n. Thus the probability that the overlap is more than t for some row = 2, 3, ..., n is (by union bound)

$$Pr[\exists j, \bar{s}_{1j} > t] \le 2(n-1)c^{2t}n^{-2\beta t} \to 0,$$

if $2\beta t > 1$, i.e. if $t > \frac{1}{2\beta}$. Defining $t_{max} := \lfloor \frac{1}{2\beta} \rfloor$ proves that w.h.p. for all j = 2, 3, ..., n, $\bar{s}_{1j} \leq t_{max}$. Since $\bar{s}_{1j} \geq s_{1j}$, we now have that w.h.p. for all j = 2, 3, ..., n, $S_{1j} \leq t_{max}$.

H. Proof of lemma 8

To prove this lemma, we see that for $k > c_4 n^{m(2\alpha-1)} \log r$, $N_j(m)$ are mixtures of Binomials with "high" mean, which lead to "strong" concentration around the mean. This implies that $\{N_j(m)\}_{j=1}^r$ are within constant factors of each other. But, when $k \le c_4 n^{m(2\alpha-1)} \log r$, we do not have "strong" concentration in general due to low mean, but we can suitably upper bound $N_1(m)$ and find a lower bound for the other $N_j(m)$'s. Finally when k becomes much smaller (= $o(n^{m(2\alpha-1)})$), $N_1(m) = 0$ w.h.p. Below, we see this in detail.

1) First we study the order of $N_{good}(m)$. Let L be the number of unerased entries of row 1. We see that $L \sim B(n, 1 - \epsilon)$, hence $\mathbb{E}[L] = cn^{1-\alpha}$ and w.h.p. $L = \Theta(n^{1-\alpha})$, due to the Chernoff bound. Conditioned on the erasure sequence of row 1, we see that $\forall j \in A_1, s_{1j} \sim B(L, 1 - \epsilon)$. Let $\forall j \in A_1$,

$$p_l(m) := Pr[s_{1j} = m | L = l] = {l \choose m} (1 - \epsilon)^m \epsilon^{l-m}.$$
 (50)

Conditioned on L = l, every row $j \in A_1$ contributes to $N_{good}(m)$ independently with probability $p_l(m)$, implying $N_{good}(m) \sim B(k, p_l(m))$. Now for $l = \Theta(n^{1-\alpha})$,

$$\mathbb{E}[N_{good}(m)|L = l] = kp_l(m)$$

$$= k \binom{l}{m} (1 - \epsilon)^m \epsilon^{l-m}$$

$$\stackrel{(a)}{=} \Theta\left(\frac{kl^m}{n^{\alpha m}}\right)$$

$$= \Theta\left(\frac{k}{n^{m(2\alpha-1)}}\right) = \Theta\left(\frac{k}{n^{2\beta m}}\right), \qquad (51)$$

DRAFT

where (a) follows since for a constant m we have $\binom{l}{m} \sim l^m$, $1 - \epsilon = c/n^{\alpha}$, and $\epsilon^{l-m} \to 1$ for $l = \Theta(n^{1-\alpha})$. Since $k > c_4 n^{2\beta m} \log r$, conditioned on $L = l = \Theta(n^{1-\alpha})$, applying the Chernoff bound [23, Theorem 1.1] on $N_{good}(m)$ we see that for any $\delta \in (0, 1)$, w.h.p.

$$\mathbb{E}[N_{good}(m)|L=l](1-\delta) \le N_{good}(m) \le \mathbb{E}[N_{good}(m)|L=l](1+\delta),$$
(52)

We have already seen that w.h.p. $L = \Theta(n^{1-\alpha})$. Thus (51) and (52) now imply that w.h.p. $N_{good}(m) = \Theta(\frac{k}{n^{2\beta m}})$.

Now we obtain a similar order bound for each of $N_i(m)$. Recall the definition of C_j that it denotes the number of common column clusters of **X** between row cluster 1 and j. Then we see that for j = 2, ..., r, $C_j \sim B(r, 1/2)$, and thus the Chernoff bound [23, Theorem 1.1] implies that $\forall j = 2, ..., r$, w.h.p. $C_j = \Theta(r)$ as long as r increases to infinity with n. For a row cluster A_j , let Q_j be the number of unerased entries of row 1, restricted to these C_j common column clusters. Conditioned on the value of $C_j = c_j$, we see that $Q_j \sim B(c_jk, 1 - \epsilon)$, implying $\mathbb{E}[Q_j|C_j = c_j] = c_jk(1 - \epsilon)$. Since n = kr, we have for $c_j = \Theta(r)$,

$$\mathbb{E}[Q_j|C_j = c_j] = \Theta(n)(1-\epsilon) = \Theta(n^{1-\alpha})$$

hence using the Chernoff bound we see that for $\delta \in (0, 1)$, conditioned on $C_j = c_j$, w.h.p.

$$\mathbb{E}[Q_j|C_j = c_j](1-\delta) \le Q_j \le \mathbb{E}[Q_j|C_j = c_j](1+\delta).$$
(53)

Since w.h.p. $C_j = \Theta(r)$, (53) now implies that w.h.p. $Q_j = \Theta(n^{1-\alpha})$.

Let \hat{s}_i denote the number of commonly sampled entries of row 1 and row $i \in A_j$ within these C_j common column clusters. Then conditioned on $Q_j = q$, we see that $\hat{s}_i \sim B(q, 1 - \epsilon)$. Thus

$$Pr[\hat{s}_i = m | Q_j = q] = \binom{q}{m} (1 - \epsilon)^m \epsilon^{q-m} = p_q(m).$$

where $p_q(m)$ is as defined in (50). We see that conditioned on $Q_j = q$, each row $i \in A_j$ overlaps with row 1 at m entries independently with probability $p_q(m)$, i.e., $N_j(m) \sim B(k, p_q(m))$ and thus, for $q = \Theta(n^{1-\alpha})$, we have

$$\mathbb{E}[N_j(m)|Q_j = q] = kp_q(m)$$

$$= k \binom{q}{m} (1-\epsilon)^m \epsilon^{q-m}$$

$$\stackrel{(b)}{=} \Theta\left(\frac{kq^m}{n^{m\alpha}}\right)$$

$$= \Theta\left(\frac{k}{n^{m(2\alpha-1)}}\right) = \Theta\left(\frac{k}{n^{2\beta m}}\right), \qquad (54)$$

where (b) follows since for a constant m we have $\binom{q}{m} = \Theta(q^m)$, $1 - \epsilon = c/n^{\alpha}$, and $\epsilon^{q-m} \to 1$ for $q = \Theta(n^{1-\alpha})$. Since $k > c_4 n^{2\beta m} \log r$ for a large enough constant c_4 , conditioned on $Q_j = q_j = \Theta(n^{1-\alpha})$, the Chernoff bound applied to $N_j(m)$ along with an union bound gives that w.h.p. $\forall j = 2, 3, ..., r$ we have

$$\mathbb{E}[N_j(m)|Q_j = q_j](1-\delta) \le N_j(m) \le \mathbb{E}[N_j(m)|Q_j = q_j](1+\delta).$$
(55)

35

36

As we have already seen that $Q_j = \Theta\left(n^{1-\alpha}\right)$, (54) and (55) now imply that w.h.p.

$$\{N_j(m)\}_{j=2}^r = \Theta\left(\frac{k}{n^{2\beta m}}\right).$$

This along with the previous observation that w.h.p. $N_{good}(m) = \Theta\left(\frac{k}{n^{2\beta m}}\right)$, proves the first part of the lemma.

2) Before we start proving the second part of the lemma, we need a bound on the upper binomial tail with small mean.

Lemma 14 (Tail of a binomial[23, p. 23]): Suppose $X \sim B(n,p)$ such that $\mathbb{E}[X] = np$. For $t > 2e\mathbb{E}[X]$, we have

$$Pr[X > t] \le 2^{-t}.$$

In the proof of the first part, we have seen that conditioned on L = l, we have $N_{good}(m) \sim B(k, p_l(m))$, and for $l = \Theta(n^{1-\alpha})$ we have

$$\mathbb{E}[N_{good}(m)|L=l] = \Theta\left(\frac{k}{n^{2\beta m}}\right) = O(\log r),$$

where the last equality follows since $k < c_4 n^{2\beta m} \log r$. Thus, for a large enough constant c' and for $t \ge c' \log r$, we have

$$Pr[N_{good}(m) > t] < 2^{-t},$$

which implies that w.h.p. $N_{good}(m) = O(\log r)$. We have also seen in the proof of the first part, that for j = 2, 3, ..., r, conditioned on $Q_j = q$, $N_j(m) \sim B(k, p_q(m))$ and for $q = \Theta(n^{1-\alpha})$ we have

$$E[N_j(m)|Q_j = q] = kp_q(m) = \Theta\left(\frac{k}{n^{2\beta m}}\right) = O(\log r)$$

where the last equality follows since $k < c_4 n^{2\beta m} \log r$. Thus Lemma 14 together with an union bound implies that w.h.p.

$$\{N_j(m)\}_{j=2}^r = O(\log r)$$

Now we want to lower bound $N_j(m)$ for j > 1. Recall that for j = 2, 3, ..., r, conditioned on $Q_j = q$, $N_j(m) \sim B(k, p_q(m))$ and for $q = \Theta(n^{1-\alpha})$ we have

$$E[N_j(m)|Q_j = q] = kp_q(m) = \Theta\left(\frac{k}{n^{2\beta m}}\right) > c'_5,$$
(56)

for a constant $c'_5 > 0$, where the last inequality is true because $k > c_5 n^{2\beta m}$. Thus, for $q = \Theta(n^{1-\alpha})$ we have

$$p_0^{(q)} := \Pr[N_j(m) = 0 | Q_j = q]$$

$$\stackrel{(a)}{=} (1 - p_q(m))^k$$

$$\leq e^{-kp_q(m)}$$

$$\stackrel{(b)}{<} e^{-c'_5}$$

$$< 1,$$

where (a) is true since conditioned on $Q_j = q$, $N_j(m) \sim B(k, p_q(m))$, and (b) follows due to (56). Now we observe that conditioned on the values of $\{Q_2, Q_3, ..., Q_r\}$, $\{N_j(m)\}_{j=2}^r$ are independent random variables. Let S denote the set of row clusters $j \in \{2, 3, ..., r\}$ such that $N_j(m) \ge 1$. Conditioned on the values $Q_j = q_j$ for j = 2, ..., r, we see that

$$|S| = \sum_{j=2}^{r} \mathbf{1}_j,$$

where $\{\mathbf{1}_j\}_{j=2}^r$ are independent binary random variables with $Pr[\mathbf{1}_j = 0] = p_0^{(q_j)}$. In the first part of the proof, we have seen that w.h.p. for all j = 2, ..., r, $Q_j = \Theta(n^{1-\alpha})$. This along with a Chernoff bound on |S| implies that for any $\delta \in (0, 1)$, w.h.p.

$$|S| > (r-1)(1 - e^{-c_5'})(1 - \delta).$$

In other words there exists a subset S of $[r] \setminus \{1\}$ such that $|S| = \Omega(r)$ and for $\forall j \in S, N_j(m) \ge 1$.

We have already seen in the first part of the proof that w.h.p. E[N_{good}(m)] = Θ(k/n^{2βm}). Since k = o(n^{2βm}), we have E[N_{good}(m)] → 0. Thus

$$Pr[N_{good}(m) > 0] \to 0,$$

since for a positive integer valued random variable X,

$$\mathbb{E}[X] = \sum_{i=0}^{\infty} \Pr[X > 0].$$

I. Proof of Corollary 1

1) The first part follows by observing that for $k > c_4 n^{m(2\alpha-1)} \log r$, w.h.p.

$$N_j(m^+) = \sum_{t=m}^{t_{max}} N_j(t) \stackrel{(a)}{=} \sum_{t=m}^{t_{max}} \Theta\left(\frac{k}{n^{t(2\alpha-1)}}\right)$$
$$= \Theta\left(\frac{k}{n^{m(2\alpha-1)}}\right),$$

where (a) follows from the first part of Lemma 8.

2) For the second part, suppose $c_5 n^{m(2\alpha-1)} \leq k \leq c_4 n^{m(2\alpha-1)} \log r$. Then for $t \geq m+1$ we have $k = o(n^{t(2\alpha-1)})$. Thus w.h.p.

$$N_{j}(m^{+}) = N_{j}(m) + \sum_{t=m+1}^{t_{max}} N_{j}(t)$$

$$\stackrel{(b)}{=} O(\log r) + \sum_{t=m+1}^{t_{max}} o(1) = O(\log r)$$

where (b) is due to the second part of Lemma 8. The fact that there exists a subset S of $[r] \setminus \{1\}$ with $|S| = \Omega(r)$ such that for $j \in S$ we have $N_j(m^+) \ge 1$, follows immediately from the second part of Lemma 8.

3) For $k = o(n^{m(2\alpha-1)})$, we have w.h.p.

$$N_{good}(m^+) = \sum_{t=m}^{t_{max}} N_{good}(t) \stackrel{(c)}{=} 0,$$

where (c) follows from the third part of Lemma 8.

J. Proof of Lemma 9

We prove this lemma by using similar steps as used in proving Lemma 8, the main difference is that we need a tail bound for hyper-geometric random variables, unlike the Chernoff bound for i.i.d. random variables used in proving Lemma 8.

To begin with, we observe from (15) and Lemma 8 that

Obs.1) If $k > c_4 n^{m_0(2\alpha-1)} \log r$, then we have w.h.p. $\{N_j(m_0)\}_{j=2}^r = \Theta(N_1(m_0))$, implying $\{\mathbb{E}[\xi_j]\}_{j=2}^r = \Theta(\mathbb{E}[\xi_1])$.

Obs.2) If there is a positive constant $c_5 > 0$, such that $c_5 n^{m_0(2\alpha-1)} < k \leq c_4 n^{m_0(2\alpha-1)} \log r$, then w.h.p. $\mathbb{E}[\xi_1] = O(\log r)$.

Obs.3) If $k = o(n^{m_0(2\alpha-1)})$, then w.h.p. $\mathbb{E}[\xi_1] = 0$.

We break down the proof into various cases for different values of T and k. As in (13), suppose m_0 is a positive integer such that

$$N((m_0 + 1)^+) < T \le N(m_0^+),$$

and $c_4 > 0$ is a large positive constant (same as the constant c_4 defined in Lemma 8).

Case 1 ($k > c_4 n^{(m_0+1)(2\alpha-1)} \log r$): Corollary 1 implies that w.h.p.

$$\{N_j((m_0+1)^+)\}_{j=1}^r = \Theta\left(\frac{k}{n^{(m_0+1)(2\alpha-1)}}\right) = \Omega(\log r),\tag{57}$$

and Theorem 8 implies that w.h.p.

$$\{N_j(m_0)\}_{j=1}^r = \Theta\left(\frac{k}{n^{(m_0)(2\alpha-1)}}\right)$$

Also recall the definition of the hyper-geometric random variable ξ_j from (14). Suppose c_6 is a large enough positive constant. We consider two possible cases.

1) Suppose $\min_j \mathbb{E}[\xi_j] > c_6 \log r$. Since $\{\xi_j\}$ are hyper-geometric random variables, from the hyper-geometric tail bound (Corollary 3, Appendix N) used together with an union bound, it follows that w.h.p.

$$\{\xi_j\}_{j=1}^r = \Theta(\mathbb{E}[\xi_1]) = \Omega(\log r),$$

and this together with (14) and (57) implies that w.h.p. $\{T_j\}_{j=2}^r = \Omega(T_1)$. Thus there exists a positive integer d such that w.h.p. for j = 2, 3, ..., r, we have $T_j \ge dT_1$ for large enough n. This implies (C_1) .

Now suppose min_j E[ξ_j] ≤ c₆ log r. From Obs.1), we see that for different values of j, E[ξ_j] are within a constant factor of each other. Thus we have E[ξ₁] = O(log r). Then Corollary 4 (see Appendix N) implies that w.h.p.

$$\xi_1 = O(\log r).$$

This together with (14) and (57) implies that w.h.p. $\{T_j\}_{j=2}^r = \Omega(T_1)$. This implies (C_2) .

Case 2 ($\exists c_5 > 0$, $c_5 n^{(m_0+1)(2\alpha-1)} < k \le c_4 n^{(m_0+1)(2\alpha-1)} \log r$): Corollary 1 implies that w.h.p.

$$N_1((m_0+1)^+) = O(\log r),$$

and there is a subset S of $[r] \setminus \{1\}$ with $|S| = \Theta(r)$ such that for $j \in S$,

$$N_i((m_0+1)^+) \ge 1.$$

We now see from Obs.1) that $\mathbb{E}[\xi_1] = O(\log r)$, which together with Corollary4 in Appendix N implies that w.h.p.

$$\xi_1 = O(\log r).$$

Thus (14) now implies that w.h.p. $T_1 = O(\log r)$, and there is a subset S of $[r] \setminus \{1\}$ with $|S| = \Theta(r)$ such that for $j \in S, T_j \ge 1$. This implies (C₂).

Case 3 $(c_4 n^{m_0(2\alpha-1)} \log r < k = o(n^{(m_0+1)(2\alpha-1)}))$: In this regime, Corollary 1 implies that w.h.p.

$$N_1((m_0+1)^+) = 0.$$

Depending on the value of $\mathbb{E}[\xi_j]$, we now consider three possible cases. Suppose c_6 is a large enough positive constant.

1) Suppose $\min_j \mathbb{E}[\xi_j] > c_6 \log r$. Then from the hyper-geometric tail bound (Corollary 3, Appendix N) used together with an union bound, it follows that w.h.p.

$$\{\xi_j\}_{j=1}^r = \Theta(\mathbb{E}[\xi_1]) = \Omega(\log r),$$

and this together with (14) implies that w.h.p. $\{T_j\}_{j=2}^r = \Omega(T_1)$. In other words, there exists a positive integer d such that w.h.p. for j = 2, 3, ..., r, we have $T_j \ge dT_1$ for large enough n, implying (C_1) .

2) Now suppose $\exists c_5, c_5 > 0$, such that $c_5 < \min_j \mathbb{E}[\xi_j] \le c_6 \log r$. Using Obs.1), this actually implies $\{\mathbb{E}[\xi_j]\}_{j=1}^r = O(\log r)$. Then the hyper-geometric tail bound (Corollary 4, Appendix N), together with an union bound implies that w.h.p.

$$\{\xi_j\}_{j=1}^r = O(\log r).$$
(58)

Suppose $S' := \{i \in [r] : \xi_j \ge 1\}$. Since we have seen in (16) that $\sum_{j=1}^r \xi_j = T - 1 - N((m_0 + 1)^+)$, (58) implies that w.h.p.

$$|S'| = \Omega\left(\frac{T - 1 - N((m_0 + 1)^+)}{\log r}\right).$$
(59)

Since $k > c_4 n^{m_0(2\alpha-1)} \log r$, using Lemma 8 we see that $\{N_j(m_0)\}_{j=2}^r = \Theta(N_1(m_0))$, implying

$$\{N_j(m_0)\}_{j=1}^r = \Theta(N(m_0)/r)$$

This observation together with (15) implies that

$$\mathbb{E}[\xi_1] = \frac{N_1(m_0)}{N(m_0)} (T - 1 - N((m_0 + 1)^+))$$

= $\Theta(1/r)(T - 1 - N((m_0 + 1)^+)).$ (60)

Since $\mathbb{E}[\xi_1] > c_5$, (60) now implies that

$$T - 1 - N((m_0 + 1)^+) = \Omega(r).$$

Thus from (59) we see that w.h.p.

$$|S'| = \Omega(r/\log r).$$

Now using (14) we see that w.h.p. $T_1 = O(\log r)$, and for $j \in S'$, $T_j \ge 1$, implying (C_2) .

3) If min_j E[ξ_j] → 0, then using Obs.1), we see that E[ξ₁] → 0. This implies that w.h.p. ξ₁ = 0, since for a non-negative integer valued random variable X, E[X] = ∑_{i=0}[∞] Pr[X > i]. As we have already observed that w.h.p. N₁((m₀ + 1)⁺) = 0, (14) now implies that w.h.p. T₁ = 0. This implies (C₃).

Case 4 ($k \le c_4 n^{m_0(2\alpha-1)} \log r$): In this regime, Corollary 1 implies that w.h.p.

$$N_1((m_0+1)^+) = 0,$$

since $k = o(n^{(m_0+1)(2\alpha-1)})$. If $k = o(n^{m_0(2\alpha-1)})$, then Lemma 8 implies that w.h.p.

$$N_1(m_0) = 0,$$

implying w.h.p. $\xi_1 = 0$, which together with (14) implies that w.h.p. $T_1 = 0$, and hence (C_3). Thus we now assume that there is a constant $c_5 > 0$, such that $k > c_5 n^{m_0(2\alpha-1)}$. Using Lemma 8 we see that

$$\{N_j(m_0)\}_{j=1}^r = O(\log r),$$

implying

$$\{\mathbb{E}[\xi_j]\}_{j=1}^r = O(\log r), \tag{61}$$

due to (15). Depending on the value of $\mathbb{E}[\xi_1]$, we now consider two possible cases. Suppose c_6 is a large enough positive constant.

1) Suppose $\exists c_6, c_6 > 0$ such that $c_6 < \mathbb{E}[\xi_1] \le c_6 \log r$. Using (61) and the hyper-geometric tail bound (Corollary 4, Appendix N), together with an union bound implies that w.h.p.

$$\xi_1 = O(\log r). \tag{62}$$

As in the second part of Case 3, suppose $S' := \{i \in [r] : \xi_j \ge 1\}$. Since we have seen in (16) that $\sum_{j=1}^r \xi_j = T - 1 - N((m_0 + 1)^+)$, (62) implies that w.h.p.

$$|S'| = \Omega\left(\frac{T - 1 - N((m_0 + 1)^+)}{\log r}\right).$$
(63)

Since

$$c_5 n^{m_0(2\alpha-1)} < k \le c_4 n^{m_0(2\alpha-1)} \log r,$$

using Lemma 8 we see that $N_1(m_0) = O(\log r)$ and there is a subset S of $[r] \setminus \{1\}$ with $|S| = \Theta(r)$, such that for $j \in S$, $N_j(m_0) \ge 1$. Thus we have $N(m_0) = \Omega(r)$. Using this observation together with (15) we see that

$$\mathbb{E}[\xi_1] = \frac{N_1(m_0)}{N(m_0)} (T - 1 - N((m_0 + 1)^+))$$

= $O(\log r/r)(T - 1 - N((m_0 + 1)^+)).$ (64)

Since $\mathbb{E}[\xi_1] > c_5$, (64) now implies that

$$T - 1 - N((m_0 + 1)^+) = \Omega(r/\log r).$$

Thus from (63) we see that w.h.p.

$$|S'| = \Omega(r/\log^2 r).$$

Now using (14) we see that w.h.p. $T_1 = O(\log r)$, and for $j \in S'$, $T_j \ge 1$. This implies (C_2).

Now suppose E[ξ₁] → 0. This implies that w.h.p. ξ₁ = 0, since for a non-negative integer valued random variable X, E[X] = ∑_{i=0}[∞] Pr[X > i]. As we have already observed that w.h.p. N₁((m₀ + 1)⁺) = 0, (14) now implies that w.h.p. T₁ = 0. This implies (C₃).

K. Proof of Lemma 10

To prove this lemma, we consider a "new" estimation problem and consider two different estimators, the first of which is a maximum aposterior probability (MAP) estimator having probability of error equal to the right hand side (RHS) of Lemma 10; whereas the second estimator is a sub-optimal one and has probability of error equal to the left hand side (LHS) of Lemma 10. Since MAP estimator minimizes probability of error over all estimators [24], this would prove the lemma.

By increasing the number of good neighbors from T_1 to $u_n + 1$ (recall that u_n is the smallest multiple of d not less than T_1), we increase the number of 1's in the columns j with $\mathbf{X}(1, j) = 1$, and do not change the number of 1's in the columns j with $\mathbf{X}(1, j) = 0$. Thus this reduces the probability of error for majority decoding on \mathbf{Y}_T . Thus to prove the lower bound on $P_e^{maj}[\mathbf{Y}_T]$, we assume without loss of generality that $T_1 = u_n$.

For every row cluster $A_i, i \ge 2$ of \mathbf{Y}_T , suppose $A_i^{(1)}$ represents the first l_n rows in that cluster, and $A_i^{(2)}$ represents the rest of the $T_i - l_n$ rows. Consider the following estimation problem, where we do not get to observe \mathbf{Y}_T . Instead we observe the following two random variables.

- For all columns j such that $\mathbf{Y}^{(e)}(1, j) = *$, we observe the corresponding column sums, i.e., we observe $|\mathbf{Y}^{(e)}(:, j)|_1 = t_j$. Let \mathcal{I}_1 denote the collection of these observed random variables.
- We also observe the column sums of Y_T restricted to the second part of the row clusters. To make this precise, let y_j denote jth column of Y_T, restricted to ∪^r_{i=2}A⁽²⁾_i. Then we observe s_j := |y_j|₁. Let I₂ denote the collection of these observed random variables.

Upon observing \mathcal{I}_1 and \mathcal{I}_2 , we want to find a column j such that $\mathbf{X}^{(e)}(1, j) = 1$. First we consider the MAP estimator for this problem, which selects a column j_{MAP} satisfying

$$j_{MAP} := \arg \max_{j: \mathbf{Y}^{(e)}(1,j)=*} Pr[\mathbf{X}^{(e)}(1,j) = 1 | \mathcal{I}_1, \mathcal{I}_2]$$

$$\stackrel{(a)}{=} \arg \max_{j: \mathbf{Y}^{(e)}(1,j)=*} Pr[\mathbf{X}^{(e)}(1,j) = 1 | \mathcal{I}_1]$$

$$\stackrel{(b)}{=} \arg \max_{j: \mathbf{Y}^{(e)}(1,j)=*} Pr[\mathbf{X}^{(e)}(1,j) = 1 | |\mathbf{Y}^{(e)}(:,j)|_1 = t_j],$$
(65)

where (a) follows since $\mathbf{X}^{(e)}(1, j)$ is independent of \mathcal{I}_2 , as \mathcal{I}_2 contains information only about the bad row clusters, and (b) is true because

$$\mathbf{X}^{(e)}(1,j) \longrightarrow |\mathbf{Y}^{(e)}(:,j)|_1 \longrightarrow \mathcal{I}_1.$$

We now state a lemma that will help in simplifying the above expression for j_{MAP} .

Lemma 15: $Pr[\mathbf{X}^{(e)}(1,j) = 1 | |\mathbf{Y}^{(e)}(:,j)|_1 = t_j]$ is an increasing function of t_j .

Proof: First we observe that $|\mathbf{Y}^{(e)}(:,j)|_1$ is a multiple of l_n , where l_n is the size of bad row clusters of $\mathbf{Y}^{(e)}$. Thus $t_j = m_j l_n$ for some positive integer m_j . We also see that $u_n/l_n = d$ (where d is as in Lemma 9). Let

$$p_1 := Pr[\mathbf{X}^{(e)}(1,j) = 1 || \mathbf{Y}^{(e)}(:,j)|_1 = t_j]_{j=1}$$

and $p_0 := 1 - p_1$. Then

$$\frac{p_0}{p_1} = \frac{\Pr[\mathbf{X}^{(e)}(1,j) = 0 | |\mathbf{Y}^{(e)}(:,j)|_1 = t_j]}{\Pr[\mathbf{X}^{(e)}(1,j) = 1 | |\mathbf{Y}^{(e)}(:,j)|_1 = t_j]}
\stackrel{(a)}{=} \frac{\Pr[|\mathbf{Y}^{(e)}(:,j)|_1 = t_j | \mathbf{X}^{(e)}(1,j) = 0]}{\Pr[|\mathbf{Y}^{(e)}(:,j)|_1 = t_j | \mathbf{X}^{(e)}(1,j) = 1]}
\stackrel{(b)}{=} \frac{\binom{r-1}{m_j}}{\binom{r-1}{m_j-d}}
= \frac{(m_j - d)!(r - 1 - m_j + d)!}{m_j!(r - 1 - m_j)!}
= \frac{(m_j - d + 1)(m_j - d + 2)\cdots m_j}{(r - m_j)(r - m_j + 1)\cdots(r - 1 - m_j + d)}
= \frac{1}{\binom{r}{m_j} - 1\binom{r}{m_j-1} - 1\cdots\binom{r}{m_j-d+1} - 1}.$$

where (a) is due to the Bayes' expansion and the observation that $Pr[\mathbf{X}^{(e)}(1,j) = 1] = 1/2$, (b) is true since for j such that $\mathbf{Y}^{(e)}(1,j) = *$, $|\mathbf{Y}^{(e)}(:,j)|_1 \sim l_n \times B(r,1/2)$. Thus p_0/p_1 is clearly a decreasing function of m_j . But

$$\frac{p_0}{p_1} = \frac{1}{p_1} - 1,$$

implying that p_1 is an increasing function of m_j . Since $t_j = m_j l_n$, we now see that p_1 is an increasing function of t_j .

Using this lemma, (65) now becomes

$$j_{MAP} = \arg \max_{j:\mathbf{Y}^{(e)}(1,j)=*} |\mathbf{Y}^{(e)}(:,j)|_1$$
$$= j_{maj}(\mathbf{Y}^{(e)}).$$

In other words, majority decoding is same as the MAP estimator for the above estimation problem. Now we consider a different (sub-optimal) estimator for the same problem. Suppose

$$\tilde{j}_{maj} := \arg \max_{j: \mathbf{Y}^{(e)}(1,j) = *} B(|\mathbf{Y}^{(e)}(:,j)|_1, 1-\epsilon) + s_j,$$
(66)

where we recall that s_j denotes the number of 1's in the *j*th column of \mathbf{Y}_T , restricted to $\bigcup_{i=2}^r A_i^{(2)}$. Let the corresponding probability of error be $\tilde{P}_e[\mathcal{I}]$. We observe that the probability law of $B(|\mathbf{Y}^{(e)}(:,j)|_1 + s_j$ is same as that of $|\mathbf{Y}_T(:,j)|$. Thus we have

$$\tilde{P}_e[\mathcal{I}] = P_e^{maj}[\mathbf{Y}_T],$$

and this together with the fact that MAP estimator minimizes the probability of error [24, p. 8], implies that $P_e^{maj}[\mathbf{Y}_T] \ge P_e^{maj}[\mathbf{Y}^{(e)}].$

L. Proof of Lemma 11

Conditioned on (C_1) : We first condition on the event (C_1) . In this case, \mathbf{a}_e is an *r*-length vectors with $\mathbf{a}_e(1) = u_n + 1 = d \left\lceil \frac{T_1}{d} \right\rceil + 1$, and for j = 2, 3, ..., r, $\mathbf{a}_e(j) = \left\lceil \frac{T_1}{d} \right\rceil =: l_1$. Let

$$p_1 := Pr[\mathbf{X}^{(e)}(1,j) = 1 | j_{maj}(\mathbf{Y}^{(e)}) = j],$$

and

$$p_0 := 1 - p_1 = Pr[\mathbf{X}^{(e)}(1, j) = 0 | j_{maj}(\mathbf{Y}^{(e)}) = j]$$

By computing the ration p_1/p_0 using the Bayes' rule, it can be shown that the majority estimator is not worse than a random estimator, i.e., $p_1 \ge 1/2$ and $p_0 \le 1/2$. For a column j such that $\mathbf{Y}^{(e)}(1,j) = *$, conditioned on $\mathbf{X}^{(e)}(1,j) = 1$, we have $|\mathbf{Y}^{(e)}(:,j)|_1 = l_1(d + \psi_j)$, where $\psi_j \sim B(r-1,1/2)$. Thus the Chernoff bound implies that for some $\delta_r > 0$ with $\delta_r = o(r)$, w.h.p.

$$|\mathbf{Y}^{(e)}(:,j)|_1 \in \left[l_1\left(\frac{r}{2} - \delta_r\right), l_1\left(\frac{r}{2} + \delta_r\right)\right].$$
(67)

Let A denote the interval $\left[\frac{r}{2} - \delta_r, \frac{r}{2} + \delta_r\right]$. Then by observing that $|\mathbf{Y}^{(e)}(:, j)|_1$ is a multiple of l_1 , we see that

$$p_{1} = \sum_{m=0}^{r} Pr[\mathbf{X}^{(e)}(1,j) = 1, |\mathbf{Y}^{(e)}(:,j)|_{1} = l_{1}m|j_{maj}(\mathbf{Y}^{(e)}) = j]$$

$$\stackrel{(a)}{=} \sum_{m=0}^{r} Pr[\mathbf{Y}^{(e)}(:,j)|_{1} = l_{1}m|j_{maj}(\mathbf{Y}^{(e)}) = j] \cdot Pr[\mathbf{X}^{(e)}(1,j) = 1||\mathbf{Y}^{(e)}(:,j)|_{1} = l_{1}m]$$

$$\stackrel{(b)}{=} \sum_{m\in A} Pr[\mathbf{Y}^{(e)}(:,j)|_{1} = l_{1}m|j_{maj}(\mathbf{Y}^{(e)}) = j] \cdot Pr[\mathbf{X}^{(e)}(1,j) = 1||\mathbf{Y}^{(e)}(:,j)|_{1} = l_{1}m] + o(1)$$

$$\stackrel{(c)}{=} \sum_{m\in A} Pr[\mathbf{Y}^{(e)}(:,j)|_{1} = l_{1}m|j_{maj}(\mathbf{Y}^{(e)}) = j] \cdot Pr[\mathbf{X}^{(e)}(1,j) = 1||\mathbf{Y}^{(e)}(:,j)|_{1} = l_{1}m] + o(1)$$

$$\stackrel{(c)}{=} \sum_{m\in A} Pr[\mathbf{Y}^{(e)}(:,j)|_{1} = l_{1}m|j_{maj}(\mathbf{Y}^{(e)}) = j] \cdot Pr[\mathbf{X}^{(e)}(1,j) = 1||\mathbf{Y}^{(e)}(:,j)|_{1} = l_{1}m]. \quad (68)$$

October 24, 2018

where (a) is true because of the Markov relation

$$\mathbf{X}^{(e)}(1,j) \longrightarrow |\mathbf{Y}^{(e)}(:,j)|_1 \longrightarrow \{j_{maj}=j\},\$$

(b) follows due to (67), and (c) is true since $p_1 > 1/2$. Similarly we obtain

$$p_0 = \sum_{m \in A} \Pr[\mathbf{Y}^{(e)}(:,j)|_1 = l_1 m \big| j_{maj}(\mathbf{Y}^{(e)}) = j] \cdot \Pr[\mathbf{X}^{(e)}(1,j) = 0 \big| |\mathbf{Y}^{(e)}(:,j)|_1 = l_1 m] + o(1),$$
(69)

implying

$$\begin{aligned} \text{ratio_mean} &:= \frac{P_e^{maj}(\mathbf{Y}^{(e)})}{1 - P_e^{maj}(\mathbf{Y}^{(e)})} = \frac{p_0}{p_1} \end{aligned} \tag{70} \\ &\doteq \frac{\sum_{m \in A} \Pr[\mathbf{Y}^{(e)}(:,j)|_1 = l_1 m | j_{maj}(\mathbf{Y}^{(e)}) = j] \cdot \Pr[\mathbf{X}^{(e)}(1,j) = 0 | |\mathbf{Y}^{(e)}(:,j)|_1 = l_1 m] + o(1)}{\sum_{m \in A} \Pr[\mathbf{Y}^{(e)}(:,j)|_1 = l_1 m | j_{maj}(\mathbf{Y}^{(e)}) = j] \cdot \Pr[\mathbf{X}^{(e)}(1,j) = 1 | |\mathbf{Y}^{(e)}(:,j)|_1 = l_1 m]} \\ &= \frac{\sum_{m \in A} \Pr[\mathbf{Y}^{(e)}(:,j)|_1 = l_1 m | j_{maj}(\mathbf{Y}^{(e)}) = j] \cdot \Pr[\mathbf{X}^{(e)}(1,j) = 0 | |\mathbf{Y}^{(e)}(:,j)|_1 = l_1 m]}{\sum_{m \in A} \Pr[\mathbf{Y}^{(e)}(:,j)|_1 = l_1 m | j_{maj}(\mathbf{Y}^{(e)}) = j] \cdot \Pr[\mathbf{X}^{(e)}(1,j) = 1 | |\mathbf{Y}^{(e)}(:,j)|_1 = l_1 m]} + o(1). \end{aligned}$$

We now have

$$ratio_mean \ge ratio_min := \min_{m \in A} ratio(m) + o(1), \tag{71}$$

where

$$\operatorname{ratio}(m) := \frac{\Pr[\mathbf{X}^{(e)}(1,j) = 0 || \mathbf{Y}^{(e)}(:,j)|_1 = l_1 m]}{\Pr[\mathbf{X}^{(e)}(1,j) = 1 || \mathbf{Y}^{(e)}(:,j)|_1 = l_1 m]}$$
$$\stackrel{(c)}{=} \frac{\Pr[|\mathbf{Y}^{(e)}(:,j)|_1 = l_1 m | \mathbf{X}^{(e)}(1,j) = 0]}{\Pr[|\mathbf{Y}^{(e)}(:,j)|_1 = l_1 m | \mathbf{X}^{(e)}(1,j) = 1]},$$
(72)

where (c) follows due to the Bayes' expansion. We observe that conditioned on $\mathbf{X}^{(e)}(1,j) = 0$, $|\mathbf{Y}^{(e)}(:,j)|_1 \sim l_1\psi_j$, where $\psi_j \sim B(r-1,1/2)$; and we have already seen that conditioned on $\mathbf{X}^{(e)}(1,j) = 1$, $|\mathbf{Y}^{(e)}(:,j)|_1 = l_1(d+\psi_j)$. Thus, for $m \in A$,

$$ratio(m) = \frac{\binom{r-1}{m}}{\binom{r-1}{m-d}} = \frac{(m-d)!(r-1-m+d)!}{m!(r-1-m)!} \\ \stackrel{(d)}{=} \sqrt{\frac{(m-d)(r-1-m+d)}{m(r-1-m)}} \frac{(m-d)^{m-d}(r-1-m+d)^{r-1-m+d}}{m^m(r-1-m)^{r-1-m}} \\ \stackrel{(e)}{=} \frac{(m-d)^{m-d}(r-1-m+d)^{r-1-m+d}}{m^m(r-1-m)^{r-1-m}} \\ = \left(\frac{m-d}{m}\right)^m \left(\frac{r-1-m+d}{r-1-m}\right)^{r-1-m} \left(\frac{r-1-m+d}{m-d}\right)^d$$
(73)
$$\stackrel{(f)}{=} 1,$$
(74)

where (d) is due to the Stirling's approximation $n! = \sqrt{2\pi n} (n/e)^n (1 + \frac{1}{12n} + O(\frac{1}{n^2}))$ (see [25, p.434]), (e) is true since for $m \in A$, $\frac{(m-d)(r-1-m+d)}{m(r-1-m)} \to 1$, and (f) follows since for $m \in A$ each of the terms in (73) approaches 1,

since d is a constant. Thus combining (70), (71), (72) and (74) implies that

$$\frac{P_e^{maj}(\mathbf{Y}^{(e)})}{1 - P_e^{maj}(\mathbf{Y}^{(e)})} \ge 1 - o(1)$$

implying

$$P_e^{maj}(\mathbf{Y}^{(e)}) \ge 1/2 - o(1).$$

But we have already observed at the beginning of this proof that $p_0 \leq 1/2$. Thus

$$P_e^{maj}(\mathbf{Y}^{(e)}) = 1/2 - o(1).$$

Conditioned on (C_2) : A very similar set of steps prove the lemma when the event (C_2) occurs. The main difference is that in this case $d = O(\log n)$, unlike being a constant for $\mathbf{Y}^{(e)}$. But (74) is still valid and hence we have $P_e^{maj}(\mathbf{Y}^{(e)}) = 1/2 - o(1)$.

M. Moderate deviation for binomial distribution

To prove Lemma 12 and Lemma 3, we need the following theorem. Suppose Q(t) denotes the upper tail of a standard normal distribution, i.e., $Q(t) := \frac{1}{\sqrt{2\pi}} \int_t^\infty e^{-t^2/2} dt$.

Theorem 5 (Moderate deviations for binomial): Suppose $X_n \sim B(n, p_n)$. If $t_n \to \infty$ in such a way that $t_n^6 = o(Var(X_n)) = o(np_n(1-p_n))$, then

$$Pr[X_n > np_n + t_n \sqrt{np_n(1-p_n)}] \doteq Q(t_n).$$

The above theorem is an adaptation of a theorem about moderate deviations of binomials when p_n is a constant [26, p. 193]. The proof is very similar to the one presented in [26] for the constant probability case, and is omitted here.

N. Hyper-geometric tails

Definition 2 (Hyper-geometric distribution): A random variable X has hyper-geometric distribution with parameters (N, m, n) if

$$h(N,m,n,t) := \Pr[X=t] = \frac{\binom{m}{t}\binom{N-m}{n-t}}{\binom{N}{n}}, \text{ for } k = 0, 1, 2, ..., n$$

It describe the number of success in a sequence of n draws from a finite population, without replacement.

We have the following bound for the tail of a hyper-geometric distribution, due to Chvatal [27].

Lemma 16 (Hyper-geometric tail, Chvatal[27]): Suppose a random variable X has hyper-geometric distribution with parameters (N, m, n). Define p := m/N. Then for $t \ge 0$ we have the following bound on the upper tail of X.

$$Pr[X \ge (p+t)n] \le \left(\left(\frac{p}{p+t}\right)\left(\frac{1-p}{1-p-t}\right)\right)^n.$$

For a hyper-geometric random variable X, we have $\mathbb{E}[X] = \frac{nm}{N}$. By observing the symmetry h(N, m, n, t) = h(N - m, m, n, n - t), we obtain the following symmetric bound for the lower tail of X.

Corollary 2 (The lower tail): Suppose a random variable X has hyper-geometric distribution with parameters (N, m, n). Define p := m/N. Then for $t \ge 0$,

$$Pr[X \le (p-t)n] \le \left(\left(\frac{p}{p-t}\right)\left(\frac{1-p}{1-p+t}\right)\right)^n.$$

The following is a consequence of Lemma 16 and Corollary 2.

Corollary 3 (Simple tail bound): Suppose a random variable X has hyper-geometric distribution with parameters (N, m, n). Define p := m/N. Then

$$Pr\left[\mathbb{E}[X](1+\delta) \le X \le \mathbb{E}[X](1-\delta)\right] \ge 1 - 2e^{-\mathbb{E}[X]\delta^2/3}$$

We also need the following version of Lemma 14 for hyper-geometric random variables. The proof is exactly same as of Lemma 14, and we refer to [23, p.23] for the same.

Corollary 4 (Tail of a hyper-geometric r.v.): Suppose X is a hyper-geometric random variable with parameters (N, m, n), so that $\mathbb{E}[X] = nm/N$. For $t > 2e\mathbb{E}[X]$, we have

$$Pr[X > t] \le 2^{-t}$$

REFERENCES

- S. T. Aditya, O. Dabeer, and B. K. Dey, "A channel coding perspective of recommendation systems," in *IEEE International Symposium* on Information Theory, 2009, pp. 319–323.
- [2] S. Aditya, O. Dabeer, and B. Dey, "A channel coding perspective of collaborative filtering," *Information Theory, IEEE Transactions on*, vol. 57, no. 4, pp. 2327 –2341, April 2011.
- [3] R. H. Keshavan, S. Oh, and A. Montanari, "Matrix completion from a few entries," CoRR, vol. abs/0901.3150, 2009.
- [4] Netflix prize, http://www.netflixprize.com/.
- [5] X. Su and T. M. Khoshgoftaar, "A survey of collaborative filtering techniques," Advances in Artificial Intelligence, vol. 2009, 2009.
- [6] R. Bell and Y. Koren, "Improved neighborhood-based collaborative filtering," in KDDCup, 2007.
- [7] A. Töscher, M. Jahrer, and R. Legenstein, "Improved neighborhood-based algorithms for large-scale recommender systems," in NETFLIX '08: Proceedings of the 2nd KDD Workshop on Large-Scale Recommender Systems and the Netflix Prize Competition. New York, NY, USA: ACM, 2008, pp. 1–6.
- [8] J. L. Herlocker, J. A. Konstan, A. Borchers, and J. Riedl, "An algorithmic framework for performing collaborative filtering," in SIGIR '99: Proceedings of the 22nd annual international ACM SIGIR conference on Research and development in information retrieval. ACM, 1999, pp. 230–237.
- [9] B. Sarwar, G. Karypis, J. Konstan, and J. Riedl, "Recommender systems for large-scale e-commerce: Scalable neighborhood formation using clustering," in *The Fifth International Conference on Computer and Information Technology (ICCIT 2002)*, 2002. [Online]. Available: http://www.grouplens.org/papers/pdf/sarwar_cluster.pdf
- [10] Y. Koren, R. M. Bell, and C. Volinsky, "Matrix factorization techniques for recommender systems," *IEEE Computer*, vol. 42, no. 8, pp. 30–37, 2009.
- [11] E. Candes and T. Tao, "The power of convex relaxation: Near-optimal matrix completion," *Information Theory, IEEE Transactions on*, vol. 56, no. 5, pp. 2053 –2080, May 2010.
- [12] E. J. Candès and B. Recht, "Exact matrix completion via convex optimization," CoRR, vol. abs/0805.4471, 2008.
- [13] K. Lee and Y. Bresler, "Efficient and guaranteed rank minimization by atomic decomposition," CoRR, vol. abs/0901.1898, 2009.
- [14] D. L. Donoho, "Compressed sensing," IEEE Transactions on Information Theory, vol. 52, no. 4, pp. 1289–1306, 2006.
- [15] E. J. Candès, J. K. Romberg, and T. Tao, "Robust uncertainty principles: exact signal reconstruction from highly incomplete frequency information," *IEEE Trans. Inf. Theory*, vol. 52, no. 2, pp. 489–509, 2006.
- [16] Netflix prize leaderboard, http://www.netflixprize.com//leaderboard.

- [17] R. meka, P. Jain, and I. Dhillon, "Matrix completion from power-law distributed samples," in NIPS, 2009.
- [18] C. M. Bishop, Pattern Recognition and Machine Learning. Springer, 2006.
- [19] MovieLens data, http://www.grouplens.org/node/73.
- [20] T. Cover and J. Thomas, *Elements of Information Theory*. John Wiley and Sons (ASIA) Pte Ltd, 1999.
- [21] Youtube blog, http://youtube-global.blogspot.com/2009/09/five-stars-dominate-ratings.html.
- [22] _____, http://youtube-global.blogspot.com/2010/01/video-page-gets-makeover.html.
- [23] D. Dubhashi and A. Panconesi, *Concentration of Measure for the Analysis of Randomised Algorithms*, 1st ed. Cambridge University Press, 2009.
- [24] V. Poor, An Introduction to Signal Detection and Estimation. Springer, 1994.
- [25] R. Motwani and P. Raghavan, Randomized Algorithms. Cambridge University Press, 1995.
- [26] W. Feller, An Introduction to Probability, theory and its applications [Volume 1], 3rd ed. Willey India, 2008.
- [27] V. Chvatal, "The tail of the hypergeometric distribution," Discrete mathematics, vol. 25, pp. 285–287, 1979.