

Sequestration of noble gases in giant planet interiors

Hugh F. Wilson¹ and Burkhard Militzer^{1,2}

Departments of Earth and Planetary Science¹ and Astronomy², University of California Berkeley

The Galileo probe showed that Jupiter's atmosphere is severely depleted in neon compared to protosolar values. We show, via *ab initio* simulations of the partitioning of neon between hydrogen and helium phases, that the observed depletion can be explained by the sequestration of neon into helium-rich droplets within the postulated hydrogen-helium immiscibility layer of the planets interior. We also demonstrate that this mechanism will not affect argon, explaining the observed lack of depletion of this gas. This provides strong indirect evidence for hydrogen-helium immiscibility in Jupiter.

Jupiter is the most extensively probed and best understood of the giant planets, but many questions regarding its detailed composition, formation, and interior structure remain unanswered. One issue of major importance to structural models is the question of whether hydrogen and helium mix homogeneously throughout the planet or whether a layer of hydrogen-helium immiscibility exists deep within the interior [1–3]. In the immiscibility layer, helium would form dense droplets which would rain down into the deeper interior and redissolve, resulting in a gradual and ongoing transfer of helium from regions above the immiscibility layer to regions below. Such a layer almost certainly exists in Saturn, as evident from the observed depletion of helium from its upper atmosphere (compared to protosolar values) and the apparent excess luminosity of the planet [4]. For the hotter interior of Jupiter the case is less clear since there is no measurable excess luminosity and the observed helium depletion from the upper atmosphere is quite small (0.234 by mass compared to 0.274 in the protosolar nebula [5–7]). Theoretical attempts to determine the pressure/temperature range in which H and He are immiscible using successively more sophisticated levels of theory [3, 8–14] have produced quite different results, however recent work [13, 14] provides a hydrogen-helium immiscibility line which is very close to the Jupiter isentrope in the 100–300 GPa region.

The strongest evidence for H-He immiscibility may in fact come from the depletion of neon. Jupiter's upper atmosphere was found by the Galileo entry probe to be extremely deficient in neon: although neon makes up 1/600 by mass in the solar system it comprises only 1/6000 by mass in Jupiter's upper atmosphere [5]. Prior to these measurements, Roulston and Stevenson [15] proposed that hydrogen-helium immiscibility could lead to neon depletion on the assumption that neon would preferentially dissolve in the helium-rich phase in the immiscibility layer. This would lead to Jupiter's neon content being gradually carried down within the helium droplets and concentrating in the deep interior. When hot fluids enriched in He and Ne are convected upwards they are subjected to differentiation again. There is, however, a

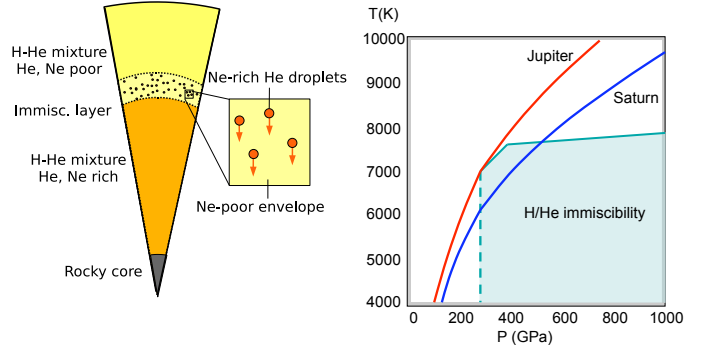


FIG. 1: (left) Schematic depiction of the interior of a gas giant (e.g. Jupiter or Saturn) with a layer of H-He immiscibility. Helium-rich droplets form within the immiscibility layer and rain downwards, leading to a slow increase in the helium concentration in the deep interior. Neon is absorbed within the droplets and carried out of the upper atmosphere. (right) P/T curves for Jupiter and Saturn combined with the location of the H-He immiscibility region determined in the work of Morales *et al* [14] assuming an overall He atomic molar concentration of 0.0847.

lack of direct experimental evidence for whether Ne will indeed preferentially dissolve in the helium phase as proposed. The pressure-temperature conditions corresponding to phase separation can currently only be attained in shock-wave experiments lasting only tens of nanoseconds [16] and which are hence ill-suited to study questions of phase separation and partitioning. Is it also not known why the chemically similar noble gas argon is not seen to be depleted but instead is present at slightly above-solar concentrations (≈ 1.6 times solar [5]) comparable to most other detectable trace heavy elements in Jupiter, and whether this indicates that the depletion mechanism acting upon neon does not act upon argon or whether it indicates a very high initial argon concentration. In order to resolve these issues, here we present *ab initio* free energy calculations with a view to determining the solubility behaviour of neon and argon in H and He phases at pressures corresponding to the postulated immiscibility region.

The distribution of a trace species such as Ne or Ar

between coexisting phases is dependent upon the Gibbs free energy of transfer, ΔG_{Tr} , being the change in G when an atom of the trace species is moved from one phase to the other at constant P and T , in this case

$$\Delta G_{\text{Tr}} = G(\text{He} + \text{Ne}) + G(\text{H}) - G(\text{H} + \text{Ne}) - G(\text{He}). \quad (1)$$

Here we compute ΔG_{Tr} for neon and argon in pure H and He within the density functional theory molecular dynamics (DFT-MD) framework, within a temperature and pressure range of 100–300 GPa and 3000 to 7000 K. Determination of free energies from MD is a nontrivial problem for which a number of methods have been developed. We use a two-step coupling constant integration (CCI) approach [17] similar to that recently applied by Morales *et al.* [14], in which the Gibbs free energy of the DFT system is determined by adiabatically transforming the system in two steps: (a) from the DFT system to a system of atoms governed by a classical potential and (b) from the classical system to a noninteracting gas.

The CCI method provides a general scheme for computing the Helmholtz free energy difference between two systems governed by potential energy functions U_1 and U_2 . Constructing artificial system with potential $U_\lambda = (1 - \lambda)U_1 + \lambda U_2$, the free energy of system 2 may be expressed as:

$$F_2 = F_1 + \int_0^1 d\lambda \langle U_2 - U_1 \rangle_\lambda, \quad (2)$$

where at each integration point, the average is taken over a sample of configurations obtained in the U_λ system. Since the difference in Gibbs free energy between a system at two different pressures can be found by the thermodynamic integration $G(P_2) - G(P_1) = \int_{P_1}^{P_2} V dP$, we performed all CCI calculations at pressures close to 200 GPa and then integrated the equation of state for each system outwards to obtain G values at pressures from 100 to 300 GPa.

The first part of the CCI was the integration from the noninteracting system to the classical system. The classical potential used was a pair potential of a modified Yukawa form [14]:

$$U(r) = a \left(\frac{e^{-br}}{r} + \frac{e^{-b(L-r)}}{(L-r)} - 4 \frac{e^{bL/2}}{L} \right), \quad (3)$$

for $r < L/2$ and zero otherwise. We set $L = 9.749$ a.u., then fitted a and b to the $g(r)$ functions of the DFT systems at high pressure [24]. The integration from the noninteracting to classical system used sixteen λ values, spaced more closely in the small- λ region where the computed classical energy varies rapidly. We checked potentials obtained by a force-matching method and found

that the numerical results achieved for the free energy of the final system were not altered by the different potential.

The second part was the integration from the classical forces to the DFT forces. This was the most time-consuming step and required a series of DFT-MD runs. We found that the variation in $\langle U_{\text{DFT}} - U_{\text{classical}} \rangle$ was sufficiently close to linear in λ to allow a fit with only three λ points to be used – checks against calculations with five λ points resulted in discrepancies smaller than 0.1 eV. All DFT simulations were performed using the VASP code [18]. We used 128 H atoms or 64 He atoms with or without a single Ne or Ar atom inserted per cell. We used pseudopotentials of the projector-augmented wave-function type [19], the exchange-correlation functional of Perdew, Burke and Ernzerhof [20], a cutoff of 1000 eV and eight k -points in the Monkhorst-Pack grid. All MD simulations used a timestep of 0.4 fs and were run for 5000 timesteps with the first 1000 steps discarded for equilibration.

The total Gibbs free energy computed for each system (H, H+Ne, H+Ar, He, He+Ne, He+Ar) is a sum of five terms:

$$G(P_1) = F_{\text{ideal}}(V_0) + \Delta F_{\text{ideal} \rightarrow \text{classical}}(V_0) + \Delta F_{\text{classical} \rightarrow \text{DFT}}(V_0) + P_0 V_0 + \int_{P_0}^{P_1} V dP, \quad (4)$$

where P_0, V_0 are the pressure and volume at which the F values were computed, and P_1 is the pressure of interest. The CCI procedure was undertaken at pressures within 1% of 200 GPa and $V dP$ integration was used to correct the values back to 200 GPa exactly. Pressure-volume curves were obtained from a series of five MD simulations on each system at pressures spaced from 100 to 300 GPa, and by fitting the resulting data points with a piecewise power law fit.

In order to validate this method, we also performed simulations via an alternative free energy calculation method based on the particle insertion formalism of Widom [21]. Using only the Γ point for Brillouin Zone sampling, we computed the free energies associated with the insertion of Ne and Ar into He and H cells at volumes corresponding to a Wigner-Seitz radius for the electrons of 2.4 bohr radii, then integrated along isotherms to obtain values of ΔG_{tr} which were then compared with CCI-computed values. The results were found to agree within the relevant error bars. Since the CCI method is more computationally efficient we applied it for the computation of the final, eight k -point results. We also estimated the quantum correction to the classical free energy resulting from the fluctuations around the classical trajectories of the nuclei. Using the first term of a Wigner-Kirkwood expansion in \hbar [25], we estimate the free energy correction at 5000 K and 200 GPa to be of the order of 0.01 eV per

| T (K) | P (GPa) | ΔG_{Tr} (eV), CCI | | ΔG_{Tr} (eV), IM | |
|----------|------------|----------------------------------|----------|---------------------------------|-----------|
| | | Ne | Ar | Ne | Ar |
| 200 | 3000 | -2.45(33) | 4.88(33) | -2.01(37) | -0.10(31) |
| 200 | 5000 | -2.36(46) | 5.08(45) | -1.17(41) | 0.41(36) |
| 200 | 7000 | -2.42(63) | 5.59(66) | -1.14(48) | -0.38(43) |
| 100 | 5000 | -1.61(47) | 4.73(47) | -- | -- |
| 300 | 5000 | -2.78(46) | 5.65(46) | -- | -- |

TABLE I: Computed CCI ΔG_{Tr} values for neon and argon in pure hydrogen vs pure helium phases as a function of temperature and pressure. A negative sign indicates preference for solubility in the helium phase. Also shown are the ΔG_{Tr} values computed using the ideal mixing (IM) approximation, that is, with $G = U + PV - TS_{\text{ideal}}$ where S_{ideal} is the entropy of the ideal gas. The resulting G_{Tr} values are significantly smaller than those computed with the CCI method.

atom or less, and can consequently be neglected.

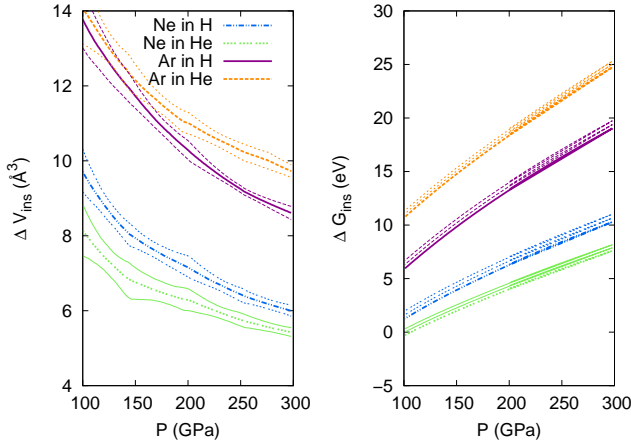


FIG. 2: At left, the difference in volume ΔV_{ins} between the pure hydrogen/helium cells and the cells with a single Ne/Ar atom added isobarically at 5000 K. At right, the computed difference in free energy ΔG_{ins} between the pure H/He cells and the cells with a single Ne/Ar atom added for pressures between 100 and 300 GPa at 5000 K.

The computed values of ΔG_{Tr} for neon and argon are given in Table I. For neon at 200 GPa we find ΔG_{Tr} values of approximately -2.4 eV with temperature variation from 3000 K to 7000 K producing only a small variation in ΔG_{Tr} . The negative sign here indicates a preference for solubility in helium. Thermodynamic integration of the pressure-volume curves as shown in Figure 2(a) from 200 GPa shows that the helium preference becomes more pronounced with increasing pressure. For argon, we see contrasting behaviour: at 200 GPa and 5000K we have a ΔG_{Tr} of $+5.1 \pm 0.45$ eV with the positive sign now indicating a preference for the hydrogen phase. The magnitude of the preference for hydrogen solubility increases somewhat with both temperature and pressure.

Following the work of Roulston and Stevenson [15], we

expect the rate at which neon is removed from the upper envelope to be related to the loss rate of helium by

$$\frac{dX_{\text{Ne}}}{dt} = X_{\text{Ne}} \exp\left(\frac{\Delta G_{\text{Tr}}}{k_B T}\right) \frac{dX_{\text{He}}}{dt}. \quad (5)$$

This implies that the observed depletion of neon will be approximately given by

$$\log\left(\frac{X_{\text{Ne}}^1}{X_{\text{Ne}}^0}\right) = (X_{\text{He}}^0 - X_{\text{He}}^1) \exp\left(\frac{\Delta G_{\text{Tr}}}{k_B T}\right), \quad (6)$$

where $X_{Q,0}$ and $X_{Q,1}$ refer to the original (protosolar) and present-day molar atomic concentrations of species Q in the upper Jovian atmosphere, respectively. Based on the measurements of Von Zahn *et al.* [6] for the current helium concentration and the estimate of Lodders [7] for the protosolar concentration, we find a helium depletion $X_{\text{He}}^0 - X_{\text{He}}^1$ value of approximately 1.2%. Combining this with values of ΔG_{Tr} of -2.35 ± 0.45 eV for neon partitioning, we obtain the relationship between T and neon depletion shown in Fig. 3. The observed value of approximately 0.1 for the neon depletion ratio corresponds to T values of between approximately 4000 K and 6000 K. This is consistent with the expected temperature of the immiscibility region. The computed value of ΔG_{Tr} is thus consistent with the assumption that the observed depletions of both helium and neon are due entirely to helium rain within the hydrogen-helium immiscibility layer.

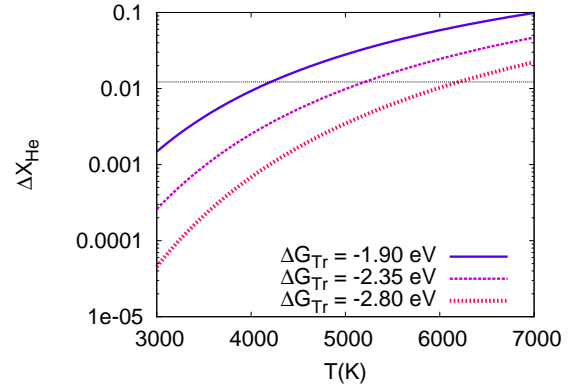


FIG. 3: Relationship between the temperature of the immiscibility region and the change in helium concentration which would be required to produce the observed 90% depletion of neon, for ΔG_{Tr} values of -2.35 ± 0.45 eV. The observed value of 1.2% for ΔX_{He} is marked with a line.

For argon, the positive value of ΔG_{Tr} implies that Ar will be almost entirely excluded from the He phase. Since the helium phase remains only a very small portion of the planet this will lead only to a miniscule enhancement in the argon content of the upper atmosphere. This implies that the measured concentration, approximately 1.6

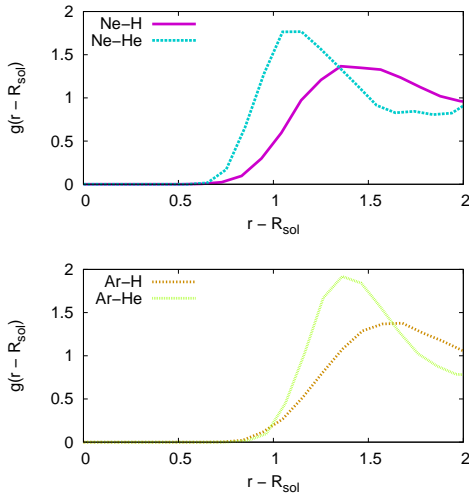


FIG. 4: Pair correlation functions $g(r - R_{\text{sol}})$ for distances between solvent (H,He) and solute (Ne,Ar) atoms at 200 GPa and 5000 K. The curves are shifted by the effective radius R_{sol} of the solvent atom in each case, determined from the point where the solvent-solvent $g(r)$ crosses 0.5. R_{sol} is 0.37 Å for hydrogen and 0.58 Å for helium.

times the solar value [5], should be close to the true argon concentration of the planet as a whole.

The difference in solubility behaviour between neon and argon invites further examination. The difference in the free energies of insertion is governed primarily by the volume change ΔV_{ins} associated with the insertion at constant pressure of the noble gas atom into the pure-solvent cell. As shown in Fig. 2(a) the effective volume of neon is larger by 0.86 Å^3 at 200 GPa and 5000 K in hydrogen than in helium, while argon shows the opposite trend, being larger by 0.73 Å^3 in helium than hydrogen. In Fig. 4 we plot the pair correlation function $g(r)$ for the solvent atoms surrounding each species of noble gas atom. The $g(r)$ curves have been shifted by R_{sol} , the effective radius of the solute atom derived from the point at which the $g(r)$ for H-H or He-He crosses 0.5. There is a clear difference in the exclusion behaviour of neon and argon, with the small-distance tail of the H-Ar curve allowing a closer effective approach than in helium, in contrast to of the H-Ne and He-Ne curves where helium approaches more closely.

As a possible interpretation, we note that in the P,T range of interest the H atom is essentially ionized [22, 23] while the He atom retains its electrons. A helium atom thus is repelled from the Ne/Ar atom by the electron-electron interactions dominated by Pauli exclusion, whereas hydrogen atoms may more easily penetrate the outer shells and are repelled primarily by core-core repulsion. The Ar atom's additional electron shell thus gives it a larger effective volume to exclude the helium atom, but much less so for the hydrogen. If this model

is correct then we would expect the noble gases krypton and xenon to likewise exhibit a preference for hydrogen solubility, a behaviour consistent with their apparent observed lack of depletion in the upper atmosphere [5].

In this work we have considered only pure helium and pure hydrogen phases. In practice the helium phase will have very little hydrogen, but the hydrogen-dominant phase still contains some helium [14], however we do not expect this to qualitatively change the results. Another limitation not considered in this study is whether the partitioning coefficient changes as the neon concentration in helium increases; it should be noted that the required molar concentration of neon in the pure-helium phase will be quite large. We also cannot exclude, based on this study, the possibility that neon forms its own phase, however we consider this unlikely due to the small initial Ne concentration.

These results strongly support the existence of hydrogen-helium phase separation in Jupiter as an explanation for the observed Ne depletion. We have also shown that argon will be preferentially excluded from a helium droplets explaining the observed lack of depletion of this element. Further work to more accurately determine the location of the hydrogen-helium immiscibility line at low pressure and low temperature would allow us to make a quantitative estimate of the neon concentration in Saturn to be tested by future missions. Furthermore, neon may be added as a tracer in laboratory experiments to detect the phase separation of H-He mixtures because neon scatters X-rays more strongly.

Acknowledgements: This work was supported by NASA and NSF. Computational resources were provided in part by NERSC and NCCS. We thank D. Stevenson for discussions and M. Morales for providing source code.

-
- [1] E. E. Salpeter, *Astrophys J* **181** (1973).
 - [2] D. J. Stevenson, *Phys Rev B* **12**, 3999 (1975).
 - [3] D. J. Stevenson and E. E. Salpeter, *Astrophys J Suppl.* **35**, 221 (1977).
 - [4] D. J. Stevenson, *Science* **208**, 746 (1980).
 - [5] H. B. Niemann *et al.*, *Science* **272**, 846 (1996).
 - [6] U. von Zahn, D. M. Hunten, and G. Lehmacher, *J. Geophys. Res.* **103**, 22815 (1998).
 - [7] K. Lodders, *Astrop. J.* **591**, 1220 (2003).
 - [8] D. J. Stevenson and E. E. Salpeter, *Astrophys J Suppl.* **35**, 239 (1977).
 - [9] D. M. Straus, N. W. Ashcroft, and H. Beck, *Phys. Rev. B* **15**, 1914 (1977).
 - [10] W. B. Hubbard and H. E. DeWitt, *Astrophys J* **290**, 388 (1985).
 - [11] J. E. Klepeis, K. J. Schafer, T. W. Barbee, and M. Ross, *Science* **254**, 986 (1991).
 - [12] O. Pfaffenzeller, D. Hohl, and P. Ballone, *Phys. Rev. Lett.* **74**, 2599 (1995).
 - [13] W. Lorenzen, B. Holst, and R. Redmer, *Phys. Rev. Lett.* **102**, 115701 (2009).

- [14] M. A. Morales *et al.*, PNAS **106**, 1324 (2009).
- [15] M. S. Roulston and D. J. Stevenson, EOS (Abstr. Fall Meeting) (1995).
- [16] M. D. Knudson, D. L. Hanson, J. E. Bailey, C. A. Hall and J. R. Asay, Phys. Rev. Lett. **90**, 035505 (2003).
- [17] D. Alfé, M. J. Gilland, and G. D. Price, Nature **405**, 172 (2000).
- [18] G. Kresse and J. Furthmüller, Phys. Rev. B **54**, 11169 (1996).
- [19] P. E. Blochl, Phys. Rev. B **50**, 17953 (1994).
- [20] J. P. Perdew, K. Burke, and M. Ernzerhof, Phys. Rev. Lett., **77**, 3865, (1996).
- [21] B. Widom, J. Chem. Phys. **39**, 2808 (1963).
- [22] B. Militzer, M. Magro and D. Ceperley, Contr. Plasma Physics **1999**, 151 (39).
- [23] S. T. Weir, A. C. Mitchell, and W. J. Nellis, Phys. Rev. Lett. **76**, 1860 (1996).
- [24] The parameters (a,b) obtained for the pair potential between each pair of species were as follows, using atomic units: H-H:(1.0,2.5), He-He:(5.5,1.6), H-Ne:(8.0,1.86), He-Ne:(8.76,1.34904), H-Ar:(13.0,2.119), He-Ar:(16.5,1.36125)
- [25] E. L. Pollock, personal communication