Probing EWSB through vector boson scattering at the LHC (*)

D.B. Franzosi(1)

(1) INFN and Dipartimento di Fisica Teorica, Università di Torino

Summary. — We estimate the power of the LHC in probing effects of strongly-interacting symmetry breaking sector through vector boson scattering in a complete partonic analysis.

PACS 24.10.Lx – Monte Carlo simulations.

PACS 11.15.Ex - Spontaneous breaking of gauge symmetries.

PACS 12.60.-i - Models beyond the standard model.

1. - Introduction

The high energy behaviour of Longitudinal Vector Boson Scattering (LVBS), $V_L V_L \rightarrow V_L V_L$, reflects the strength of the interactions in the symmetry breaking (SB) sector. The SM with a light Higgs predicts a big suppression of longitudinal boson scattering and a weakly coupled symmetry breaking sector, while without the Higgs LVBS grows with the scattering energy s and must be cut off by new strong dynamics at higher scales [1].

Heavy resonances from the SB sector are possible at LHC energy scale, however an equally likely signature is simply an excess of events at high energy in comparison with the SM predictions. This excess of events can be mimicked by the SM without the Higgs, whose predictions can be compared with more specific models. For instance, a promising alternative to the complete replacement of the Higgs mechanism is to interpret the Higgs as a pseudo-Goldstone boson of a new strongly-interacting sector [2]. This class of models predict in general a smaller excess than the *No Higgs* (NOH) case. On the other hand, models with lighter resonances normally predict a larger excess of events. Residing on this frontier, the NOH model represents a benchmark scenario for the study of strong SB dynamics.

A recent study [3] has estimated the power of the LHC to distinguish the No Higgs scenario from the SM through VBS in a complete partonic analysis of the $\mu\nu+4$ jets channel. This result, complemented with the others important still unpublished channels, are presented in the following.

The only way to observe VBS at LHC is by looking at the vector bosons through their decays into fermions. Therefore, $V_LV_L \rightarrow V_LV_L$ is necessarily embedded in a more general gauge invariant set comprehending all processes with six-parton final states. In order to have a good description of the high energy behaviour of such processes it

^(*) The original publication is available at Nuovo Cimento Vol.32 C, N. 3-4.

D.B. FRANZOSI

is necessary to compute the complete set of Feynman diagrams taking in account all irreducible backgrounds and their interferences with signal topologies, because of large gauge cancellations [4]. We have analyzes, from this six-parton perspective, the following channels: $pp \to 4j\ell\nu$, $pp \to 4j\ell^+\ell^-$ and $pp \to 2j\ell^+\ell^-\ell'\nu$, where j stands for any quark or gluon and ℓ,ℓ' for muons or electrons. Using the PHANTOM [5] event generator, a MC dedicated to processes with six partons in the final state, we have generated the electroweak part, $\mathcal{O}(\alpha_{EM}^6)$, for the light Higgs and the No Higgs scenarios, and the $\mathcal{O}(\alpha_{EM}^4\alpha_S^2)$ QCD background. For the $\mathcal{O}(\alpha_{EM}^2\alpha_S^4)$ V+4jets QCD background of the semi-leptonic channels, we have used MADEVENT [6].

2. - Complete Partonic Analysis

The VBS experimental signature can be basically described by the presence of tag jets, two very energetic jets in the forward-backward direction, and two pairs of fermions associated with VB decays in the central region, with high transverse momenta. We have performed a cut-based selection in order to simultaneously characterize the signal and suppress the background for each channel, with the aim to optimize the probability to obtain experimental results outside the 95% confidence region (PBSM@95% CL) for the SM, assuming the No~Higgs scenario.

For tagging jets we required $\Delta \eta(j_f j_b) > 4.8$ and $M(j_f j_b) > 1000$ GeV. For the characterization of leptonic vector bosons we used $|\eta(\ell^{\pm})| < 2$ and $p_T(V_{rec}) > 200$ GeV. In the semi-leptonic channels, the dominant background is V+4 jets, pushing us to a very tight characterization of the hadronic vector boson: we required $p_T(j_c) > 60$ GeV and 70 GeV $< M(j_c j_c) < 100$ GeV. For the isolation of both reconstructed bosons we imposed $\Delta \eta(Vj) > 0.6$. In addition, a further specialized set of cuts was applied to each channel to help in distinguishing the scenarios. For instance, in the $4j\ell\nu$ channel, top rejection is quite important. The expected number of events for L=200 fb⁻¹ for each channel after all cuts are reported in table I.

Channel	$\mathcal{O}(\alpha_{\scriptscriptstyle EM}^6)({ m SM})$	$\mathcal{O}(\alpha_{\scriptscriptstyle EM}^6)({ m NOH})$	$\mathcal{O}(lpha_{\scriptscriptstyle EM}^4lpha_{\scriptscriptstyle S}^2)$	$\mathcal{O}(lpha_{\scriptscriptstyle EM}^2lpha_{\scriptscriptstyle S}^4)$
$4j\ell\nu$	128.4	381.6	92	1956
$4j\ell^+\ell^-$	10.6	52.8	8.8	220
$2j\ell^+\ell^-\ell'\nu$	2.8	9.9	0.8	0

Table I. – Expected number of events for $L=200~{\rm fb^{-1}}$ after all cuts, for each perturbative order. The contribution from the QCD background is essentially the same for the No Higgs and the SM case.

The probability distribution for each scenario was computed by taking the MC prediction (table I) as the mean value and then estimating the associated uncertainties. We have assumed a Poissonian statistical distribution and modeled the theoretical uncertainty due to parton distributions, scale dependence and higher order corrections with a 30% flat smearing around the mean value. For the semi-leptonic channels, the theoretical error for V+4 jets totally overwhelms the possibility of appreciating differences between the scenarios. Fortunately, at LHC, it will be possible to get rid of this uncertainty using side-band techniques. The mass distribution of the central jets, $M(j_cj_c)$, is characterized by a peak in the range 70–100 GeV, due to vector boson decays. The peak is surrounded

by a slowly varying region populated by jet pairs from the V+4 jets background. This almost flat distribution can be measured and interpolated to the peak region, providing an estimate of the V+4 jets background which is free of theoretical errors.

Finally, we defined a discriminator D, which estimates the excess of events above the measured side-bands taking in account the theoretical and statistical errors of $\mathcal{O}(\alpha_{EM}^6) + \mathcal{O}(\alpha_{EM}^4 \alpha_s^2)$ and the statistical errors of V+4 jets background. For the leptonic channel we directly used the number of events subject to all sources of errors. Fig. 1 shows the probability distributions for $L=200~{\rm fb^{-1}}$ of the No Higgs and SM scenarios. The vertical line represents the 95% exclusion limit for the SM, which defines the PBSM@95% CL for the No Higgs scenario. The PBSM@95% CL is reported in the caption of Fig. 1.

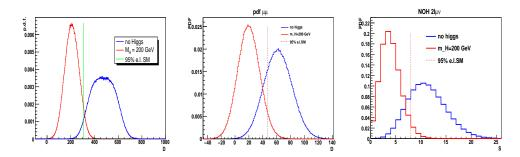


Fig. 1. – Probability distribution of the SM (red) and No Higgs (blue) scenarios. The vertical line is the 95% exclusion limit of the SM. The PBSM@95% CL is reported in parenthesis. The channels, from left to right, are: $4j\ell\nu$ (96.8%), $4j\ell^+\ell^-$ (77.1%) and $2j\ell^+\ell^-\ell'\nu$ (80.0%).

2.1. Hadronic Decays of Vector Bosons and Jet Algorithms. – LVBS in the semi-leptonic channels contains a high- p_T vector boson decaying into two jets. These two jets are very likely to be quite close in η - ϕ space. Consequently, the choice of an appropriate jet algorithm plays an important role for this kind of analysis. We examine this problem in Fig. 2, where the probability distributions are shown for different requirements on the minimum ΔR separation between jets. The large loss in discriminatory power is evident as the distributions merge into each other as the cone is enlarged. This problem must

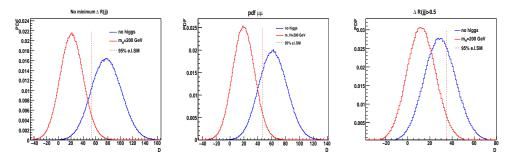


Fig. 2. – Probability distribution of SM (red) and No Higgs (blue) scenarios in the $4j\ell^+\ell^-$ channel, for different requirements on the minimum $\Delta R(jj)$ separation. From left to right: no $\Delta R(jj)$ requirement, $\Delta R(jj) > 0.3$, $\Delta R(jj) > 0.5$.

4 D.B. FRANZOSI

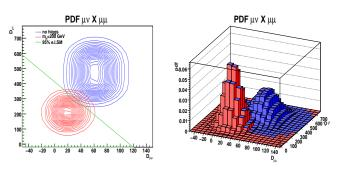


Fig. 3. – Probability distribution of SM (red) and *No Higgs* (blue) scenarios in terms of the discriminant of the semi-leptonic channels combined. The green line refers to the 95% exclusion limit for SM.

be understood and tackled in a hadronic environment, eventually testing alternative jet algorithms other than the cone-based ones.

2.2. Combined Channels. – In order to have a better overall estimate of the discriminatory power of the full analysis, it is useful to combine all channels. In fig. 3, the procedure is illustrated for the combination of semi-leptonic channels. In order to define the surface that represents the 95% exclusion limit of the SM, we have used a criterion based on a likelihood-ratio test, separating the points in which the ratio of the No Higgs to the SM probability is less than a certain value a. The resulting PBSM@95% CL are: 99.2% combining the semi-leptonic channels and 99.9% combining all three channels.

3. - Conclusions

We have estimated the power of the LHC in distinguishing the *No Higgs* scenario from the SM. For this, we have performed a complete partonic analysis generating full six-partons final states. We have developed a strategy to suppress the main backgrounds using strong selection cuts, aiming at optimizing the PBSM@95% CL. With this approach we obtain a precise probabilistic meaning of the discriminatory power, which has been generalized to the combination of many channels. The final results show a very good discriminatory power between the scenarios. The important issue of resolving the hadronic decays of vector bosons must be better understood.

REFERENCES

- [1] CHANOWITZ M.S., [arXiv:hep-ph/9812215v1]
- [2] GIUDICE G. F., GROJEAN C., POMAROL A. AND RATTAZZI R., JHEP **0706** (2007) 045 [arXiv:hep-ph/0703164].
- [3] BALLESTRERO A., BEVILACQUA G., AND MAINA E., [arXiv:hep-ph/08125084v1]
- [4] ACCOMANDO E., BALLESTRERO A., BELHOUARI A. AND MAINA E., Phys. Rev. D 74 (2006) 073010, [hep-ph/0608019].
 KLEISS R. AND STIRLING W. J., Phys. Lett. B 182 (1986) 75.
- [5] BALLESTRERO A., BELHOUARI A., BEVILACQUA G., KASHKAN V. AND MAINA E., arXiv:0801.3359 [hep-ph].
- [6] MALTONI F. AND STELZER T., JHEP **0302** (2003) 027, [hep-ph/0208156].