Dark Matter-Motivated Searches for Exotic 4th Generation Quarks in Tevatron and Early LHC Data

Johan Alwall,¹ Jonathan L. Feng,² Jason Kumar,³ and Shufang Su⁴

¹Department of Physics and National Center for Theoretical Sciences, National Taiwan University, Taipei, 10617, Taiwan

> ²Department of Physics and Astronomy, University of California, Irvine, CA 92697, USA

> ³Department of Physics and Astronomy, University of Hawai'i, Honolulu, HI 96822, USA

⁴Department of Physics, University of Arizona, Tucson, AZ 85721, USA

(Dated: February 2010) Abstract

PACS numbers: 14.65.Jk, 13.85.Rm, 95.35.+d

I. INTRODUCTION

One of the great hopes for current and future particle colliders is that they will be able to produce dark matter. In this study, we determine the prospects for finding dark matter through the production of exotic 4th generation quarks T' that decay through $T' \rightarrow tX$, where X is dark matter. Current direct and indirect bounds on such exotic quarks restrict their mass range to 300 GeV $\leq m_{T'} \leq 600$ GeV. Our analysis is valid for all dark matter masses up to $m_{T'} - m_W - m_b$, although there are special reasons to be interested in very light X particles, with $m_X \sim 1 - 10$ GeV.

There are both general and specific dark matter motivations for this signal. Starting with the general motivation, one of the few things that is absolutely certain about dark matter is that it must be long-lived on cosmological time scales. This is typically achieved by giving dark matter a charge under an unbroken discrete or continuous symmetry, which makes it absolutely stable. None of the unbroken symmetries of the standard model (SM) will do for this purpose, so the dark matter particle must be charged under a new unbroken symmetry.

There are then two options. The dark matter, with its stabilizing "dark charge," may have only gravitational interactions with the SM. In this case, dark matter may have interesting astrophysical signals [1, 2], but it cannot be discovered at colliders.

Alternatively, the dark matter may be coupled to SM particles f through connector particles Y that have both dark and SM charges to make XYf couplings possible. X may or may not have SM weak interactions. However, Y necessarily has SM charge. It can therefore be produced at colliders, and so dark matter can be discovered through Y production followed by $Y \rightarrow fX$. Since the energy frontier is dominated by hadron colliders for the foreseeable future, the most promising case is where Y is strongly interacting. Supersymmetric (universal extra dimension) models provide a concrete example of this, where the dark matter is neutralinos [3, 4] (Kaluza-Klein (KK) gauge bosons [5, 6]), the connector particles are squarks (KK quarks), and the stabilizing symmetry is R-parity (KK-parity). Here we consider the case where the dark matter has no SM gauge interactions, the connector particles are exotic quarks, and the stabilizing symmetry may be either discrete or continuous [7, 8]. Note, however, that with minor modifications, our analysis applies much more generally, both to the supersymmetric and extra dimensional scenarios just mentioned, as well as to many other dark matter scenarios motivated by the general chain of reasoning given above.

These scenarios also have a more speculative, but at the same time more specific and tantalizing, dark matter motivation. The DAMA experiment sees an 8.9 σ signal in the annual modulation of scattering rates that can potentially be explained by dark matter [9, 10]. Uncertainties from both astrophysics [11] and detector response [12] open the possibility that DAMA can be explained without conflicting with other experiments by a light dark matter particle with mass $m_X \sim 1-10$ GeV elastically scattering off nucleons with spin-independent cross section $\sigma_{\rm SI} \sim 10^{-2} - 10^{-5}$ pb [13]. This explanation is supported by unexplained events recently reported by the CoGeNT Collaboration [14], which, if interpreted as a dark matter signal, are best fit by dark matter with $m_X \sim 9$ GeV and $\sigma_{\rm SI} \sim 6.7 \times 10^{-5}$ pb. The low mass and high cross sections preferred by DAMA and CoGeNT are consistent with the recent bounds and results from CDMS [15].

Such large cross sections are several orders of magnitude larger than those of typical weakly-interacting massive particles (WIMPs). As we review below, however, they are easily obtained if the dark matter particle scatters through $Xq \to Q' \to Xq$, where Q' is an exotic 4th generation quark. Furthermore, this scenario naturally emerges in WIMPless

dark matter models, where dark matter not only can have the correct m_X and $\sigma_{\rm SI}$ for DAMA and CoGeNT, but also naturally has the correct thermal relic density [7, 8]. This scenario is a special case of the general framework described above, and, as discussed in Sec. II, particularly motivates the case where dark matter couples to third generation quarks and the X particles are light.

Given all of these motivations, we explore here the detection prospects for exotic 4th generation quarks decaying directly to dark matter. This signal differs from most supersymmetry searches, which typically assume that decays to dark matter are dominated by cascade decays. The 4th generation quarks examined here also differ from the 4th generation quarks that are typically studied, because they are charged under a new symmetry under which SM particles are neutral. This forbids decays to SM quarks, such as $T' \to Wb$ and $B' \to Wt$, which are the basis for most standard 4th generation quark searches. Instead, all Q' decays must necessarily produce hidden sector particles charged under the new symmetry, with the lightest such particle being X, the dark matter. This leads to the signal of $t\bar{t} + E_T$, which has previously not been considered in searches for 4th generation quarks. In addition, as emphasized earlier, this type of signals appear in a general set of dark matter motivated models, as well as other new physics scenarios, such as little Higgs models with T-parity conservation [16] and models in which baryon and lepton number are gauge symmetries [17]. The results of our analyses can be easily applied to these other models. We will find that T' pair production followed by $T' \to tX$ leads to $\not\!\!E_T$ signals that may be discovered at the Tevatron with 10 fb^{-1} of integrated luminosity, or at the LHC with integrated luminosities of as little as $\sim 100 \text{ pb}^{-1}$.

In Sec. II we detail the dark matter motivations and define the model we explore. In Sec. III we summarize the current theoretical and experimental constraints on exotic 4th generation quarks. We then describe the details of our signal and background simulations and cut analysis in Sec. IV. In Sec. V we present the prospects for discovering or excluding these exotic 4th generation quark scenarios with Tevatron and early LHC data. We conclude with a discussion of future prospects in Sec. VI.

II. DARK MATTER MODELS WITH EXOTIC QUARKS

A. WIMPless Dark Matter

As discussed above, in this work we consider the case where dark matter has a charge under some new symmetry, but no SM gauge interactions. This dark matter is therefore not a typical WIMP, but it may nevertheless naturally appear in theories motivated by the gauge hierarchy problem and have the correct thermal relic density. This is the case for WIMPless dark matter models [7], supersymmetric models where the effects of a supersymmetrybreaking sector are transmitted to both the minimal supersymmetric SM (MSSM) sector and a hidden sector through gauge-mediation. The hidden sector superpartner mass scale is

$$m_{\rm hidden} \propto g_{\rm hidden}^2 \frac{F}{M_{\rm mess}}$$
, (1)

where g_{hidden} is the hidden sector gauge coupling, F is the supersymmetry-breaking scale squared, and M_{mess} is the mass scale of the messenger particles. Because the MSSM superpartner masses are also generated by gauge-mediation from the same SUSY-breaking sector, we find

$$\frac{g_{\text{hidden}}^2}{m_{\text{hidden}}} \sim \frac{g_{\text{weak}}^2}{m_{\text{weak}}} \sim \frac{M_{\text{mess}}}{F} \ . \tag{2}$$

The ratio g^4/m^2 sets the annihilation cross section of a particle through gauge interactions, which in turn determines the thermal relic density of a stable particle [18]. The "WIMP miracle" is the remarkable coincidence that, for a stable WIMP with mass $m \sim m_{\text{weak}}$ and coupling $g \sim g_{\text{weak}}$, this thermal relic density is roughly that required by astrophysical observations. Equation (2) shows that our hidden sector candidate automatically has approximately the same annihilation cross section, and thus the same relic density.

If there are connectors Y with both dark and SM charge, WIMPless dark matter may have observable interactions through couplings XYf, where f are SM particles. In this case, WIMPless dark matter has many of the virtues and implications commonly associated with WIMPs. In contrast to WIMPs, however, the WIMPless dark matter's mass need not be at the electroweak symmetry-breaking scale. It may be treated as a free parameter, which in turn determines the gauge coupling strength of the hidden sector. This freedom opens new possibilities for dark matter model parameters and new experimental search windows.

B. Explaining DAMA

The DAMA dark matter signal of annual modulation in direct detection has motivated a variety of explanations [19]. The canonical possibility, where WIMP dark matter with mass ~ 100 GeV elastically scatters, is excluded, as the required scattering cross section is in conflict with other experiments. Inelastic scattering [20–22], in which dark matter is assumed to scatter to another state that is ~ 100 keV heavier, has also been explored. Such scattering alleviates the conflict between different direct detection experiments, but is tightly constrained by neutrino bounds on dark matter annihilation in the sun [23, 24].

An alternative explanation is elastic scattering of a light dark matter particle with $m \sim 1 - 10$ GeV and large spin-independent nucleon scattering cross section $\sigma_{\rm SI} \sim 10^{-2} - 10^{-5}$ pb [13], a region also supported by recent results from CoGeNT [14]. Such explanations are possible if the DAMA signal is enhanced by populations of dark matter in tidal streams [11] or detection thresholds are lowered by channeling [12], and may also require an unusual background spectrum for consistency [25]. In typical WIMP models, the required small masses and large cross sections are possible [26], but not at all generic.

In contrast, WIMPless dark matter provides a natural setting for the low mass explanation. In the example presented in Refs. [7, 8], the dark matter particle in the hidden sector couples to the SM through Yukawa couplings

$$V = \lambda \left[X \bar{Q}'_L q_L + X \bar{B}'_R b_R + X \bar{T}'_R t_R \right] .$$
⁽³⁾

Each term may have a different coupling, but we assume equal couplings for simplicity. In Eq. (3), X is the dark matter, a complex scalar¹ charged under a discrete symmetry (hidden parity); $q_L^T \equiv (t_L, b_L)$, t_R , and b_R are the third generation quarks of the SM; and $Q'_L^T \equiv (T'_L, B'_L)$, T'_R , and B'_R are the connectors, exotic 4th generation quarks. The Q' have

¹ In a non-supersymmetric context where the stabilizing symmetry is discrete, X could also be a real scalar.

hidden parity and are in the SM $SU(3) \times SU(2) \times U(1)_Y$ representations

$$Q'_{L} : \left(3, 2, \frac{1}{6}\right)$$

$$T'_{R} : \left(3, 1, \frac{2}{3}\right)$$

$$B'_{R} : \left(3, 1, -\frac{1}{3}\right) .$$
(4)

The subscripts L and R refer to SU(2) doublets and singlets, respectively, not chirality; the chirality of the Q'_L , T'_R , and B'_R fields is opposite to their SM counterparts, and they are therefore mirror quarks. Finally, the Q' receive mass through electroweak symmetry breaking.

The couplings of Eq. (3) imply scattering through $Xq \to Q' \to Xq$, where q = b, t. This induces a coupling to the gluons of the nucleon at one-loop [27]. As shown in Ref. [8], for $m_X \sim 1-10 \text{ GeV}, m_{Q'} \sim 300-500 \text{ GeV}$, and $\lambda \sim 0.3-1$, the coupling to b quarks produces a cross section σ_{SI} in the right range to explain DAMA and CoGeNT. For example, the best fit point for the CoGeNT data can be obtained with $m_X \sim 9 \text{ GeV}, m_{Q'} \sim 400 \text{ GeV}$ and $\lambda \sim 0.7$. The large cross section can be understood as follows: spin-independent scattering requires a chirality flip on the fermion line, which is typically suppressed by a small Yukawa coupling. But if the dark matter is a scalar, than a mass insertion on the Q' propagator provides the necessary chirality flip without suppressing σ_{SI} , since the Q' are heavy and their Yukawa couplings are large. The explanation therefore requires that X is a scalar and the connectors are chiral fermions.

In fact, this mechanism is overly efficient. If the 3rd generation quarks are replaced by 1st generation quarks in Eq. (3), the dark matter couples to nucleons at tree-level, and the desired $\sigma_{\rm SI}$ is achieved for couplings $\lambda \sim 0.03$ [7]. This is also perfectly acceptable and worth studying [28], but the required coupling for *b* quarks appears to be somewhat more natural and, in the general case where there are couplings to more than one generation, less constrained by flavor-changing neutral currents. In this study, we assume negligible couplings to 1st and 2nd generation quarks and focus on the collider phenomenology of the case where the Q' decay directly to 3rd generation quarks.

If the dark matter is stabilized not by a discrete symmetry, but by a continuous symmetry, Q'_L and T'_R/B'_R must have opposite dark charges to allow them to get a mass. The Yukawa couplings of Eq. (3) must therefore be generalized to

$$V' = \lambda \left[X_L \bar{Q}'_L q_L + X_R \bar{B}'_R b_R + X_R \bar{T}'_R t_R \right]$$
⁽⁵⁾

where X_L and X_R are two complex scalars with opposite dark charges. In general, X_L and X_R^* will mix to form mass eigenstates X_1 and X_2 . The lighter state is the dark matter particle and can couple to both Q'_L and T'_R/B'_R . Despite slight additional complications, we therefore recover the discrete symmetry case, although there may now be additional decays $Q' \to qX_2$. For simplicity, we focus in the rest of this study on the discrete symmetry case with couplings given in Eq. (3).

III. EXISTING CONSTRAINTS

As with SM quarks, the 4th generation quarks receive their mass through electroweak symmetry breaking, and so $m_{Q'} = y_{Q'} v / \sqrt{2}$, where $v \simeq 246$ GeV. Perturbativity places an

upper bound on $m_{Q'}$; requiring $\alpha_{Q'} \equiv y_{Q'}^2/4\pi \lesssim 1$ implies $m_{Q'} \lesssim 600$ GeV. 4th generation quark masses are also constrained by precision electroweak data. These constraints are not modified by the exotic and mirror features of the quarks we consider, and they imply $|m_{T'} - m_{B'}| \sim 50$ GeV, where some non-degeneracy is required [29]. 4th generation quarks may also have many beneficial effects, for example, raising the Higgs boson mass in supersymmetric theories through their loop corrections, and enhancing Higgs boson production rates [29].

Direct searches place lower bounds on $m_{Q'}$. These searches are rather independent of the details of the couplings to the hidden sector. T' and B' production is dominated by QCD processes. In addition, the coupling λ only affects the T' and B' lifetimes. For all but extremely small λ , the T' and B' decay promptly.

With the model framework and assumptions given in Sec. II, the possible decays of the Q' are $T' \to tX$, $B' \to bX$, $T' \to W^{+(*)}B'$, and $B' \to W^{-(*)}T'$. If $|m_{T'} - m_{B'}| < m_W$, the decays $T' \to W^{+*}B'$ and $B' \to W^{-*}T'$ are strongly suppressed by kinematics. In the type of scenarios we are interested in here, the coupling between the Q' and X states is furthermore rather strong, which means that the decays $T' \to tX$ and $B' \to bX$ completely dominate. In our analysis below, we assume that $B(T' \to tX) = B(B' \to bX) = 1$.

B' pair production followed by $B' \to bX$ leads to a signature of $2b + \not\!\!\!E_T$, which is identical to the final state of bottom squark pair production followed by $\tilde{b} \to b \tilde{\chi}_1^0$. Searches for this supersymmetric signal have been carried at both CDF and DØ at the Tevatron. The DØ analysis, based on an integrated luminosity of 310 pb⁻¹ from Run II, implies $m_{\tilde{b}} > 222$ GeV (95% CL) for $m_{\tilde{\chi}_1^0} < 50$ GeV [30]; the corresponding CDF result using 295 pb⁻¹ is $m_{\tilde{b}} > 193$ GeV (95% CL) [31]. Taking into account the difference in $B'\bar{B'}$ and $\tilde{b}\tilde{b}^*$ cross sections, the DØ results imply $m_{B'} \gtrsim 330$ GeV.

A later search for gluino pair production with $\tilde{g} \to b\tilde{b}$ and $\tilde{b} \to b\tilde{\chi}_1^0$ has been carried out by the CDF Collaboration using 2.5 fb⁻¹ collected luminosity. Candidate events were selected requiring two or more jets, large \not{E}_T , and at least two *b*-tags [32]. Using neural net analyses, CDF found $m_{\tilde{g}} > 350$ GeV (95% CL) for large mass splitting $\Delta m = m_{\tilde{g}} - m_{\tilde{b}} \gtrsim 80$ GeV, and about 340 GeV for small $\Delta m \sim 20$ GeV. Their result in the case of small mass splitting Δm can be applied to the $B'\bar{B}'$ search, implying roughly $m_{B'} \gtrsim 370$ GeV. Finally, there are also projections for squark searches at the LHC based on the $2j + \not{E}_T$ signal [33]. It is hard, however, to apply their results to the $2b + \not{E}_T$ signal, since no *b*-tagging is used in that analysis.

In our analysis, we will focus on T' pair production, $pp(p\bar{p}) \to T'\bar{T'} \to t\bar{t}XX$, with the distinctive, but more complicated, final state of a top quark pair plus missing energy from the X particles. The CDF Collaboration has reported a search for the analogous supersymmetric process of top squark pair production based on an integrated luminosity of 2.7 fb⁻¹, using the purely leptonic final states from $p\bar{p} \to \tilde{t}_1 \tilde{t}_1^*$, followed by $\tilde{t}_1 \to b \tilde{\chi}_1^{\pm} \to b \tilde{\chi}_1^0 l \nu$ [34]. The data are consistent with the SM, leading to the constraint $m_{\tilde{t}_1} \gtrsim 150 - 185$ GeV, where the exact limit depends on $m_{\tilde{\chi}_1^0}$, $m_{\tilde{\chi}_1^{\pm}}$ and $B(\tilde{\chi}_1^{\pm} \to \chi_1^0 l^{\pm}\nu)$. Similar signals also appear in other new physics scenarios such as little Higgs models with T-parity [16]. The $t\bar{t} + \not{\!{E}}_T$ signature at the LHC in the semi-leptonic channel has also been studied in Ref. [35]; however, that study focused on higher masses with larger integrated luminosity. The hadronic mode has been analyzed at the parton level in Ref. [36], focusing on the prospects for spin determination and mass measurements. In contrast, our study is performed at the detector level and is focused on the exclusion and discovery potential of both the Tevatron and early LHC data.

IV. EVENT SIMULATION, BACKGROUNDS, AND CUTS

A. Simulation

To investigate the discovery and exclusion prospects, we have simulated production and decay of the new particles at the Tevatron and at the LHC with $\sqrt{s} = 10$ TeV, as well as the main backgrounds. All simulations have been done using MadGraph/MadEvent - Pythia 6.4.20 - PGS4 [37–39] with the p_T -ordered Pythia showers and the CDF or ATLAS detector cards for PGS4. Matrix element/parton shower matching has been applied both for signal and backgrounds, and its validity has been double-checked by comparing different maximum multiplicity samples. The parton distribution function set used is CTEQ6L1, and factorization and renormalization scales are set to $\mu_F^2 = \mu_R^2 = m_T^2 = m^2 + p_T^2$ for the centrally-produced particle pair. We do not apply K-factors for higher order QCD effects to either signal or background. These K-factors are expected to enhance these cross sections and be similar for the signal and top pair production (the dominant background after cuts), and hence the effect of including them would only be to increase the signal significance. In addition, there are uncertainties in the cross sections of both signal and backgrounds due to parton distribution functions [40].

For $m_{T'} - m_X < m_t$, the T' cannot decay to an on-shell t + X. These parameter points have therefore been simulated in MadGraph/MadEvent using off-shell top decay, $T'\bar{T'} \rightarrow bW^+X\bar{b}W^-X$. This procedure guarantees that finite width effects are correctly accounted for.

Note that QCD multi-jet backgrounds have not been simulated. Instead, we refer to the studies of Refs. [41, 42] and apply similar cuts, in particular $\Delta \phi(\not p_T, p_T^j)$ cuts, $\not E_T$ cuts, and cuts on number of jets, which should be enough to suppress the QCD multi-jet backgrounds to negligible levels.

The signatures of $pp(p\bar{p}) \to T'\bar{T'}$ are determined by the decays of the top quark pair and can therefore be divided into hadronic, semi-leptonic and purely leptonic channels. Since the T' decays will always generate missing transverse momentum from the invisible X particles in the final state, the most relevant backgrounds are those with significant missing energy from W or Z boson decays into neutrinos.

We will focus on the semi-leptonic and hadronic channels. The dilepton channel has suppressed cross section because of the small leptonic decay branching ratios. The semileptonic decay has the advantage that the presence of an isolated lepton (electron or muon) makes it easier to suppress QCD backgrounds, while for the fully hadronic channel this requires additional $\Delta \phi(\not p_T, p_T^j)$ cuts. This is particularly important for early running of the LHC, where the missing energy resolution might not yet be fully under control. On the other hand, the hadronic decay mode has larger branching ratio. Moreover, the main backgrounds, $t\bar{t}$ and W^{\pm} production, only have substantial $\not \!$ in association with leptons; in fact, the only truly irreducible background to the fully hadronic decay mode is $Z \to \nu \bar{\nu} + \text{ jets}$ (and the negligible $t\bar{t}\nu\bar{\nu}$ background).

B. Semi-leptonic Channel

To distinguish signal from background in the semi-leptonic case, we look for large $\not\!\!E_T$ and large transverse mass of the leptonic W candidate, defined to be $m_T^W \equiv m_T(p_T^l, \not\!\!p_T) =$ $\sqrt{2|p_T^l||\not p_T|}\cos(\Delta\phi(p_T^l,\not p_T))$. Since the $\not p_T$ for the background is mainly from W decay, we expect $m_T^W < m_W$ for most of the background, while much of the signal extends beyond this limit. For the background surviving the $\not E_T$ and transverse mass cuts, we expect a significant fraction to be due to decays of the second top into hadronic τ leptons and missing energy. We therefore expect fewer jets for the background than for the signal. To further suppress the background, we also require the presence of a second, hadronically-decaying W.

To implement this strategy, we employ the following precuts (differences between the Tevatron and the LHC are noted where they apply):

- One isolated electron or muon with $|p_T^l| > 10$ GeV.
- No additional isolated leptons with $|p_T^l| > 2$ GeV.
- Minimum transverse mass: $m_T^W > 100 \text{ GeV}$.
- At least 4 jets with $|p_T^j| > 20$ GeV (Tevatron) or $|p_T^j| > 40$ GeV (LHC).
- At least one jet pair with invariant mass within the W mass window $|m_{jj} m_W| < 10$ GeV.

We also use additional cuts to achieve the best signal significance:

- Additional m_T^W cut: $m_T^W > 150$ GeV (Tevatron) or $m_T^W > 150, 200$ GeV (LHC).
- Additional $\not\!\!E_T$ cuts: $\not\!\!E_T > 150 \text{ GeV}$ (Tevatron); $\not\!\!E_T > 150, 200, 250 \text{ GeV}$ (LHC).
- $H_T = \sum_{i=1}^4 |p_T^j|_i + |p_T^l|$ cuts: $H_T > 300$ GeV (Tevatron); $H_T > 400$, 500 GeV (LHC).
- Combinations of the cuts above.

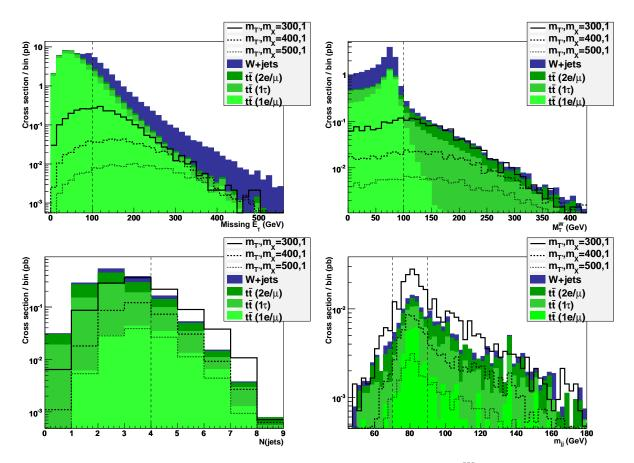
The relevant backgrounds for the semi-leptonic channel are $t\bar{t}$ (semi-leptonic and purely leptonic decays) and leptonically-decaying W^{\pm} + jets production. Top pairs are the main background. Because this has the same number of *b*-quarks as the signal, no *b*-tagging information is employed, since this would suppress signal and background by the same amount, leading to a reduced signal significance. For completeness, we also simulated Z + jets (where the largest contribution comes from $Z \rightarrow \tau^+\tau^-$ with one of the taus decaying leptonically) and $t\bar{t}Z$, but these processes both turned out to be negligible after precuts.

We show the distributions for missing transverse energy $\not\!\!E_T$, transverse mass m_T^W , number of jets N(jets), and jet pair invariant mass m_{jj} for example signal parameters and backgrounds for the 10 TeV LHC in Fig. 1. Each observable is plotted after the cuts coming before it in the list, and the position of the precut is marked with a vertical dashed line. For clarity, we have split the $t\bar{t}$ background into components: semi-leptonic decays (to electron or muon), decays with at least one tau lepton, purely leptonic decays (where both W's decay to electron or muon) and fully hadronic decay (which is negligible with these cuts). The m_{jj} plot shows the invariant mass for the jet pair closest to the W mass. The corresponding distributions for the Tevatron are qualitatively similar.

The combined background cross section after precuts is 2.4 fb for the Tevatron, and 82 fb for the 10 TeV LHC. Typical signal efficiency for the precuts is 2-4% at the Tevatron and 1-2% at the LHC. The cross sections after cuts, for the main backgrounds and some example signal parameters, are found in the Appendix in Tables I and II.

C. Hadronic Channel

For the fully hadronic case, the background is mainly leptonic W decays (from W+jets and $t\bar{t}$), where the lepton is either missed (or non-isolated) or a τ lepton has been mistagged



as a jet, and Z + jets, where the Z decays to neutrinos. We therefore expect the background to have fewer jets than the signal, which mainly consists of fully hadronic top decays, with missing energy from the invisible X particles. To be sure to avoid QCD multi-jet background, we also need to apply $\Delta \phi(\not p_T, p_T^j)$ cuts between the hardest jets and the missing energy. In fact, this also helps to reduce the $W \to \tau \nu$ background, since with large $\not E_T$ cuts, the W tends to be boosted, while the tau jet tends to be in the direction of the missing energy. The signal is furthermore expected to have larger $H_T = \sum |p_T^j|$ than the background.

For the fully hadronic channel, we use the following precuts:

- No isolated electrons, muons or tau-tagged jets with $|p_T^l| > 2$ GeV.
- At least 5 jets with $|p_T^j| > 20$ GeV (Tevatron) or $|p_T^j| > 40$ GeV (LHC).
- Minimum $\Delta \phi(\not p_T, p_T^j)$ for the leading jets: $\Delta \phi(\not p_T, p_T^{j1}) > 90^\circ$ and $\Delta \phi(\not p_T, p_T^{j2}) > 50^\circ$ (Tevatron); $\Delta \phi(\not p_T, p_T^j) > 11.5^\circ$ for the first, second and third leading jets (LHC).

We also use the following additional cuts to optimize the signal significance:

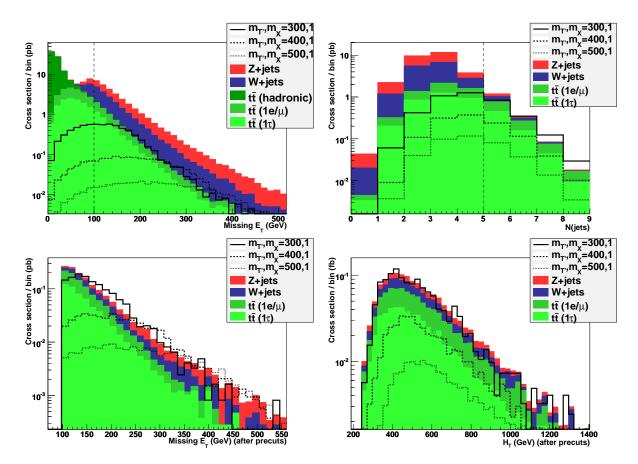


FIG. 2: E_T , N(jets), and H_T distributions for signal and backgrounds for the 10 TeV LHC in the hadronic channel. The top two panels show distributions of E_T and N(jets) after the previous cuts in the precut table, with the position of the precut marked with a vertical dashed line. The lower two panels show distributions of E_T and H_T after all precuts. The hadronic top contribution is negligible after the $E_T > 100$ GeV cut and has therefore been omitted in the remaining plots. For signal, the masses $(m_{T'}, m_X) = (300 \text{ GeV}, 1 \text{ GeV}), (400 \text{ GeV}, 1 \text{ GeV}), \text{ and } (500 \text{ GeV}, 1 \text{ GeV})$ have been chosen for illustration. The W and Z samples were simulated with a cut on $\not\!\!E_T > 80 \text{ GeV}$ and at least 3 jets in the parton-level generation. See text for details.

- Additional $\not\!\!E_T$ cuts: $\not\!\!E_T > 150, 200, 250 \text{ GeV}$ (Tevatron); $\not\!\!E_T > 150, 200, 250, 300 \text{ GeV}$ (LHC).
- $H_T = \sum_{i=1}^5 |p_T^j|_i$ cuts: $H_T > 300, 350, 400 \text{ GeV}$ (Tevatron); $H_T > 400, 500 \text{ GeV}$ (LHC). At least 6 jets with $|p_T^j| > 20 \text{ GeV}$ (Tevatron) or $|p_T^j| > 40 \text{ GeV}$ (LHC).

As discussed above, the relevant backgrounds for the fully hadronic channel are $t\bar{t}$, leptonically-decaying W^{\pm} + jets, and $Z \rightarrow \nu \bar{\nu}$ + jets. For completeness, we also simulated $t\bar{t}Z$, but this is negligible because of its small cross section. Among the $t\bar{t}$ decay modes, the dominant background is from decays with at least one tau lepton, followed by the semileptonic decay to electron or muon (where the lepton is either missed or non-isolated).

Distributions for $\not\!\!E_T$, N(jets), and H_T for both signal and backgrounds in the hadronic channel at the 10 TeV LHC are shown in Fig. 2. The top two panels show $\not\!\!\!E_T$ and N(jets)plotted after the cuts coming before it in the list, and the position of the precut is marked with a vertical dashed line. The bottom two panels are E_T and H_T distributions plotted

after precuts. For clarity, we have split the $t\bar{t}$ background into components: fully hadronic decay (negligible after $\not\!\!E_T$ cut), decays with at least one tau lepton, semi-leptonic decays (to electron or muon), and purely leptonic decays (which are negligible with these cuts). The corresponding distributions for the Tevatron are qualitatively similar.

After precuts for the hadronic channel, the combined background cross section is 21 fb for the Tevatron and 1.4 pb for the 10 TeV LHC. The signal efficiency of the precuts is 9-20% at the Tevatron and 8-13% at the LHC. A table of cross sections after cuts for backgrounds and some signal points may be found in the Appendix in Tables III and IV.

V. DISCOVERY AND EXCLUSION REACH FROM TEVATRON AND EARLY LHC DATA

We now determine the discovery and exclusion reach for T' at the Tevatron and the 10 TeV LHC. For each parameter point $(m_{T'}, m_X)$, we use the optimum cut (after precuts) that gives the best signal significance, with the additional requirements that S/B > 0.1 and more than two signal events are observed. Given the small number of signal and background events after cuts, we have used Poisson statistics, rather than assuming Gaussian distributions, for both signal and backgrounds.

Figure 3 shows the 95% CL Tevatron exclusion contours for both the semi-leptonic and hadronic channels and integrated luminosities of 2, 5, 10, and 20 fb⁻¹. Even with just 2 fb⁻¹, exclusion limits of $m_{T'} > 340$ GeV (semi-leptonic mode) and $m_{T'} > 380$ GeV (hadronic mode) can be reached, which already extend into the interesting mass range consistent with current direct search bounds and precision electroweak data. With a combined integrated luminosity of 20 fb⁻¹ at the end of Tevatron running, a reach of up to 455 GeV for the hadronic channel can be achieved.

The reach in $m_{T'}$ is almost independent of m_X for small to medium m_X . However, when m_X approaches the on-shell decay threshold of $m_{T'} - m_t$, the reach is limited since the top and X are produced nearly at rest in the T' rest frame, and the $T'\bar{T}'$ system therefore needs a transverse boost for the X particles to produce large missing transverse momentum. This leads to the dip in the exclusion curves at m_X close to $m_{T'} - m_t$, and indeed there is no exclusion reach at the Tevatron for $m_{T'} - m_t - m_X \lesssim 15$ GeV. For 20 fb⁻¹ integrated luminosity and $m_{T'}$ between 370 and 390 GeV, m_X could be excluded up to 160 GeV at 95% CL using the hadronic mode. For smaller $m_{T'}$, the reach in m_X is decreased due to the softness of the X particle distributions, while for larger $m_{T'}$, it is decreased because of the small $T'\bar{T}'$ production cross section.

Figure 4 shows the 3σ (Gaussian equivalent²) Tevatron discovery contours for both the

² By Gaussian equivalent, we mean that we have converted the one-sided Poisson probability into the equivalent σ deviation in a two-sided Gaussian distribution, which is more commonly used in the literature.

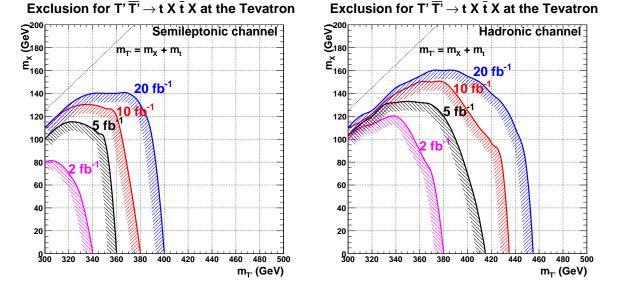


FIG. 3: 95% CL Tevatron exclusion contours for the semi-leptonic channel (left) and the hadronic channel (right) for integrated luminosities 2, 5, 10, and 20 fb⁻¹. For each point in parameter space, the cut with the best significance has been chosen.

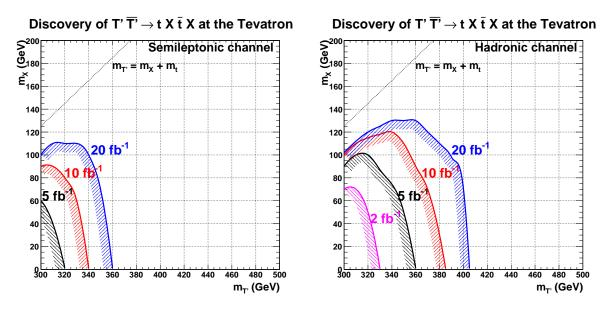


FIG. 4: 3σ (Gaussian equivalent) Tevatron discovery contours for the semi-leptonic channel (left) and the hadronic channel (right) for integrated luminosities 2, 5, 10, and 20 fb⁻¹. For each point in parameter space, the cut with the best significance has been chosen.

semi-leptonic and hadronic channels for integrated luminosities of 2, 5, 10, and 20 fb⁻¹. A 3σ signal could be observed for $m_{T'} < 360$ GeV and $m_X \leq 110$ GeV in the semi-leptonic channel with 20 fb⁻¹ integrated luminosity. The hadronic channel is more promising. With 5 fb⁻¹ integrated luminosity, a reach in $m_{T'}$ up to 360 GeV could be achieved when m_X is not too large. With 20 fb⁻¹ integrated luminosity, the reach is extended to 400 GeV for m_X up to about 80 GeV. For larger m_X , the reach in $m_{T'}$ decreases.

Figure 5 shows the 95% CL exclusion contours for a 10 TeV early LHC run, in the semi-

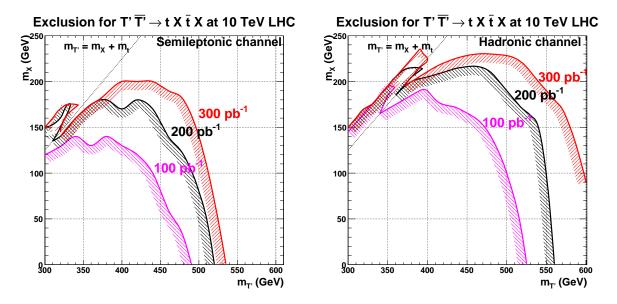


FIG. 5: 95% CL exclusion contours for a 10 TeV LHC run in the semi-leptonic channel (left) and the hadronic mode (right), for integrated luminosities 100, 200, and 300 pb^{-1} . For each point in parameter space, the cut with the best significance has been chosen.

leptonic and hadronic channels for integrated luminosities 100, 200, and 300 pb⁻¹. With just 100 pb⁻¹, the LHC exclusion reach for $m_{T'}$ exceeds the Tevatron exclusion reach with 20 fb⁻¹ luminosity. Exclusions of $m_{T'}$ up to 490, 520, and 535 GeV could be achieved with 100, 200, and 300 pb⁻¹ integrated luminosity for the semi-leptonic channel. The exclusion region for the hadronic channel covers almost the entire interesting mass parameter space with 300 pb⁻¹ luminosity. Note that at the LHC, we could tolerate much smaller $m_{T'} - m_X$; in particular, we start probing the off-shell decay region $T' \to t^*X \to bWX$ for $m_{T'} - m_X < m_t$.

Figure 6 shows the 3σ (Gaussian equivalent) discovery contours for a 10 TeV LHC run, in the semi-leptonic and hadronic channels for integrated luminosities 100, 200, and 300 pb⁻¹. Although the reach in both $m_{T'}$ and m_X is limited for the semi-leptonic mode, the hadronic channel could provide a 3σ signal for $m_{T'} \leq 490$ GeV and $m_X \leq 170$ GeV with 300 pb⁻¹ luminosity. We might also observe a positive signal for m_X up to about 170 GeV in the off-shell decay region $(m_{T'} - m_X < m_t)$ for $m_{T'} \leq 330$ GeV.

It is clear from the discovery and exclusion contours, both for the Tevatron and the LHC, that the fully hadronic channel has considerably larger reach than the semi-leptonic channel, for reasons enumerated in Sec. IV. In this channel, the full, currently viable, region in parameter space can be excluded at a 10 TeV LHC run.³ In case both channels are visible, they can be used to distinguish between different model and mass hypotheses.

³ The results obtained here can be readily translated to an LHC run at 7 TeV, by multiplying the integrated luminosities needed by roughly a factor of 3. This approximation accounts for the difference in cross sections at different center of mass energies, assuming that the cut efficiencies for both the signal and backgrounds do not change significantly.

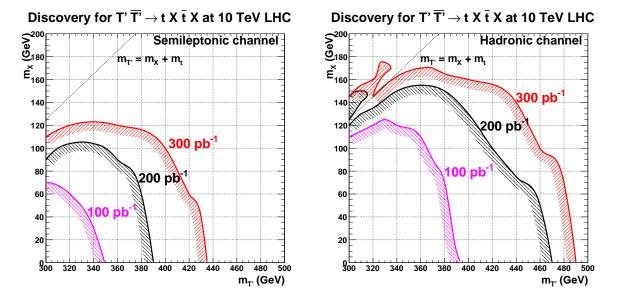


FIG. 6: 3σ (Gaussian equivalent) discovery contours for a 10 TeV LHC run, in the semi-leptonic channel (left) and the hadronic channel (right), for integrated luminosities 100, 200, and 300 pb⁻¹. For each point in parameter space, the cut with the best significance has been chosen.

VI. CONCLUSIONS

We have considered the prospects for hadron colliders to pair produce exotic 4th generation quarks that decay directly to a pair of dark matter particles and SM particles. Although we have a particular interest in the WIMPless dark matter scenario [7] (including a specific example [8] that can potentially explain the DAMA annual modulation result), this scenario is motivated on quite general grounds, and, with minor modifications, our analysis applies to many other dark matter scenarios and other new physics models.

We have focused on the up-type 4th generation quark T'. T' pair production leads to $T'\bar{T}' \rightarrow t\bar{t}XX$, and we have then analyzed the semi-leptonic and fully hadronic channels. The fully hadronic channel (vetoing events with leptons) seems to be the most efficient, because of the large branching fraction and the reduction in SM background with large E_T .

Existing constraints require 300 GeV $\lesssim m_{T'} \lesssim 600$ GeV, where the lower bound comes from direct searches, and the upper bound is from perturbativity. We have found that there are bright prospects for probing exotic 4th generation quarks in this mass window at the Tevatron and in early data from the LHC. For models with $m_X \lesssim 120$ GeV, the discovery of new physics is possible at the Tevatron with ~ 10 fb⁻¹ of luminosity, while for $m_X \lesssim 170$ GeV the discovery of new physics may be possible at the LHC with ~ 300 pb⁻¹. In particular, with ~ 300 pb⁻¹ of data, the LHC should be able to discover almost all of the relevant parameter space with $m_X \lesssim 10$ GeV, where WIMPless models can explain the DAMA and CoGeNT results. Conversely, if no signal is seen in 300 pb⁻¹, the entire mass range consistent with current bounds and perturbativity will be excluded.

Of course, although an exclusion definitively excludes the model, a discovery will only be a discovery of a multi-jet (+ lepton) + $\not\!\!\!E_T$ signal. Considerably larger integrated luminosity would be needed to identify the signal as $t\bar{t} + \not\!\!\!E_T$, and it is an even harder problem to determine if the new physics really is $T'\bar{T}'$ production, with decay to top quarks and dark matter. Such a discovery analysis would require a good identification of the decaying top quarks as well as spin and mass determinations of the T' and X particles, and would require significant amounts of data from the LHC (and be beyond the capabilities of the Tevatron). Exotic 4th generation quark decays are not the only processes that give a signal of top quark pairs plus missing transverse energy. In particular, this is a typical signature for supersymmetry, for example, from stop pair production followed by the decay $\tilde{t} \to t \tilde{\chi}_1^0$. However, it should be possible to distinguish these possibilities with more LHC data. Since the 4th generation quark is a fermion, it has a higher production cross-section than squarks with a similar mass. Moreover, squarks could also have more complicated decay chains that would be absent in T' decay. There have already been studies on how to distinguish supersymmetric signals from other new physics with similar signals [35, 36, 43], and it would be worthwhile to perform a more detailed analysis of how one would distinguish exotic 4th generation quarks from squarks. It is also worth noting that the process $pp \to T'\bar{T}' \to X\bar{X}$ + jets would be well suited for analysis using the m_{T2} kinematic variable [44].

This analysis has focused on pair production of the up-type 4th generation quarks T'. Precision electroweak constraints imply that the down-type 4th generation quark B' must be fairly degenerate with the T', and so $B'\bar{B}' \rightarrow b\bar{b}X\bar{X}$ should also be accessible. This will likely be a more difficult signal to extract from early data, since it requires a good understanding of b-tagging, and we would expect large QCD backgrounds. But in the event of a discovery, such an analysis will be immensely useful in understanding the underlying physics.

There is also an interesting complementarity between the collider studies of dark matter considered here, and direct or indirect detection strategies. For example, one may consider WIMPless dark matter models in the limit of small λ . In this limit the cross-sections for dark matter-nucleon scattering and for dark matter annihilation are small, and direct or indirect dark matter searches will be unsuccessful. But the production cross section for $T'\bar{T}'$ pairs is controlled by QCD, independent of the Yukawa coupling λ . So for models in this limit of parameter space, hadron colliders may provide the only direct evidence for the nature of dark matter. Interestingly, at small λ , the 4th generation quarks are long-lived. This may result in displaced decay vertices, and a sufficiently long-lived 4th generation quark may even hadronize and reach the detector. There has already been significant study of detection strategies for long-lived exotic hadrons [45], and these results should be directly applicable to the case when the T' travels a macroscopic distance in the detector. It would be interesting to investigate further how to determine the nature of such semi-stable color triplet particles.

Our results for a 10 TeV LHC run can be approximately translated to the alternative of an extended 7 TeV run. In this case, a coverage corresponding to the 300 pb^{-1} quoted in this study should be attainable for less than about 1 fb⁻¹.

Finally, and of particular interest, the annual modulation signal of DAMA [13] has been recently supported by unexplained events from CoGeNT [14], which, if interpreted as dark matter, also favor the same low mass $m_X \sim 5-10$ GeV and high cross section $\sigma_{\rm SI} \sim 10^{-4}$ pb region of dark matter parameter space. These results are consistent with recent bounds and results from CDMS [15]. The consistency of several direct detection experiments is, of course, important to establish a dark matter signal. Improved statistics will be essential, but given the difficulty of making definitive background determinations, independent confirmation by completely different means is also highly desirable. As discussed above, the direct detection data may naturally be explained by scalar dark matter interacting with exotic 4th generation quarks. Data already taken by the Super-Kamiokande experiment provide a promising probe of these interpretations of DAMA, CDMS, and CoGeNT through indirect detection [46]. The results derived here show that these explanations, including WIMPless models, can also be tested very directly with data already taken at the Tevatron and have extraordinarily promising implications for early runs of the LHC.

Acknowledgments

We gratefully acknowledge H. Baer, A. Barr, G. Kribs, B. Nelson, T. Tait, X. Tata, D. Toback and D. Whiteson for useful discussions. JK is grateful to George Mitchell, KIAS, and the KEK Theory Center for their hospitality while this work was in preparation. The work of JA was supported by NCTS, grant number NSC 98–2119–M–002–001. The work of JLF was supported in part by NSF grant PHY–0653656. The work of SS was supported in part by the Department of Energy under Grant DE-FG02-04ER-41298.

Appendix: Impact of Cuts on Signal and Backgrounds

In this Appendix, we present tables listing the cross sections after cuts for the $T'\bar{T}'$ signal and the main SM backgrounds. In the upper section of each table, each line gives the cross section after including all cuts above. In the lower section, each line gives the cross section after including the cut on that line, and all precuts. For the signal, three examples with $m_X = 1$ GeV and $m_{T'} = 300$, 400, and 500 GeV are chosen. The W and Z cross sections in parentheses were simulated with a cut on $\not\!\!\!E_T > 80$ GeV and at least 3 jets in the parton-level generation.

For the LHC, we have divided the $t\bar{t}$ background according to decays: hadronic, single tau lepton, semi-leptonic (electron or muon), double leptonic (electron or muon), and double tau lepton. Only the contributing decay modes have been included in the table.

TABLE I: Signal and background cross sections in fb after cuts for the semi-leptonic channel at the Tevatron. The signal examples are for $m_X = 1$ GeV and $m_{T'} = 300$, 400, and 500 GeV as indicated. The W and Z cross sections in parentheses were simulated with a cut on $\not{E}_T > 80$ GeV and at least 3 jets in the parton-level generation.

Cut	T'(300)	T' (400)	T' (500)	$t\bar{t}$	W+jets	Z+jets
No cut	203.2	16.33	1.11	5619	(5230)	(132)
$1~\mu/e$, no $ au$	36.1	2.88	0.194	1041	(2062)	(15.7)
$E_T > 100 \text{ GeV}$	17.7	2.00	0.157	107.2	(730.2)	(3.7)
$m_T^W > 100 { m ~GeV}$	10.7	1.38	0.114	22.6	(36.8)	-
≥ 4 jets	4.81	0.64	0.062	2.6	0.29	-
$ m_{jj} - m_W < 10 \text{ GeV}$	4.13	0.51	0.049	2.2	0.19	-
All precuts	4.13	0.51	0.049	2.19	0.19	-
$m_T^W > 150 { m ~GeV}$	1.93	0.325	0.036	0.62	0.035	-
$\not\!$	1.75	0.367	0.041	0.281	0.035	-
$H_T > 300 \text{ GeV}$	1.93	0.353	0.042	1.18	0.07	-
$E_T > 150, H_T > 300$	1.04	0.279	0.037	0.056	0.017	-

ciono in po:							
Cut	T'(300)	T'(400)	T' (500)	$t\bar{t} (1 e/\mu)$	$t\bar{t}$ (1 τ)	$t\bar{t} (2 e/\mu)$	W+jets
No cut	14.89	3.16	0.922	66.67	43.96	10.62	(42.28)
1 μ/e , no $ au$	3.2	0.669	0.193	36.45	8.15	3.18	(15.74)
$\not\!\!\!E_T > 100 \mathrm{GeV}$	1.92	0.52	0.165	5.05	2.07	0.888	(10.33)
$m_T^W > 100 \text{ GeV}$	1.1	0.342	0.116	0.134	0.638	0.471	(0.235)
≥ 4 jets	0.357	0.116	0.043	0.056	0.091	0.062	0.028
$ m_{jj} - m_W < 10 \text{ GeV}$	0.165	0.049	0.016	0.026	0.03	0.014	0.01
All precuts	0.165	0.049	0.016	0.027	0.031	0.014	0.01
$m_T^W > 150 \mathrm{GeV}$	0.081	0.033	0.012	0.001	0.015	0.006	0.002
$m_T^W > 200 \mathrm{GeV}$	0.032	0.019	0.008	0	0.006	0.003	0.001
$\not\!\!\!E_T > 150 \mathrm{GeV}$	0.099	0.036	0.014	0.005	0.012	0.005	0.004
$\not\!\!\!E_T > 200 \mathrm{GeV}$	0.041	0.025	0.01	0.001	0.004	0.001	0.002
$\not\!\!\!E_T > 250 \mathrm{GeV}$	0.016	0.013	0.007	0	0.002	0.001	0.002
$H_T > 400 \text{ GeV}$	0.107	0.035	0.013	0.018	0.022	0.008	0.007
$H_T > 500 \text{ GeV}$	0.059	0.021	0.009	0.011	0.014	0.004	0.005
$E_T > 150, H_T > 400$	0.067	0.027	0.012	0.004	0.01	0.004	0.003
$E_T > 150, H_T > 500$	0.037	0.016	0.008	0.003	0.007	0.002	0.002
$E_T > 200, H_T > 400$	0.032	0.02	0.009	0.001	0.004	0.001	0.002
$E_T > 200, H_T > 500$	0.02	0.013	0.007	0	0.004	0.001	0.002
$E_T > 250, H_T > 400$	0.014	0.012	0.006	0	0.002	0.001	0.002
$E_T > 250, H_T > 500$	0.009	0.008	0.005	0	0.002	0.001	0.001

TABLE II: As in Table I, but for the semi-leptonic channel at the 10 TeV LHC and with cross sections in pb.

Cut	T'(300)	T' (400)	T' (500)	$t\bar{t}$	W+jets	Z+jets
No cut	203.24	16.33	1.11	5619.1	(5179.06)	(3030.09)
0 isolated leptons	82.88	6.97	0.499	2265.54	(1756.96)	(2545.12)
$E_T > 100 \text{ GeV}$	42.86	5.28	0.422	125.93	(663.5)	(1219.22)
≥ 5 jets	22.64	3.07	0.273	22.11	3.3	2.6
$\Delta \phi { m cuts}$	19.0	2.74	0.245	15.8	2.8	2.2
All precuts	19	2.74	0.245	15.8	2.8	2.2
$\not\!$	7.93	2.04	0.21	4.32	0.791	0.93
$E_T > 200 \text{ GeV}$	1.06	1.25	0.158	1.02	0.183	0.313
$\not\!$	0.142	0.516	0.109	0.347	0.025	0.162
$H_T > 300 \mathrm{GeV}$	9.9	2.04	0.224	5.16	0.55	0.495
$H_T > 350 \mathrm{GeV}$	4.92	1.37	0.182	2.72	0.208	0.162
$H_T > 400 \mathrm{GeV}$	2.46	0.787	0.135	1.22	0.083	0.081
$E_T > 150, H_T > 300$	5.2	1.64	0.197	2.19	0.217	0.404
$E_T > 200, H_T > 300$	0.996	1.11	0.153	0.821	0.067	0.212
$E_T > 250, H_T > 300$	0.142	0.495	0.108	0.347	0.025	0.142
$E_T > 200, H_T > 350$	0.711	0.794	0.131	0.511	0.033	0.081
$E_T > 250, H_T > 350$	0.142	0.399	0.098	0.255	0.017	0.071
$N(\text{jets}) \ge 6$	8.45	1.3	0.125	3.1	0.333	0.212
$N(\text{jets}) \ge 6, \not\!\!E_T > 150 \text{ GeV}$	3.62	0.957	0.107	0.948	0.092	0.101
$N(\text{jets}) \ge 6, \not\!\!E_T > 200 \text{ GeV}$	0.467	0.583	0.08	0.237	0.025	0.04
$N(\text{jets}) \ge 6, H_T > 300 \text{ GeV}$	4.84	0.995	0.116	1.28	0.092	0.081
$N(\text{jets}) \ge 6, H_T > 350 \text{ GeV}$	2.34	0.683	0.097	0.693	0.05	0.02
$N(\text{jets}) \ge 6, H_T > 400 \text{ GeV}$	1.16	0.364	0.072	0.328	0.017	0.01
$N(j), \not\!\!\!E_T, H_T > 6, 150, 300$	2.64	0.786	0.102	0.58	0.033	0.061

TABLE III: As in Table I, but for the hadronic channel at the Tevatron and with cross sections in fb.

Cut	T'(300)	T' (400)	T' (500)	$t\bar{t}$ (1 τ)	$t\bar{t} (1 \ e/\mu)$	$t\bar{t}$ (had)	W+jets	Z+jets
No cut	14.89	3.16	0.922	43.96	66.67	104.59	(42.28)	(18.86)
0 isolated leptons	6.75	1.5	0.45	16.88	13.11	72.29	(16.8)	(15.71)
$E_T > 100 \text{ GeV}$	4.15	1.21	0.394	3.91	2.67	0.097	(11.25)	(11.48)
≥ 5 jets	1.34	0.406	0.135	0.664	0.47	0.031	0.305	0.212
$\Delta \phi \ { m cuts}$	1.19	0.374	0.125	0.56	0.41	0.01	0.265	0.187
All precuts	1.19	0.374	0.125	0.56	0.41	0.01	0.265	0.187
$E_T > 150 \mathrm{GeV}$	0.727	0.341	0.136	0.205	0.128	-	0.131	0.119
$E_T > 200 \mathrm{GeV}$	0.291	0.231	0.107	0.069	0.042	-	0.06	0.069
$E_T > 250 \mathrm{GeV}$	0.107	0.131	0.079	0.026	0.015	-	0.026	0.04
$E_T > 300 \mathrm{GeV}$	0.043	0.062	0.053	0.011	0.005	-	0.014	0.022
$H_T > 400 \text{ GeV}$	1.02	0.379	0.149	0.422	0.307	-	0.207	0.145
$H_T > 500 \text{ GeV}$	0.668	0.264	0.118	0.275	0.209	-	0.133	0.096
$E_T > 150, H_T > 400$	0.6	0.301	0.128	0.176	0.109	-	0.113	0.1
$E_T > 150, H_T > 500$	0.411	0.213	0.103	0.129	0.082	-	0.078	0.071
$E_T > 200, H_T > 400$	0.271	0.21	0.103	0.065	0.039	-	0.056	0.062
$E_T > 200, H_T > 500$	0.213	0.152	0.085	0.053	0.03	-	0.042	0.049
$E_T > 250, H_T > 400$	0.106	0.126	0.078	0.026	0.015	-	0.025	0.038
$E_T > 250, H_T > 500$	0.097	0.096	0.067	0.024	0.012	-	0.021	0.031
$E_T > 300, H_T > 400$	0.043	0.06	0.053	0.011	0.005	-	0.014	0.021
$E_T > 300, H_T > 500$	0.043	0.05	0.048	0.011	0.005	-	0.013	0.019
$N(\text{jets}) \ge 6$	0.509	0.181	0.064	0.178	0.13	-	0.046	0.028
$N(\text{jets}) \ge 6, \not\!\!\!E_T > 150$	0.278	0.138	0.055	0.068	0.044	-	0.027	0.019
$N(\text{jets}) \ge 6, \not\!\!\!E_T > 200$	0.134	0.096	0.044	0.025	0.015	-	0.015	0.012
$N(\text{jets}) \ge 6, \not\!\!E_T > 250$	0.052	0.055	0.034	0.01	0.005	-	0.006	0.008
$N(\text{jets}) \ge 6, \not\!\!\!E_T > 300$	0.023	0.027	0.024	0.004	0.001	-	0.003	0.005
$N(\text{jets}) \ge 6, H_T > 400$	0.424	0.166	0.062	0.152	0.109	-	0.041	0.025
$N(\text{jets}) \ge 6, H_T > 500$	0.319	0.126	0.052	0.109	0.08	-	0.03	0.019
$N(j), \not\!\!\!E_T, H_T > 6, 150, 400$	0.25	0.128	0.053	0.063	0.04	-	0.025	0.018
$N(j), \not\!\!\!E_T, H_T > 6, 150, 500$	0.202	0.099	0.045	0.049	0.03	-	0.019	0.014
$N(j), E_T, H_T > 6,200,400$	0.126	0.09	0.043	0.024	0.014	-	0.014	0.012
$N(j), E_T, H_T > 6,200,500$		0.069	0.038	0.021	0.011	-	0.011	0.01
$N(j), E_T, H_T > 6,250,400$	0.051	0.054	0.033	0.01	0.005	-	0.006	0.007
$N(j), E_T, H_T > 6,250,500$	0.048	0.044	0.03	0.009	0.004	-	0.005	0.007
$N(j), E_T, H_T > 6,300,400$		0.027	0.023	0.004	0.001	-	0.003	0.005
$N(j), E_T, H_T > 6,300,500$	0.023	0.023	0.022	0.004	0.001	-	0.003	0.005

TABLE IV: As in Table I, but for the hadronic channel at the 10 TeV LHC and with cross sections in pb.

- L. Ackerman, M. R. Buckley, S. M. Carroll and M. Kamionkowski, Phys. Rev. D 79, 023519 (2009) [arXiv:0810.5126 [hep-ph]].
- [2] J. L. Feng, M. Kaplinghat, H. Tu and H. B. Yu, JCAP 0907, 004 (2009) [arXiv:0905.3039 [hep-ph]].
- [3] H. Goldberg, Phys. Rev. Lett. 50, 1419 (1983) [Erratum-ibid. 103, 099905 (2009)].
- [4] J. R. Ellis, J. S. Hagelin, D. V. Nanopoulos, K. A. Olive and M. Srednicki, Nucl. Phys. B 238, 453 (1984).
- [5] G. Servant and T. M. P. Tait, Nucl. Phys. B 650, 391 (2003) [arXiv:hep-ph/0206071].
- [6] H. C. Cheng, J. L. Feng and K. T. Matchev, Phys. Rev. Lett. 89, 211301 (2002) [arXiv:hep-ph/0207125].
- [7] J. L. Feng and J. Kumar, Phys. Rev. Lett. 101, 231301 (2008) [arXiv:0803.4196 [hep-ph]].
- [8] J. L. Feng, J. Kumar and L. E. Strigari, Phys. Lett. B 670, 37 (2008) [arXiv:0806.3746 [hep-ph]].
- [9] R. Bernabei *et al.* [DAMA Collaboration], Eur. Phys. J. C 56, 333 (2008) [arXiv:0804.2741 [astro-ph]].
- [10] R. Bernabei et al., arXiv:1002.1028 [astro-ph.GA].
- [11] See, e.g., M. Brhlik and L. Roszkowski, Phys. Lett. B 464, 303 (1999) [arXiv:hep-ph/9903468];
 P. Belli, R. Bernabei, A. Bottino, F. Donato, N. Fornengo, D. Prosperi and S. Scopel, Phys. Rev. D 61, 023512 (2000) [arXiv:hep-ph/9903501]; P. Gondolo and G. Gelmini, Phys. Rev. D 71, 123520 (2005) [arXiv:hep-ph/0504010].
- [12] R. Bernabei *et al.*, Eur. Phys. J. C 53, 205 (2008) [arXiv:0710.0288 [astro-ph]]; S. Chang,
 A. Pierce and N. Weiner, Phys. Rev. D 79, 115011 (2009) [arXiv:0808.0196 [hep-ph]]; M. Fairbairn and T. Schwetz, JCAP 0901, 037 (2009) [arXiv:0808.0704 [hep-ph]].
- [13] F. Petriello and K. M. Zurek, JHEP 0809, 047 (2008) [arXiv:0806.3989 [hep-ph]]; C. Savage,
 G. Gelmini, P. Gondolo and K. Freese, JCAP 0904, 010 (2009) [arXiv:0808.3607 [astro-ph]].
- [14] C. E. Aalseth et al. [CoGeNT Collaboration], arXiv:1002.4703 [astro-ph.CO].
- [15] Z. Ahmed et al. [The CDMS-II Collaboration], arXiv:0912.3592 [astro-ph.CO].
- [16] H. C. Cheng and I. Low, JHEP **0408**, 061 (2004) [arXiv:hep-ph/0405243].
- [17] P. Fileviez Perez and M. B. Wise, arXiv:1002.1754 [hep-ph].
- [18] Ya. B. Zeldovich, Adv. Astron. Astrophys. 3, 241 (1965); H.Y. Chiu, Phys. Rev. Lett. 17, 712 (1966); G. Steigman, Ann. Rev. Nucl. Part. Sci. 29, 313 (1979); R.J. Scherrer and M.S. Turner, Phys. Rev. D 33, 1585 (1986) [Erratum-ibid. D 34, 3263 (1986)].
- [19] R. Foot, Phys. Rev. D 78, 043529 (2008) [arXiv:0804.4518 [hep-ph]]; M. Y. Khlopov and C. Kouvaris, Phys. Rev. D 78, 065040 (2008) [arXiv:0806.1191 [astro-ph]]; S. Andreas, T. Hambye and M. H. G. Tytgat, JCAP 0810, 034 (2008) [arXiv:0808.0255 [hep-ph]]; E. Dudas, S. Lavignac and J. Parmentier, Nucl. Phys. B 808, 237 (2009) [arXiv:0808.0562 [hep-ph]]; S. Andreas, arXiv:0905.0785 [hep-ph].
- [20] T. Han and R. Hempfling, Phys. Lett. B 415, 161 (1997) [arXiv:hep-ph/9708264].
- [21] L. J. Hall, T. Moroi and H. Murayama, Phys. Lett. B 424, 305 (1998) [arXiv:hep-ph/9712515].
- [22] D. Tucker-Smith and N. Weiner, Phys. Rev. D 64, 043502 (2001) [arXiv:hep-ph/0101138];
 Phys. Rev. D 72, 063509 (2005) [arXiv:hep-ph/0402065].
- [23] S. Nussinov, L. T. Wang and I. Yavin, JCAP 0908, 037 (2009) [arXiv:0905.1333 [hep-ph]].
- [24] A. Menon, R. Morris, A. Pierce and N. Weiner, arXiv:0905.1847 [hep-ph].

- [25] See, e.g., V. A. Kudryavtsev, M. Robinson and N. J. C. Spooner, J. Phys. Conf. Ser. 203, 012039 (2010) [arXiv:0912.2983 [hep-ex]].
- [26] A. Bottino, F. Donato, N. Fornengo and S. Scopel, Phys. Rev. D 68, 043506 (2003)
 [arXiv:hep-ph/0304080]; Phys. Rev. D 77, 015002 (2008) [arXiv:0710.0553 [hep-ph]]; Phys.
 Rev. D 78, 083520 (2008) [arXiv:0806.4099 [hep-ph]].
- [27] M. A. Shifman, A. I. Vainshtein and V. I. Zakharov, Phys. Lett. B 78, 443 (1978).
- [28] V. Barger, J. Kumar, D. Marfatia, E. Sessolo, in preparation.
- [29] H. J. He, N. Polonsky and S. f. Su, Phys. Rev. D 64, 053004 (2001) [arXiv:hep-ph/0102144];
 J. Alwall *et al.*, Eur. Phys. J. C 49, 791 (2007) [arXiv:hep-ph/0607115]; G. D. Kribs, T. Plehn,
 M. Spannowsky and T. M. P. Tait, Phys. Rev. D 76, 075016 (2007) [arXiv:0706.3718 [hep-ph]];
 R. Fok and G. D. Kribs, Phys. Rev. D 78, 075023 (2008) [arXiv:0803.4207 [hep-ph]];
 B. Holdom, W. S. Hou, T. Hurth, M. L. Mangano, S. Sultansoy and G. Unel, PMC Phys. A 3, 4 (2009) [arXiv:0904.4698 [hep-ph]]; M. Hashimoto, arXiv:1001.4335 [hep-ph].
- [30] V. M. Abazov *et al.* [D0 Collaboration], Phys. Rev. Lett. **97**, 171806 (2006) [arXiv:hep-ex/0608013].
- [31] T. Aaltonen *et al.* [CDF Collaboration], Phys. Rev. D 76, 072010 (2007) [arXiv:0707.2567 [hep-ex]].
- [32] T. Aaltonen *et al.* [CDF Collaboration], Phys. Rev. Lett. **102**, 221801 (2009) [arXiv:0903.2618 [hep-ex]].
- [33] See, e.g., CMS Collaboration, Physics Analysis Summary SUS-08-005, http://cms-physics.web.cern.ch/cms-physics/public/SUS-08-005-pas.pdf.
- [34] A. G. Ivanov [CDF Collaboration], arXiv:0811.0788 [hep-ex].
- [35] T. Han, R. Mahbubani, D. G. E. Walker and L. T. E. Wang, JHEP 0905, 117 (2009) [arXiv:0803.3820 [hep-ph]].
- [36] P. Meade and M. Reece, Phys. Rev. D 74, 015010 (2006) [arXiv:hep-ph/0601124].
- [37] J. Alwall et al., JHEP 0709, 028 (2007) [arXiv:0706.2334 [hep-ph]].
- [38] T. Sjostrand, S. Mrenna and P. Skands, JHEP 0605, 026 (2006) [arXiv:hep-ph/0603175].
- [39] PGS Pretty Good Simulator, http://www.physics.ucdavis.edu/~conway/research/software/pgs/pgs4-general.html.
- [40] A. D. Martin, R. G. Roberts, W. J. Stirling and R. S. Thorne, Eur. Phys. J. C 28, 455 (2003) [arXiv:hep-ph/0211080]; A. D. Martin, R. G. Roberts, W. J. Stirling and R. S. Thorne, Eur. Phys. J. C 35, 325 (2004) [arXiv:hep-ph/0308087]; P. M. Nadolsky et al., Phys. Rev. D 78, 013004 (2008) [arXiv:0802.0007 [hep-ph]].
- [41] V. M. Abazov et al. [D0 Collaboration], Phys. Lett. B 638, 119 (2006) [arXiv:hep-ex/0604029].
- [42] ATLAS Note ATL-PHYS-PUB-2009-084.
- [43] A. Datta, K. Kong and K. T. Matchev, Phys. Rev. D 72, 096006 (2005) [Erratum-ibid. D 72, 119901 (2005)] [arXiv:hep-ph/0509246].
- [44] C. G. Lester and D. J. Summers, Phys. Lett. B 463, 99 (1999) [arXiv:hep-ph/9906349];
 C. Lester and A. Barr, JHEP 0712, 102 (2007) [arXiv:0708.1028 [hep-ph]]; W. S. Cho, K. Choi,
 Y. G. Kim and C. B. Park, Phys. Rev. Lett. 100, 171801 (2008) [arXiv:0709.0288 [hep-ph]];
 A. J. Barr, B. Gripaios and C. G. Lester, JHEP 0802, 014 (2008) [arXiv:0711.4008 [hep-ph]];
 M. M. Nojiri, Y. Shimizu, S. Okada and K. Kawagoe, JHEP 0806, 035 (2008) [arXiv:0802.2412 [hep-ph]];
 M. Burns, K. Kong, K. T. Matchev and M. Park, JHEP 0903, 143 (2009) [arXiv:0810.5576 [hep-ph]];
 A. J. Barr and C. Gwenlan, Phys. Rev. D 80, 074007 (2009) [arXiv:0907.2713 [hep-ph]].
- [45] M. Drees and X. Tata, Phys. Lett. B 252, 695 (1990); G. Aad et al. [The ATLAS Collabora-

tion], arXiv:0901.0512 [hep-ex]; P. Mermod [ATLAS Collaboration], arXiv:0909.1911 [hep-ex].

[46] D. Hooper, F. Petriello, K. M. Zurek and M. Kamionkowski, Phys. Rev. D 79, 015010 (2009)
[arXiv:0808.2464 [hep-ph]]; J. L. Feng, J. Kumar, J. Learned and L. E. Strigari, JCAP 0901, 032 (2009) [arXiv:0808.4151 [hep-ph]]; J. Kumar, J. G. Learned and S. Smith, Phys. Rev. D 80, 113002 (2009) [arXiv:0908.1768 [hep-ph]]; V. Niro, A. Bottino, N. Fornengo and S. Scopel, Phys. Rev. D 80, 095019 (2009) [arXiv:0909.2348 [hep-ph]].