Linear Solar Models

F.L. Villante¹ and B. $Ricci^2$

¹ Università dell'Aquila and INFN - LNGS, L'Aquila - Italy ² Università di Ferrara and INFN, Ferrara - Italy

Abstract

We present a new approach to study the properties of the sun. We consider small variations of the physical and chemical properties of the sun with respect to Standard Solar Model predictions and we linearize the structure equations to relate them to the properties of the solar plasma. By assuming that the (variation of) the present solar composition can be estimated from the (variation of) the nuclear reaction rates and elemental diffusion efficiency in the present sun, we obtain a linear system of ordinary differential equations which can be used to calculate the response of the sun to an arbitrary modification of the input parameters (opacity, cross sections, etc.). This new approach is intended to be a complement to the traditional methods for solar model calculation and allows to investigate in a more efficient and transparent way the role of parameters and assumptions in solar model construction. We verify that these Linear Solar Models recover the predictions of the traditional solar models with an high level of accuracy.

1 Introduction

In the last three decades, there was an enormous progress in our understanding of the sun. The predictions of the Standard Solar Model (SSM), which is the fundamental theoretical tool to investigate the solar interior, have been tested by solar neutrino experiments and by helioseismology.

The deficit of the observed solar neutrino fluxes, reported initially by Homestake [1] and then confirmed by GALLEX [2] and SAGE [3] (which subsequently merged into GNO [4]), Kamiokande [5] and Super-Kamiokande [6], generated the so-called "solar neutrino problem" which stimulated a deep investigation of the solar structure (see e.g. [7]). The problem was solved in 2002 when the SNO experiment [8] obtained a direct evidence for flavour oscillations of solar neutrinos and, moreover, confirmed the SSM prediction of the ⁸B neutrino flux with an accuracy which, according to the latest data [9], is equal to about ~ 6% (see e.g. [10])¹.

At the same time, helioseismic observations have allowed to determine precisely several important properties of the sun, such as the depth of the convective envelope which is known at the ~ 0.2% level, the surface helium abundance which is obtained at the ~ 1.5% level and the sound speed profile which is determined with an accuracy equal to ~ 0.1% in a large part of the sun (see e.g. [16, 17] and references therein). As a results of these observations, the solar structure is now very well constrained, so that the sun can be used as a solid benchmark for stellar evolution and as a "laboratory" for fundamental physics (see e.g. [18]).

The future times could be even more interesting. KamLAND reactor (anti)neutrino experiment [19] has confirmed the flavour oscillations hypothesis and has refined the determination of neutrino parameters. We now reliably know the solar neutrino oscillation probability and we can go back to the original program of solar neutrino studies, i.e. to probe nuclear reactions in the solar core. The present and future solar neutrino experiments, such as Borexino [20] and SNO+ [21], have the potential to provide the first direct measurements of the CNO and pep neutrinos, thus probing dominant and sub-dominant energy generation mechanisms in the sun.

At the same time, a new solar problem has emerged. Recent determinations of the photospheric heavy element abundances [22, 23] indicate that the sun metallicity is lower than previously assumed [24]. Solar models that incorporate these lower abundances are no more able to reproduce the helioseismic results. As an example, the sound speed predicted by SSMs at the bottom of the convective envelope disagrees at the $\sim 1\%$ level with the value inferred by helioseismic data (see e.g.[25]). Detailed studies have been done to resolve this controversy (see e.g.[17, 23]), but a definitive solution of the "solar composition problem" still has to be obtained.

In this framework, it is important to analyze of the role of physical inputs and of the standard assumptions for SSM calculations. This task is not always possible in simple and clear terms, since SSM construction relies on (time-consuming) numerical integration of a non linear system of partial differential equations. Several input parameters are necessary to fully describe the property of the solar plasma and some of them are not single numbers but complicated functions (like e.g. the opacity of the solar interior) which, in principle, can be modified in a non trivial way. Moreover, any modification of the sun produces a variety of correlated effects which have to be taken into account all together if we want to correctly extract information from the comparison of theoretical predictions with observational

¹ For the sake of precision, the first model-independent evidence for solar neutrino oscillations and the first determination of the ⁸B solar neutrino flux has been obtained in 2001 (see e.g. [11]) by comparing the SNO charged-current result [12] with the SK data with the method proposed by [13]. The year 2002 is, however, recognized as the 'annus mirabilis' [14] for the solar neutrino physics. During 2002, in fact, the SNO neutral-current measurement [8] and the first KamLAND results [15] were released and, moreover, Raymond Davis, Jr. and Masatoshi Koshiba were awarded with the Nobel Prize.

data.

In order to overcome these difficulties, we provide a tool which is at same time simple and accurate enough to describe the effects of a generic (small) modification of the physical inputs. The starting point is the fact that, despite the present disagreement with helioseismic data, the SSM is a rather good approximation of the real sun. We can thus assume small variations of the physical and chemical properties of the sun with respect to the SSM predictions and use a linear theory to relate them to the properties of the solar plasma. With the additional assumption that the (variation of) the present solar composition can be estimated from the (variation of) the nuclear reaction rate and elemental diffusion efficiency in the present sun, we obtain a linear system of ordinary differential equations, which can be easily integrated.

We believe that the proposed approach can be useful in several respects. First, the construction of these Linear Solar Models (LSM) can complement the traditional methods for solar model calculations, allowing to investigate in a more efficient and transparent way the role of parameters and assumptions. In a separated paper, we will use LSMs to discuss in general terms the role of opacity and metals in the solar interior [26]. Moreover, it can help to introduce new effects and to understand their relevance, prior to the implementation into the more complicated SSM machinery. Finally, this simplified approach could open the field of solar physics beyond the small community of the SSM's builders with the result of making the sun a more accessible "laboratory". Clearly, LSMs have not to be intended as an alternative to SSMs, which remain the fundamental theoretical tool to compare with observations.

The plan of the paper is the following. In the next section we briefly review SSM calculations. In sect.3 we expand to linear order the structure equations of the present sun. In sect.4 we calculate the properties of the sun and of the solar plasma that are necessary to define LSMs. In sect.5 we give the integration conditions for the linearized equations. In sect.6, we discuss how to estimate the chemical composition of the sun. In sect.7 we give the equations that define LSMs in their final form. Finally, in sect.8 we compare the results of LSMs with those obtained by using the standard method for solar model calculations, showing the validity of our simplified approach.

2 The standard solar model

In the assumption of spherical symmetry, the behavior of the pressure (P), density (ρ) , temperature (T), luminosity (l) and mass (m) in the sun is described by the structure equations [27]:

$$\frac{\partial m}{\partial r} = 4\pi r^2 \rho$$

$$\frac{\partial P}{\partial r} = -\frac{G_N m}{r^2} \rho$$

$$\frac{\partial l}{\partial r} = 4\pi r^2 \rho \epsilon(\rho, T, X_i)$$

$$\frac{\partial T}{\partial r} = -\frac{G_N m T \rho}{r^2 P} \nabla$$

$$P = P(\rho, T, X_i)$$
(1)

where r indicates the distance from the center, $\epsilon(\rho, T, X_i)$ is the energy produced per unit time and mass², the function $P = P(\rho, T, X_i)$ describes the equation of state (EOS) of solar matter and $X_i(r)$ are

 $^{^{2}}$ We neglect, here and in the following, the contribution to energy balance due to the heat released by the various shells of the sun in their thermodynamical transformations. This contribution, which depends on the time derivative of pressure

the mass abundances of the various chemical elements inside the sun. In the equation which describes the energy transport, the temperature gradient ∇ is defined as $\nabla \equiv \partial \ln T / \partial \ln P$. If the energy transfer is due to radiative processes (i.e. at the center of the sun) one has:

$$\nabla = \nabla_{\rm rad} \tag{2}$$

where the radiative gradient ∇_{rad} is given by:

$$\nabla_{\rm rad} = \frac{3}{16\pi ac\,G_{\rm N}} \frac{\kappa(\rho, T, X_i)\,l\,P}{m\,T^4} \tag{3}$$

and $\kappa(\rho, T, X_i)$ is the opacity of solar matter. In the presence of convective motions (i.e. in the outer layer of the sun), the value of ∇ has to be calculated by taking into account the convective energy transport which generally provides the dominant contribution. In a large part of the sun convective envelope, one has

$$\nabla \simeq \nabla_{\rm ad} \simeq 0.4$$
 . (4)

This is expected when convection is very efficient and a negligible excess of ∇ over the adiabatic value $\nabla_{\rm ad}$ is sufficient to transport the whole luminosity. In the outermost layers of the sun, the situation is more complicated. The precise description of convection in this regime is still an unsolved problem. One uses a phenomenological model which predicts the efficiency of convection as a function of the "mixing length parameter" α , which is related to the distances over which a moving unit of gas can be identified before it mixes appreciably (see e.g. [27]). The transition between the internal radiative core and the external convective envelope occurs at the radius $R_{\rm b}$ where:

$$\nabla_{\rm rad}(R_{\rm b}) = \nabla_{\rm ad} \ , \tag{5}$$

as it is prescribed by the Schwarzschild criterion which states that convective motions occur in the region of the star where $\nabla_{\rm rad}(r) > \nabla_{\rm ad}$.

The chemical composition of the present sun is not known but has to be calculated by coupling eqs. (1), which describe the mechanical and thermal structure, with the equations that describe the chemical evolution of the sun (see e.g. [27] for details). It is generally assumed that the sun was born chemically homogeneous and has modified its chemical composition due to nuclear reactions and elemental diffusion. One assumes that *relative* heavy element abundances in the photosphere have not been modified during the evolution and uses the observationally determined photospheric composition (see e.g.[22, 23]) to fix the initial heavy element admixture. We remark that the chemical abundances are uniform in the convective region due to the very efficient mixing induced by convective motions. The values $X_{i,b}$, evaluated at the bottom of the convective region, are, thus, representative for the solar surface composition.

If a complete information about the initial composition was available and if a complete theory of convection was known, then there would be no free parameter. In practice, one has three free parameters, namely the initial metal abundance $Z_{\rm ini}$, the initial helium abundance $Y_{\rm ini}$ and the mixing length parameter α . These are tuned in order to reproduce, at the solar age $t_{\odot} = 4.57$ Gyr [29], the observed solar luminosity $L_{\odot} = 3.8418 \cdot 10^{33} \text{erg/s}$ [30], the observed solar radius $R_{\odot} = 6.9598 \cdot 10^{10} \text{cm}$ [31] and the surface metal-to-hydrogen ratio $(Z/X)_{\rm b}$. In this paper we use the AS05 composition [22] which corresponds to $(Z/X)_{\rm b} = 0.0165$.

and temperature, is sub-dominant as can be understood from the fact that the sun evolves on time scales much larger than the Kelvin-Helmotz time.

A standard solar model (SSM), according to the definition of [28], is a solution of the above problem which reproduces, within uncertainties, the observed properties of the sun, by adopting physical and chemical inputs chosen within their range of uncertainties. In this paper, we refer to the SSM obtained by using FRANEC code [32], including: Livermore 2006 equation of state (EOS) [33]; Livermore radiative opacity tables (OPAL) [34] calculated for the AS05 chemical composition; molecular opacities from ref. [35] and conductive opacities from ref. [36] both calculated for AS05 composition; nuclear reaction rates from NACRE compilation [38], taking into account the recent revision of the astrophysical factors $S_{1,14}, S_{3,4}$ and $S_{1,7}$ [39, 40, 41] and the ⁷Be electron capture rate from [42].

3 Linear expansion of the structure equations

A variation of the input parameters (EOS, opacities, cross sections, etc.) with respect to the standard assumptions produces a solar model which deviates from SSM predictions. The physical and chemical properties of the "perturbed" sun can be described according to:

$$h(r) = \overline{h}(r)[1 + \delta h(r)]$$

$$X_i(r) = \overline{X}_i(r)[1 + \delta X_i(r)]$$

$$Y(r) = \overline{Y}(r) + \Delta Y(r)$$
(6)

where $h = l, m, T, P, \rho$ and we use, here and in the following, the notation \overline{Q} to indicate the SSM prediction for the generic quantity Q. For convenience, the deviations from SSM are expressed in terms of relative variations $\delta h(r)$ and $\delta X_i(r)$ for all quantities except the helium abundance, for which it is more natural to use the absolute variation $\Delta Y(r)$.

In this paper, we will be mainly concerned with modifications of the radiative opacity, $\kappa(\rho, T, X_i)$, and of the energy generation coefficient, $\epsilon(\rho, T, X_i)$. We indicate with $\delta\kappa(r)$ and $\delta\epsilon(r)$ the relative variations of these quantities along the SSM profile, i.e.:

$$I(\overline{T}(r), \overline{\rho}(r), \overline{Y}(r), \overline{X}_i(r)) = \overline{I}(\overline{T}(r), \overline{\rho}(r), \overline{Y}(r), \overline{X}_i(r)) \left[1 + \delta I(r)\right]$$
(7)

where $I = \kappa$, ϵ . When we consider the effect of a perturbation $\delta I(r)$ on the sun, we have to take into account that the perturbed solar model, due to that modification, has a different density, temperature and chemical composition with respect to the SSM. The total difference $\delta I^{\text{tot}}(r)$ between the perturbed sun and the SSM *at a given point* r is defined by:

$$I(T(r), \rho(r), Y(r), X_i(r)) = \overline{I}(\overline{T}(r), \overline{\rho}(r), \overline{Y}(r), \overline{X}_i(r))[1 + \delta I^{\text{tot}}(r)].$$
(8)

If we consider small perturbations ($\delta I \ll \overline{I}$), we can expand to first order in $\delta T(r)$, $\delta \rho(r)$, $\delta X_i(r)$ and $\Delta Y(r)$, obtaining:

$$\delta I^{\text{tot}}(r) = I_T(r)\,\delta T(r) + I_\rho(r)\,\delta\rho(r) + I_Y(r)\,\Delta Y(r) + \sum_i I_i(r)\,\delta X_i(r) + \delta I(r) \tag{9}$$

Here, the quantities I_j describe the dependence of the properties of the stellar plasma from temperature, density and chemical composition and are given by:

$$I_{\rho}(r) = \frac{\partial \ln I}{\partial \ln \rho} \Big|_{\text{SSM}}$$
$$I_{\text{T}}(r) = \frac{\partial \ln I}{\partial \ln T} \Big|_{\text{SSM}}$$

$$I_{i}(r) = \frac{\partial \ln I}{\partial \ln X_{i}} \Big|_{\text{SSM}}$$

$$I_{Y}(r) = \frac{\partial \ln I}{\partial Y} \Big|_{\text{SSM}}$$
(10)

where $I = \epsilon$, κ , P. The symbol $|_{\text{SSM}}$ indicates that we calculate the derivatives I_j along the density, temperature and chemical composition profiles predicted by the SSM.

By using the above notations, we linearize the structure eqs. (1), obtaining:

$$\frac{\partial \,\delta m}{\partial r} = \frac{1}{l_m} \left[\delta \rho - \delta m \right]
\frac{\partial \,\delta P}{\partial r} = \frac{1}{l_P} \left[\delta m + \delta \rho - \delta P \right]
\delta P = \left[P_\rho \,\delta \rho + P_T \,\delta T + P_Y \Delta Y + \sum_i P_i \,\delta X_i \right]
\frac{\partial \,\delta l}{\partial r} = \frac{1}{l_l} \left[(1 + \epsilon_\rho) \delta \rho + \epsilon_T \,\delta T + \epsilon_Y \Delta Y + \sum_i \epsilon_i \,\delta X_i - \delta l + \delta \epsilon \right]
\frac{\partial \,\delta T}{\partial r} = \frac{1}{l_T} \left[\delta l + (\kappa_T - 4) \delta T + (\kappa_\rho + 1) \delta \rho + \kappa_Y \Delta Y + \sum_i \kappa_i \,\delta X_i + \delta \kappa \right]$$
Rad.

$$\frac{\partial \,\delta T}{\partial r} = \frac{1}{l_T} \left[\delta m + \delta \rho - \delta P \right]$$
Conv. (11)

where $l_h = \left[d \ln(\overline{h})/dr \right]^{-1}$ represents the scale height of the physical parameter h in the SSM. The last two equations correspond to the linear expansion of the energy transport equation in the radiative and in the convective regime respectively³. In our approach, we use the radiative transport equation for $r \leq \overline{R}_b$ and the convective transport equation for $r > \overline{R}_b$, where $\overline{R}_b = 0.730 R_{\odot}$ is the lower radius of the convective envelope predicted by our SSM. We calculate *a posteriori* the relative variation δR_b of the extension of the convective region by applying the Schwarzschild criterion to the solutions of eqs.(11). By expanding to first order, we obtain:

$$\delta R_{\rm b} = -\frac{\delta \nabla_{\rm rad,b}}{\zeta_{\rm b}} = -\frac{\delta \kappa_{\rm tot,b} + \delta P_{\rm b} + \delta l_{\rm b} - 4\delta T_{\rm b} - \delta m_{\rm b}}{\zeta_{\rm b}} \tag{12}$$

where $\zeta_{\rm b} = d \ln \overline{\nabla}_{\rm rad}(\overline{R}_{\rm b})/d \ln r = 11.71$. Here and in the following, the subscript "b" indicates that the various quantities are evaluated at $r = \overline{R}_{\rm b}$, i.e. at the bottom of the SSM's convective envelope.

4 Properties of the sun and of the solar matter

In order to define the linearized structure equations, we have to calculate the functions $l_h(r)$ and the logarithmic derivatives $I_j(r)$. In Fig.1, we show the inverse scale heights $1/l_h(r)$ as a function of the solar radius. The plotted results have been obtained numerically and refer to our SSM. We see that the functions $1/l_P(r)$ and $1/l_T(r)$ vanish at the center of the sun while they grow considerably (in modulus) in the outer regions, as a result of the fast decrease of pressure and temperature close to surface. The kink in the temperature scale height at $\overline{R}_{\rm b} = 0.730R_{\odot}$ marks the transition from the internal radiative

³In the presence of convection, we assume that $\nabla \equiv \nabla_{ad}$ and that the adiabatic gradient is not affected by the performed modifications of the input parameters.

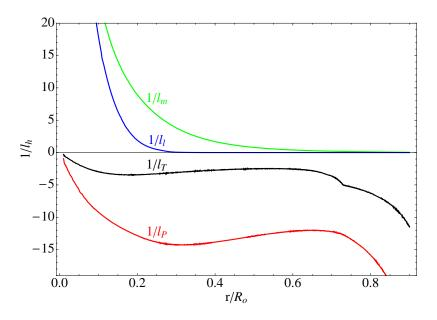


Figure 1: The inverse scale heights $1/l_h(r)$ of temperature (black), pressure (red), mass (green) and luminosity (blue) as a function of the solar radius.

region to the outer convective envelope. The functions $1/l_m(r)$ and $1/l_l(r)$ have the opposite behaviour; they diverge at the solar center and vanish at large radii, as it is expected by considering that most of the mass and of the energy generation in the sun is concentrated close to the solar center. To be more quantitative, the solar luminosity is produced in the inner radiative core ($r \leq 0.3 R_{\odot}$), which contains approximately 60% of the total solar mass. The radiative region ($r \leq \overline{R}_{\rm b}$) which covers about 40% of the total volume of the sun, includes approximately 98% of the total solar mass.

In Fig.2 we show the logarithmic derivatives $I_j(r)$ calculated numerically along the temperature, density and chemical composition profiles predicted by our SSM. The left panel refers to the opacity derivatives $\kappa_j(r)$ and shows that opacity is a decreasing function of temperature and helium abundance, while it is an increasing function of density. The coefficient $\kappa_Z(r) \equiv \partial \ln \kappa / \partial \ln Z|_{\rm SSM}$ quantifies the dependence of opacity on the total metallicity Z. It has been calculated by rescaling all the heavy element abundances by a constant factor, so that the metal admixture remains fixed. Metals provide about ~ 40% of the opacity at the center of the sun, while they account for about 80% of the total opacity at the bottom of the convective region (see also [17]).

In the right panel of Fig.2, we present the logarithmic derivatives $\epsilon_j(r)$ of the energy generation coefficient. These have been calculated by assuming that the abundances of the secondary elements for PP-chain and CN-cycle, namely ³He, ¹²C and ¹⁴N can be estimated as it is described in Appendix A. The bumps at $r \simeq 0.28 R_{\odot}$ are related to out-of-equilibrium behaviour of the ³He abundance. The presence of these features has, however, a negligible influence on the solutions of eqs.(11). The function $1/l_l(r)$, which multiplies all the $\epsilon_j(r)$ coefficients, drops, in fact, rapidly to zero at $r \simeq 0.25 R_{\odot}$.⁴

In the more internal region (where ³He assumes the equilibrium value), the displayed results can be

⁴ For most applications, one could assume that secondary elements have the equilibrium abundances all over the sun. The errors implied by this assumption are usually negligible. In the region where it is not valid, in fact, the nuclear reaction rates are small and, thus, a negligible amount of energy and neutrinos are produced. In some cases (see sect.8.2), however, it is necessary to improve this approximation. For this reason, we developed the method described in Appendix A, which allows to describe with good accuracy the behaviour of secondary elements all over the sun.

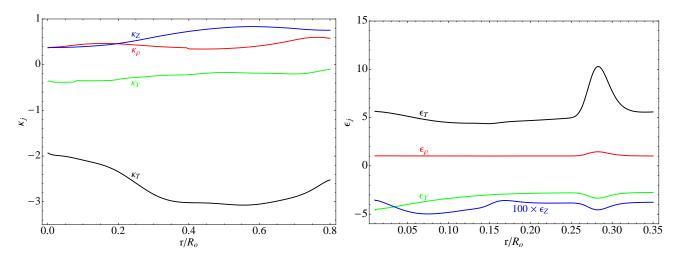


Figure 2: Left panel: The logarithmic derivative $\kappa_j(r)$ of the radiative opacity with respect to temperature (black), density (red), helium (green) and metals (blue) as a function of the solar radius. Right panel: The logarithmic derivative $\epsilon_j(r)$ of the energy generation coefficient with respect to temperature (black), density (red), helium (green) and metals (blue - multiplied by a factor 100) as a function of the solar radius.

understood by considering that energy is produced by the PP-chain (~99%) with a small contribution (~1%) by the CN-cycle. The slight increase of $\epsilon_T(r)$ at $r \leq 0.15 R_{\odot}$ reflects the fact that the CN-cycle, which strongly depends on temperature, gives a non-negligible contribution only at the center of the sun. The coefficient $\epsilon_{\rho}(r)$ is approximately equal to one, as it is expected by considering that the rate of two-body reactions in the unit mass is proportional to the density. Finally, the behavior of $\epsilon_Y(r)$ and $\epsilon_Z(r)$ is understood by considering that the *pp*-reaction rate is proportional to the hydrogen abundance squared, i.e. to $X^2 = (1 - Y - Z)^2$.

We have also evaluated numerically the logarithmic derivative of the pressure $P_j(r)$ by using the Livermore 2006 EOS [33]. The obtained results can be approximated with good accuracy (about 1%) by using the perfect gas EOS: $P = (\rho k_{\rm B} T)/(\mu m_{\rm u})$, where $m_{\rm u}$ is the atomic mass unit, $k_{\rm B}$ is the Boltzmann constant and $\mu = (2 - 5/4 Y - 3/2 Z)^{-1}$ is the mean molecular weight. One obtains:

$$P_{\rho}(r) = 1 P_{T}(r) = 1 P_{Y}(r) = -\frac{\partial \ln \mu}{\partial Y} = -\frac{5}{8 - 5Y(r) - 6Z(r)}$$
(13)

The derivative with respect to the metal abundance $P_Z(r)$ is of the order of few per cent and will be neglected in the following. By using the above relations, we obtain the following equation:

$$\delta\rho(r) = \delta P(r) - \delta T(r) - P_Y \Delta Y(r) \tag{14}$$

that can be used to eliminate the quantity $\delta \rho$ from the linear structure eqs.(11). We arrive at:

$$\frac{d\delta m}{dr} = \frac{1}{l_m} \left[\delta P - \delta T - \delta m - P_Y \Delta Y\right]$$
$$\frac{d\delta P}{dr} = \frac{1}{l_P} \left[-\delta T + \delta m - P_Y \Delta Y\right]$$

$$\frac{d\delta l}{dr} = \frac{1}{l_l} \left[\beta_P \,\delta P + \beta_T \,\delta T - \delta l + \beta_Y \,\Delta Y + \beta_Z \,\delta Z + \delta \epsilon \right]
\frac{d\delta T}{dr} = \frac{1}{l_T} \left[\alpha_P \,\delta P + \alpha_T \,\delta T + \delta l + \alpha_Y \,\Delta Y + \alpha_Z \delta Z + \delta \kappa \right]$$
Rad.
$$\frac{d\delta T}{dr} = \frac{1}{l_T} \left[-\delta T + \delta m - P_Y \,\Delta Y \right]$$
Conv. (15)

where the factors α_h and β_h are given by:

$$\begin{aligned}
\alpha_P &= \kappa_{\rho} + 1 & \alpha_T = \kappa_T - \kappa_{\rho} - 5 & \alpha_Y = -(\kappa_{\rho} + 1)P_Y + \kappa_Y & \alpha_Z = \kappa_Z \\
\beta_P &= \kappa_{\rho} + 1 & \beta_T = \epsilon_T - \epsilon_{\rho} - 1 & \beta_Y = -(\epsilon_{\rho} + 1)P_Y + \epsilon_Y & \beta_Z = \epsilon_Z
\end{aligned}$$
(16)

In the above equations, we indicate with δZ the relative variation of the total metallicity, defined by:

$$Z(r) = \overline{Z}(r) \left[1 + \delta Z(r)\right] \tag{17}$$

and we implicitly assume that the heavy element admixture is unchanged.⁵

5 Boundary conditions

In order to solve the linear structure equations, one has to specify the integration conditions. This can be done quite easily at the center of the sun. From the definitions of mass and luminosity, we know that m(0) = 0 and l(0) = 0. This implies that:

$$1 + \delta h(0) = \lim_{r \to 0} \frac{h(r)}{\overline{h}(r)} = \frac{\frac{dh(0)}{dr}}{\frac{d\overline{h}(0)}{dr}}$$
(18)

for h = m, l, so that one obtains:

$$\delta m(0) = \delta P_0 - \delta T_0 - P_{Y,0} \Delta Y_0$$

$$\delta P(0) = \delta P_0$$

$$\delta T(0) = \delta T_0$$

$$\delta l(0) = \beta_{P,0} \delta P_0 + \beta_{T,0} \delta T_0 + \beta_{Y,0} \Delta Y_0 + \beta_{Z,0} \delta Z_0 + \delta \epsilon_0$$
(19)

where the subscript "0" indicates that the various quantities are evaluated at the center of the sun.

To implement surface conditions, we exploit the fact that the sun has a convective envelope where the solution of the linearized structure equations can be explicitly calculated, as it is explained in the following.

First, we take advantage of the fact that there are no energy producing processes and that a negligible fraction of the solar mass is contained in the convective region. This implies that $1/l_l(r) = 0$ and $1/l_m(r) \simeq 0$, so that we can integrate the energy generation and the continuity equation. We obtain $\delta l(r) \equiv 0$ and $\delta m(r) \simeq 0$ where we clearly considered that only solutions that reproduce the observed solar luminosity and solar mass are acceptable.

Then, we consider that the chemical abundances are constant due to the very efficient convective mixing, so that $\Delta Y(r) \equiv \Delta Y_{\rm b}$ and $P_Y(r)\Delta Y_{\rm b} \equiv -\delta\mu_{\rm b}$, where $\delta\mu_{\rm b}$ is the relative variation of the mean

⁵The effects of changes in the heavy element admixture can be described in our approach by proper variations $\delta k(r)$ and $\delta \epsilon(r)$ (see [26]).

molecular weight at the bottom of the convective region. By taking this into account, we can rewrite the transport equation in the form:

$$\frac{\partial \,\delta u}{\partial r} = -\frac{\delta u}{l_T} \tag{20}$$

where δu is the fractional variation of squared isothermal sound speed $u = P/\rho = k_{\rm B}T/\mu m_{\rm u}$. The general solution of this equation is $\delta u(r) = \delta u_{\rm b} [\overline{T}_{\rm b}/\overline{T}(r)]$ which shows that, in order to avoid $\delta u(r)$ to "explode" at the surface of the sun, it necessarily holds $\delta u(r) = \delta T(r) - \delta \mu_{\rm b} \simeq 0$ in the internal layers of the convective envelope.

By using this result into the hydrostatic equilibrium equation, we obtain $\delta P(r) = \delta \rho(r) \simeq \delta C$ where δC is an arbitrary constant. Finally, by considering that $\delta \rho(r)$ is approximately constant in the internal layers of the convective region (where most of the mass of the convective envelope is contained), we use the continuity equation to improve the condition $\delta m(r) \simeq 0$, obtaining $\delta m_{\rm b} = -\overline{m}_{\rm conv} \, \delta C$, where $\overline{m}_{\rm conv} = \overline{M}_{\rm conv} / M_{\odot} = 0.0192$ is the fraction of solar mass contained in the convective region, as resulting from our SSM.

In conclusion, we have:

$$\delta m(R_{\rm b}) = -\overline{m}_{\rm conv} \, \delta C$$

$$\delta P(\overline{R}_{\rm b}) = \delta C$$

$$\delta T(\overline{R}_{\rm b}) = \delta \mu_{\rm b} = -P_{Y,\rm b} \, \Delta Y_{\rm b}$$

$$\delta l(\overline{R}_{\rm b}) = 0$$
(21)

The factor δC is a free parameter that cannot be fixed from first principles, since we cannot model exactly convection in the outermost super-adiabatic region. It has basically the same role as mixing length parameter in SSM construction.

6 The chemical composition of the sun

The chemical composition of the perturbed sun should be calculated by integrating the perturbed structure and chemical-evolution equations starting from an ad-hoc chemical homogeneous ZAMS model. However, this would lead to several complications in our simplified approach. We prefer to use a simple approximate procedure that allows to estimate with sufficient accuracy the helium and metal abundances of the modified sun, without requiring to follow explicitly its time-evolution.

6.1 Notations

In order to quantify the relevance of the different mechanisms determining the present composition of the sun, we express the helium and metal abundance according to:

$$Y(r) = Y_{\text{ini}} [1 + D_Y(r)] + Y_{\text{nuc}}(r)$$

$$Z(r) = Z_{\text{ini}} [1 + D_Z(r)]$$
(22)

Here, Y_{ini} and Z_{ini} are the initial values which, as explained previously, are free parameters in solar model construction and are adjusted in order to reproduce the observed solar properties. In our SSM, we have $\overline{Y}_{\text{ini}} = 0.2611$ and $\overline{Z}_{\text{ini}} = 0.0140$. The terms $D_Y(r)$ and $D_Z(r)$ describe the effects of elemental diffusion. Finally, $Y_{\text{nuc}}(r)$ represents the total amount of helium produced in the shell r by nuclear

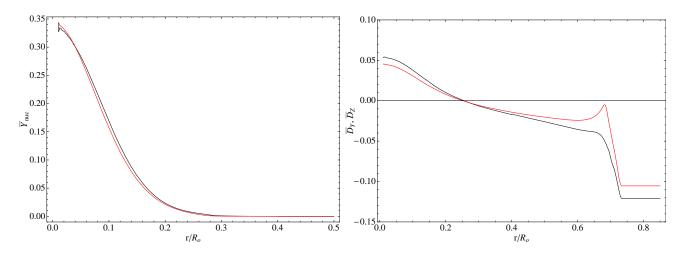


Figure 3: Left panel: The black line shows the amount of helium produced by nuclear reactions $\overline{Y}_{nuc}(r)$. The red line shows the energy generation coefficient $\overline{\epsilon}(r)$ suitably rescaled to superimpose with $\overline{Y}_{nuc}(r)$. Right panel: The terms $\overline{D}_Y(r)$ and $\overline{D}_Z(r)$ which describe the effects of elemental diffusion in the SSM.

processes and can be calculated by integrating the rates of the helium-producing reactions during the sun history.

In Fig.3 we show the quantities $\overline{Y}_{nuc}(r)$, $\overline{D}_Y(r)$ and $\overline{D}_Z(r)$ estimated from our SSM. Nuclear helium production is relevant in the internal radiative core $(r \leq 0.3R_{\odot})$ where it is responsible for an enhancement of the helium abundance which can be as large as $\overline{Y}_{nuc,0} \simeq 0.35$ at the center of the sun. Elemental diffusion accounts for a ~ 10% increase of helium and metals in the central regions with respect to external layers of the radiative region. The convective envelope, due to the very efficient convective mixing, is chemically homogeneous and can be fully described in terms of two numbers: the surface helium and metal abundances, indicated with Y_b and Z_b respectively⁶. These are related to initial values by

$$Y_{\rm b} = Y_{\rm ini} [1 + D_{Y,\rm b}]$$
 (23)
 $Z_{\rm b} = Z_{\rm ini} [1 + D_{Z,\rm b}]$

where $D_{Y,b}$ and $D_{Z,b}$ parametrize the effects of elemental diffusion. In our SSM, we have $\overline{Y}_{b} = 0.229$, $\overline{Z}_{b} = 0.0125$, $\overline{D}_{Y,b} = -0.121$, $\overline{D}_{Z,b} = -0.105$.

We are interested in describing how the chemical composition is modified when we perturb the SSM. In the radiative core $(r \leq \overline{R}_b)$, we neglect the possible variations of the diffusion terms⁷ and we write:

$$\Delta Y(r) = \Delta Y_{\text{ini}} \left[1 + \overline{D}_Y(r) \right] + \Delta Y_{\text{nuc}}(r)$$

$$\delta Z(r) = \delta Z_{\text{ini}}$$
(24)

where $\Delta Y_{\text{nuc}}(r)$ is the absolute variation of the amount of helium produced by nuclear reactions. A better accuracy is required in the convective region, because the surface helium abundance Y_{b} is an

 $^{^{6}}$ We use the subscript "b" to emphasize that the surface abundances coincide with the values at the bottom of the convective region.

⁷The diffusion terms $D_Y(r)$ and $D_Z(r)$ are at the few per cent level in the radiative region. Their variations are, thus, expected to produce very small effects on the solar composition.

observable quantity. We, thus, discuss explicitly the role of diffusion and we write:

$$\Delta Y_{\rm b} = (1 + \overline{D}_{Y,\rm b}) \Delta Y_{\rm ini} + \overline{Y}_{\rm ini} \overline{D}_{Y,\rm b} \,\delta D_{Y,\rm b}$$

$$\delta Z_{\rm b} = \delta Z_{\rm ini} + \frac{\overline{D}_{Z,\rm b}}{1 + \overline{D}_{Z,\rm b}} \,\delta D_{Z,\rm b}$$
(25)

where $\delta D_{Y,b}$ and $\delta D_{Z,b}$ are the fractional variations of the diffusion terms.

It is important to remark that $\Delta Y_{\rm b}$ and $\delta Z_{\rm b}$ are related among each other, since the metals-tohydrogen ratio at the surface of the sun is observationally fixed. By imposing $\delta(Z/X)_{\rm b} = 0$, we obtain:

$$\delta Z_{\rm b} = -\frac{1}{1 - \overline{Y}_{\rm b}} \Delta Y_{\rm b} \tag{26}$$

where we considered that $X_{\rm b} \simeq 1 - Y_{\rm b}$. This relation can be rewritten in terms of the initial helium and metal abundances, obtaining:

$$\delta Z_{\rm ini} = Q_0 \,\Delta Y_{\rm ini} + Q_1 \,\delta D_{Y,\rm c} + Q_2 \,\delta D_{Z,\rm c} \tag{27}$$

where the coefficients Q_i are given by:

$$Q_{0} = -\frac{1+D_{Y,b}}{1-\overline{Y}_{b}} = -1.141$$

$$Q_{1} = -\frac{\overline{Y}_{ini}\overline{D}_{Y,b}}{1-\overline{Y}_{b}} = +0.041$$

$$Q_{2} = -\frac{\overline{D}_{Z,b}}{1+\overline{D}_{Z,b}} = +0.118.$$
(28)

6.2 Production of helium by nuclear reactions

In order to predict the helium abundance in the radiative region, one has to estimate the variation of nuclear production of helium $\Delta Y_{\text{nuc}}(r)$, see eq.(24). We note that the quantity $\overline{Y}_{\text{nuc}}(r)$ varies proportionally to $\overline{\epsilon}(r)$ in the SSM, as it is seen from Fig.3. This is natural since the helium production rate is directly proportional to the energy generation rate and, moreover, the energy generation profile $\overline{\epsilon}(r)$ is nearly constant during the past history of the sun. We assume that the observed proportionality holds true also in modified solar models, obtaining as a consequence the following relation:

$$\Delta Y_{\rm nuc}(r) = \overline{Y}_{\rm nuc}(r)\delta\epsilon^{\rm tot}(r) \tag{29}$$

If we expand $\delta \epsilon^{\text{tot}}(r)$ according to rel.(9) and solve with respect to $\Delta Y(r)$, we can recast eq.(24) in the form:⁸

$$\Delta Y(r) = \xi_Y(r) \,\Delta Y_{\rm ini} + \xi_P(r) \,\delta P(r) + \xi_T(r) \,\delta T(r) + \xi_\epsilon(r) \,\delta\epsilon(r) \tag{30}$$

where:

$$\xi_Y(r) = \frac{1 + D_Y(r)}{1 - \overline{Y}_{\text{nuc}}(r) \left[\epsilon_Y(r) - P_Y(r) \epsilon_\rho(r)\right]}$$

⁸In the expansion of $\delta \epsilon_{\text{tot}}(r)$ we neglected the term $\epsilon_Z(r)\delta Z(r)$. This term is expected to give a negligible contribution since the coefficient $\epsilon_Z(r)$ is at most equal to -0.05, whereas the coefficients $\epsilon_T(r)$, $\epsilon_\rho(r)$ and $\epsilon_Y(r)$ are order unity or larger, see right panel of fig.2.

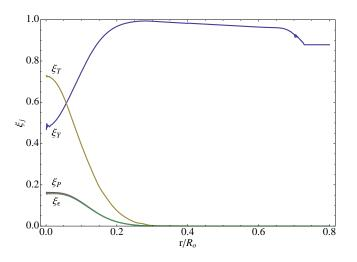


Figure 4: The factors $\xi_j(r)$ defined in eqs.(31).

$$\xi_{P}(r) = \frac{\overline{Y}_{\text{nuc}}(r) \epsilon_{\rho}(r)}{1 - \overline{Y}_{\text{nuc}}(r) [\epsilon_{Y}(r) - P_{Y}(r) \epsilon_{\rho}(r)]}$$

$$\xi_{T}(r) = \frac{\overline{Y}_{\text{nuc}}(r) [\epsilon_{T}(r) - \epsilon_{\rho}(r)]}{1 - \overline{Y}_{\text{nuc}}(r) [\epsilon_{Y}(r) - P_{Y}(r) \epsilon_{\rho}(r)]}$$

$$\xi_{\epsilon}(r) = \frac{\overline{Y}_{\text{nuc}}(r)}{1 - \overline{Y}_{\text{nuc}}(r) [\epsilon_{Y}(r) - P_{Y}(r) \epsilon_{\rho}(r)]}.$$
(31)

The factors $\xi_i(r)$ are shown in Fig.4.

6.3 Elemental diffusion in the convective region

The total mass $M_{\text{conv},i}$ of the *i*-th element contained in convective envelope evolves due to elemental diffusion according to relation [43, 44]:

$$\frac{1}{M_{\text{conv},i}}\frac{dM_{\text{conv},i}}{dt} = \frac{\omega_i}{H}$$
(32)

Here, the parameter H is the "effective thickness" of the convective region defined by the relation $4\pi R_{\rm b}^2 H \rho_{\rm b} = M_{\rm conv}$. The quantity ω_i is the diffusion velocity of the *i*-th element at the bottom of the convective region that can be expressed as:

$$\omega_{i} = \frac{T_{\rm b}^{5/2}}{\rho_{\rm b}} \left[(A_{P,i} + \nabla_{\rm ad} A_{T,i}) \frac{\partial \ln P(R_{\rm b})}{\partial r} \right]$$
(33)

where $A_{P,i}$, $A_{T,i}$ are the diffusion coefficients (see [44] for details). In the above relation, we neglected, for simplicity, the term proportional to the hydrogen concentration gradient⁹ and we took advantage of the fact that $\partial \ln T/\partial r = \nabla_{\rm ad} \partial \ln P/\partial r$ at the bottom the convective region, as it is prescribed by the Schwartzchild criterion.

 $^{^{9}}$ This term gives a sub-dominant contribution at the present stage and, thus, is negligible also in the initial phases of the evolution when the sun is essentially homogeneous

We have to estimate the effect of a generic modification of the SSM on elemental diffusion. In most cases, a good description is obtained by assuming that $D_{i,b}$ varies proportionally to the efficiency of diffusion in the present sun, i.e. to the the r.h.s of eq.(32) evaluated at the present time. This implies that:

$$\delta D_{i,\mathrm{b}} = \delta \omega_i - \delta H \tag{34}$$

where δH is the relative variation of the convective envelope effective thickness and $\delta \omega_i$ is the relative variation of the diffusion velocity. By following the calculations described in the appendix B, one is able to show that:

$$\delta D_{Y,b} = \Gamma_Y \, \delta T_b + \Gamma_P \, \delta P_b$$

$$\delta D_{Z,b} = \Gamma_Z \, \delta T_b + \Gamma_P \, \delta P_b$$
(35)

where $\Gamma_Y = 2.05$, $\Gamma_Z = 2.73$ and $\Gamma_P = -1.10$ and we assumed that all metals have the same diffusion velocity as iron.

By using the above relations and taking into account eqs. (25,26) one obtains the surface abundances variations $\Delta Y_{\rm b}$ and $\delta Z_{\rm b}$ as a function of the free parameters $\Delta Y_{\rm ini}$ and δC . Namely, we obtain:

$$\Delta Y_{\rm b} = A_{\rm Y} \Delta Y_{\rm ini} + A_{\rm C} \delta C$$

$$\Delta Z_{\rm b} = B_{\rm Y} \Delta Y_{\rm ini} + B_{\rm C} \delta C \qquad (36)$$

where

$$A_{\rm Y} = \frac{1 + D_{\rm Y,b}}{1 + P_{\rm Y,b} \overline{Y}_{\rm ini} \overline{D}_{\rm Y,b} \Gamma_{\rm Y}} = 0.838$$

$$A_{\rm C} = \frac{\overline{Y}_{\rm ini} \overline{D}_{\rm Y,b} \Gamma_{\rm P}}{1 + P_{\rm Y,b} \overline{Y}_{\rm ini} \overline{D}_{\rm Y,b} \Gamma_{\rm Y}} = 0.033$$
(37)

and

$$B_{\rm Y} = -\frac{A_{\rm Y}}{1 - \overline{Y}_{\rm b}} = -1.088$$
$$B_{\rm C} = -\frac{A_{\rm C}}{1 - \overline{Y}_{\rm b}} = -0.043$$
(38)

Moreover, we can use rels.(27,21) to calculate the variation of the initial metal abundance δZ_{ini} which, in our approach, coincides with the variation of metal abundance in the radiative region $\delta Z(r)$. We obtain:

$$\delta Z(r) = \delta Z_{\rm ini} = Q_{\rm Y} \,\Delta Y_{\rm ini} + Q_{\rm C} \,\delta C \tag{39}$$

where:

$$Q_{Y} = Q_{0} - P_{Y,b} A_{Y} (Q_{1} \Gamma_{Y} + Q_{2} \Gamma_{Z}) = -0.887$$

$$Q_{C} = -P_{Y,b} A_{C} (Q_{1} \Gamma_{Y} + Q_{2} \Gamma_{Z}) + \Gamma_{P} (Q_{1} + Q_{2}) = -0.164$$
(40)

If we had neglected the effect of diffusion, we would have obtained $A_{\rm Y} = 0.879$ and $A_{\rm C} = 0$, $B_{\rm Y} = -1.141$ and $B_{\rm C} = 0$ and $Q_{\rm Y} = Q_0 = -1.14$ and $Q_{\rm C} = 0$.

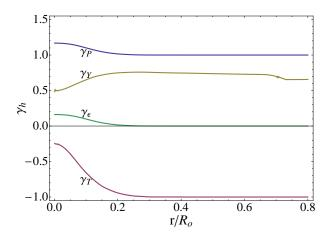


Figure 5: The coefficients $\gamma_h(r)$ which define the continuity and the hydrostatic equilibrium equation.

7 The final set of equations

We have now all the ingredients to formally define LSMs. The equations obtained in Sect.6, namely eqs.(30), (36) and (39), relate the chemical composition of the modified sun to the *present* values of the structural parameters $\delta P(r)$ and $\delta T(r)$, to the energy generation coefficient $\delta \epsilon(r)$ and to the free parameters ΔY_{ini} and δC . These relations can be inserted in eqs.(15) and in the integration conditions, eqs.(19) and (21), obtaining a linear system of ordinary differential equations that completely determines the physical and chemical properties of the modified sun. In this section, we give the equations in their final form.

The properties of the sun in the radiative region $(r \leq \overline{R}_b)$ are described by:

$$\frac{d\delta m}{dr} = \frac{1}{l_m} \left[\gamma_P \,\delta P + \gamma_T \,\delta T - \delta m + \gamma_Y \,\Delta Y_{\rm ini} + \gamma_\epsilon \,\delta\epsilon \right]
\frac{d\delta P}{dr} = \frac{1}{l_P} \left[(\gamma_P - 1) \,\delta P + \gamma_T \,\delta T + \delta m + \gamma_Y \,\Delta Y_{\rm ini} + \gamma_\epsilon \,\delta\epsilon \right]
\frac{d\delta l}{dr} = \frac{1}{l_l} \left[\beta'_P \,\delta P + \beta'_T \,\delta T - \delta l + \beta'_Y \,\Delta Y_{\rm ini} + \beta'_C \,\delta C + \beta'_\epsilon \,\delta\epsilon \right]
\frac{d\delta T}{dr} = \frac{1}{l_T} \left[\alpha'_P \,\delta P + \alpha'_T \,\delta T + \delta l + \alpha'_Y \,\Delta Y_{\rm ini} + \alpha'_C \,\delta C + \delta \kappa + \alpha'_\epsilon \,\delta\epsilon \right]$$
(41)

The coefficients γ_h which define the continuity and the hydrostatic equilibrium equation are given by:

$$\gamma_P = 1 - P_Y \xi_P \qquad \gamma_T = -1 + P_Y \xi_T \qquad \gamma_Y = -P_Y \xi_Y \qquad \gamma_\epsilon = -P_Y \xi_\epsilon \tag{42}$$

and are shown in Fig.5 as a function of the solar radius. The coefficients α'_h and β'_h which define the transport and the energy generation equation are given by:

$$\beta'_{P} = \beta_{P} + \beta_{Y}\xi_{P} \qquad \beta'_{T} = \beta_{T} + \beta_{Y}\xi_{T} \qquad \beta'_{Y} = \beta_{Y}\xi_{Y} + \beta_{Z}Q_{Y} \qquad \beta'_{C} = \beta_{Z}Q_{C} \qquad \beta'_{\epsilon} = 1 + \beta_{Y}\xi_{\epsilon}$$
$$\alpha'_{P} = \alpha_{P} + \alpha_{Y}\xi_{P} \qquad \alpha'_{T} = \alpha_{T} + \alpha_{Y}\xi_{T} \qquad \alpha'_{Y} = \alpha_{Y}\xi_{Y} + \alpha_{Z}Q_{Y} \qquad \alpha'_{C} = \alpha_{Z}Q_{c} \qquad \alpha'_{\epsilon} = \alpha_{\epsilon}\xi_{\epsilon} \quad (43)$$

and are shown in Fig.6.

The integration conditions at the center of the sun (r = 0) are given by:

$$\delta m = \gamma_{P,0} \,\delta P_0 + \gamma_{T,0} \,\delta T_0 + \gamma_{Y,0} \,\Delta Y_{\rm ini} + \gamma_{\epsilon,0} \,\delta \epsilon_0$$

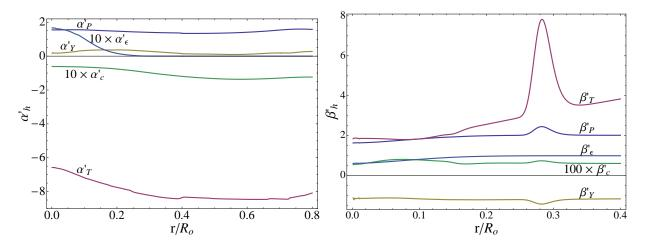


Figure 6: The coefficients $\alpha'_h(r)$ and $\beta'_h(r)$ which defines the energy transport and the energy conservation equation.

$$\begin{split} \delta P &= \delta P_0 \\ \delta T &= \delta T_0 \\ \delta l &= \beta'_{P,0} \,\delta P_0 + \beta'_{T,0} \,\delta T_0 + \beta'_{Y,0} \,\Delta Y_{\text{ini}} + \beta'_{C,0} \,\delta C + \beta'_{\epsilon,0} \,\delta \epsilon_0 \end{split}$$
(44)

where $\gamma_{P,0} = 1.167$, $\gamma_{T,0} = -0.254$, $\gamma_{Y,0} = 0.503$, $\gamma_{\epsilon,0} = 0.161$ and $\beta'_{P,0} = 1.647$, $\beta'_{T,0} = 1.884$, $\beta'_{C,0} = 0.006$, $\beta'_{Y,0} = -1.142$, $\beta'_{\epsilon,0} = 0.624$. By imposing these conditions, the solution is obtained as a linear function of the four parameters ΔY_{ini} , δC , δT_0 , δP_0 which are fixed by requiring that:

$$\delta m = -\overline{m}_{\text{conv}} \, \delta C$$

$$\delta P = \delta C$$

$$\delta T = A'_Y \, \Delta Y_{\text{ini}} + A'_C \, \delta C$$

$$\delta l = 0$$
(45)

at the convective boundary $(r = \overline{R}_b)$, where $A'_Y = -P_{Y,b}A_Y = 0.626$, $A'_C = -P_{Y,b}A_C = 0.025$ and $\overline{m}_{conv} = 0.0192$. The solution is, thus, univocally determined.

The chemical composition of the radiative region can be calculated by using rels.(30) and (39). The variation of the density profile $\delta\rho(r)$ in the radiative region can be obtained by the relation:

$$\delta\rho(r) = \gamma_P(r)\delta P(r) + \gamma_T(r)\delta T(r) + \gamma_Y(r)\Delta Y_{\rm ini} + \gamma_\epsilon(r)\delta\epsilon(r).$$
(46)

In the lower layers of the convective envelope the quantities $\delta P(r)$, $\delta T(r)$, $\delta \rho(r)$ are nearly constant (see sect.5), while the quantity $\delta m(r)$ gradually goes to zero, as it is expected being the total mass of the sun observationally determined. The surface chemical composition can be determined by using rel.(36). We recall that the variations of surface helium and metal abundances are related among each other, in such a way that the hydrogen-to-metal surface ratio is unchanged with respect to the SSM.

Finally, the variation of the convective radius is calculated by using rel.(12). We obtain:

$$\delta R_{\rm b} = \Gamma_Y \,\Delta Y_{\rm ini} + \Gamma_C \,\delta C + \Gamma_\kappa \,\delta \kappa_{\rm b} \tag{47}$$

where

$$\Gamma_Y = -\frac{A_Y}{\zeta_b} \left[-P_{Y,b} \left(\kappa_{T,b} - 4 \right) + \kappa_{Y,b} - \frac{\kappa_{Z,b}}{1 - \overline{Y}_b} \right] = 0.449$$

$$\Gamma_{C} = -\frac{A_{C}}{\zeta_{b}} \left[-P_{Y,b} \left(\kappa_{T,b} - 4 \right) + \kappa_{Y,b} - \frac{\kappa_{Z,b}}{1 - \overline{Y}_{b}} \right] - \frac{\kappa_{\rho,b} + 1}{\zeta_{b}} = -0.117$$

$$\Gamma_{\kappa} = -\frac{1}{\zeta_{b}} = -0.085$$
(48)

In the derivation of the above relation, we considered that $\delta l_{\rm b} = 0$, $\delta m_{\rm b} \simeq 0$ and we used eqs.(21) and (36).

8 Comparison with full non linear calculations

In oder to show the validity of the proposed approach, we consider four possible modifications of the standard input and we compare the results obtained by LSMs with those obtained by the full non linear solar model calculations. Three of the considered cases concern with opacity modifications that are generally described as:

$$\kappa(\rho, T, X_i) = F(T) \,\overline{\kappa}(\rho, T, X_i) \tag{49}$$

where $\overline{\kappa}(\rho, T, X_i)$ represent the standard value and F(T) is a suitable function of the temperature. Namely, we consider:

OPA1 - Overall rescaling of the opacity by a constant factor $F(T) \equiv 1.1$. This clearly corresponds to introduce the opacity variation:

$$\delta\kappa(r) \equiv 0.1$$

in eqs.(41) for LSM calculations.

OPA2 - Smooth decrease of the opacity at the center of the sun described by the function:

$$F(T) = 1 + \frac{A}{1 + \exp\left[\frac{T_{c} - T}{fT_{c}}\right]}$$

where A = -0.1, $T_c = 9.4 \times 10^6$ K, f = 0.1. In our approach this correspond to a variation $\delta k(r)$ along the solar profile given by:

$$\delta\kappa(r) = \frac{A}{1 + \exp\left[\frac{T_{\rm c} - \overline{T}(r)}{fT_{\rm c}}\right]}$$

where $\overline{T}(r)$ is the temperature profile predicted by the SSM (see left panel of Fig.7).

OPA3 - Sharp increase of the opacity at the bottom of the convective envelope described by assuming F(T) = 1.1 for $T \le 5 \times 10^6$ K (and F(T) = 1 otherwise). In our approach, this corresponds to:

$$\delta\kappa(r) = 0.1$$
 if $\overline{T}(r) \le 5 \times 10^6 \,\mathrm{K}$
 $\delta\kappa(r) = 0$ otherwise

The above inequality can be rewritten in terms of a condition on the distance from the center of the sun obtaining $\delta\kappa(r) = 0.1$ for $r \ge 0.4R_{\odot}$ (and $\delta\kappa(r) = 0$ otherwise).

The fourth studied case concerns with modification of energy generation in the sun. More precisely, we consider:

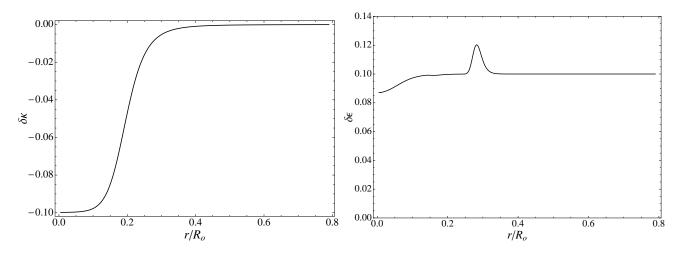


Figure 7: Left panel: The variation of the opacity profile $\delta \kappa(r)$ corresponding to the OPA2 case. Right Panel: The variation energy generation profile $\delta \epsilon(r)$ corresponding to the Spp case.

Spp - Increase of the astrophysical factor S_{pp} of the $p + p \rightarrow d + e^+ + \nu_e$ reaction by +10%. In order to introduce this effect in LSM calculations, we consider the following variation of the energy generation profile:

$$\delta\epsilon(r) = \epsilon_{S_{\rm pp}}(r) \ \delta S_{\rm pp} \tag{50}$$

where

$$\epsilon_{S_{\rm pp}}(r) = \frac{\partial \ln \epsilon}{\partial \ln S_{\rm pp}} |_{\rm SSM} \tag{51}$$

and $\delta S_{\rm pp} = 0.1$. The function $\delta \epsilon(r)$ obtained in this way is shown in the right panel of Fig.7. The bump at $r \simeq 0.28 R_{\odot}$ is due to the out-of-equilibrium behaviour of helium-3.

8.1 Physical and helioseismic properties of the sun

In Fig.8 we show with solid lines the physical properties of LSMs, obtained by solving the linear system of eqs.(41), and with dotted lines the results obtained by the "standard" non-linear solar model (SM) calculations¹⁰. The four panels corresponds to the input modifications introduced in the previous section. We use different colors to show the variations of pressure (red), temperature (black), mass (blue) and luminosity (green) as a function of the solar radius.

We see that a very good agreement exists between LSM and non-linear SM results. To be more quantitative, the response of the sun to the input modifications is reproduced at the 10% level or better, in all the considered cases. It is important to note that all the relevant features of the $\delta h(r)$ are obtained, indicating that the major effects are correctly implemented in our approach. The small differences between LSMs and non-linear SMs, typically more evident just below the convective region and/or at the center of the sun, basically reflects the accuracy of the assumptions which have been used to estimate the variation of the chemical composition of the present sun. In the OPA1 case, a disagreement exists in the $\delta l(r)$ behaviour at the center of the sun. This difference, which has no

¹⁰The term "standard" is used here to refer to the conventional way of calculating solar models, see sect.2. For the sake of precision, we use the acronym "SM" to refer to these models. This is done to avoid confusion with the Standard Solar Model (SSM) which is intended as our best possible model of the sun, i.e. the model calculated in the conventional way and, moreover, by using the best possible choice for the input parameters.

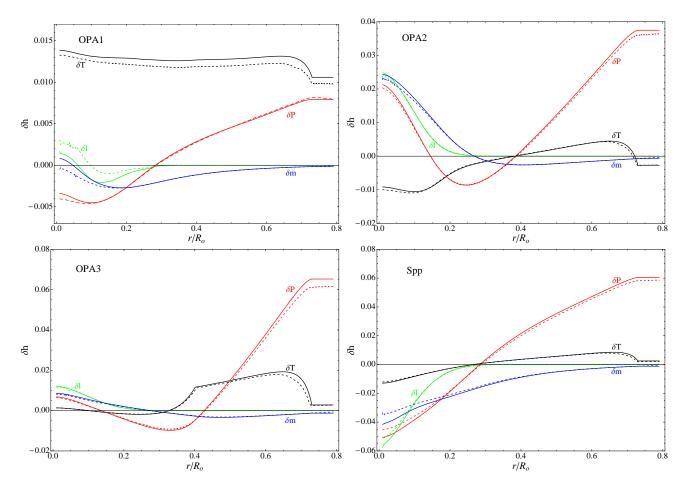


Figure 8: Comparison between the physical properties of the sun predicted by LSM (solid lines) and by "standard" non-linear SM (dashed lines). In different colors we show the variations of pressure (red), temperature (black), mass (blue) and luminosity (green) as a function of the solar radius.

observable consequences, is mainly due to non linear effects. One should note, in this respect, that the constant 10% increase of the radiative opacity induces variations of temperature and pressure which are at the ~ 1% level and a much smaller variation of $\delta l(r)$ (at the 0.1% level). In this situation, cancellations between different first-order competing contributions may occur.

In Tab.1, we present the variations of the initial abundances and of the photospheric chemical composition obtained by using rels.(39) and (36). Moreover, we show the variation of the convective radius $\delta R_{\rm b}$ calculated according to eq.(47). Finally, in Fig.9 we present the variations of the density profile $\delta \rho(r)$ calculated according to eq.(46) and the variation of the squared isothermal sound speed $u = P/\rho$ given by:

$$\delta u(r) = \delta P(r) - \delta \rho(r) \,. \tag{52}$$

We see that LSMs reproduces the results obtained by "standard" calculations with a very good accuracy. In particular, the variations of the helioseismic observables are obtained within 10% or better (unless they are extremely small). All this shows that our approach is sufficiently accurate to use LSMs as tool to investigate the origin of the present discrepancy with helioseismic data. In a separated paper, we will use LSMs to analyze the role of opacity and metals in the sun [26].

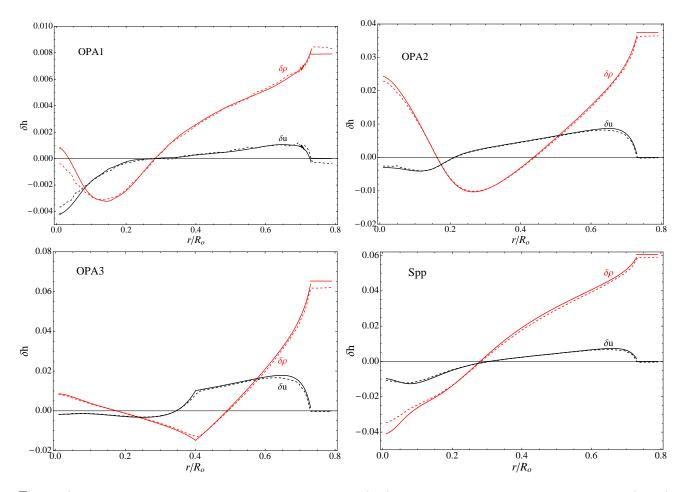


Figure 9: Comparison between the variations of density (red) and of squared isothermal sound speed (black) predicted by LSM (solid lines) and by "standard" non-linear SM (dashed lines).

8.2 Neutrino Fluxes

As a final application, we calculate the solar neutrino fluxes predicted by LSMs and we compare them with those obtained by using "standard" non-linear SM calculations. The flux Φ_{ν} of solar neutrinos can be expressed as:

$$\Phi_{\nu} = \frac{1}{D^2} \int dr \ r^2 \rho(r) \, n_{\nu}(r) \tag{53}$$

where D is the sun-earth distance, $n_{\nu}(r)$ is the total number of neutrinos produced per unit time and unit mass in the sun and the index $\nu = \text{pp}, \text{B}, \text{Be}, \text{N}, \text{O}$ labels the neutrino producing reaction according to commonly adopted notations. If we expand to first order, the relative variation of the flux $\delta \Phi_{\nu}$ can be expressed as:

$$\delta \Phi_{\nu} = \frac{1}{\overline{\Phi}_{\nu}} \int dr \ (r/D)^2 \,\overline{\rho}(r) \,\overline{n}_{\nu}(r) \times [n_{\nu,\rho}(r) \,\delta\rho(r) + n_{\nu,T}(r) \,\delta T(r) n_{\nu,Y}(r) \,\Delta Y(r) + n_{\nu,Z}(r) \,\delta Z(r) + n_{\nu,\mathrm{Spp}}(r) \,\delta S_{\mathrm{pp}}]$$
(54)

where $\overline{\Phi}_{\nu}$ is the SSM value and:

$$n_{\nu,\rho}(r) = \left. \frac{\partial \ln n_{\nu}}{\partial \ln \rho} \right|_{\text{SSM}} + 1$$

	OPA1		OPA2		OPA3		Spp	
	\mathbf{SM}	LSM	SM	LSM	SM	LSM	SM	LSM
$\Delta Y_{\rm ini}$	0.016	0.017	-0.0056	-0.0058	0.0021	0.0019	0.0015	0.0016
$\delta Z_{ m ini}$	-0.018	-0.016	0.000	-0.001	-0.012	-0.012	-0.010	-0.011
$\Delta Y_{\rm b}$	0.014	0.014	-0.0037	-0.0036	0.0038	0.0038	0.0031	0.0034
$\delta Z_{ m b}$	-0.018	-0.018	0.0049	0.0047	-0.0050	-0.0049	-0.0040	-0.0044
$\delta R_{ m b}$	-0.0020	-0.0020	-0.0067	-0.0070	-0.014	-0.015	-0.0058	-0.0064
$\delta\Phi_{ m pp}$	-0.011	-0.010	0.0045	0.0052	-0.0020	-0.0011	0.0090	0.0092
$\delta\Phi_{ m Be}$	0.13	0.13	-0.067	-0.064	0.017	0.016	-0.11	-0.11
$\delta\Phi_{ m B}$	0.27	0.27	-0.17	-0.17	0.029	0.028	-0.27	-0.28
$\delta\Phi_{ m N}$	0.14	0.14	-0.10	-0.094	0.003	0.004	-0.21	-0.22
$\delta\Phi_{\rm O}$	0.21	0.22	-0.14	-0.14	0.012	0.012	-0.29	-0.31

Table 1: Comparison between the predictions of LSM and "standard" non-linear SM for the initial and surface chemical abundances, the convective radius and the solar neutrino fluxes. Note that the absolute variations are reported for Helium, whereas the relative variations are shown for all the other quantities.

$$n_{\nu,\mathrm{T}}(r) = \frac{\partial \ln n_{\nu}}{\partial \ln T} \Big|_{\mathrm{SSM}}$$

$$n_{\nu,Z}(r) = \frac{\partial \ln n_{\nu}}{\partial \ln Z} \Big|_{\mathrm{SSM}}$$

$$n_{\nu,Y}(r) = \frac{\partial \ln n_{\nu}}{\partial Y} \Big|_{\mathrm{SSM}}$$

$$n_{\nu,\mathrm{Spp}}(r) = \frac{\partial \ln n_{\nu}}{\partial \ln S_{\mathrm{pp}}} \Big|_{\mathrm{SSM}}$$
(55)

The derivatives $n_{\nu,j}(r)$ have been calculated numerically by assuming that the abundances of secondary elements (helium-3, carbon-12 and nitrogen-14) can be estimated as it is described in appendix A. The symbol $|_{\text{SSM}}$ indicates that we calculate the derivatives along the density, temperature and chemical composition profiles predicted by the SSM.

The term $n_{\nu,\text{Spp}}(r) \,\delta S_{\text{pp}}$ is introduced to describe the effects of a variation of S_{pp} on the rates of neutrino producing reactions. It clearly holds $n_{\text{pp},\text{Spp}}(r) \equiv 1$, since the pp-neutrinos are produced by $p + p \rightarrow d + e^+ + \nu_e$. Boron and Beryllium neutrinos are influenced by S_{pp} , because this parameter determines the helium-3 production rate (through deuterium) and, thus, also the rate of ${}^{3}\text{He} + {}^{4}\text{He} \rightarrow {}^{7}\text{Be} + \gamma$ reaction. As a consequence, we have:

$$n_{\rm Be,Spp}(r) = n_{\rm B,Spp}(r) = \left. \frac{\partial \ln X_3}{\partial \ln S_{\rm pp}} \right|_{\rm SSM}$$
(56)

where X_3 is the helium-3 abundance. The CN-cycle efficiency, instead, does not depend on the value of $S_{\rm pp}$ and, thus, we have $n_{\rm N,Spp}(r) = n_{\rm O,pp}(r) \equiv 0$.

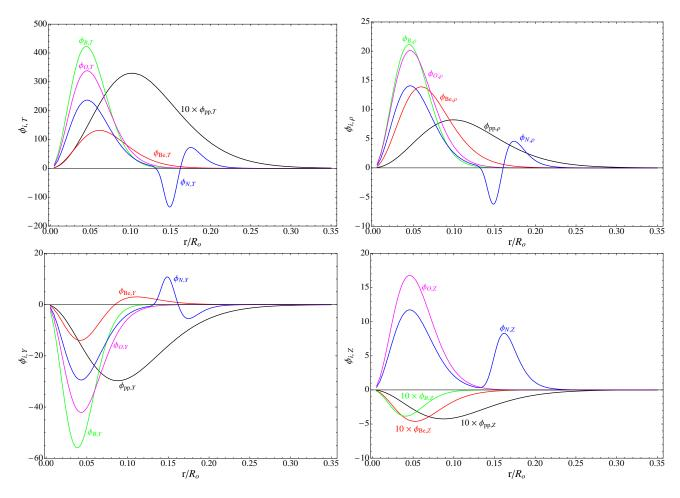


Figure 10: The functions $\phi_{\nu,j}(r)$ defined by eq.(58).

It is useful to recast eq.(54) in the form:

$$\delta\Phi_{\nu} = \int dr \left[\phi_{\nu,\rho}(r)\,\delta\rho(r) + \phi_{\nu,T}(r)\,\delta T(r) + \phi_{\nu,Y}(r)\,\Delta Y(r) + \phi_{\nu,Z}(r)\,\delta Z(r) + \phi_{\nu,\mathrm{Spp}}(r)\,\delta S_{\mathrm{pp}}\right] \tag{57}$$

where:

$$\phi_{\nu,j}(r) = \frac{r^2 \,\overline{\rho}(r) \,\overline{n}_{\nu}(r) \,n_{\nu,j}(r)}{\int dr \,r^2 \,\overline{\rho}(r) \,\overline{n}_{\nu}(r)} \tag{58}$$

The functions $\phi_{\nu,j}(r)$ are displayed in Fig.10. They show explicitly the well-known fact that the boron, beryllium and CNO neutrinos are produced in a more internal region with respect to pp-neutrinos and that they more strongly depend on temperature. The complicated behaviour of the functions $\Phi_{N,j}(r)$ at $r \simeq 0.15R_{\odot}$ is due to the out-of-equilibrium behaviour of carbon-12 abundance. The *N*-neutrinos originate, in fact, from the decay of ¹³N, which is produced by ¹²C + $p \rightarrow$ ¹³ N + γ reaction. The sun was born with a relatively large amount of carbon-12, which has been converted by CN-cycle into nitrogen-14 in the more internal regions. The ¹²C abundance is, thus, larger where CN-cycle is less effective and, as a consequence, a non negligible production of *N*-neutrinos occurs at relatively large radii, where equilibrium conditions do not hold.

In Tab.1, we compare the LSM results, i.e. the values $\delta \Phi_{\nu}$ obtained by applying eq.(57) to the solutions of eqs.(41), with the results obtained from "standard" calculations. We see that an excellent

agreement exists, for all the cases considered in this paper.¹¹ All this show that our approach can be used as a tool to investigate the dependence of the solar neutrino fluxes on the input parameters adopted in SSM construction.

9 Conclusions

We have proposed a new approach to study the properties of the sun which is based on the following points:

i) We have considered small variations of the physical and chemical properties of the sun with respect to Standard Solar Model predictions and we have linearized the stellar equilibrium equations to relate them to the properties of the solar plasma (see sects.3,4,5);

ii) We have derived simple relations which allow to estimate the (variation of) the present solar composition from the (variation of) the nuclear reaction rates and elemental diffusion efficiency in the present sun (see sect.6).

As a final result, we have obtained a linear system of ordinary differential equations (see sect.7) which can be easily solved and that completely determine the physical and chemical properties of the "perturbed" sun.

In order to show the validity of our approach, we have considered four possible modifications of the input parameters (opacity and energy generation profiles) and we have compared the results of our Linear Solar Models with those obtained by "standard" methods for solar model calculations (see sect.8). A very good agreement is achieved for all the structural parameters (mass, luminosity, temperature, pressure, etc.) and for all the helioseismic and solar neutrino observables.

We believe that our approach can complement the traditional method for solar model calculations, allowing to investigate in a more efficient and transparent way the role of the different parameters and assumptions. In particular, it could be useful to study the origin of the present discrepancy between SSM results and helioseismic data.

Acknowledgment

We thank A. Formicola from LUNA collaboration for providing us useful information about nuclear cross sections and G. Fiorentini for comments and discussions. We are extremely grateful to S. Degl'Innocenti and to the other members of the Astrophysics group of University of Pisa for very useful discussions, for providing us updated opacity tables, for reading the manuscript and for fruitful collaboration.

¹¹It is remarkable the fact that all the neutrino fluxes are correctly reproduced, even in the cases in which some compensations occur. See e.g. the OPA3 case, in which a very small value for $\delta \Phi_N$ flux is obtained (with respect to the other fluxes), as a consequence of the peculiar behaviour of the $\Phi_{N,j}(r)$ functions.

A: The abundance of secondary elements

Secondary elements are those elements which are both created and destroyed in a reaction chain or in a reaction cycle. The relevant secondary elements to understand energy and neutrino production in the sun are ${}^{3}\text{He}$, ${}^{12}\text{C}$ and ${}^{14}\text{N}$.

A1: The ³He abundance

The evolution of helium-3 abundance, X_3 , is described by the equation¹²:

$$\frac{\partial X_3}{\partial t} = \frac{3\rho}{m_u} \left[\frac{X^2}{2} \langle \sigma v \rangle_{\rm pp} - \frac{X_3^2}{9} \langle \sigma v \rangle_{33} - \frac{X_3 Y}{12} \langle \sigma v \rangle_{34} \right] \tag{59}$$

where $\langle \sigma v \rangle_{\rm pp}$ is the reaction rate per particle pair of the $p + p \rightarrow d + e^+ + \nu_e$ reaction, while $\langle \sigma v \rangle_{33}$ and $\langle \sigma v \rangle_{34}$ refer to ${}^{3}{\rm He} + {}^{3}{\rm He} \rightarrow {}^{4}{\rm He} + 2p$ and ${}^{3}{\rm He} + {}^{4}{\rm He} \rightarrow {}^{7}{\rm Be} + \gamma$ reactions, respectively. In the most internal region ($r \leq 0.25R_{\odot}$), the rates of these reactions are fast with respect to the sun evolutionary times and equilibrium is achieved:

$$X_{3,\text{eq}} = \frac{3Y}{8} \frac{\langle \sigma v \rangle_{34}}{\langle \sigma v \rangle_{33}} \left[-1 + \sqrt{1 + 32\left(\frac{X}{Y}\right)^2 \frac{\langle \sigma v \rangle_{33} \langle \sigma v \rangle_{\text{pp}}}{\langle \sigma v \rangle_{34}^2}} \right]$$
(60)

In the outer regions $(R \ge 0.2R_{\odot})$, we can neglect the contribution from ³He +⁴ He \rightarrow ⁷ Be + γ and we obtain:

$$\frac{\partial X_3}{\partial t} = \mathcal{C}_3 - \mathcal{D}_3 X_3^2 \tag{61}$$

where $C_3 = (3 X^2 \rho \langle \sigma v \rangle_{\rm pp})/(2 m_u)$ and $\mathcal{D}_3 = (\rho \langle \sigma v \rangle_{33})/(3 m_u)$. If we assume that the factors \mathcal{D}_3 e C_3 are approximately constant over the time scale $\tau_3 = C_3^{-1}$ during which ³He is produced, the above equation can be explicitly solved. We obtain:

$$X_3 = X_{3,\text{eq}} \tanh\left[\frac{X_{3,\text{max}}}{X_{3,\text{eq}}}\right]$$
(62)

where $X_{3,\max} = C_3 t$ represents the helium-3 abundance which would have been produced in the integration time t if we had neglected the ³He destruction processes (and we implicitly assumed that the helium-3 initial abundance is negligible).

In this work, we need to calculate the helium-3 response to a generic modification of the solar properties. We use the following approach. We calculate the ³He equilibrium value in a generic solar model by using eq.(60). We assume that eq.(62) is valid at each point of the sun and we estimate the value $\overline{X}_{3,\max}$ in the SSM by inverting it (and by using the SSM-abundance \overline{X}_3). Then, we calculate the value of $X_{3,\max}$ in the modified solar model by considering that $X_{3,\max}$ scales as $X_{3,\max} \propto X^2 \rho S_{pp}$. Finally, we calculate the value of X_3 in the modified sun by using eq.(62) with the modified values for $X_{3,eq}$ and $X_{3,\max}$. The obtained results reproduce with very good accuracy the variation of the ³He abundances in all the cases considered in this paper.

¹²We assume that deuterium is at equilibrium, i.e. deuterium production and destruction rates are equal.

A2: The ¹²C and ¹⁴N abundances

The evolution of carbon-12 and nitrogen-14 abundances, indicated with X_{12} and X_{14} respectively, is described by the equations¹³:

$$\frac{\partial X_{12}}{\partial t} = \frac{12\rho}{m_u} \left[\frac{X X_{14}}{14} \langle \sigma v \rangle_{1,14} - \frac{X X_{12}}{12} \langle \sigma v \rangle_{1,12} \right]$$

$$\frac{\partial X_{14}}{\partial t} = \frac{14\rho}{m_u} \left[\frac{X X_{12}}{12} \langle \sigma v \rangle_{1,12} - \frac{X X_{14}}{14} \langle \sigma v \rangle_{1,14} \right]$$
(63)

where $\langle \sigma v \rangle_{1,12}$ and $\langle \sigma v \rangle_{1,14}$ are the reaction rates per particle pair of ${}^{12}\text{C} + p \rightarrow {}^{13}\text{N} + \gamma$ and ${}^{14}\text{N} + p \rightarrow {}^{15}\text{O} + \gamma$, respectively. It is useful to rewrite these equations in terms of the variables $\eta = X_{14}/14 - X_{12}/12$ and $N = X_{12}/12 + X_{14}/14$. We obtain:

$$\frac{\partial \eta}{\partial t} = C_{\eta} N - \mathcal{D}_{\eta} \eta$$

$$\frac{\partial N}{\partial t} = 0$$
(64)

where $C_{\eta} = \rho X(\langle \sigma v \rangle_{1,12} - \langle \sigma v \rangle_{1,14})/m_u$ and $\mathcal{D}_{\eta} = \rho X(\langle \sigma v \rangle_{1,14} + \langle \sigma v \rangle_{1,12})/m_u$. From the above equations, we see that N is constant and that the equilibrium value for η is given by:

$$\eta_{\rm eq} = N \, \frac{\langle \sigma v \rangle_{1,12} - \langle \sigma v \rangle_{1,14}}{\langle \sigma v \rangle_{1,12} + \langle \sigma v \rangle_{1,14}} \,. \tag{65}$$

In the assumption that the coefficients C_{η} and D_{η} are approximately constant over the time scale $\tau_{\eta} = 1/(C_{\eta} N)$, the solution for η can be explicitly calculated, obtaining

$$\eta = \eta_{\rm eq} + (\eta_0 - \eta_{\rm eq}) \exp\left(-\frac{\eta_{\rm max}}{\eta_{\rm eq}}\right)$$
(66)

where η_0 is the initial value and $\eta_{\text{max}} = C N t$ represents the η value which would have been obtained in the integration time t if we had neglected the "destruction" term in eq.(64).

In analogy to what was done for helium-3, we use the following approach to calculate the response of carbon-12 and nitrogen-14 to a generic modification of the solar properties. We calculate the η_{eq} value in a generic solar model by using eq.(65). We assume that eq.(66) is valid at each point of the sun and we estimate the value $\overline{\eta}_{max}$ in the SSM by inverting it (and using the SSM-values $\overline{\eta}$ and $\overline{\eta}_0$). Then, we calculate the value of η_{max} in the modified sun by considering that it scales as $\eta_{max} \propto N \rho X (\langle \sigma v \rangle_{1,12} - \langle \sigma v \rangle_{1,14})$. Finally, we calculate η in the modified solar model by using eq.(66) with the new values for η_{eq} , η_{max} and η_0 . The carbon-12 and nitrogen-14 abundances can be calculated from η and N by the simple relations:

$$X_{12} = 6(N - \eta) X_{14} = 7(N + \eta)$$
(67)

The obtained results reproduce with very good accuracy the results obtained by full numerical calculations in all the cases considered in this paper.

¹³We neglect the NO-cycle, which is largely sub-dominant with respect to the CN-cycle in the sun.

B: Derivation of eq.(35)

The effect of elemental diffusion on the convective envelope chemical composition can be estimated from:

$$\delta D_{i,\mathrm{b}} = \delta \omega_i - \delta H \tag{68}$$

where δH is the relative variation of the convective envelope effective thickness, while $\delta \omega_i$ is the relative variation of the diffusion velocity of the *i*-element at the bottom of the convective region. One should note that the quantity $\delta \omega_i$ is defined as:

$$\delta\omega_i = \frac{\omega_i(R_{\rm b}) - \overline{\omega}_i(\overline{R}_{\rm b})}{\overline{\omega}_i(\overline{R}_{\rm b})} \tag{69}$$

and, thus, involves the difference between the diffusion velocities evaluated at two different points. By taking into account the expression for ω_i given in eq.(33) and by considering that $\partial \ln P/\partial r \simeq -(G_{\rm N}M_{\odot}/R_{\rm b}^2)(\rho/P)$ at $r = R_{\rm b}$, we obtain:

$$\delta\omega_i = \frac{5}{2} \frac{T(R_{\rm b}) - \overline{T}(\overline{R}_{\rm b})}{\overline{T}(\overline{R}_{\rm b})} - \frac{P(R_{\rm b}) - \overline{P}(\overline{R}_{\rm b})}{\overline{P}(\overline{R}_{\rm b})} - 2\,\delta R_{\rm b} + \frac{d\ln A_{\rm tot,i}}{dY}\,\Delta Y_{\rm b} \tag{70}$$

where $A_{\text{tot},i} = A_{P,i} + \nabla_{\text{ad}} A_{T,i}$. This can be rewritten as:

$$\delta\omega_{i} = \frac{5}{2}\delta T_{b} - \delta P_{b} - 2\,\delta R_{b} + \frac{d\ln A_{\text{tot,i}}}{dY}\,\Delta Y_{b} + \left[\frac{5}{2}\frac{\partial\ln\overline{T}(\overline{R}_{b})}{\partial\ln r} - \frac{\partial\ln\overline{P}(\overline{R}_{b})}{\partial\ln r}\right]\delta R_{b}$$
(71)

where, according to the notation convention adopted in this paper, we have indicated with $\delta T_{\rm b} = [T(\overline{R}_{\rm b}) - \overline{T}(\overline{R}_{\rm b})]/\overline{T}(\overline{R}_{\rm b})$ and $\delta P_{\rm b} = [P(\overline{R}_{\rm b}) - \overline{P}(\overline{R}_{\rm b})]/\overline{P}(\overline{R}_{\rm b})$.¹⁴ We note that the last term in the above equation can be neglected since $\partial \ln T / \partial \ln P = \nabla_{\rm ad} \simeq 2/5$ at the bottom of the convective region.

The effective thickness of the convective envelope is defined by the condition $H = M_{\rm conv}/(4\pi R_{\rm b}^2 \rho_{\rm b})$. The relative variation δH is thus given by

$$\delta H = \delta M_{\rm conv} - 2\delta R_{\rm b} - \delta \rho_{\rm b} - \frac{\partial \ln \rho(R_{\rm b})}{\partial \ln r} \,\delta R_{\rm b} \tag{72}$$

If we consider that $M_{\text{conv}} = \int_{R_{\text{b}}} dr \ 4\pi r^2 \rho(r)$ and that $\delta \rho(r)$ is approximately constant in the convective region, we obtain:

$$\delta M_{\rm conv} = \delta \rho_{\rm b} - \frac{\overline{R_{\rm b}}}{\overline{H}} \,\delta R_{\rm b} \tag{73}$$

By using this relation and taking into account eqs.(72) and (71), we arrive at the expression:

$$\delta D_{i,b} = \frac{5}{2} \,\delta T_{b} - \delta P_{b} + \frac{d\ln A_{\text{tot},i}}{dY} \,\Delta Y_{b} + \left[\frac{\partial \ln \rho(\overline{R}_{b})}{\partial \ln r} + \frac{\overline{R}_{b}}{\overline{H}}\right] \delta R_{b} \tag{74}$$

Finally, by using the expression for $\delta R_{\rm b}$ given in eq.(12) (with $\delta m_{\rm b} = 0$ and $\delta l_{\rm b} = 0$) and by taking advantage of the integration conditions at the bottom of the convective region expressed by eqs.(21), we obtain the final relations:

$$\delta D_{Y,b} = \Gamma_Y \, \delta T_b + \Gamma_P \, \delta P_b + \Gamma_\kappa \, \delta \kappa_b$$

$$\delta D_{Z,b} = \Gamma_Z \, \delta T_b + \Gamma_P \, \delta P_b + \Gamma_\kappa \, \delta \kappa_b$$
(75)

¹⁴We assumed that $\partial \ln T(R_{\rm b})/\partial \ln r \simeq \partial \ln \overline{T}(\overline{R}_{\rm b})/\partial \ln r$ and $\partial \ln P(R_{\rm b})/\partial \ln r \simeq \partial \ln \overline{P}(\overline{R}_{\rm b})/\partial \ln r$.

where $\Gamma_Y = 2.05$, $\Gamma_Z = 2.73$, $\Gamma_P = -1.10$ and $\Gamma_{\kappa} = -0.06$ and we assumed that all metals have the same diffusion velocity as iron. In the calculations presented in this paper, we neglect for simplicity the terms proportional to $\delta \kappa_b$ which generally give a very small contribution.

References

- R. Davis Jr., D.S. Harmer and K.C. Hoffman, Phys. Rev. Lett. 20 (1968) 1205; B.R. Cleveland et al Ap.J. 496 (1998) 505.
- [2] GALLEX coll. Phys. Lett. B. 447 (1999) 127.
- [3] SAGE coll., Phys. Rev. Lett. 83 (1999) 4686.
- [4] GNO Collaboration Phys.Lett. B 616 (2005) 174.
- [5] K.S. Hirata et al. Phys. Rev. Lett. 63 (1989) 16.
- [6] Super-Kamiokande coll., Phys.Rev.D 78 (2008) 032002.
- [7] J.N. Bahcall, Neutrino Astrophysics, Cambridge University Press, Cambridge 1989
- [8] SNO cool. Phys. Rev. Lett.89 (2002) 011301.
- [9] SNO coll. Phys. Rev. Lett.101 (2008) 111301.
- [10] A.M. Serenelli, arXiv:0910.3690v1
- [11] G. L. Fogli, E. Lisi, D. Montanino and A. Palazzo, Phys. Rev. D 64 (2001) 093007.
- [12] SNO coll. Phys. Rev. Lett.87 (2001) 071301.
- [13] F. L. Villante, G. Fiorentini and E. Lisi, Phys. Rev. D 59 (1999) 013006.
- [14] G. L. Fogli, E. Lisi, A. Marrone, D. Montanino, A. Palazzo and A. M. Rotunno, Phys. Rev. D 67 (2003) 073002
- [15] KamLAND Collaboration, Phys. Rev. Lett. 90 (2003) 021802.
- S. Degl'Innocenti, W.A. Dziembowski, G. Fiorentini, B. Ricci, Astrop. Phys. 7 (1997) 77-95.
 D.O. Gough et al., Science 272 (1996) 1296
- [17] S. Basu and H. M. Antia, Phys. Rept. 457 (2008) 217
- B. Ricci, F.L. Villante, Phys. Lett. B 549 (2002) 20.
 G. Fiorentini, B. Ricci, F.L. Villante, Phys.Lett. B503 (2001) 121.
 A. Bottino, G. Fiorentini, N. Fornengo, B. Ricci, S. Scopel and F. L. Villante, Phys. Rev. D 66 (2002) 053005.
- [19] KamLAND Collaboration, Phys.Rev.Lett.100 (2008), 221803.
- [20] Borexino coll. Phys. Rev. Lett. 101 (2008) 091302.
- [21] SNO+ Collaboration, Prog.Part.Nucl.Phys. 57 (2006) 150.
- [22] M. Asplund, N. Grevesse and A.J. Sauval, Astronomical Society of the Pacific Conference Series 336 (2005) 25, T.G. Barnes and F.N. Bash editors.
- [23] M. Asplund, N. Grevesse, A.J. Sauval and P. Scott, Ann. Rev. Astr. Astroph. 47 (2009) 481.
- [24] N. Grevesse and A.J. Sauval, Space Science Rev. 85 (1998) 161.

- [25] J.N. Bahcall et al. Astrophys.J. 618 (2005) 1049.
- [26] F.L. Villante et al. in preparation (2009)
- [27] R. Kippenhahn and A. Weigert, Stellar Structure and Evolution, Springer-Verlag, Berlin Heidelberg New York 1991.
- [28] V. Castellani et al, Phys. Rep. 281 (1997) 309
- [29] J.N. Bahcall and M.H. Pinsonneault, Rev. Mod. Phys. 67 (1995) 781.
- [30] J.N. Bahcall et al, Astrophys. J. 614 (2004) 464.
- [31] C.W.Allen Astrophysical Quantities, The Athlone Press, University of London, London 1976.
- [32] A. Chieffo and O. Straniero, ApJ Suppl. 17 (1989) 47; F. Ciacio, S. Degl'Innocenti and B. Ricci, Astr. Astroph. Suppl. 123 (1997) 449
- [33] F. J. Rogers, F. J. Swenson, and C. A. Iglesias, Astrophys. J. 456, 902 (1996); http://physci.llnl.gov/opal/pub/eos
- [34] C. A. Iglesias and F. J. Rogers, Astrophys. J. 464, 943 (1996); http://physci.llnl.gov/Research/OPAL/opal.html
- [35] Ferguson et al., Astrophys. J. 623 (2005) 585; http://webs.wichita.edu/physics/opacity/
- [36] S. Cassisi, A. Y. Potekhin, A. Pietrinferni, M. Catelan, M. Salaris, Astrophys. J. 661 (2007) 1094. http://www.ioffe.rssi.ru/astro/conduct/
- [37] M. Salaris et al. ApJ. 414 (1993) 589.
- [38] C. Angulo et al (NACRE coll.), Nucl. Phys. A 656 (1999) 3.
- [39] M. Marta et al (LUNA coll.), Phys. Rev. C 022802(R) (2008).
- [40] H. Costantini et al (LUNA coll.), Nucl. Phys. A 814 (2008) 144.
- [41] A.R. Junghans et al. Phys. Rev. C 68 (2003) 065803.
- [42] E.G. Adelberger et al. Rev. Mod. Phys. 70 (1998) 1265
- [43] L.H. Aller and S. Chapman, Astrophys. J. 132 (1960) 461
- [44] A.A. Thoul, J.N. Bahcall and A. Loeb, ApJ 421 (1994) 828