An analysis of the timing irregularities for 366 pulsars

G. Hobbs,¹ A. G. Lyne² & M. Kramer² ¹ Australia Telescope National Facility, CSIRO, PO Box 76, Epping NSW 1710, Australia

² University of Manchester, Jodrell Bank Observatory, Macclesfield, Cheshire SK11 9DL

ABSTRACT

We provide an analysis of timing irregularities observed for 366 pulsars. Observations were obtained using the 76-m Lovell radio telescope at the Jodrell Bank Observatory over the past 36 years. These data sets have allowed us to carry out the first large-scale analysis of pulsar timing noise over time scales of > 10 yr, with multiple observing frequencies and for a large sample of pulsars. Our sample includes both normal and recycled pulsars. The timing residuals for the pulsars with the smallest characteristic ages are shown to be dominated by the recovery from glitch events, whereas the timing irregularities seen for older pulsars are quasi-periodic. We emphasise that previous models that explained timing residuals as a low-frequency noise process are not consistent with observation.

Key words: pulsars: general

INTRODUCTION

The Jodrell Bank data archive of pulsar observations contains over 6000 years of pulsar rotational history. The pulsar timing method (for a general overview see Lorimer & Kramer 2005, Lyne & Graham-Smith 2004 or Manchester & Taylor 1977. Details are provided in Edwards et al. 2006) allows the observed pulse times of arrival (TOAs) to be compared with a model of the pulsar's astrometric, orbital and rotational parameters. The differences between the predicted arrival times and the actual arrival times are known as the pulsar "timing residuals". For a perfect model the timing residuals would be dominated by measurement errors and have a "white" spectrum. Any features observed in the timing residuals indicate the presence of unmodelled effects which may include calibration errors, orbital companions or spin-down irregularities. There are two main types of irregularity, namely "glitches" which are sudden increases in rotation rate followed by a period of relaxation, and "timing noise", which consists of low-frequency structures.

A more complete understanding of pulsar timing noise will lead to many important results. For instance, explaining the cause of timing noise and glitches may also allow us to relate these phenomena and hence provide an insight into the interior structure of neutron stars. Pulsar timing array projects are being developed around the world with the aim of detecting gravitational waves by looking for irregularities in the timing of millisecond pulsars (see e.g. Hobbs 2005 and references therein). A stochastic background formed by coalescing supermassive binary black hole systems will induce signatures in the timing residuals with amplitudes of

approximately 100 ns. If the intrinsic timing noise for millisecond pulsars is at a higher level then it becomes more difficult to extract the gravitational wave signal from the observations.

In this paper we study the timing noise in the residuals of 366 pulsars that have been regularly observed over the past 10 to 36 years. The basic observational parameters for the pulsars in our sample were provided by Hobbs et al. (2004); hereafter H04. These timing ephemerides included the pulsar positions, rotational frequencies and their first two derivatives, dispersion measures and their derivatives and proper motions. The proper motions were subsequently updated with more recent observations, combined with other measurements of pulsar proper motions available from the literature and analysed by Hobbs et al. (2005). This work allowed us to present a new velocity distribution for the pulsar population.

In order to obtain the precise spin and astrometric parameters presented in H04, it was necessary to remove the low-frequency timing noise. This pre-whitening procedure was undertaken using a simple high-pass filter where harmonically related sinusoids were fitted to the residuals and the lowest frequency waves subtracted. The low-frequency noise was not subsequently studied in the previous papers. In this paper, we address the properties of this timing noise.

Low-frequency structures previously observed in pulsar data sets have been explained by random processes (e.g. Cordes & Helfand 1980, Lyne 1999), unmodelled planetary companions (e.g. Cordes 1993) or free-precession (e.g. Stairs, Lyne & Shemar 2000). However, the physical phenomenon underlying most of the timing noise still has not been ex-

plained. Much of the basic theoretical work was described by Boynton et al. (1972) who analysed the arrival times for the Crab pulsar over a two-year period. In their paper, an attempt was made to describe the timing noise as either phase, frequency or slowing-down noise corresponding to random walks in these parameters. Later, Cordes & Helfand (1980) found that out of a sample of 11 pulsars, seven showed timing noise consistent with frequency noise, two from slowingdown noise and two from phase-noise. They concluded that 1) timing noise is widespread in pulsars, 2) it is correlated with period derivative and weakly with period, 3) it is not correlated with height above the Galactic plane, luminosity nor with pulse shape changes. However, the data sets used were small in number, short and small-scale pulse shape variations would have been undetectable. The assumption that timing noise is a red-noise process has continued to date. However, Cordes & Downs (1985) showed that the idealised, random walk model was too simple. They developed a more detailed model where discrete 'micro-jumps' in one or more of the timing parameters were superimposed on the random walk process. D'Alessandro et al. (1995) analysed the timing residuals for 45 pulsars with data spanning up to seven years. They observed very weak timing noise for 19 of their pulsars, for seven the activity was attributed to random walk processes comprising a large number of events in one of the rotation variables, a further seven were explained as resolved jumps in ν the pulse frequency and $\dot{\nu}$, its derivative, seven more as resolved jumps on a low-level background and for the remaining five the timing noise could not be explained as a pure random walk process nor resolved jumps.

Timing noise analyses with large samples of pulsars have been limited by the relatively short data spans studied. Long data-spans have been analysed in a few papers, but for only a small number of pulsars. For instance, Baykal et al. (1999) analysed four pulsars timed for 14 yr. Shabanova (1995) observed PSR B0329+54 for 16 yr, Stairs, Lyne & Shemar (2000) reported on 13 yr of PSR B1828-11 observations and Shabanova, Lyne & Urama (2001) analysed PSR B1642-03 over a 30 yr data span. More recently, the millisecond pulsar PSR J1713+0747 was observed for 12 yr (Splaver et al. 2005) and the young pulsar PSR B1509-58 for 21 yr (Livingstone et al. 2005). Most of the analysis has concentrated on obtaining high quality spectral estimates of the timing residuals or fitting a simple model to the timing residuals of a single pulsar. We note that our sample is ~ 20 times larger than the previous large study of pulsar timing noise (D'Alessandro et al. 1995) in terms of the number of years of rotational history studied.

Glitches are thought to represent a sudden unpinning of superfluid vortices in the interior of the neutron star (Lyne, Shemar & Graham-Smith 2000). The relationship between glitches and timing noise is not understood although Janssen & Stappers (2006) showed that it is possible to model the timing noise in PSR B1951+32 as multiple small glitches. Glitches are discrete events that occur more commonly for young pulsars¹ (although for two pulsars with similar rotational parameters, one may glitch frequently while the other

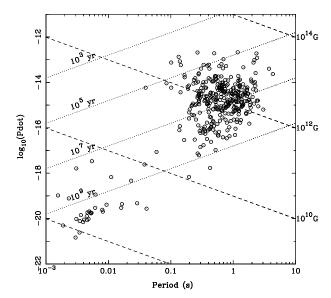


Figure 1. Period–period-derivative diagram for the pulsars in our sample.

may never have been observed to glitch) and have a wide range of sizes with fractional frequency increases between 10^{-9} and 10^{-5} (e.g. Lyne, Shemar & Graham-Smith 2000, Hobbs et al. 2002). No model currently predicts the time between glitches or the size of any given event although pulsars with large glitches tend to show larger intervals between glitches (Lyne et al. 2000). Melatos, Peralta & Wyithe (2008) recently showed that, for most pulsars in their sample, the waiting time between glitch events followed an exponential distribution. This distribution was subsequently modelled by Warszawski & Melatos (2008) using a cellular automaton model of pulsar glitches. However, it is still not clear whether the glitch and timing noise phenomena are related.

In this paper we describe the observing system and present the measured timing residuals (§2), rule out some models of timing noise (§3.1) and highlight various properties of the timing noise (§3.2).

2 RESULTS

The timing solutions for the pulsars in our sample have been updated since H04 with more recent data from the Jodrell Bank Observatory. The timing solutions were obtained using standard pulsar timing techniques as described in Paper 1. In brief, the majority of the observations were obtained from the 76-m Lovell radio telescope. The earliest times-of-arrival (TOAs) for 18 pulsars were obtained from observations using the NASA Deep Space Network (Downs & Reichlev 1983; Downs & Krause-Polstorff 1986). Observations using the Lovell telescope were carried out predominately at frequencies close to 408, 610, 910, 1410 and 1630 MHz with a few early observations at 235 and 325 MHz. The last observations used in our data set were obtained around MJD 53500. The signals were combined to produce, for every observation, a total intensity profile. TOAs were subsequently determined by convolving, in the time domain, the profile with a template corresponding to the observing frequency. The pul-

¹ We use the terms "young" and "old" throughout referring to a pulsar's characteristic age which is only an approximation of the pulsar's true age.

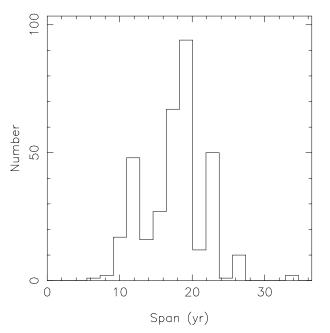


Figure 2. Histogram of the time-span of our observations.

sar timing residuals described in this paper were obtained by fitting a timing model to the TOAs using the TEMPO2 pulsar timing software (Hobbs, Edwards & Manchester 2006).

For those pulsars in which the residuals are dominated by large glitches it is difficult to obtain phase coherent timing solutions across many years of observation. For example, for PSR B1800-21 we have data spanning from the year 1985 to the present. However, for this analysis we can only use data between the years 1991 and 1997. We have a similarly short data-span for PSR B1727-33. Although PSRs B0531+21, B1758-23 and B1757-24 have been regularly observed we cannot obtain a useful data-set for the analysis described in this paper. These pulsars are therefore not included in our sample.

In Table 1 we present the basic parameters for our sample of pulsars. In column order, we first provide the pulsar's J2000 and B1950 names, spin-frequency, ν , frequency derivative, $\dot{\nu}$ and frequency second derivative, $\ddot{\nu}$. The following three columns give the epoch of the centre of the data span, the number of observations and the time span of the observations. We then provide various measures characterising the amount of timing noise for each data set. We present σ_1 , the unweighted rms of the residuals after fitting for ν and $\dot{\nu}$, σ_2 the unweighted rms of the residuals after removal of ν and its first two derivatives and σ_3 , the rms after whitening the data set by fitting, and removing, harmonically related sinusoids (as described in H04). The last two columns contain two stability measures (Δ_8 and σ_z) that are discussed in §3.2.1.

A period–period-derivative diagram² for the pulsars in our sample is shown in Figure 1 to indicate the range of pulsar parameters included in our sample. The diagram includes dotted lines representing various characteristic ages $\tau_c = P/(2\dot{P})$ and dashed lines for representative surface magnetic field strengths $B_s = 3.2 \times 10^{19} \sqrt{P\dot{P}}$ G. A histogram indicating the time-spans of our observations is shown in Figure 2. The mean and median time spans are 18.5 and 18.3 yr respectively. For the recycled pulsars, the unweighted rms of the residuals after subtracting a cubic polynomial ranges from 8 μ s for PSR J1744–1134 to 460 μ s for PSR B1913+16³. For the ordinary pulsars the rms ranges up to 948 ms for PSR B1706–16, a pulsar with a 653 ms spin-period⁴.

In Figure 3 we plot the timing residuals for all the pulsars in our sample relative to a simple slow-down model including only the pulse-frequency and its first derivative. The horizontal scale of each panel represents 36 years of observations and the vertical axis is scaled for each separate panel. The upper value gives the range from the minimum to the maximum residual in milliseconds. The lower values give the same range, but in units of the pulsars' rotational periods.

3 DISCUSSION

It is tempting to categorise the pulsars by the structures seen in their timing residuals. For instance, for approximately 37% of our sample the variations in the residuals are dominated by the measurement errors caused by thermal or cosmic random noise in the observing system (e.g. PSRs B0011+47, B0045+33 and J0134-2937). 20% have residuals which can be modelled by a significant positive $\ddot{\nu}$ value (such residuals take the form of a cubic polynomial), 16% for a cubic polynomial corresponding to $\ddot{\nu} < 0$ and 27% which show structures that are more complicated. However, this simple categorisation has two problems:

• The TOAs for some pulsars are measured more precisely than for others. For instance, in Figure 4 we plot the detailed structure observed in the timing residuals for PSR B1900+01. Any similar structure in the residuals of PSR B1745-20 (that have been overplotted in Figure 4) would not be observable because of the much larger TOA uncertainties.

• The classification of any particular pulsar is likely to change as more data are obtained. In Figure 5, we plot the timing residuals that would have been obtained for PSR B1818-04 if we had access to data sets that spanned

² Note: we have attempted to be consistent in our use of pulse frequency and its derivatives. However, in order to make a direct comparison with earlier publications we sometimes use the pulse period and its derivatives where $P = 1/\nu$, $\dot{P} = -\dot{\nu}/\nu^2$.

³ Our sample includes 31 recycled pulsars defined with spinperiods P < 0.1 s and spin-down rates $\dot{P} < 10^{-17}$. We note that lower rms values have been published for some of our pulsars. For instance, Splaver et al. (2005) obtained TOA timing precisions < 700 ns and as small as ~ 200 ns for PSR J1713+0747 (compared with $\sim 10 \mu s$ for our data). In contrast to the high precision timing experiments that often use coherent de-dispersion systems and long observing durations the data presented here have been obtained with a stable observing system over many years and the large sample has necessitated short observations and hence poorer TOA precision.

⁴ For a large number of pulsars the timing residuals deviate by more than one pulse period. In these cases phase jumps of at least one period need to be added to keep track of the pulsar spin-down.

Table 1. Basic parameters for the pulsars in our sample. σ_1 is the rms residual after removing a quadratic term, σ_2 , the rms value after removing a cubic term and σ_3 the value after whitening the data.

								0		0		0
$\log\sigma_z(10{\rm yr})$	Δ_8	σ_3 (ms)	σ_2 (ms)	σ_1 (ms)	T_{S} (yr)	Ν	Epoch (MJD)	${}^{\ddot{\nu}}_{(10^{-24}s^{-3})}$	$(10^{-15}s^{-2})^{\dot{\nu}}$	$(s^{-1})^{\nu}$	PSR B	PSR J
-10.91 -12.44 -10.79 -11.65 -11.06	< -1.14 < -3.04 -1.44 < -1.79 < -1.21	$4.23 \\ 0.06 \\ 3.38 \\ 0.62 \\ 2.15$	$\begin{array}{c} 4.23 \\ 0.06 \\ 3.47 \\ 0.62 \\ 2.15 \end{array}$	$4.26 \\ 0.06 \\ 3.84 \\ 0.62 \\ 2.17$	$22.8 \\ 12.8 \\ 35.0 \\ 18.5 \\ 18.4$	365 402 772 426 201	$\begin{array}{c} 49285.0\\ 51096.0\\ 47051.0\\ 50091.0\\ 50083.0\end{array}$	$\begin{array}{c} 0.00035(20) \\ -0.043(10) \\ 0.00033(3) \\ -0.00005(6) \\ -0.0003(3) \end{array}$	-0.367 -1.409 -0.459 -2.302 -1.589	0.806 532.713 1.061 0.894 0.822	$\begin{array}{c} B0011{+}47\\\\ B0031{-}07\\ B0037{+}56\\ B0045{+}33\end{array}$	$\begin{array}{c} J0014{+}4746\\ J0034{-}0534\\ J0034{-}0721\\ J0040{+}5716\\ J0048{+}3412 \end{array}$
-11.03 -10.24 -9.91 -8.70 -11.21	< -1.63 < -1.36 < -1.34 -0.16 < -1.36	$1.08 \\ 2.29 \\ 1.37 \\ 3.51 \\ 2.62$	1.08 5.82 2.66 148.26 2.62	1.51 6.09 65.23 157.09 2.63	$18.5 \\ 18.2 \\ 18.5 \\ 16.2 \\ 18.5$	417 252 339 427 336	50092.0 50103.0 50091.0 50482.0 50091.0	$\begin{array}{c} 0.00092(5) \\ -0.0083(18) \\ -0.02862(17) \\ 0.107(16) \\ -0.0002(3) \end{array}$	$-2.132 \\ -14.938 \\ -2.113 \\ -7.918 \\ -0.042$	$\begin{array}{c} 0.473 \\ 2.118 \\ 0.596 \\ 0.779 \\ 0.934 \end{array}$	$\begin{array}{c} B0052{+}51\\ B0053{+}47\\ B0059{+}65\\ B0105{+}65\\ B0105{+}68\\ \end{array}$	$\begin{array}{c} J0055{+}5117\\ J0056{+}4756\\ J0102{+}6537\\ J0108{+}6608\\ J0108{+}6905 \end{array}$
-10.84 -9.21 -12.53 -9.27 -11.51	< -1.45 -1.55 < -2.59 -0.95 < -2.24	$4.47 \\ 0.34 \\ 0.19 \\ 0.20 \\ 1.06$	$\begin{array}{r} 4.47 \\ 25.71 \\ 0.19 \\ 52.63 \\ 1.06 \end{array}$	$\begin{array}{r} 4.49 \\ 165.07 \\ 0.19 \\ 56.33 \\ 1.09 \end{array}$	12.1 18.4 12.1 20.6 19.4	$332 \\ 314 \\ 298 \\ 684 \\ 451$	51251.0 50083.0 51251.0 49706.0 49495.0	$\begin{array}{c} -0.0030(18) \\ -2.91(3) \\ -0.0004(5) \\ -0.065(10) \\ 0.00029(6) \end{array}$	-0.118 -568.596 -4.178 -144.309 -0.261	$1.238 \\ 9.858 \\ 7.301 \\ 3.670 \\ 0.818$	 B0114+58 B0136+57 B0138+59	$\begin{array}{c} J0108-1431\\ J0117+5914\\ J0134-2937\\ J0139+5814\\ J0141+6009 \end{array}$
-10.62 -11.10 -10.46 -9.73 -10.62	-2.56 < -2.07 -0.31 -1.49 -2.29	$0.16 \\ 0.59 \\ 9.88 \\ 2.18 \\ 0.43$	1.16 1.39 9.88 20.09 0.98	2.72 5.79 9.88 26.74 1.46	$18.2 \\ 26.4 \\ 18.1 \\ 18.3 \\ 10.5$	$430 \\ 455 \\ 81 \\ 463 \\ 327$	50080.0 48651.0 50104.0 50126.0 51788.0	$\begin{array}{c} 0.0255(7) \\ -0.00425(5) \\ -0.0001(13) \\ -0.0093(8) \\ -0.0095(8) \end{array}$	-6.661 -1.874 -0.046 -34.160 -2.198	5.094 1.201 0.552 0.425 1.822	B0144+59 B0149-16 B0153+39 B0154+61 	$\begin{array}{c} J0147 {+}5922\\ J0152 {-}1637\\ J0156 {+}3949\\ J0157 {+}6212\\ J0215 {+}6218 \end{array}$
-13.04 -10.98 -10.54 -11.35 -10.38	< -3.26 < -1.36 < -1.39 < -1.71 -1.86	$0.05 \\ 1.81 \\ 1.00 \\ 2.24 \\ 0.46$	$0.05 \\ 1.81 \\ 1.76 \\ 2.24 \\ 6.76$	$0.05 \\ 1.83 \\ 4.26 \\ 2.25 \\ 7.46$	$11.9 \\ 18.5 \\ 23.7 \\ 23.2 \\ 36.5$	$387 \\ 305 \\ 498 \\ 520 \\ 1170$	51268.0 50088.0 49141.0 49229.0 46775.0	$\begin{array}{c} -0.007(8) \\ 0.00026(13) \\ -0.00274(7) \\ 0.00004(4) \\ 0.00092(7) \end{array}$	-14.340 -1.445 -0.673 -0.069 -4.012	$\begin{array}{r} 430.461 \\ 0.682 \\ 0.721 \\ 0.330 \\ 1.400 \end{array}$	$\begin{array}{c}\\ B0226+70\\ B0301+19\\ B0320+39\\ B0329+54 \end{array}$	$\begin{array}{c} J0218\!+\!4232\\ J0231\!+\!7026\\ J0304\!+\!1932\\ J0323\!+\!3944\\ J0332\!+\!5434 \end{array}$
-12.19 -10.42 -10.79 -9.69 -11.32	< -2.33 < -1.24 < -2.39 -1.57 < -2.17	$\begin{array}{c} 0.33 \\ 4.13 \\ 0.18 \\ 0.43 \\ 0.36 \end{array}$	$0.33 \\ 4.13 \\ 0.63 \\ 8.43 \\ 0.41$	$\begin{array}{c} 0.33 \\ 4.64 \\ 0.98 \\ 13.77 \\ 0.51 \end{array}$	18.4 22.9 18.4 16.7 18.5	$483 \\ 325 \\ 412 \\ 406 \\ 375$	50081.0 49557.0 50081.0 50428.0 50092.0	$\begin{array}{c} 0.00014(12) \\ -0.00131(15) \\ 0.0078(4) \\ 0.0476(19) \\ 0.00142(11) \end{array}$	$-0.101 \\ -3.587 \\ -12.277 \\ -15.773 \\ -0.502$	$3.715 \\ 0.517 \\ 5.075 \\ 1.682 \\ 2.559$	$\begin{array}{c} \text{B0331+45} \\ \text{B0339+53} \\ \text{B0353+52} \\ \text{B0402+61} \\ \text{B0410+69} \end{array}$	$\begin{array}{c} J0335{+}4555\\ J0343{+}5312\\ J0357{+}5236\\ J0406{+}6138\\ J0415{+}6954 \end{array}$
-10.84 -11.43 -11.29 -10.16 -9.51	< -1.71 < -2.03 < -2.00 -1.97 -1.70	$1.13 \\ 0.85 \\ 1.64 \\ 0.29 \\ 0.33$	$1.13 \\ 0.85 \\ 1.64 \\ 5.15 \\ 10.56$	$1.27 \\ 0.88 \\ 1.68 \\ 8.21 \\ 29.42$	$13.3 \\ 11.2 \\ 20.2 \\ 22.9 \\ 17.2$	226 332 527 576 335	50847.0 51427.0 49751.0 49295.0 50336.0	$\begin{array}{c} 0.00110(15) \\ -0.0029(9) \\ -0.0010(3) \\ 0.0137(5) \\ -0.184(4) \end{array}$	-0.249 -0.731 -0.535 -19.092 -20.441	$\begin{array}{c} 0.463 \\ 2.220 \\ 2.283 \\ 1.822 \\ 2.935 \end{array}$	$\begin{array}{c}\\\\\\\\\\\\\\\\ 12\\\\\\ 12\\\\\\\\\\\\\\\\\\\\ -$	$\begin{array}{c} J0421\!-\!0345\\ J0448\!-\!2749\\ J0450\!-\!1248\\ J0452\!-\!1759\\ J0454\!+\!5543 \end{array}$
-11.53 -10.69 -11.46 -11.78 -10.01	$< -1.50 \\ -1.98 \\ < -1.98 \\ < -2.46 \\ < -1.38$	$1.34 \\ 0.54 \\ 0.41 \\ 0.26 \\ 1.39$	1.34 2.19 0.41 0.28 15.25	$1.34 \\ 7.35 \\ 0.42 \\ 0.32 \\ 20.34$	$12.0 \\ 23.6 \\ 10.2 \\ 26.3 \\ 35.8$	$238 \\ 497 \\ 181 \\ 643 \\ 954$	51269.0 49129.0 51657.0 48663.0 46909.0	$\begin{array}{c} -0.0004(5)\\ 0.01057(16)\\ 0.0026(12)\\ -0.000238(20)\\ 0.00082(4) \end{array}$	-1.089 -13.690 -0.515 -0.586 -2.854	0.883 1.566 4.138 2.821 0.267	 B0458+46 B0523+11 B0525+21	$\begin{array}{c} J0459\!-\!0210\\ J0502\!+\!4654\\ J0520\!-\!2553\\ J0525\!+\!1115\\ J0528\!+\!2200 \end{array}$
-9.48 -10.03 -10.81 -12.89 -7.97	$-1.91 \\ -2.09 \\ < -2.38 \\ < -3.47 \\ -0.14$	$\begin{array}{c} 0.18 \\ 0.16 \\ 0.35 \\ 0.04 \\ 1.82 \end{array}$	$0.34 \\ 7.89 \\ 0.80 \\ 0.04 \\ 514.15$	$21.28 \\ 46.67 \\ 2.07 \\ 0.04 \\ 1735.68$	10.1 22.9 18.5 12.1 18.1	$353 \\ 691 \\ 456 \\ 656 \\ 973$	51821.0 49294.0 50092.0 51240.0 50164.0	$\begin{array}{c} -0.6951(12)\\ 0.2173(15)\\ -0.0125(3)\\ 0.009(4)\\ 9.51(8)\end{array}$	-179.088 -254.898 -0.670 -1.019 -529.522	$6.985 \\ 4.065 \\ 3.356 \\ 326.601 \\ 2.985$		$\begin{array}{c} J0538\!+\!2817\\ J0543\!+\!2329\\ J0612\!+\!3721\\ J0613\!-\!0200\\ J0614\!+\!2229 \end{array}$
-12.79 -11.63 -10.30 -9.71 -11.01	-3.41 < -1.77 -1.96 -1.84 < -1.84	$\begin{array}{c} 0.03 \\ 0.87 \\ 0.41 \\ 1.52 \\ 0.70 \end{array}$	$0.03 \\ 0.87 \\ 5.53 \\ 91.99 \\ 0.83$	$0.03 \\ 0.87 \\ 5.75 \\ 131.89 \\ 1.23$	$10.8 \\ 17.4 \\ 19.7 \\ 35.2 \\ 23.7$	$685 \\ 459 \\ 541 \\ 807 \\ 283$	51145.0 50302.0 49846.0 47013.0 49141.0	$\begin{array}{c} 0.0019(3)\\ 0.00001(10)\\ 0.0049(8)\\ -0.0175(7)\\ 0.00069(4) \end{array}$	-0.057 -0.769 -8.785 -4.601 -2.576	$34.657 \\ 0.962 \\ 2.098 \\ 0.804 \\ 0.823$	$\begin{array}{c}\\ B0621-04\\ B0626+24\\ B0628-28\\ B0643+80\end{array}$	$\begin{array}{c} J0621\!+\!1002\\ J0624\!-\!0424\\ J0629\!+\!2415\\ J0630\!-\!2834\\ J0653\!+\!8051 \end{array}$
-9.09 -11.48 -11.24 -9.05 -8.92	-1.26 < -2.06 < -2.00 -0.55 -0.84	$1.49 \\ 0.64 \\ 0.54 \\ 0.55 \\ 0.40$	7.27 0.64 0.54 40.15 145.16	$120.42 \\ 0.64 \\ 0.57 \\ 76.04 \\ 165.35$	$16.1 \\ 23.7 \\ 13.3 \\ 18.3 \\ 20.6$	$772 \\ 402 \\ 277 \\ 635 \\ 1009$	$\begin{array}{c} 49721.0\\ 49138.0\\ 50884.0\\ 50126.0\\ 49696.0\end{array}$	$\begin{array}{c} 0.7636(19)\\ 0.00019(13)\\ -0.0018(4)\\ 0.245(7)\\ -0.61(5) \end{array}$	$\begin{array}{r} -371.288 \\ -0.018 \\ -0.515 \\ -72.832 \\ -604.876 \end{array}$	2.598 5.111 2.357 1.960 5.997	$\begin{array}{c} B0656{+}14\\ B0655{+}64\\\\ B0727{-}18\\ B0740{-}28\end{array}$	$\begin{array}{c} J0659\!+\!1414\\ J0700\!+\!6418\\ J0725\!-\!1635\\ J0729\!-\!1836\\ J0742\!-\!2822 \end{array}$
-13.55 -11.04 -11.47 -11.62 -11.08	< -3.67 < -1.79 < -1.59 < -2.24 -2.00	$\begin{array}{c} 0.04 \\ 1.21 \\ 1.06 \\ 0.26 \\ 0.84 \end{array}$	$0.04 \\ 1.28 \\ 1.06 \\ 0.55 \\ 0.88$	$\begin{array}{c} 0.04 \\ 1.54 \\ 1.07 \\ 0.55 \\ 1.10 \end{array}$	$11.3 \\ 20.3 \\ 22.4 \\ 22.7 \\ 23.7$	$531 \\ 492 \\ 474 \\ 631 \\ 573$	51389.0 49763.0 49369.0 49299.0 49144.0	$\begin{array}{c} -0.002(4) \\ -0.00081(6) \\ 0.00014(5) \\ 0.000028(19) \\ -0.00075(5) \end{array}$	$-0.643 \\ -0.519 \\ -0.101 \\ -1.373 \\ -0.140$	$287.458 \\ 0.693 \\ 0.774 \\ 0.808 \\ 1.156$	$\begin{array}{c}\\ B0751+32\\ B0809+74\\ B0818-13\\ B0820+02 \end{array}$	$\begin{array}{c} J0751\!+\!1807\\ J0754\!+\!3231\\ J0814\!+\!7429\\ J0820\!-\!1350\\ J0823\!+\!0159 \end{array}$
-9.49 -9.88 -11.73 -10.98 -10.70	$\begin{array}{c} -1.63 \\ < 0.16 \\ < -1.91 \\ < -0.95 \\ < -0.42 \end{array}$	$0.29 \\ 14.04 \\ 0.34 \\ 1.52 \\ 4.79$	90.82 16.03 0.34 1.52 4.79	110.89 19.16 0.36 1.95 4.80	36.1 25.9 23.7 23.7 16.6	$979 \\ 146 \\ 604 \\ 119 \\ 90$	$\begin{array}{c} 46857.0\\ 48508.0\\ 49138.0\\ 49145.0\\ 50419.0 \end{array}$	$\begin{array}{c} 0.0240(12) \\ -0.0035(5) \\ 0.000096(11) \\ 0.00107(13) \\ 0.00005(74) \end{array}$	-6.069 -0.292 -4.191 -1.285 -0.174	$1.884 \\ 0.541 \\ 0.785 \\ 0.896 \\ 0.624$	$\begin{array}{c} {\rm B0823+26}\\ {\rm B0826-34}\\ {\rm B0834+06}\\ {\rm B0844-35}\\ {\rm B0841+80}\end{array}$	$\begin{array}{c} J0826{+}2637\\ J0828{-}3417\\ J0837{+}0610\\ J0846{-}3533\\ J0849{+}8028 \end{array}$
-11.07 -11.23 -11.18 -9.36 -11.24	$< -1.66 \\ -2.49 \\ < -1.58 \\ -1.07 \\ < -1.03$	$1.60 \\ 0.29 \\ 0.85 \\ 0.35 \\ 4.04$	$1.60 \\ 0.43 \\ 0.85 \\ 22.52 \\ 4.04$	$1.63 \\ 0.75 \\ 0.86 \\ 99.33 \\ 4.04$	17.2 23.7 16.3 27.0 23.7	$435 \\ 639 \\ 156 \\ 766 \\ 443$	$\begin{array}{c} 49735.5\\ 49140.0\\ 49687.0\\ 48518.0\\ 49143.0\end{array}$	$\begin{array}{c} 0.00059(15)\\ 0.00165(5)\\ 0.00018(12)\\ 0.1385(12)\\ 0.00008(17) \end{array}$	-3.934 -4.151 -1.468 -73.982 -0.077	$\begin{array}{c} 0.789 \\ 2.490 \\ 0.638 \\ 2.322 \\ 0.920 \end{array}$	$\begin{array}{c} B0853-33\\ B0906-17\\ B0917+63\\ B0919+06\\ B0940+16\\ \end{array}$	$\begin{array}{c} J0855-3331\\ J0908-1739\\ J0921+6254\\ J0922+0638\\ J0943+1631 \end{array}$
-11.83 -9.79 -10.53 -13.30 -10.70	$<-2.62 \\ -0.28 \\ -2.31 \\ <-3.91 \\ <0.25$	$0.40 \\ 10.29 \\ 0.12 \\ 0.02 \\ 4.56$	$0.40 \\ 10.29 \\ 9.53 \\ 0.02 \\ 4.56$	$0.41 \\ 47.86 \\ 11.22 \\ 0.02 \\ 4.66$	20.3 22.3 36.5 11.6 23.6	533 117 953 521 137	$\begin{array}{c} 49764.0\\ 49352.0\\ 46777.0\\ 51331.0\\ 49127.0\end{array}$	$\begin{array}{c} -0.00027(5) \\ -0.0377(8) \\ -0.0048(3) \\ 0.0031(12) \\ 0.00012(12) \end{array}$	-0.139 -2.902 -3.588 -0.620 -0.139	$1.754 \\ 0.911 \\ 3.952 \\ 190.268 \\ 0.397$	$\begin{array}{c} B0942-13\\ B0943+10\\ B0950+08\\\\ B1010-23\\ \end{array}$	$\begin{array}{c} J0944\!-\!1354\\ J0946\!+\!0951\\ J0953\!+\!0755\\ J1012\!+\!5307\\ J1012\!-\!2337 \end{array}$
-11.78 -13.56 -13.22 -11.89 -11.63	< -1.12 < -3.99 < -3.32 < -1.37 < -1.78	$2.78 \\ 0.02 \\ 0.06 \\ 1.82 \\ 1.30$	$2.78 \\ 0.02 \\ 0.06 \\ 1.82 \\ 1.30$	$2.79 \\ 0.02 \\ 0.06 \\ 1.83 \\ 1.31$	$18.5 \\ 11.2 \\ 11.0 \\ 12.9 \\ 23.7$	$243 \\ 625 \\ 366 \\ 225 \\ 477$	50093.0 51638.0 51422.0 51123.0 49143.0	$\begin{array}{c} 0.00006(18) \\ 0.0014(4) \\ 0.007(6) \\ -0.0005(6) \\ -0.0000009(500) \end{array}$	$\begin{array}{r} -0.535 \\ -0.160 \\ -0.695 \\ -0.174 \\ -0.492 \end{array}$	$\begin{array}{c} 0.554 \\ 60.779 \\ 193.716 \\ 0.869 \\ 0.721 \end{array}$	B1016-16 — — B1039-19	$\begin{array}{c} J1018\!-\!1642\\ J1022\!+\!1001\\ J1024\!-\!0719\\ J1034\!-\!3224\\ J1041\!-\!1942 \end{array}$
-11.24 -11.60 -10.92 -8.91 -9.88	< -1.81 < -1.90 < -2.07 -0.30 < -2.15	$1.84 \\ 1.28 \\ 0.24 \\ 2.94 \\ 0.51$	$1.84 \\ 1.28 \\ 13.76 \\ 37.79 \\ 4.22$	1.84 1.28 15.22 71.87 6.64	$11.1 \\ 20.2 \\ 36.4 \\ 12.1 \\ 11.1$	264 491 900 179 328	51445.0 49753.0 46407.0 51271.0 51446.0	$\begin{array}{c} -0.004(3) \\ -0.00006(5) \\ 0.00125(6) \\ -0.61(3) \\ -0.291(14) \end{array}$	$-0.559 \\ -0.909 \\ -2.646 \\ -6.880 \\ -10.921$	$3.027 \\ 0.604 \\ 0.842 \\ 1.857 \\ 6.862$	${\underset{=}{}^{B1112+50}}$ B1133+16 ${\underset{=}{}^{B1133+16}}$	$\begin{array}{c} J1047\!-\!3032\\ J1115\!+\!5030\\ J1136\!+\!1551\\ J1141\!-\!3107\\ J1141\!-\!3322 \end{array}$
	$\begin{array}{c} -2.00 \\ -1.63 \\ < 0.16 \\ < -1.91 \\ < -0.95 \\ < 0.42 \\ < -1.66 \\ -2.49 \\ < -1.58 \\ -1.07 \\ < -1.03 \\ < -2.62 \\ -0.28 \\ -2.31 \\ < -3.91 \\ < 0.25 \\ < -1.12 \\ < -3.99 \\ < -3.32 \\ < -1.37 \\ < -1.81 \\ < -1.90 \\ < -2.07 \\ -0.30 \end{array}$	$\begin{array}{c} 0.84\\ 0.29\\ 14.04\\ 0.34\\ 1.52\\ 4.79\\ 0.85\\ 0.35\\ 0.35\\ 4.04\\ 0.40\\ 10.29\\ 0.12\\ 0.02\\ 4.56\\ 2.78\\ 0.02\\ 4.56\\ 2.78\\ 0.02\\ 1.30\\ 1.84\\ 1.28\\ 0.28\\ 1.28\\ 0.28\\ 1.28\\ 0.28\\ 1.28\\ 0.28\\ 1.28\\ 0.2$	$\begin{array}{c} 0.88\\ 90.82\\ 16.03\\ 0.34\\ 1.52\\ 4.79\\ 1.60\\ 0.43\\ 0.85\\ 22.52\\ 4.04\\ 0.40\\ 10.29\\ 9.53\\ 0.02\\ 4.56\\ 0.02\\ 4.56\\ 0.02\\ 4.56\\ 1.82\\ 1.30\\ 1.84\\ 1.28\\ 13.76\\ 37.79\\ \end{array}$	$\begin{array}{c} 1.10\\ 110.89\\ 19.16\\ 0.36\\ 1.95\\ 4.80\\ 1.63\\ 0.75\\ 0.86\\ 99.33\\ 4.04\\ 0.41\\ 47.86\\ 11.22\\ 0.02\\ 4.66\\ 1.22\\ 0.02\\ 0.06\\ 1.83\\ 1.31\\ 1.84\\ 1.28\\ 15.22\\ 71.87\\ \end{array}$	$\begin{array}{c} 23.7\\ 36.1\\ 25.9\\ 23.7\\ 23.7\\ 16.6\\ 17.2\\ 23.7\\ 16.3\\ 27.7\\ 20.3\\ 22.3\\ 36.5\\ 11.6\\ 23.6\\ 11.6\\ 23.6\\ 18.5\\ 11.6\\ 23.6\\ 18.5\\ 11.0\\ 12.9\\ 23.7\\ 11.1\\ 20.2\\ 36.4\\ 12.1\\ \end{array}$	$\begin{array}{c} 573\\ 979\\ 146\\ 604\\ 119\\ 90\\ 435\\ 639\\ 156\\ 766\\ 443\\ 533\\ 117\\ 953\\ 521\\ 137\\ 243\\ 625\\ 366\\ 225\\ 477\\ 264\\ 491\\ 900\\ 179\\ \end{array}$	$\begin{array}{r} 49144.0\\ \\46857.0\\ 48508.0\\ 49138.0\\ 49145.0\\ 50419.0\\ \\50419.0\\ \\49735.5\\ 49140.0\\ 49687.0\\ 49143.0\\ \\49143.0\\ \\49764.0\\ 49352.0\\ 4677.0\\ 51331.0\\ 49127.0\\ \\51032.0\\ 51422.0\\ 51422.0\\ 51422.0\\ 51423.0\\ 49143.0\\ \\51445.0\\ 49753.0\\ 46407.0\\ 51271.0\\ \end{array}$	$\begin{array}{l} -0.00075(5)\\ \hline\\ 0.0240(12)\\ -0.0035(5)\\ 0.000096(11)\\ 0.00107(13)\\ 0.00005(74)\\ \hline\\ 0.00015(5)\\ 0.00018(12)\\ 0.00018(12)\\ 0.1385(12)\\ 0.00008(17)\\ \hline\\ -0.00027(5)\\ -0.00377(8)\\ 0.00012(12)\\ 0.00012(12)\\ 0.00012(12)\\ 0.00012(12)\\ 0.00006(18)\\ 0.0014(4)\\ 0.007(6)\\ -0.000009(500)\\ \hline\\ -0.000009(500)\\ \hline\\ -0.00006(5)\\ 0.00125(6)\\ -0.0125(6)\\ -0.01(3)\\ \end{array}$	$\begin{array}{c} -0.140\\ -6.069\\ -0.292\\ -4.191\\ -1.285\\ -0.174\\ -3.934\\ -4.151\\ -1.468\\ -73.982\\ -0.077\\ -0.139\\ -2.902\\ -3.588\\ -0.620\\ -0.139\\ -0.535\\ -0.160\\ -0.695\\ -0.174\\ -0.492\\ -0.559\\ -0.559\\ -0.559\\ -0.559\\ -0.559\\ -0.559\\ -0.559\\ -0.559\\ -0.559\\ -0.620\\ -0.680\\ -6.680\\ -6.680\\ -6.680\\ -6.680\\ -0.680$	$\begin{array}{c} 1.156\\ 1.884\\ 0.541\\ 0.785\\ 0.896\\ 0.624\\ 0.624\\ 0.638\\ 2.322\\ 0.920\\ 1.754\\ 0.911\\ 3.952\\ 190.268\\ 0.397\\ 0.554\\ 60.779\\ 193.716\\ 0.869\\ 0.721\\ 3.027\\ 0.604\\ 0.842\\ 1.857\\ \end{array}$	B0820+02 B0823+26 B0826-34 B0834+06 B0844-35 B0841+80 B0953-33 B0906-17 B0917+63 B0919+06 B0940+16 B0942-13 B0943+10 B0943+10 B0943+10 B1010-23 B1010-23 B1016-16 B1039-19 B1112+50 B1112+50 B11133+16 	$\begin{array}{c} J0823+0159\\ J0826+2637\\ J0828-3417\\ J0837+0610\\ J0846-3533\\ J0849+8028\\ J0855-3331\\ J0908-1739\\ J0921+6254\\ J0922+0638\\ J0934+1631\\ J0946+0951\\ J0943+1631\\ J0946+0951\\ J0953+0755\\ J1012+5307\\ J1012-2337\\ J1018-1642\\ J1024-0719\\ J1024-0719\\ J1024-0719\\ J1034-3224\\ J1041-1942\\ J1047-3032\\ J1115+5030\\ J1136+1551\\ J1141-3107\\ \end{array}$

Table 1. ... continued

PSR J	PSR B	$(s^{-1})^{\nu}$	$(10^{-15}s^{-2})^{\dot{\nu}}$	$\frac{\ddot{\nu}}{(10^{-24}s^{-3})}$	Epoch (MJD)	Ν	T_s (yr)	σ_1 (ms)	σ_2 (ms)	σ_3 (ms)	Δ_8	$\log\sigma_z(10{\rm yr})$
$\begin{array}{c} J1238{+}21\\ J1239{+}2453\\ J1257{-}1027\\ J1300{+}1240\\ J1311{-}1228\\ \end{array}$	$\substack{ B1238+21 \\ B1237+25 \\ B1254-10 \\ B1257+12 \\ B1309-12 }$	$\begin{array}{c} 0.894 \\ 0.723 \\ 1.620 \\ 160.810 \\ 2.235 \end{array}$	$-1.155 \\ -0.502 \\ -0.952 \\ -2.957 \\ -0.753$	$\begin{array}{c} -0.0010(16) \\ -0.000305(9) \\ -0.00009(16) \\ -0.002(3) \\ -0.00141(12) \end{array}$	51822.0 46942.0 49348.2 50788.0 50094.0	$82 \\ 1026 \\ 475 \\ 360 \\ 433$	10.1 35.6 18.4 14.5 18.5	1.81 3.15 1.12 0.08 0.65	$1.80 \\ 2.12 \\ 1.12 \\ 0.07 \\ 0.56$	$1.80 \\ 0.57 \\ 1.09 \\ 0.07 \\ 0.49$	< -1.35 < -2.11 < -1.96 < -3.09 < -2.11	$-11.23 \\ -11.17 \\ -11.46 \\ -13.10 \\ -11.16$
$\begin{array}{c} J1321 + 8323 \\ J1332 - 3032 \\ J1455 - 3330 \\ J1509 + 5531 \\ J1518 + 4904 \end{array}$	B1322+83 — B1508+55 —	$1.492 \\ 1.537 \\ 125.200 \\ 1.352 \\ 24.429$	-1.262 -1.322 -0.381 -9.144 -0.016	$\begin{array}{c} -0.0056(3)\\ 0.017(9)\\ -0.008(4)\\ 0.0819(15)\\ 0.0002(5)\end{array}$	$\begin{array}{c} 49282.0\\ 51447.0\\ 51190.0\\ 49294.0\\ 51619.0\end{array}$	289 192 269 471 309	$22.8 \\ 11.1 \\ 12.4 \\ 22.9 \\ 10.0$	$3.97 \\ 9.62 \\ 0.07 \\ 63.60 \\ 0.03$	$2.30 \\ 9.52 \\ 0.07 \\ 22.20 \\ 0.03$	$2.30 \\ 9.52 \\ 0.07 \\ 0.52 \\ 0.03$	< -1.41 < -0.96 < -2.94 -1.52 < -3.48	-10.58 -10.46 -12.46 -9.87 -13.21
$\begin{array}{c} J1532{+}2745\\ J1537{+}1155\\ J1543{+}0929\\ J1543{-}0620\\ J1555{-}2341 \end{array}$	$\substack{ B1530+27\\ B1534+12\\ B1541+09\\ B1540-06\\ B1552-23 }$	$\begin{array}{c} 0.889 \\ 26.382 \\ 1.336 \\ 1.410 \\ 1.878 \end{array}$	-0.616 -1.686 -0.772 -1.749 -2.447	$\begin{array}{c} -0.0024(3)\\ 0.00008(30)\\ -0.0093(4)\\ 0.0130(3)\\ -0.0280(4) \end{array}$	50096.0 50300.0 49141.0 49839.0 50301.0	$\begin{array}{r} 414 \\ 400 \\ 452 \\ 503 \\ 346 \end{array}$	18.5 13.8 23.7 19.7 17.3	$3.37 \\ 0.04 \\ 10.61 \\ 7.06 \\ 6.42$	$3.03 \\ 0.04 \\ 6.46 \\ 3.02 \\ 1.40$	$1.62 \\ 0.04 \\ 3.27 \\ 0.36 \\ 0.88$	< -1.64 < -3.14 < -1.28 -1.36 < -1.90	-10.55 -12.88 -10.03 -10.36 -10.23
$\begin{array}{c} J1555-3134\\ J1603-2531\\ J1603-2712\\ J1607-0032\\ J1610-1322 \end{array}$	$\begin{array}{c} B1552-31\\\\ B1600-27\\ B1604-00\\ B1607-13 \end{array}$	$ \begin{array}{r} 1.930 \\ 3.533 \\ 1.285 \\ 2.371 \\ 0.982 \end{array} $	-0.232 -19.875 -4.968 -1.720 -0.222	$\begin{array}{c} -0.00018(19) \\ -0.068(12) \\ -0.0025(3) \\ -0.002015(10) \\ -0.0003(6) \end{array}$	50299.0 51121.0 50302.0 47386.0 50094.0	289 192 199 729 213	17.3 12.8 17.3 33.2 18.5	$0.69 \\ 9.21 \\ 1.61 \\ 3.53 \\ 4.77$	$0.69 \\ 8.47 \\ 1.36 \\ 0.47 \\ 4.75$	$0.69 \\ 0.15 \\ 0.67 \\ 0.44 \\ 4.75$	$< -1.92 \\ -1.72 \\ < -1.91 \\ < -2.38 \\ < -1.02$	-11.58 -9.85 -10.72 -11.30 -10.81
$\begin{array}{c} J1614{+}0737\\ J1615{-}2940\\ J1623{-}0908\\ J1623{-}2631\\ J1635{+}2418 \end{array}$	$\substack{ B1612+07 \\ B1612-29 \\ B1620-09 \\ B1620-26 \\ B1633+24 }$	$\begin{array}{c} 0.829 \\ 0.404 \\ 0.783 \\ 90.287 \\ 2.039 \end{array}$	-1.620 -0.258 -1.584 -2.953 -0.496	$\begin{array}{c} -0.0007(3)\\ 0.00012(17)\\ 0.00027(3)\\ 18.346(11)\\ 0.00070(20) \end{array}$	$\begin{array}{c} 49897.0\\ 49026.0\\ 49142.0\\ 50292.0\\ 49130.0\end{array}$	$160 \\ 99 \\ 394 \\ 768 \\ 149$	15.1 23.1 23.7 17.5 23.6	$1.19 \\ 4.91 \\ 0.85 \\ 103.55 \\ 1.23$	$1.12 \\ 4.89 \\ 0.75 \\ 3.06 \\ 1.18$	$1.12 \\ 4.89 \\ 0.75 \\ 0.15 \\ 1.18$	< -1.78 -0.18 < -1.08 -1.35 < -1.28	-11.24 -10.58 -11.30 -9.22 -11.23
$\begin{array}{c} J1643\!-\!1224\\ J1645\!-\!0317\\ J1648\!-\!3256\\ J1650\!-\!1654\\ J1651\!-\!1709 \end{array}$	 B1642-03 B1648-17	216.373 2.579 1.390 0.572 1.027	-0.865 -11.846 -6.815 -1.046 -3.205	$\begin{array}{c} -0.0043(19)\\ 0.0067(6)\\ 0.004(3)\\ -0.0027(8)\\ 0.0007(4) \end{array}$	51251.0 46930.0 51276.0 51272.0 50430.0	$433 \\957 \\149 \\172 \\168$	12.0 35.7 12.0 12.1 16.7	$0.03 \\ 21.63 \\ 4.54 \\ 3.07 \\ 1.56$	$0.03 \\ 20.68 \\ 4.50 \\ 2.95 \\ 1.53$	$0.03 \\ 0.22 \\ 0.76 \\ 2.95 \\ 1.31$	$< -3.30 \\ -0.99 \\ -1.39 \\ -1.06 \\ < -1.30$	$-13.10 \\ -9.66 \\ -10.26 \\ -10.72 \\ -11.06$
$\begin{array}{c} J1652-2404\\ J1654-2713\\ J1659-1305\\ J1700-3312\\ J1703-1846 \end{array}$	B1649-23 	$\begin{array}{c} 0.587 \\ 1.263 \\ 1.560 \\ 0.736 \\ 1.243 \end{array}$	-1.088 -0.268 -1.503 -2.555 -2.676	$\begin{array}{c} -0.00155(5)\\ 0.002(3)\\ 0.0309(7)\\ -0.0163(6)\\ 0.00003(12) \end{array}$	$\begin{array}{c} 49132.0\\ 51414.0\\ 50094.0\\ 51276.0\\ 50314.0\end{array}$	$348 \\ 154 \\ 147 \\ 250 \\ 209$	23.6 11.1 18.5 12.0 17.3	$3.36 \\ 2.39 \\ 10.86 \\ 3.96 \\ 0.56$	$1.70 \\ 2.38 \\ 2.66 \\ 1.87 \\ 0.56$	1.60 2.38 2.66 1.41 0.56	< -1.61 < -1.19 < -1.02 < -1.42 < -1.98	-10.91 -11.04 -10.12 -10.28 -12.02
$\begin{array}{c} J1703-3241\\ J1705-1906\\ J1705-3423\\ J1708-3426\\ J1709-1640\\ \end{array}$	B1700-32 B1702-19 — B1706-16	0.825 3.345 3.915 1.445 1.531	-0.449 -46.284 -16.484 -8.775 -14.783	$\begin{array}{c} 0.00122(9) \\ -0.0009(6) \\ 0.085(6) \\ -0.0100(15) \\ 0.3704(12) \end{array}$	50427.0 50497.0 51256.0 51276.0 47389.0	$159 \\ 410 \\ 152 \\ 124 \\ 498$	$16.6 \\ 16.3 \\ 11.9 \\ 12.0 \\ 33.2$	$0.78 \\ 1.28 \\ 4.72 \\ 2.42 \\ 948.18$	$0.51 \\ 1.24 \\ 2.85 \\ 2.05 \\ 63.69$	$\begin{array}{c} 0.51 \\ 0.25 \\ 1.01 \\ 2.05 \\ 0.43 \end{array}$	< -1.58 < -2.36 -1.55 < -1.12 -1.14	-11.08 -11.11 -9.96 -10.62 -9.07
$\begin{array}{c} J1711-1509\\ J1713+0747\\ J1717-3425\\ J1720-0212\\ J1720-1633 \end{array}$	$\begin{array}{c} B1709-15\\\\ B1714-34\\ B1718-02\\ B1717-16\end{array}$	$1.151 \\ 218.812 \\ 1.524 \\ 2.093 \\ 0.639$	$-1.461 \\ -0.409 \\ -22.761 \\ -0.363 \\ -2.366$	$\begin{array}{c} 0.0067(3) \\ 0.0019(13) \\ 0.022(8) \\ -0.0001(6) \\ -0.00002(72) \end{array}$	50094.0 51318.0 50673.0 49853.0 50084.0	$197 \\ 345 \\ 139 \\ 320 \\ 214$	$18.5 \\ 11.5 \\ 15.2 \\ 19.8 \\ 18.4$	$3.78 \\ 0.01 \\ 17.88 \\ 3.44 \\ 8.95$	$1.72 \\ 0.01 \\ 17.35 \\ 3.44 \\ 8.95$	$0.67 \\ 0.01 \\ 0.82 \\ 3.44 \\ 1.57$	$< -1.71 \\ -3.94 \\ -0.74 \\ < -1.53 \\ -1.20$	-10.65 -13.51 -9.51 -12.20 -10.06
$\begin{array}{c} J1720-2933\\ J1721-1936\\ J1721-3532\\ J1722-3207\\ J1728-0007 \end{array}$	$\begin{array}{c} B1717-29\\ B1718-19\\ B1718-35\\ B1718-32\\ B1726-00\\ \end{array}$	$1.612 \\ 0.996 \\ 3.566 \\ 2.096 \\ 2.591$	-1.938 -1.609 -320.260 -2.838 -7.535	$\begin{array}{c} -0.0142(3)\\ 0.153(13)\\ -0.07(6)\\ -0.0010(7)\\ -0.0167(7)\end{array}$	50290.0 50840.0 51505.0 50495.0 50513.0	164 288 139 180 152	$17.2 \\ 14.4 \\ 10.7 \\ 16.3 \\ 16.1$	3.8867.7520.82 $1.722.88$	$0.87 \\ 54.68 \\ 20.24 \\ 1.70 \\ 1.28$	$0.69 \\ 2.99 \\ 0.90 \\ 0.16 \\ 0.93$	$< -1.58 \\ -0.83 \\ -0.98 \\ -2.12 \\ < -1.64$	-10.62 -8.89 -10.71 -10.84 -10.81
$\begin{array}{c} J1730-2304\\ J1730-3350\\ J1732-1930\\ J1733-2228\\ J1734-0212 \end{array}$	 B1727-33 B1730-22 B1732-02	$123.110 \\ 7.170 \\ 2.067 \\ 1.147 \\ 1.191$	$-0.306 \\ -4355.079 \\ -0.776 \\ -0.056 \\ -0.597$	$\begin{array}{c} -0.0053(13)\\ 62.8(4)\\ -0.004(3)\\ -0.00006(8)\\ 0.0026(8)\end{array}$	51240.0 51419.0 51644.0 49140.0 50117.0	$444 \\ 220 \\ 100 \\ 395 \\ 127$	$12.0 \\ 8.1 \\ 10.1 \\ 23.7 \\ 18.3$	$0.03 \\ 408.75 \\ 1.40 \\ 1.40 \\ 3.53$	$0.03 \\ 30.19 \\ 1.38 \\ 1.40 \\ 3.36$	$\begin{array}{c} 0.03 \\ 0.70 \\ 1.38 \\ 1.40 \\ 3.36 \end{array}$	<-3.49 0.28 <-1.42 <-1.27 <-0.88	-12.73 -7.21 -11.03 -11.50 -10.59
$\begin{array}{c} J1735 \!-\! 0724 \\ J1738 \!-\! 3211 \\ J1739 \!-\! 2903 \\ J1739 \!-\! 3131 \\ J1740 \!+\! 1311 \end{array}$	$\begin{array}{c} B1732 \! - \! 07 \\ B1735 \! - \! 32 \\ B1736 \! - \! 29 \\ B1736 \! - \! 31 \\ B1737 \! + \! 13 \end{array}$	2.385 1.301 3.097 1.889 1.245	$ \begin{array}{r} -6.908 \\ -1.346 \\ -75.578 \\ -66.269 \\ -2.250 \end{array} $	$\begin{array}{c} 0.0019(4) \\ 0.00044(14) \\ 0.127(4) \\ 0.78(5) \\ 0.01946(14) \end{array}$	50312.0 50018.0 49872.0 49884.0 48669.0	$342 \\ 365 \\ 394 \\ 244 \\ 442$	$17.3 \\ 18.9 \\ 19.7 \\ 18.1 \\ 26.3$	1.22 1.34 28.59 326.94 24.89	$1.18 \\ 1.32 \\ 12.75 \\ 174.40 \\ 3.58$	$0.25 \\ 1.29 \\ 0.85 \\ 0.90 \\ 0.55$	$\begin{array}{c} -2.08 \\ <-1.90 \\ -1.52 \\ -0.11 \\ <-1.94 \end{array}$	-10.85 -11.37 -9.54 -8.49 -10.30
$\begin{array}{c} J1741 {+} 2758 \\ J1741 {-} 0840 \\ J1743 {-} 0339 \\ J1743 {-} 1351 \\ J1743 {-} 3150 \end{array}$	$\begin{array}{c}\\ B1738-08\\ B1740-03\\ B1740-13\\ B1740-31 \end{array}$	$\begin{array}{c} 0.735 \\ 0.489 \\ 2.249 \\ 2.467 \\ 0.414 \end{array}$	-0.994 -0.545 -7.873 -2.910 -20.716	$\begin{array}{c} -0.0007(15) \\ -0.00008(10) \\ 0.41(4) \\ -0.080(3) \\ -0.0185(7) \end{array}$	51750.0 50306.0 50199.0 50095.0 50674.0	104 297 139 184 284	$10.4 \\ 17.2 \\ 16.6 \\ 18.5 \\ 15.3$	2.48 1.38 111.71 19.27 17.60	2.34 1.37 76.44 8.52 8.73	2.34 1.37 1.71 1.13 2.76	< -1.21 < -1.53 -0.44 < -1.49 < -1.22	-11.48 -11.42 -8.72 -9.88 -9.67
$\begin{array}{c} J1744-1134\\ J1745-3040\\ J1748-1300\\ J1748-2021\\ J1748-2444 \end{array}$	B1742-30 B1745-12 B1745-20	245.426 2.722 2.537 3.465 2.258	-0.539 - 79.021 - 7.808 - 4.803 - 0.568	$\begin{array}{c} -0.0076(12)\\ -0.0629(18)\\ -0.0347(7)\\ 0.059(8)\\ -0.0024(12)\end{array}$	51490.0 50311.0 50315.0 50677.0 50917.0	282 393 289 362 190	10.7 17.3 17.3 15.3 14.2	$0.01 \\ 10.69 \\ 5.91 \\ 14.84 \\ 1.82$	$0.01 \\ 4.96 \\ 1.86 \\ 13.67 \\ 1.80$	$0.01 \\ 0.18 \\ 0.26 \\ 13.67 \\ 1.73$	<-4.19 -2.04 -2.10 <-0.75 <-1.62	-12.95 -10.01 -10.34 -9.96 -11.02
$\begin{array}{c} J1749-3002\\ J1750-3157\\ J1750-3503\\ J1752-2806\\ J1753-2501 \end{array}$	B1746-30 B1747-31 	1.640 1.098 1.462 1.778 1.893	$\begin{array}{r} -21.163 \\ -0.237 \\ -0.079 \\ -25.687 \\ -50.565 \end{array}$	$\begin{array}{c} -0.052(2)\\ 0.0004(4)\\ 0.031(16)\\ 0.0087(10)\\ -0.014(5) \end{array}$	50653.0 50674.0 51426.0 46889.0 49883.0	$193 \\ 213 \\ 131 \\ 655 \\ 216$	$15.2 \\ 15.3 \\ 11.2 \\ 35.8 \\ 19.6$	$11.54 \\ 1.37 \\ 15.89 \\ 67.62 \\ 22.35$	5.34 1.36 15.65 63.41 21.63	$1.96 \\ 1.36 \\ 15.65 \\ 0.44 \\ 3.82$	< -1.33 < -1.55 < -0.62 -1.15 < -1.22	$-9.93 \\ -11.45 \\ -10.00 \\ -9.45 \\ -9.78$
$\begin{array}{c} J1754{+}5201\\ J1756{-}2435\\ J1757{-}2421\\ J1759{-}2205\\ J1759{-}2922 \end{array}$	B1753+52 B1753-24 B1754-24 B1756-22 —	$\begin{array}{c} 0.418 \\ 1.491 \\ 4.272 \\ 2.169 \\ 1.741 \end{array}$	$\begin{array}{r} -0.274\\ -0.633\\ -235.755\\ -51.171\\ -14.028\end{array}$	$\begin{array}{c} -0.0003(3)\\ -0.00005(12)\\ 0.283(3)\\ -0.213(3)\\ 0.0017(9) \end{array}$	50095.0 49848.0 49121.0 50126.0 51256.0	296 232 397 388 133	18.5 18.8 22.8 18.3 11.9	$5.08 \\ 0.75 \\ 92.18 \\ 49.92 \\ 0.96$	$5.06 \\ 0.75 \\ 29.55 \\ 11.50 \\ 0.95$	$5.06 \\ 0.75 \\ 0.76 \\ 0.31 \\ 0.95$	< -0.97 < -1.80 -1.04 -1.73 < -1.46	-10.82 -11.67 -9.55 -9.41 -11.17
$\begin{array}{c} J1801\!-\!0357\\ J1801\!-\!2920\\ J1803\!-\!2137\\ J1803\!-\!2712\\ J1804\!-\!0735 \end{array}$	B1758-03 B1758-29 B1800-21 B1800-27 B1802-07	$1.085 \\ 0.924 \\ 7.484 \\ 2.990 \\ 43.288$	$-3.897 \\ -2.814 \\ -7511.371 \\ -0.153 \\ -0.875$	$\begin{array}{c} -0.032(3) \\ -0.0041(8) \\ 224.89(3) \\ 0.0006(10) \\ 0.0041(20) \end{array}$	50084.0 51417.0 49527.0 50661.0 50709.0	$201 \\ 229 \\ 352 \\ 151 \\ 433$	$18.4 \\ 11.0 \\ 6.7 \\ 15.1 \\ 15.0$	22.82 1.58 2375.83 1.18 0.28	16.73 1.49 1.87 1.17 0.28	$0.67 \\ 0.59 \\ 0.99 \\ 1.17 \\ 0.28$	$< -1.36 \\ -1.81 \\ 0.73 \\ < -1.06 \\ < -2.45$	$\begin{array}{r} -9.71 \\ -10.63 \\ -6.74 \\ -11.19 \\ -12.05 \end{array}$

Table 1. ... continued

DOD I	DGD D						æ					1 (12)
PSR J	PSR B	$(s^{-1})^{\nu}$	$(10^{-15}s^{-2})^{\dot{\nu}}$	${}^{\ddot{\nu}}_{(10^{-24}s^{-3})}$	Epoch (MJD)	Ν	T_S (yr)	σ_1 (ms)	σ_2 (ms)	σ_3 (ms)	Δ_8	$\log \sigma_z(10 \mathrm{yr})$
$\begin{array}{c} J1804-2717\\ J1805+0306\\ J1806-1154\\ J1807-0847\\ J1807-2715 \end{array}$	$\begin{array}{c}\\ B1802\!+\!03\\ B1804\!-\!12\\ B1804\!-\!08\\ B1804\!-\!27 \end{array}$	$107.032 \\ 4.572 \\ 1.913 \\ 6.108 \\ 1.208$	-0.468 -20.892 -5.157 -1.074 -17.768	$\begin{array}{c} -0.008(5)\\ 0.0444(18)\\ 0.0287(9)\\ -0.00326(10)\\ -0.0863(7)\end{array}$	51440.0 50331.0 51096.0 48671.0 50291.0	$261 \\ 198 \\ 180 \\ 456 \\ 233$	$10.9 \\ 16.9 \\ 12.8 \\ 26.3 \\ 17.2$	0.07 3.85 3.01 1.13 27.64	0.07 1.83 1.06 0.54 3.29	0.07 0.26 0.75 0.09 0.76	< -3.17 < -1.76 < -1.59 < -3.00 < -1.66	-12.45 -10.48 -10.50 -11.39 -9.57
$\begin{array}{c} J1808-0813\\ J1808-2057\\ J1809-2109\\ J1812+0226\\ J1812-1718\\ \end{array}$	$\begin{array}{c}\\ B1805-20\\ B1806-21\\ B1810+02\\ B1809-173 \end{array}$	1.141 1.089 1.424 1.260 0.830	$-1.616 \\ -20.243 \\ -7.747 \\ -5.711 \\ -13.128$	$\begin{array}{c} 0.0026(5)\\ 0.0773(6)\\ -0.0082(5)\\ 0.0009(3)\\ 0.082(4) \end{array}$	51271.0 49937.0 49995.0 50336.0 49887.0	154 188 227 244 234	$12.0 \\ 18.8 \\ 18.8 \\ 17.1 \\ 19.6$	$0.99 \\ 48.80 \\ 4.93 \\ 1.32 \\ 84.15$	$0.90 \\ 4.60 \\ 3.09 \\ 1.28 \\ 48.55$	$0.90 \\ 0.97 \\ 0.34 \\ 1.28 \\ 1.03$	$< -1.63 \\ -0.92 \\ -1.91 \\ < -1.59 \\ -1.20$	-10.88 -9.72 -10.54 -11.00 -8.83
$\begin{array}{c} J1812-1733\\ J1813+4013\\ J1816-1729\\ J1816-2650\\ J1818-1422 \end{array}$	$\begin{array}{c} B1809\!-\!176\\ B1811\!+\!40\\ B1813\!-\!17\\ B1813\!-\!26\\ B1815\!-\!14 \end{array}$	1.858 1.074 1.278 1.687 3.431	$ \begin{array}{r} -3.390 \\ -2.939 \\ -11.873 \\ -0.189 \\ -23.995 \end{array} $	$\begin{array}{c} -0.0137(13)\\ 0.01304(20)\\ -0.199(3)\\ -0.00109(16)\\ -0.015(4)\end{array}$	50688.0 50300.0 49887.0 49573.9 49993.0	191 266 238 261 218	$15.2 \\ 17.2 \\ 19.6 \\ 23.6 \\ 18.8$	$3.81 \\ 5.10 \\ 106.40 \\ 2.04 \\ 8.75$	$2.99 \\ 1.16 \\ 18.59 \\ 1.88 \\ 8.32$	$2.99 \\ 0.85 \\ 0.63 \\ 1.88 \\ 0.28$	< -1.33 < -1.64 -1.46 < -1.12 -1.61	-10.42 -10.50 -9.24 -11.18 -9.90
$\begin{array}{c} J1820-0427\\ J1820-1346\\ J1820-1818\\ J1821+1715\\ J1822+0705 \end{array}$	B1818-04 B1817-13 B1817-18 B1821+17	1.672 1.085 3.227 0.732 0.734	$-17.700 \\ -5.294 \\ -0.975 \\ -0.466 \\ -0.941$	$\begin{array}{c} 0.0277(7) \\ 0.0129(3) \\ 0.0042(5) \\ 0.0006(15) \\ 0.0013(7) \end{array}$	47020.0 50018.0 50663.0 51819.0 51748.0	690 218 170 112 102	$35.1 \\ 18.9 \\ 15.1 \\ 10.2 \\ 10.6$	$93.58 \\ 8.06 \\ 0.71 \\ 2.41 \\ 1.24$	45.77 2.03 0.58 2.39 1.15	$0.66 \\ 1.18 \\ 0.58 \\ 2.39 \\ 1.15$	-1.01 < -1.64 -1.69 < -1.08 < -1.36	$-9.19 \\ -10.26 \\ -11.23 \\ -11.33 \\ -11.05$
$\begin{array}{c} J1822-1400\\ J1822-2256\\ J1823+0550\\ J1823-0154\\ J1823-1115 \end{array}$	$\begin{array}{c} B1820-14\\ B1819-22\\ B1821+05\\\\ B1820-11 \end{array}$	$4.656 \\ 0.534 \\ 1.328 \\ 1.316 \\ 3.574$	$-19.666 \\ -0.385 \\ -0.400 \\ -1.960 \\ -17.612$	$\begin{array}{c} -0.101(6) \\ 0.00007(12) \\ -0.00156(6) \\ -0.0085(5) \\ -0.163(4) \end{array}$	50042.0 49120.0 49844.0 51276.0 49993.0	$208 \\ 164 \\ 365 \\ 157 \\ 469$	$18.8 \\ 16.0 \\ 19.8 \\ 12.0 \\ 18.8$	$16.84 \\ 1.10 \\ 1.02 \\ 1.36 \\ 26.54$	$10.36 \\ 1.10 \\ 0.60 \\ 0.71 \\ 11.44$	$0.86 \\ 1.10 \\ 0.36 \\ 0.54 \\ 2.88$	-1.32 < -1.46 < -2.13 < -1.68 -1.63	-9.79 -11.44 -11.08 -10.51 -9.82
$\begin{array}{c} J1823-3021A\\ J1823-3021B\\ J1823-3106\\ J1824-1118\\ J1824-1945 \end{array}$	$\begin{array}{c} {\rm B1820-30A} \\ {\rm B1820-30B} \\ {\rm B1820-31} \\ {\rm B1821-11} \\ {\rm B1821-19} \end{array}$	$183.823 \\ 2.641 \\ 3.520 \\ 2.295 \\ 5.282$	$-114.336 \\ -0.225 \\ -36.277 \\ -18.716 \\ -145.939$	$\begin{array}{c} 0.522(4) \\ 0.0031(5) \\ -0.134(5) \\ 0.059(5) \\ -0.152(19) \end{array}$	50719.0 50700.0 50315.0 49874.0 50101.0	302 303 238 233 351	$15.0 \\ 14.9 \\ 17.3 \\ 19.6 \\ 18.2$	$0.85 \\ 0.79 \\ 17.68 \\ 26.36 \\ 37.37$	$0.09 \\ 0.72 \\ 8.26 \\ 20.37 \\ 33.81$	$0.09 \\ 0.61 \\ 0.20 \\ 0.86 \\ 0.24$	-2.95 < -2.00 -1.73 -1.35 -1.19	-11.06 -11.11 -9.67 -9.57 -9.31
$\begin{array}{c} J1824-2452\\ J1825+0004\\ J1825-0935\\ J1825-1446\\ J1826-1131 \end{array}$	$\begin{array}{c} B1821-24\\ B1822+00\\ B1822-09\\ B1822-14\\ B1823-11 \end{array}$	327.406 1.284 1.300 3.582 0.478	-173.519 -1.445 -88.369 -290.947 -1.121	$\begin{array}{c} 0.047(7) \\ -0.0076(5) \\ 1.541(16) \\ 0.190(4) \\ 0.00454(13) \end{array}$	50238.0 50336.0 49831.0 49862.0 49867.0	$163 \\ 240 \\ 506 \\ 234 \\ 340$	17.4 17.1 19.7 19.5 19.7	0.13 3.29 855.97 41.52 7.12	0.11 2.21 172.69 9.05 3.17	$0.09 \\ 0.61 \\ 1.21 \\ 0.77 \\ 2.36$	<-2.56 <-1.54 -0.44 -1.38 <-1.42	-12.06 -10.46 -8.15 -9.62 -10.55
$\begin{array}{c} J1826-1334\\ J1827-0958\\ J1829-1751\\ J1830-1059\\ J1832-0827 \end{array}$	$\begin{array}{c} B1823-13\\ B1824-10\\ B1826-17\\ B1828-11\\ B1829-08\\ \end{array}$	$9.856 \\ 4.069 \\ 3.256 \\ 2.469 \\ 1.545$	$-7293.991 \\ -16.597 \\ -58.852 \\ -365.843 \\ -152.462$	$\begin{array}{c} 138.2(4) \\ -0.0399(15) \\ 0.048(3) \\ 0.865(3) \\ -0.011(4) \end{array}$	50639.9 49883.0 50101.0 50031.0 49868.0	591 253 363 755 359	11.8 19.6 18.2 18.7 19.7	$2267.62 \\ 7.28 \\ 10.66 \\ 217.18 \\ 40.85$	123.04 3.63 7.31 16.82 28.31	$0.58 \\ 1.73 \\ 0.44 \\ 0.47 \\ 0.41$	0.37 < -1.60 -0.68 -0.80 -1.63	-7.28 -10.18 -9.65 -8.68 -9.82
$\begin{array}{c} J1832-1021\\ J1833-0338\\ J1833-0827\\ J1834-0010\\ J1834-0426 \end{array}$	$\begin{array}{c} B1829-10\\ B1831-03\\ B1830-08\\ B1831-00\\ B1831-04 \end{array}$	3.027 1.456 11.725 1.920 3.447	$-38.493 \\ -88.139 \\ -1260.890 \\ -0.039 \\ -0.854$	$\begin{array}{c} 0.247(3) \\ 0.104(5) \\ -1.357(9) \\ 0.0008(53) \\ 0.0208(6) \end{array}$	$\begin{array}{c} 49883.0\\ 50123.0\\ 50740.0\\ 49123.0\\ 50165.0\end{array}$	$372 \\ 499 \\ 351 \\ 148 \\ 250$	19.6 18.3 14.7 12.8 18.1	52.02 45.86 37.77 5.45 3.22	10.37 30.84 3.72 5.40 1.24	$0.52 \\ 0.50 \\ 0.24 \\ 5.40 \\ 0.46$	-1.57 -0.66 -1.49 <-0.97 -1.90	-9.55 -9.18 -9.41 -10.98 -10.45
$\begin{array}{c} J1835\!-\!0643\\ J1835\!-\!1106\\ J1836\!-\!0436\\ J1836\!-\!1008\\ J1837\!-\!0045 \end{array}$	B1832-06 	$3.270 \\ 6.027 \\ 2.823 \\ 1.777 \\ 1.621$	-432.507 -748.776 -13.239 -37.278 -4.424	$\begin{array}{c} 0.790(9)\\ 9.4(3)\\ -0.066(3)\\ -0.024(9)\\ -0.0033(15) \end{array}$	$\begin{array}{c} 49993.0\\ 51289.0\\ 49957.0\\ 50123.0\\ 51400.0\end{array}$	256 243 246 279 193	18.8 12.1 19.2 17.8 11.0	164.18 357.22 18.22 37.79 1.40	27.53 263.09 7.52 36.84 1.38	$1.84 \\ 0.53 \\ 0.33 \\ 0.32 \\ 1.38$	-1.37 0.39 -1.67 -0.70 < -1.52	-9.04 -8.11 -9.95 -9.04 -11.18
$\begin{array}{c} J1837\!-\!0653\\ J1840\!+\!5640\\ J1841\!+\!0912\\ J1841\!-\!0425\\ J1842\!-\!0359 \end{array}$	$\substack{ B1834-06 \\ B1839+56 \\ B1839+09 \\ B1838-04 \\ B1839-04 \\ B1839-04 \\ }$	$\begin{array}{c} 0.525 \\ 0.605 \\ 2.622 \\ 5.372 \\ 0.543 \end{array}$	$-0.213 \\ -0.547 \\ -7.496 \\ -184.443 \\ -0.150$	$\begin{array}{c} 0.00002(17) \\ -0.00092(3) \\ 0.0464(13) \\ 0.024(12) \\ 0.00037(13) \end{array}$	50014.0 49129.0 48854.0 49849.0 49848.0	242 385 374 319 303	$ \begin{array}{r} 18.9 \\ 23.6 \\ 25.3 \\ 18.6 \\ 19.6 \\ \end{array} $	3.10 2.13 28.65 22.54 2.94	$3.10 \\ 1.14 \\ 12.80 \\ 21.58 \\ 2.68$	$3.10 \\ 1.07 \\ 0.50 \\ 0.21 \\ 2.68$	$< -1.22 \\ -1.72 \\ -1.23 \\ -1.28 \\ < -1.39$	-11.38 -10.94 -9.90 -9.82 -10.92
$\begin{array}{c} J1844{+}1454\\ J1844{-}0244\\ J1844{-}0433\\ J1844{-}0538\\ J1845{-}0434\\ \end{array}$	$\begin{array}{c} B1842{+}14\\ B1842{-}02\\ B1841{-}04\\ B1841{-}05\\ B1842{-}04 \end{array}$	2.663 1.970 1.009 3.911 6.163	-13.281 -64.936 -3.986 -148.445 -143.413	$\begin{array}{c} 0.041(8)\\ 0.073(5)\\ -0.00111(11)\\ -0.066(7)\\ 0.30(4) \end{array}$	$\begin{array}{c} 49766.0\\ 49884.0\\ 50032.0\\ 49867.0\\ 49610.0\end{array}$	388 243 349 295 211	20.3 19.2 18.8 19.2 16.7	$\begin{array}{c} 42.12 \\ 36.09 \\ 1.41 \\ 20.26 \\ 87.29 \end{array}$	40.40 25.99 1.22 17.26 31.31	$0.40 \\ 2.18 \\ 0.70 \\ 0.34 \\ 0.71$	-1.30 -1.14 <-1.86 -1.59 -0.74	-9.41 -9.52 -10.84 -9.83 -9.27
$\begin{array}{c} J1847-0402\\ J1848-0123\\ J1848-1414\\ J1848-1952\\ J1849-0636\\ \end{array}$	$\begin{array}{c} B1844\!-\!04\\ B1845\!-\!01\\ -\!-\\ B1845\!-\!19\\ B1846\!-\!06\end{array}$	$1.673 \\ 1.516 \\ 3.358 \\ 0.232 \\ 0.689$	$-144.702 \\ -12.075 \\ -0.158 \\ -1.254 \\ -21.953$	$\begin{array}{c} 0.0819(3) \\ 0.037(5) \\ 0.0006(19) \\ -0.00040(19) \\ -0.0109(3) \end{array}$	$\begin{array}{c} 49142.0\\ 50407.0\\ 51269.0\\ 50515.0\\ 49142.0\end{array}$	422 289 142 180 344	23.7 16.5 12.0 16.2 23.7	62.88 20.01 1.12 4.19 16.65	2.87 17.64 1.12 4.12 5.64	$\begin{array}{c} 0.39 \\ 0.31 \\ 1.12 \\ 4.12 \\ 0.50 \end{array}$	$\begin{array}{r} -1.40 \\ -1.71 \\ < -1.55 \\ < -1.18 \\ -1.59 \end{array}$	$-9.90 \\ -9.61 \\ -11.78 \\ -10.78 \\ -10.16$
$\begin{array}{c} J1850{+}1335\\ J1851{+}0418\\ J1851{+}1259\\ J1852{+}0031\\ J1852{-}2610\\ \end{array}$	B1848+13 B1848+04 	2.894 3.513 0.830 0.459 2.973	-12.497 -13.431 -7.924 -20.398 -0.775	$\begin{array}{c} -0.01152(17)\\ 0.2067(20)\\ 0.208(5)\\ -0.0109(14)\\ 0.0151(5)\end{array}$	50128.0 50113.0 50106.0 49995.0 51249.0	214 254 195 232 125	$18.3 \\ 18.2 \\ 18.4 \\ 18.8 \\ 11.9$	1.97 29.56 135.61 33.11 0.90	$0.39 \\ 4.36 \\ 41.86 \\ 28.91 \\ 0.29$	$0.26 \\ 1.31 \\ 1.00 \\ 21.44 \\ 0.29$	< -2.11 < -1.22 -1.29 < -0.62 < -1.95	-10.81 -9.99 -9.11 -9.50 -10.78
$\begin{array}{c} J1854{+}1050\\ J1854{-}1421\\ J1856{+}0113\\ J1857{+}0057\\ J1857{+}0212 \end{array}$	$\substack{ B1852+10 \\ B1851-14 \\ B1853+01 \\ B1854+00 \\ B1855+02 }$	$ 1.745 \\ 0.872 \\ 3.739 \\ 2.802 \\ 2.405 $	$-1.938 \\ -3.166 \\ -2911.552 \\ -0.429 \\ -232.901$	$\begin{array}{c} 0.012(5) \\ -0.0215(7) \\ 25.74(7) \\ -0.0040(12) \\ 0.2459(20) \end{array}$	50869.0 50313.0 50523.0 50097.0 49945.0	$266 \\ 193 \\ 344 \\ 136 \\ 280$	$14.2 \\ 17.3 \\ 16.3 \\ 18.5 \\ 18.8$	$11.43 \\ 11.56 \\ 3040.36 \\ 2.56 \\ 72.96$	$11.30 \\ 4.41 \\ 145.15 \\ 2.44 \\ 8.82$	$11.30 \\ 0.69 \\ 1.12 \\ 2.44 \\ 0.30$	< -0.82 < -1.83 -0.57 < -1.18 -1.82	-10.16 -10.06 -7.56 -10.69 -9.58
$\begin{array}{c} J1857{+}0943\\ J1900{-}2600\\ J1901{+}0156\\ J1901{+}0331\\ J1901{+}0716\\ \end{array}$	$\substack{ B1855+09 \\ B1857-26 \\ B1859+01 \\ B1859+03 \\ B1859+07 \\ }$	$186.494 \\ 1.633 \\ 3.470 \\ 1.526 \\ 1.553$	-0.620 -0.546 -28.379 -17.359 -5.498	$\begin{array}{c} -0.0015(7) \\ -0.00391(8) \\ -0.0173(20) \\ 0.091(14) \\ 0.052(16) \end{array}$	50027.0 50105.0 49345.0 50312.0 50016.0	448 228 133 252 365	18.7 18.2 11.6 17.3 18.9	$0.04 \\ 1.13 \\ 1.05 \\ 55.53 \\ 136.35$	$0.04 \\ 0.31 \\ 0.83 \\ 50.01 \\ 134.19$	$\begin{array}{c} 0.04 \\ 0.22 \\ 0.27 \\ 0.24 \\ 3.26 \end{array}$	< -3.41 < -2.17 -2.06 -1.38 -0.56	-12.77 -11.16 -10.56 -9.24 -8.73
$\begin{array}{c} J1901-0906\\ J1902+0556\\ J1902+0615\\ J1903+0135\\ J1903-0632 \end{array}$	$\begin{array}{c} - \\ B1900 + 05 \\ B1900 + 06 \\ B1900 + 01 \\ B1900 - 06 \end{array}$	$1.122 \\ 1.339 \\ 1.485 \\ 1.371 \\ 2.315$	-1.032 -23.098 -16.990 -7.582 -18.223	$\begin{array}{c} 0.00125(20)\\ 0.0481(4)\\ -0.0318(7)\\ -0.0069(6)\\ 0.267(16) \end{array}$	51277.0 50112.0 50300.0 50430.0 50430.0	$141 \\ 354 \\ 403 \\ 243 \\ 216$	$12.0 \\ 18.2 \\ 17.2 \\ 16.6 \\ 16.6 \\ 16.6 \\ 16.6 \\ 16.6 \\ 16.6 \\ 16.6 \\ 10.0 \\ $	$0.41 \\18.98 \\9.25 \\2.95 \\62.06$	$0.36 \\ 2.22 \\ 3.36 \\ 2.21 \\ 40.39$	$\begin{array}{c} 0.36 \\ 0.60 \\ 0.36 \\ 0.15 \\ 0.43 \end{array}$	< -1.76 < -1.93 -1.76 -1.82 -1.12	-11.36 -10.05 -10.05 -10.27 -9.29

Table 1. ... continued

SR J	PSR B	$(s^{-1})^{\nu}$	$(10^{-15}s^{-2})^{\dot{\nu}}$	${}^{\ddot{\nu}}_{(10}{}^{-24}s{}^{-3})$	$_{(MJD)}^{Epoch}$	Ν	T_S (yr)	σ_1 (ms)	σ_2 (ms)	σ_3 (ms)	Δ_8	$\log \sigma_z(10 {\rm yr})$
$1904 + 0004 \\ 1904 - 1224 \\ 1905 + 0709 \\ 1905 - 0056 \\ 1906 + 0641$	$\begin{array}{c}\\\\\\\\\\\\\\\\\\$	7.167 2.664 1.543 1.555 3.741	-6.065 -2.634 -11.751 -7.378 -29.895	$\begin{array}{c} 0.042(5) \\ -0.0003(7) \\ 0.562(10) \\ -0.0193(3) \\ -0.0036(3) \end{array}$	51269.0 50695.0 49856.0 50127.0 50016.0	147 147 357 220 247	12.0 12.3 19.6 18.3 18.9	$1.79 \\ 0.62 \\ 271.41 \\ 5.93 \\ 1.02$	$1.40 \\ 0.62 \\ 81.01 \\ 1.19 \\ 0.78$	$0.44 \\ 0.62 \\ 7.60 \\ 0.25 \\ 0.30$	$\begin{array}{c} -1.96 \\ < -1.83 \\ -0.35 \\ < -1.94 \\ < -2.26 \end{array}$	-10.55 -11.67 -8.75 -10.57 -11.11
1907+4002 1909+0007 1909+0254 1909+1102 1910+0358	$\begin{array}{c} B1905{+}39\\ B1907{+}00\\ B1907{+}02\\ B1907{+}10\\ B1907{+}03\\ \end{array}$	$0.809 \\ 0.983 \\ 1.010 \\ 3.526 \\ 0.429$	-0.354 -5.336 -5.634 -32.811 -0.822	$\begin{array}{c} 0.000004(97)\\ 0.0078(10)\\ 0.0724(4)\\ -0.030(7)\\ 0.0305(12) \end{array}$	$\begin{array}{c} 49144.0\\ 49121.0\\ 50496.0\\ 50316.0\\ 50428.0\end{array}$	382 329 265 379 195	23.7 23.6 16.3 17.3 16.6	2.44 21.56 27.54 14.12 32.23	2.44 19.41 2.06 13.23 15.07	$2.44 \\ 0.47 \\ 0.72 \\ 0.19 \\ 4.09$	$< -1.57 \\ -1.59 \\ < -1.81 \\ -1.62 \\ < -0.86$	-11.34 -9.87 -9.73 -9.93 -9.55
1910+1231 1910-0309 1911-1114 1912+2104 1913+1400	$\begin{array}{c} B1907{+}12\\ B1907{-}03\\\\ B1910{+}20\\ B1911{+}13\\ \end{array}$	$0.694 \\ 1.982 \\ 275.805 \\ 0.448 \\ 1.918$	$\begin{array}{r} -3.959 \\ -8.593 \\ -1.065 \\ -2.042 \\ -2.955 \end{array}$	$\begin{array}{c} 0.00079(15) \\ -0.086(5) \\ 0.016(9) \\ -0.00146(12) \\ -0.0139(4) \end{array}$	$\begin{array}{c} 49275.0\\ 50430.0\\ 51513.0\\ 50299.0\\ 50314.0\end{array}$	$174 \\ 187 \\ 254 \\ 253 \\ 256$	22.8 16.6 10.5 17.2 17.3	2.49 21.94 0.05 2.18 3.16	2.29 11.99 0.05 1.72 1.18	$2.29 \\ 0.66 \\ 0.05 \\ 1.72 \\ 0.24$	$< 0.18 \\ -1.35 \\ < -3.34 \\ < -1.35 \\ < -2.00$	-10.90 -9.44 -13.15 -10.96 -10.64
913-0440 915+1009 915+1606 915+1647 916+0951	B1911-04 B1913+10 B1913+16 B1913+167 B1913+167 B1914+09	$1.211 \\ 2.472 \\ 16.941 \\ 0.619 \\ 3.700$		$\begin{array}{c} 0.01485(17)\\ 0.0398(12)\\ 0.0035(10)\\ 0.00047(10)\\ -0.0201(8) \end{array}$	$\begin{array}{c} 47036.0\\ 50389.0\\ 46444.0\\ 49290.0\\ 50312.0\end{array}$	$543 \\ 455 \\ 346 \\ 258 \\ 291$	35.0 16.8 18.3 22.9 17.3	53.91 8.22 0.47 2.77 2.65	$13.10 \\ 4.06 \\ 0.46 \\ 2.63 \\ 1.43$	$\begin{array}{c} 0.44 \\ 0.29 \\ 0.38 \\ 2.63 \\ 0.24 \end{array}$	-1.23 -1.96 < -2.12 < -1.22 -2.23	-10.00 -10.24 -11.30 -10.71 -10.61
1916+1312 1917+1353 1917+2224 1918+1444 1919+0021	$\begin{array}{c} B1914{+}13\\ B1915{+}13\\ B1915{+}22\\ B1916{+}14\\ B1917{+}00\\ \end{array}$	$3.548 \\ 5.138 \\ 2.348 \\ 0.847 \\ 0.786$	$-46.005 \\ -189.996 \\ -15.798 \\ -152.252 \\ -4.739$	$\begin{array}{c} -1.25(5) \\ 0.323(5) \\ -0.017(6) \\ -0.106(8) \\ 0.0046(8) \end{array}$	50312.0 50161.0 51813.0 50088.0 49832.0	$310 \\ 517 \\ 208 \\ 476 \\ 368$	17.3 18.1 10.3 18.5 19.7	207.46 33.81 3.80 145.13 13.57	82.80 10.81 3.63 110.76 12.89	$\begin{array}{c} 0.36 \\ 0.17 \\ 3.63 \\ 1.04 \\ 0.88 \end{array}$	$-0.20 \\ -2.07 \\ < -1.61 \\ -0.81 \\ < -1.72$	-8.46 -9.67 -10.49 -9.02 -10.05
$1920+2650 \\ 1921+1419 \\ 1921+1948 \\ 1921+2153 \\ 1922+2018 \\$	B1918+26 B1919+14 B1918+19 B1919+21 B1920+20	1.273 1.618 1.218 0.748 0.853	-0.056 -14.657 -1.329 -0.754 -0.472	$\begin{array}{c} 0.0002(4) \\ 0.0308(9) \\ 0.0015(3) \\ -0.00009(3) \\ -0.0009(4) \end{array}$	50095.0 48698.0 48395.9 48469.7 50085.0	$124 \\ 305 \\ 174 \\ 304 \\ 195$	18.5 26.0 23.7 22.1 18.4	$1.54 \\ 30.88 \\ 3.64 \\ 0.50 \\ 3.41$	$1.52 \\ 13.52 \\ 3.26 \\ 0.48 \\ 3.35$	1.52 2.09 3.26 0.48 3.35	< -0.99 < -1.10 < -0.49 < -2.23 < -0.83	-11.30 -10.21 -10.56 -11.77 -10.61
1922+2110 1926+0431 1926+1434 1926+1648 1932+1059	B1920+21 B1923+04 B1924+14 B1924+16 B1929+10	$\begin{array}{c} 0.928 \\ 0.931 \\ 0.755 \\ 1.725 \\ 4.415 \end{array}$		$\begin{array}{c} 0.042(3) \\ 0.0153(3) \\ 0.00013(13) \\ 0.015(6) \\ -0.0210(16) \end{array}$	50305.0 50300.0 49142.0 50122.0 46926.0	$344 \\ 206 \\ 137 \\ 436 \\ 769$	$17.3 \\ 17.0 \\ 23.7 \\ 18.3 \\ 35.7$	$26.56 \\ 6.66 \\ 2.18 \\ 32.14 \\ 49.73$	18.98 1.41 2.16 31.48 44.15	$1.10 \\ 0.67 \\ 2.16 \\ 0.81 \\ 0.21$	-1.65 < -1.50 -0.72 -1.64 -1.82	-9.72 -10.58 -10.77 -9.74 -9.98
1932+2020 1932+2220 1933+2421 1935+1616 1937+2544	B1929+20 B1930+22 B1931+24 B1933+16 B1935+25	3.728 6.922 1.229 2.788 4.976	-58.626 -2756.784 -12.216 -46.642 -15.917	$\begin{array}{c} -0.179(4) \\ 41.01(16) \\ 0.702(13) \\ 0.01430(11) \\ -0.0026(3) \end{array}$	50302.0 51867.0 51014.0 46827.0 50126.0	224 411 580 936 370	$17.2 \\ 8.9 \\ 13.7 \\ 36.2 \\ 18.3$	21.32 432.99 111.46 29.13 0.51	5.38 31.86 43.12 6.00 0.45	$0.26 \\ 0.55 \\ 1.03 \\ 0.19 \\ 0.20$	$ \begin{array}{r} -1.69 \\ 0.04 \\ -0.86 \\ -2.31 \\ <-2.56 \end{array} $	-9.94 -7.96 -8.88 -10.41 -11.12
1939+2134 1939+2449 1941-2602 1943-1237 1944-1750	B1937+21 B1937+24 B1937-26 B1940-12 B1941-17	641.928 1.550 2.482 1.028 1.189	-43.314 -43.898 -5.892 -1.751 -1.394	$\begin{array}{c} 0.0174(8) \\ 0.72(4) \\ -0.00815(9) \\ 0.00039(8) \\ 0.0095(7) \end{array}$	$\begin{array}{c} 49389.0\\ 50351.0\\ 50498.0\\ 49145.0\\ 50314.0\end{array}$	517 277 193 139 139	22.2 13.0 16.3 23.7 17.3	$0.10 \\ 122.73 \\ 1.31 \\ 1.24 \\ 4.88$	$0.03 \\ 76.48 \\ 0.18 \\ 1.12 \\ 3.09$	$\begin{array}{c} 0.03 \\ 1.90 \\ 0.10 \\ 0.45 \\ 1.96 \end{array}$	$< -3.11 \\ -0.43 \\ < -2.17 \\ < -0.90 \\ < -0.98$	-12.38 -8.52 -11.02 -10.70 -10.34
945 - 0040 946 + 1805 946 - 2913 948 + 3540 949 - 2524	B1942-00 B1944+17 B1943-29 B1946+35 B1946-25	0.956 2.270 1.042 1.394 1.044	-0.489 -0.124 -1.617 -13.723 -3.566	$\begin{array}{c} 0.00008(10)\\ 0.00035(15)\\ -0.00137(7)\\ 0.0048(3)\\ -0.00068(9) \end{array}$	48532.0 49291.0 49123.0 49852.0 48533.0	$141 \\ 241 \\ 118 \\ 459 \\ 129$	27.0 22.9 23.6 19.8 23.7	$1.91 \\ 0.98 \\ 1.87 \\ 3.83 \\ 1.41$	$1.90 \\ 0.97 \\ 0.84 \\ 3.02 \\ 1.17$	$1.90 \\ 0.97 \\ 0.72 \\ 0.20 \\ 0.53$	< -0.46 < -1.75 < -0.96 -2.30 < -1.43	-11.23 -11.24 -11.08 -10.49 -10.91
1952+1410 1952+3252 1954+2923 1955+2908 1955+5059	$\begin{array}{c} B1949{+}14\\ B1951{+}32\\ B1952{+}29\\ B1953{+}29\\ B1953{+}50\\ \end{array}$	$3.636 \\ 25.296 \\ 2.344 \\ 163.048 \\ 1.927$	$-1.694 \\ -3739.490 \\ -0.009 \\ -0.789 \\ -5.096$	$\begin{array}{c} 0.0023(19) \\ 17.51(10) \\ 0.00002(8) \\ -0.002(4) \\ -0.00908(6) \end{array}$	50096.0 50249.0 49137.0 49456.0 49145.0	$164 \\ 760 \\ 242 \\ 314 \\ 406$	$16.0 \\ 17.8 \\ 16.3 \\ 21.8 \\ 23.7$	$1.75 \\ 452.10 \\ 0.19 \\ 0.43 \\ 4.62$	$1.74 \\ 56.20 \\ 0.19 \\ 0.43 \\ 0.58$	$1.74 \\ 0.34 \\ 0.19 \\ 0.43 \\ 0.13$	$< -1.28 \\ -0.57 \\ < -2.16 \\ -1.97 \\ < -2.59$	-11.15 -8.52 -12.23 -11.89 -10.83
		$3.250 \\ 1.435 \\ 1.105 \\ 0.474 \\ 0.877$	$-32.849 \\ -216.619 \\ -2.123 \\ -16.723 \\ -9.876$	$\begin{array}{c} 0.0180(18) \\ -0.88(3) \\ -0.00214(7) \\ -0.0111(5) \\ -0.002(3) \end{array}$	51873.0 50015.0 50094.0 49142.0 51404.0	$277 \\ 497 \\ 388 \\ 425 \\ 140$	$10.0 \\ 18.9 \\ 18.5 \\ 23.7 \\ 11.0$	$1.34 \\ 473.25 \\ 1.11 \\ 28.67 \\ 3.56$	$1.04 \\ 232.21 \\ 0.58 \\ 18.41 \\ 3.53$	$\begin{array}{c} 0.54 \\ 0.98 \\ 0.39 \\ 0.46 \\ 3.53 \end{array}$	$\begin{array}{r} -2.02 \\ -0.65 \\ < -2.22 \\ < -1.59 \\ < -1.30 \end{array}$	-10.60 -8.37 -10.95 -9.92 -10.95
2006 - 0807 2013 + 3845 2018 + 2839 2019 + 2425 2022 + 5154	$\begin{array}{c} B2003-08\\ B2011+38\\ B2016+28\\\\ B2021+51\end{array}$	$1.722 \\ 4.344 \\ 1.792 \\ 254.160 \\ 1.890$	$-0.136 \\ -167.035 \\ -0.476 \\ -0.454 \\ -10.939$	$\begin{array}{c} -0.0033(7)\\ 0.0150(11)\\ 0.00469(3)\\ -0.032(16)\\ -0.0188(7)\end{array}$	50190.0 50094.0 46774.0 51351.0 47028.0	303 458 618 170 781	17.7 18.5 36.5 11.5 35.1	$2.91 \\ 4.99 \\ 12.69 \\ 0.09 \\ 64.59$	2.78 2.60 1.58 0.09 45.72	$2.78 \\ 0.58 \\ 0.30 \\ 0.09 \\ 0.33$	$< -1.56 \\ -2.13 \\ < -2.43 \\ < -3.08 \\ -1.95$	-10.99 -10.52 -10.86 -12.31 -9.82
2023+5037 2029+3744 2030+2228 2037+3621 2038+5319	$\begin{array}{c} B2022+50\\ B2027+37\\ B2028+22\\ B2035+36\\ B2036+53\end{array}$	$2.684 \\ 0.822 \\ 1.586 \\ 1.616 \\ 0.702$	$-18.091 \\ -8.323 \\ -2.225 \\ -11.771 \\ -0.465$	$\begin{array}{c} 0.0403(10) \\ -0.0642(4) \\ 0.0134(7) \\ -0.48(3) \\ 0.0012(5) \end{array}$	50313.0 50094.0 51088.0 50093.0 50122.0	$365 \\ 231 \\ 161 \\ 163 \\ 93$	$17.3 \\ 18.5 \\ 13.1 \\ 18.5 \\ 13.9 $	7.21 42.21 1.80 183.77 1.95	3.02 3.47 0.93 99.25 1.87	$0.20 \\ 0.93 \\ 0.53 \\ 1.61 \\ 1.87$	<-2.28 <-1.49 <-1.17 -0.75 <-1.00	-10.28 -9.71 -10.60 -8.31 -10.77
2046+1540 2046+5708 2046-0421 2048-1616 2051-0827	B2044+15 B2045+56 B2043-04 B2045-16 	$\begin{array}{c} 0.879 \\ 2.098 \\ 0.646 \\ 0.510 \\ 221.796 \end{array}$	-0.141 -48.934 -0.615 -2.848 -0.626	$\begin{array}{c} 0.00006(5)\\ 0.0100(12)\\ 0.00018(5)\\ -0.00144(4)\\ 0.011(11) \end{array}$	$\begin{array}{c} 49850.0\\ 50155.0\\ 49763.0\\ 46827.0\\ 51481.0 \end{array}$	342 299 353 594 303	$19.8 \\ 18.0 \\ 20.3 \\ 36.1 \\ 10.7$	$0.73 \\ 5.46 \\ 0.89 \\ 13.05 \\ 0.08$	$0.73 \\ 4.78 \\ 0.87 \\ 11.28 \\ 0.08$	$0.73 \\ 1.81 \\ 0.87 \\ 0.53 \\ 0.08$	< -1.98 < -1.49 < -2.05 < -2.10 -3.25	-11.80 -10.12 -11.43 -10.43 -12.80
2055+2209 2055+3630 2108+4441 2113+2754 2113+4644	$\begin{array}{c} B2053{+}21\\ B2053{+}36\\ B2106{+}44\\ B2110{+}27\\ B2111{+}46\end{array}$	$1.227 \\ 4.515 \\ 2.410 \\ 0.831 \\ 0.986$	$\begin{array}{r} -2.017 \\ -7.524 \\ -0.501 \\ -1.813 \\ -0.694 \end{array}$	$\begin{array}{c} -0.00035(8)\\ -0.0116(3)\\ 0.0012(3)\\ 0.00031(4)\\ 0.01772(8) \end{array}$	50095.0 49753.0 50315.0 49133.0 47007.0	$254 \\ 472 \\ 292 \\ 384 \\ 601$	$18.5 \\ 20.2 \\ 17.3 \\ 23.6 \\ 35.2$	$0.54 \\ 1.86 \\ 0.64 \\ 0.89 \\ 84.39$	$0.51 \\ 0.69 \\ 0.61 \\ 0.79 \\ 8.20$	$\begin{array}{c} 0.51 \\ 0.12 \\ 0.61 \\ 0.71 \\ 2.56 \end{array}$	$< -1.55 \\ -2.58 \\ < -1.79 \\ < -1.73 \\ -1.53$	-11.64 -10.93 -11.55 -11.25 -10.24
2116+1414 2124+1407 2124-3358 2145-0750 2149+6329	B2113+14 B2122+13 — — B2148+63	2.272 1.441 202.794 62.296 2.631	-1.494 -1.594 -0.846 -0.115 -1.177	$egin{array}{c} -0.0039(4) \\ 0.0042(3) \\ 0.011(8) \\ -0.0010(4) \\ -0.00139(11) \end{array}$	$\begin{array}{c} 49855.0\\ 50276.0\\ 51284.0\\ 51173.0\\ 49852.0 \end{array}$	373 79 227 470 388	19.8 17.2 11.7 12.3 19.8	2.25 1.54 0.08 0.02 0.67	$1.87 \\ 0.73 \\ 0.08 \\ 0.02 \\ 0.56$	$0.41 \\ 0.73 \\ 0.08 \\ 0.02 \\ 0.23$	<-2.18 <-0.25 <-3.15 -3.70 -1.97	-10.74 -10.77 -12.66 -13.20 -10.97

Table 1. ... continued

PSR J	PSR B	$(s^{-1})^{\nu}$	$(10^{-15}s^{-2})^{\dot{\nu}}$	${\stackrel{\ddot{\nu}}{_{(10}-24}}_{s}{^{-3}})$	Epoch (MJD)	Ν	T_S (yr)	σ_1 (ms)	σ_2 (ms)	σ_3 (ms)	Δ_8	$\log \sigma_z(10 {\rm yr})$
J2150+5247	B2148+52	3.010	-91.574	-0.0243(11)	50094.0	401	18.5	6.18	3.68	0.20	-1.88	-10.17
J2155 - 3118	B2152 - 31	0.971	-1.169	0.0022(4)	50429.0	125	16.6	2.06	1.80	1.80	< -0.96	-11.00
J2157 + 4017	B2154 + 40	0.656	-1.477	-0.0376(4)	49686.0	474	20.5	46.24	8.26	0.98	-1.89	-9.86
$J_{2212+2933}$	B2210 + 29	0.995	-0.491	-0.00257(14)	50093.0	304	18.5	1.75	1.18	1.12	< -1.50	-10.80
J2219 + 4754	B2217 + 47	1.857	-9.537	-0.00296(5)	46471.0	510	35.3	7.64	2.61	0.61	-1.71	-10.55
J2222+2923	_	3.554	-0.078	0.0032(15)	51671.0	258	11.0	0.97	0.95	0.95	$<\!-2.04$	-11.23
$J_{2225+6535}$	B2224+65	1.465	-20.734	0.0151(11)	49142.0	517	23.7	19.39	16.46	0.80	-1.35	-9.87
$J_{2229+2643}$	_	335.816	-0.171	-0.011(6)	51625.0	279	11.1	0.04	0.04	0.04	< -3.18	-13.39
$J_{2229+6205}$	B2227 + 61	2.257	-11.489	-0.0117(9)	50081.0	215	18.2	3.88	2.80	0.45	< -1.74	-10.30
$J_{2242+6950}$	B2241 + 69	0.601	-1.741	-0.0003(3)	50092.0	115	18.5	3.54	3.27	3.27	< -0.28	-10.72
J2248 - 0101	_	2.095	-2.894	0.0354(8)	51270.0	171	12.0	3.20	0.81	0.48	-1.85	-10.27
$J_{2257+5909}$	B2255 + 58	2.716	-42.428	-0.102(3)	50502.0	236	16.1	16.41	5.88	0.14	-1.90	-9.71
$J_{2305+3100}$	$B_{2303+30}$	0.635	-1.165	-0.00131(11)	50302.0	278	17.4	1.44	1.14	0.70	< -1.44	-10.83
$J_{2305+4707}$	B2303 + 46	0.938	-0.500	-0.0012(7)	50088.0	186	18.5	4.49	4.44	4.44	< -0.70	-10.70
$J_{2308+5547}$	B2306 + 55	2.105	-0.884	-0.00551(14)	49841.0	394	19.7	2.02	0.87	0.51	$<\!-2.12$	-10.94
J2313+4253	B2310+42	2.862	-0.920	0.00629(8)	48202.7	499	26.3	3.62	0.94	0.12	-2.83	-10.99
$J_{2317+1439}$		290.255	-0.204	-0.005(7)	51656.0	230	11.0	0.04	0.04	0.04	< -3.39	-13.19
$J_{2317+2149}$	B2315 + 21	0.692	-0.502	-0.00008(3)	49142.0	300	20.2	0.55	0.54	0.54	< -1.85	-11.71
$J_{2321+6024}$	B2319+60	0.443	-1.382	-0.00118(4)	49332.0	348	22.6	3.14	1.38	1.12	< -1.11	-10.69
$J_{2322+2057}$	_	207.968	-0.418	0.007(11)	51335.0	151	11.4	0.08	0.07	0.04	< -2.99	-12.73
J2325+6316	B2323+63	0.696	-1.370	0.00053(11)	48714.0	381	26.1	4.58	4.42	4.42	$<\!-1.16$	-10.67
$J_{2326+6113}$	B2324 + 60	4.280	-6.458	0.00202(19)	50069.0	395	18.5	0.52	0.46	0.27	-2.57	-11.29
$J_{2330-2005}$	B2327 - 20	0.608	-1.714	-0.00007(12)	50304.0	232	17.3	1.11	1.10	1.10	< -1.37	-11.96
$J_{2337+6151}$	$B_{2334+61}$	2.019	-781.495	3.1256(8)	50094.0	465	18.5	1064.52	4.43	1.19	-0.33	-8.29
$J_{2346-0609}$	—	0.846	-0.977	-0.0014(3)	51426.0	236	11.2	0.63	0.60	0.60	$<\!-1.94$	-11.37
J2354+6155	B2351 + 61	1.058	-18.219	0.0233(4)	49276.0	375	22.8	23.91	6.66	0.42	-1.89	-9.99

shorter time intervals of between 1 and 35-years. Clearly any simple classification scheme would change depending on the length of the data span.

Glitch events lead to clear signatures in the timing residuals. As the fitting procedure used for Figure 3 removes a quadratic-term, any glitch event will exhibit a cusp (corresponding to a local maximum) in the timing residuals (good examples being PSRs B0154+61, B0525+21 and B2255+58). A large number of unpublished glitch events can be identified in these data sets and will be described in a forthcoming publication. We discuss the phenomenon known as "slow glitches" in §3.2.4.

3.1 Ruling out some models of timing noise

Some pulsars in our sample are also observed as part of longterm timing programs at other observatories. In all such cases we see the same large-scale features and hence timing noise is not caused by observing systems or the data processing being carried out at a particular observatory. For instance, Shabanova, Lyne & Urama (2001) combined data from the Jodrell Bank, Hartebeesthoek and Pushchino observatories for PSR B1642-03 and saw no observatorydependent artefacts.

The timing noise features are also not caused by the off-line processing. We have used the TEMPO2 timing package which has been designed for high precision timing applications and is accurate for known physical effects at the 1 ns level of precision (Hobbs, Edwards & Manchester 2006). However, we have compared timing residuals using three pulsar timing packages, PSRTIME, TEMPO and TEMPO2 for many of our pulsars and see the same features in all cases. The timing procedure relies on corrections being applied to correct the observatory clocks to the terrestrial time scale. Inaccuracies in this time transfer and in the terrestrial time scale are expected to be at the 100 ns-1 μ s level (see, e.g. Rodin 2008) which will not affect the features of the timing noise described here. Finally, TEMPO2 converts the ob-

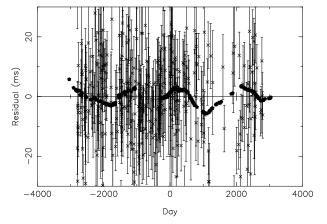


Figure 4. The timing residuals for PSR B1900+01 (filled cirlces) overlaid on the timing residuals for PSR B1745-20 (cross symbols).

served TOAs to barycentric arrival times using a planetary ephemeris. Changing between the DE200, DE405 and DE414 ephemerides (Standish 2004) only changes the rms timing residuals by $\sim 1 \,\mu$ s and does not affect the large-scale timing noise.

For high-precision millisecond-pulsar timing, small features in the timing residuals can occur from incomplete calibration of the polarisation of the pulse profiles and are likely to be a small fraction of the pulse width. However, the timing residuals described in this paper are much larger than a typical pulse width. In addition, changes in pulse shape are likely to produce small step-changes in the timing residuals. The timing noise phenomena described here produce much larger effects and have different characteristic shapes in the residuals.

It has been postulated that the effects of interstellar or interplanetary dispersion measure (DM) variations may lead to timing noise. However, any effects caused by the interstellar medium (ISM) will be dependent upon the observing frequency. As shown in Figure 6, the timing noise seen in

0011+47 0.0362 0.0292	小小小小	0031-07 1995 20 19 1995		0034-0634 0.0004 0.2092		0037+56 4,7802 4,2748	
0045+33 0.0124 0.0102		0052+51 0.0112 0.0053	I HAR AND AND IN	0053+47 0.0436 0.0924		0059+85 0.1678 0.0998	\sim
0105+65 0.6601 0.5143		0105+68 0.0173 0.0162		0108-1431 0,0316 0.0392	finisting the	0114+58 0.9431 9.2973	\sim
01.34-2937 0.0013 0.0097		0135+57 0.2927 1.0745	$\sum n = 1$	0138+59 0.0080 0.0065	······································	0144+59 0.0164 0.0836	$\langle \rangle \sim$
0149-16 0.0398 0.0478		0153+39 45.1657 24.9319		0154+61 0.1147 0.0488	\sim	0215+6218 0.0055 0.0100	W. w
0218+4232 0.0003 0.1279		0225+70 0.0118 0.0081	I III Den Minister I III	0301+19 0.0313 0.0225		0320+39 0,0147 0,0049	
9329+54 04388 0.0443	· · · · · · · · · · · · · · · · · · ·	0.331+45 0.0031 0.0114		0.339+53 0.0360 0.0186	·) ··································	0353+52 0.0062 0.0316	Mart m
0402+-61 0.1232 0.2072	L	0410+89 0.0050 0.0127	Hand to be first the	0421-0345 0.0084 0.0039	Pression 2 1 Pres	0448-2749 0.0068 0.0151	·****
0447-12 0.0128 0.0292	anteritier antiger ant	0450-18 0.1187 0.2162	· · · · · · · · · · · · · · · · · · ·	0450+55 0.2466 0.7237	~~/	0459-0210 0.0106 0.0093	ĝena i i i
0458+46 0.0557 0.0872	<u> </u>	0520-2553 0.0024 0.0099	11 I II	0.0024 0.0068	in in the state of the second	0.0291	
0538+2817 0.0527 0.3682	\sim	0540+23 0.5301 2.1552		0609+37 0.0167 0.0561		0613-0200 0.0003 0.0955	A State of the second
0611+22 8.6230 25.7435	\sim	0621+1002 0.0003 0.0100	New Inter	0621-04 0.0085 0.0085	in fiel ingenter	0620+24 0.0758 0.0537	$\sim \sim \sim$
0628-28 0.4954 0.3961	~/	0643+80 (0.0106 0.0087	Maincinsteinsteiliteten, Isia	0656+14 0.7737 2.0102		0855+84 0.0048 0.0246	
0725-1635 0.0038 0.0090	inen it inen	0727-18 0.5837 1.1441	1	0740-28 0,8130 4,8754	$\sim \sim$	0751+1807 0.0003 0.0858	
0751+32 0.0128 0.0089		0509+74 0.0093 0.0072		0818-13 0.0041 0.0033	The Land And Street Street of the	0820+02 0.0110 0.0127	
0823-96 0.4958 0.4314		0826-34 0.0896 0.0464	1. 1999年 1月11日 第	0834+06 2,5887 2,0323	I htmaniper provident	0844-35 0.0124 0.0111	1 41111
0641+80 0.0222 0.0139		0853-33 0.0162 0.0128	Presidenti di I des	0906-17 0.0068 0.0169	"Philipping	0917+63 0.0056 0.0036	· · · · · · · · · · · · · · · · · · ·
0919+06 0.7083 1.6448	·	0.0259 0.0238		0942-13 0.0039 0.0069	المجاد فيلويدونية المؤاليمة المعاديد.	0943+10 190.8246 173.8394	" They want
0950+08 0.0461 0.1822	\sim	1010-23 0.0287 0.0114	Winne Merri 18	1012+5307 0.0623 11.8531		1016-16 0.0190 0.0105	telefiker misistelike
1022+1001 0.0002 0.0103		1024-0719 0.0004 0.0868		1034-3224 0.0154 0.0134	(Albertalis) - 1 - 1	1039-19 0.0137 0.0099	11-1-1
1047-3032 0.0141 0.0428	14 1 AL	1112+50 0.0127 0.0076		1133+18 0.0365 0.0334		1141-3107 0.2455 0.4560	$\wedge . /$
1141-3322 0.0303 0.1041	A-	1238+21 0.0106 0.0095	机制制	1237+25 0.0210 0.0102		1254-10 0.0103 0.0167	- 14
1257+12 0.0005 0.0767	-	1.309-12 0.0071 0.0159		1.322+63 0.0385 0.0675	. (c+141.44 intriduction - 144)	1332-3032 0.0811 0.1247	****
1455-3330 0.0004 0.0524		1508+55 0.5567 0.7526	·	1518+4904 0.0002 0.0059	·	1530+27 0.0225 0.0200	marinitistes the

Figure 3. Timing residuals after subtraction of the pulsar's spin frequency and its first derivative over the 38 years from MJD 39856 (year 1968) to 53736 (year 2006). The three labels on the left provide the pulsar name, the range from the minimum to maximum residuals (s) and the same range scales by the pulsar's rotational period.

our data is identical at all observing frequencies and so the large-scale low frequency noise is not caused by the ISM. It is, however, possible that some smaller scale variations are due to the ISM. A recent analysis of millisecond pulsars (You et al. 2007a) shows typical timing variations caused by variations in the pulsar's DM of up to a few microseconds (at an observing frequency \sim 1.4 GHz). Interplanetary DM variations, mainly due to the solar wind (You et al. 2007b), also induce frequency-dependent residuals, but these are modelled with sufficient precision within TEMPO2.

$\mathbf{3.2}$ Properties of the timing noise

3.2.1The "amount" of timing noise

In order to characterise the stability of each pulsar and to determine a measure of the "amount of timing noise" we

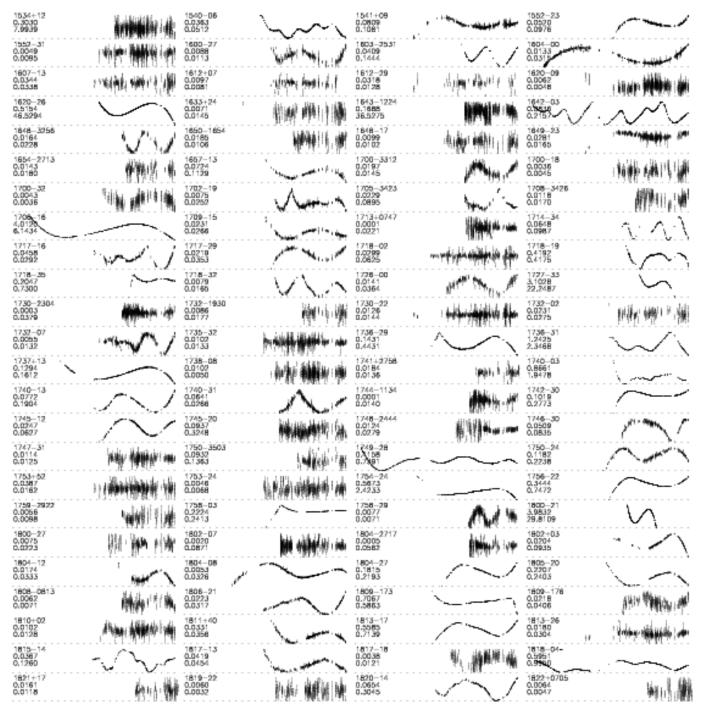


Figure 3. . . . continued

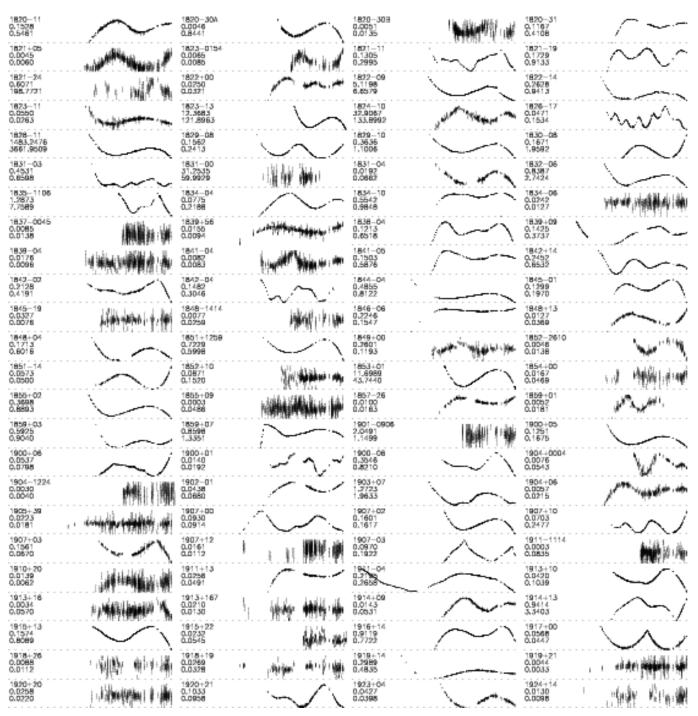
first calculate the Δ_8 value introduced by Arzoumanian et al. (1994),

$$\Delta_8 = \log_{10} \left(\frac{1}{6\nu} |\ddot{\nu}| t^3 \right) \tag{1}$$

where the spin-frequency, ν , and its second derivative, $\ddot{\nu}$, are measured over a $t = 10^8$ s interval⁵. As our pulsar datasets contain at least 10 yr of data, we compare the average

 $^5\,$ This interval of $\sim 3.16\,{\rm yr}$ has no physical meaning and was the typical data span for the Arzoumanian et al. (1994) data sets.

 Δ_8 value (listed in Table 1) to its variance obtained by fitting for ν and $\ddot{\nu}$ in unique 3 yr segments. Upper bounds are provided for pulsars in which the measured $\ddot{\nu}$ is not significant at the 2σ level. In Figure 7 we plot Δ_8 versus the pulse period derivative. The dotted line corresponds to $\Delta_8 = 6.6 + 0.6 \log \dot{P}$ as obtained by Arzoumanian et al. (1994) by eye. Our data suggest that this is slightly low; a linear least-squares fit to our data for non-recycled pulsars and where the Δ_8 measurement is not an upper-limit (shown as a dashed line) gives that



An analysis of the timing irregularities for 366 pulsars 11

Figure 3. . . . continued

 $\Delta_8 = 5.1 + 0.5 \log \dot{P}.$

 $.5\log\dot{P}.$ (2)

We therefore confirm the correlation between timing noise and spin-down rate (and the implication that younger pulsars with large spin-down rates exhibit more timing noise than older pulsars) that has been described in earlier work.

The Δ_8 parameter provides a measure of the pulsar noise at a single time scale. Full information about the spectral components of a data set are needed to characterise the timing noise in detail. Unfortunately, both the irregular data sampling and the low frequency noise process make power spectral determination difficult (however see §3.2.3). Matsakis, Taylor & Eubanks (1997) generalised the Allan variance (traditionally used for measuring clock stability) to obtain a statistic that provides a measure of pulsar stability at various time scales. Their parameter,

$$\sigma_z(\tau) = \frac{\tau^2}{2\sqrt{5}} \langle c^2 \rangle^{1/2},\tag{3}$$

where the magnitude, c, of cubic terms fitted to short sections of the dataspan (of length τ) are averaged. For timing residuals whose power spectral density can be modelled as

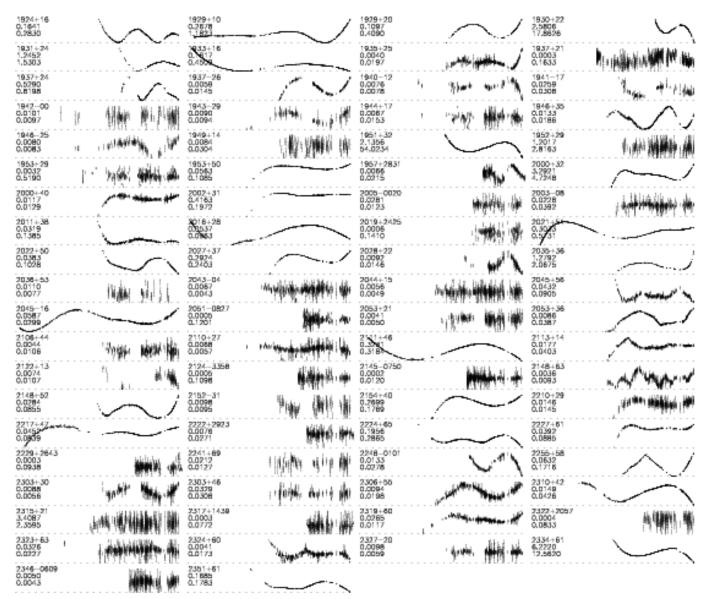


Figure 3. . . . continued

$$S(f) \propto f^{\alpha}$$
 (4)

then, for $\alpha < +1$, $\sigma_z(\tau)$ will also follow a power-law with

$$\sigma_z(\tau) \propto \tau^{\rho} \tag{5}$$

where $\beta = -(\alpha + 3)/2$. Models of timing noise (e.g. D'Alessandro et al. 1995) which assume that the pulsar spin is affected by a random walk in the pulse phase, frequency or slow-down rate produce a power-law for the power spectral density with $\alpha = -1$, -3 and -5 respectively (corresponding to $\beta = -1$, 0 and +1). Timing residuals not affected by timing noise will have a flat spectrum ($\alpha = 0$) and hence $\beta = -3/2$. In Figure 8 we show representative $\sigma_z(\tau)$ plots. As expected for PSR B0031–07, whose residuals are dominated by TOA uncertainties, $\sigma_z(\tau)$ has a gradient of $\beta = -3/2$ (dotted line) with the possibility of a turn-over corresponding to small-amplitude timing noise at large time scales (> 10 yr). The timing residuals for PSR B0628–28 were reported in D'Alessandro et al. (1995) as being consistent with phase noise ($\beta = -1$). However, our results show that $\sigma_z(\tau)$ decreases with $\beta = -1$ until a time-scale around 2 yr before increasing with $\beta = +1$ (or $\alpha = -5$) corresponding, in the idealised model, to a random walk in $\ddot{\nu}$. $\sigma_z(\tau)$ for PSR B1642–03 has a more complex oscillatory form. We therefore confirm the conclusion of Cordes & Downs (1985) that the timing residuals can not be modelled by a simple random walk process.

In order to search for correlations with the amount of timing noise and various pulsar parameters we tabulate, in Table 1, $\sigma_z(10yr)$ and plot this parameter in Figure 9. The following correlations are found:

• $\sigma_z(10\text{yr})$ versus ν : the correlation coefficient measured using only the non-recycled pulsars is $\rho = 0.3$. We therefore confirm the Cordes & Helfand (1980) conclusion that timing noise is only weakly correlated with pulse period. We also highlight that the recycled pulsars significantly deviate from the trend given by the non-recycled pulsars.

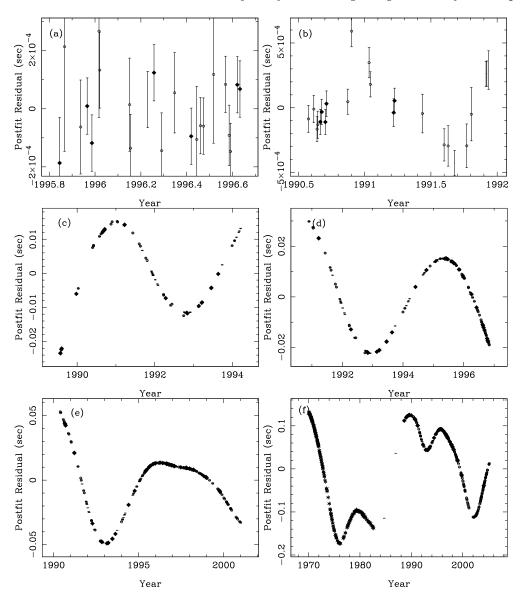


Figure 5. The timing residuals for PSR B1818-04 obtained from different section of the entire data-span available. In each section the pulsar's spin-frequency and its first derivative have been fitted. The data spans are approximately a) 1 yr, b) 1.5 yr, c) 5 yr, d) 6 yr, e) 11 yr and f) the full 35 yr.

• $\sigma_z(10\text{yr})$ versus $\dot{\nu}$: In this case $\rho = 0.76$ confirming that timing noise is strongly correlated with the pulse frequency derivative with pulsars having the fastest spin-down rate being more affected by timing noise than pulsars (such as the millisecond pulsars) with slower spin-down rates.

• $\sigma_z(10\text{yr})$ versus τ_c : The strong anti-correlation with $\dot{\nu}$ and weak correlation with ν implies that a large anti-correlation exists between timing noise and characteristic age ($\rho = -0.76$); pulsars with small characteristic ages exhibit more timing noise than older pulsars. We note that the amount of timing noise in millisecond pulsars seems to follow this correlation.

• $\sigma_z(10\text{yr})$ versus B_s : A weak correlation ($\rho = 0.50$) exists with the surface magnetic field strength. A significant outlying point has $B_s \sim 2 \times 10^9$ G and corresponds to the triple pulsar system PSR B1620-26 in the globular cluster M4. The high σ_z value can be explained as being caused by the acceleration of the pulsar in the cluster's gravitational

field. The timing residuals for this pulsar have been studied by numerous authors (e.g. Thorsett et al., 1999, Ford et al. 2000 and Beer, King & Pringle 2004).

• $\sigma_z(10\text{yr})$ versus \dot{E} : A strong anti-correlation ($\rho = -0.71$) exists with the spin-down energy loss rate $\dot{E} \propto \dot{P}/P \propto \dot{\nu}\nu$.

• $\log_{10}[\sigma_z(10\text{yr})]$ versus time span: No correlation is found between the pulsar stability at 10 yr and the total observational period ($\rho = -0.03$).

In order to predict the amount of timing noise for a given pulsar we searched through multiple combinations of $\nu^{\alpha}\dot{\nu}^{\beta}$ and obtained a maximum correlation coefficient of $\rho = 0.77$ for

$$\log_{10}[\sigma_z(10\text{yr})] = -1.37 \log_{10}[\nu^{0.29} |\dot{\nu}|^{-0.55}] + 0.52.$$
 (6)

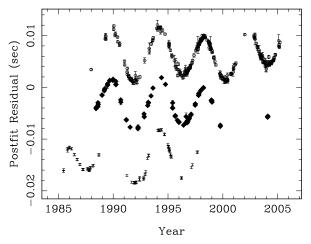


Figure 6. The timing residuals for PSR B1540-06 with an arbitrary offset applied between observations at different observing frequencies. The bottom set of residuals contains observations close to 400 MHz, the middle residuals at 600 MHz and the top at 1400 MHz.

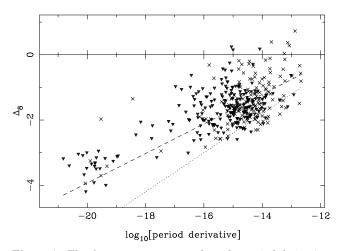


Figure 7. The Δ_8 parameter versus the pulse period derivative. Upper limits are displayed as downward pointing triangles. The dotted line gives the best fit to the data of Arzoumanian et al. (1994). The dashed line is the best fit straight line to our observations.

This expression⁶, plotted in Figure 10, allows the prediction the amount of intrinsic timing noise over a 10 yr time scale for any pulsar. In order for pulsar timing array experiments to be sensitive to gravitational wave signals it is necessary for $\sigma_z(10 \text{ yr}) \leq 10^{-14}$ (e.g. Hobbs et al. 2009). On a 10 yr timescale our results suggest that the residuals for the majority of the millisecond pulsars in our sample will be dominated by timing noise and not by the residuals induced by the gravitational wave background (assuming that such a background exists and that the expression above is valid for millisecond pulsars). However, there are a few pulsars where the timing noise is at a much lower level. For instance, the timing residuals for PSR J0437-4715 have an rms of ~ 200 ns over a ten-year time scale (Verbiest et al.

⁶ Note that $\nu^{0.29} |\dot{\nu}|^{-0.55}$ can be written in terms of the characteristic age and pulse period as $\sim (P\tau_c)^{0.3}$.

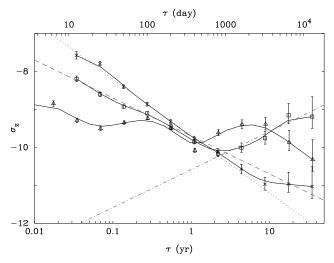


Figure 8. $\sigma_z(\tau)$ for PSRs B0031-07 (cross symbols), B0626-28 (square) and B1642-03 (triangle). The dotted line indicate timing residuals with spectral exponents of $\alpha = 0$, the dashed line for $\alpha = -1$ and the dot-dashed line for $\alpha = -5$. The solid lines are a cubic spline fit through the data points.

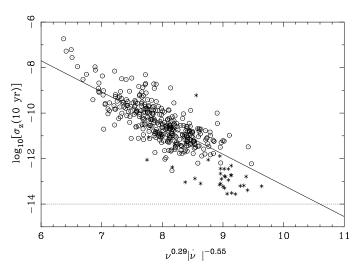


Figure 10. $\sigma_z(10\text{yr})$ is plotted versus $\nu^{\alpha}|\dot{\nu}|^{\beta}$ where α and β were chosen to produce the highest correlation coefficient for the non-recycled pulsars (circles). The recycled pulsars are overlaid (star symbols). The horizontal dotted line is the predicted level of a gravitational wave background.

2008). A study of the timing noise for the most stable millisecond pulsars is currently being undertaken and will be published elsewhere.

3.2.2 Significant $\ddot{\nu}$ values

The residuals for pulsars whose residuals are dominated by a significant $\ddot{\nu}$ value take the form of a cubic polynomial. For a pulsar slowing down by magnetic dipole braking then the value of $\ddot{\nu}$ is expected to be

$$\ddot{\nu} = \frac{n\dot{\nu}^2}{\nu} \tag{7}$$

where the braking index, n = 3. The measured braking indices for the non-recycled pulsars range from -287986 to

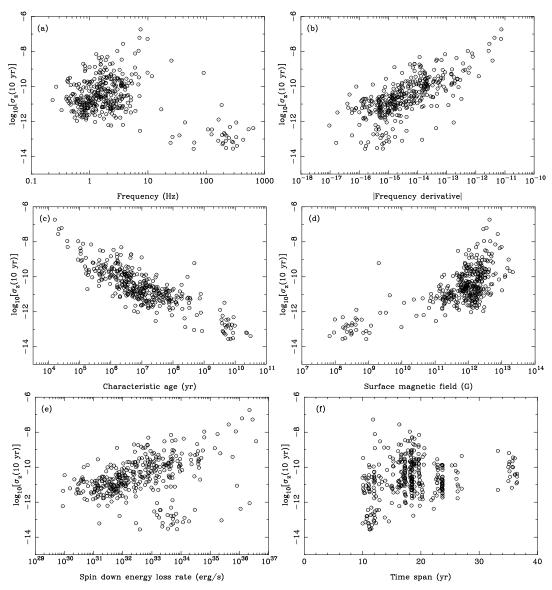


Figure 9. $\sigma_z(10yr)$ versus (a) pulse frequency, (b) frequency derivative, (c) characteristic age, (d) surface magnetic field strength, (e) energy loss rate and (f) data span.

+36246 with a mean of -1713 and median of 22. If we restrict our sample to pulsars where we have data spanning more than 30 years we obtain braking indices ranging from -1701 to +36246 with a mean of +3750 and median of +29. For the simple model of magnetic dipole braking then the $\ddot{\nu}$ value will be positive. Out of our sample of 366 pulsars, 193 (53%) have a positive $\ddot{\nu}$ value and the remaining 173 (47%) have negative $\ddot{\nu}$ (we obtain similar statistics if we restrict our sample to only those pulsars with significantly measured $\ddot{\nu}$ values). As concluded in H04, the observed $\ddot{\nu}$ values for the majority of pulsars are not caused by magnetic dipole radiation nor any other systematic loss of rotational energy, but are dominated by the amount of timing noise present in the residuals and the data span.

Johnston & Galloway (1999, JG99) derived a new method for determining pulsar braking indices which only requires measurements of ν and $\dot{\nu}$. Our sample contains 17 pulsars that are in common with the JG99 sample. In general our braking indices are not consistent with those in JG99.

To understand the reason for this inconsistency we consider PSR B0740-28 for which we have a ~ 21 yr data-span. Our measurement for n is inconsistent with JG99 who obtain a positive value n = 25.6(8). With our entire data-span we obtain n = -10.0(7). If we select a shorter data-set between MJDs 46690 and 51162 we obtain n = -65.7(7) and between MJDs 48892 and 53451 we get n = +68.5(5). If we measure the pulse parameters from both the earliest 3 yr of data and the most recent then we can use the same methodology as JG99. Using this method we obtain that n = 18.5(3). A similar analysis using $\sim 200 \,\mathrm{d}$ of data gives n = -48(2). The work of Alpar & Baykal (2006) was based upon JG99 and concluded that many pulsars with anomalous positive $\ddot{\nu}$ measurements obey a scaling between $\ddot{\nu}$ and glitch parameters. They also reported that negative $\ddot{\nu}$ values can be understood in terms of glitches that were missed or unresolved. However, as our results are not consistent with those analysed in the JG99 paper, the Alpar & Baykal (2006) and JG99 conclusions need to be treated with caution.

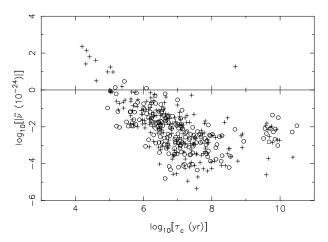


Figure 11. The measured $\ddot{\nu}$ values versus characteristic ages. Pulsars with $\ddot{\nu} > 0$ are indicated using 'plus' signs, with 'circles' for those with $\ddot{\nu} < 0$.

Plotting the $\ddot{\nu}$ values versus characteristic age (Figure 11 allows us to identify that the six youngest pulsars in our sample all have $\ddot{\nu} > 0$ (as indicated with 'plus' symbols on the diagram). Glitch events prior to the first observation will induce $\ddot{\nu} > 0$ (e.g. Lyne, Shemar & Graham-Smith 2000). Our data are therefore consistent with the timing residuals for all pulsars younger than $\tau_c \sim 10^5$ yr being dominated by the recovery from a glitch (or from glitch events that occurred during the observation span). For the very youngest pulsars it seems that glitch activity is small (Shemar & Lyne 1996) and any timing noise is dominated by magnetic braking. Hence, for these pulsars braking indices close to 3 are expected and observed. For pulsars with characteristic ages > 10^5 , 52% have $\ddot{\nu} > 0$ and the remainder (48%) have $\ddot{\nu} < 0$. As almost equal numbers of pulsars have each sign of $\ddot{\nu}$ we suggest that the timing noise seen in older pulsars is not caused by glitch recovery nor magnetic braking, but from some other process.

In the timing residuals that span many years we see many fewer cubic structures (corresponding to large, significant $\ddot{\nu}$ values) than for shorter data spans. In Figure 12 we plot $|\ddot{\nu}|$ values obtained from the PSR B0329+59 data set with various data spans. For data spanning ~ 10 yr we measure a large, significant $\ddot{\nu}$ value and, hence, the timing residuals take the form of a cubic polynomial. For data spanning more than ~ 25 yr we see no significant cubic term. The braking index measured from the $\ddot{\nu}$ value with the longest data span of n = 75 is still significantly greater than that expected from magnetic dipole braking.

For the pulsars dominated by a significant $\ddot{\nu}$ we plot, in Figure 13, the timing residuals after a cubic polynomial has been fitted and removed. In the presence of a steep rednoise spectrum we would expect the resulting residuals to be dominated by a quartic polynomial. However, in most cases we see significantly more quasi-periodic structures (good examples being PSRs B1540-06, B1826-17, B1828-11 and B1853+01). The recycled pulsars, PSR B1620-26 and B1820-30A are unusual in that they are the only recycled pulsars with large frequency derivatives. They both lie close to the cores of globular clusters (M4 and NGC6624 respectively) and the significant $\ddot{\nu}$ values can therefore be explained as being caused by the acceleration of the pul-

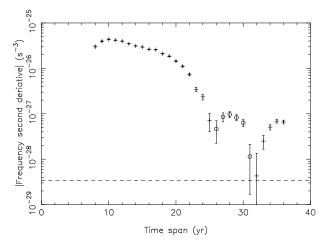


Figure 12. Values of $|\ddot{\nu}|$ obtained using differing data spans for PSR B0329+54. The circles indicate $\ddot{\nu} < 0$ and the cross symbols otherwise. The horizontal dashed line indicates $\ddot{\nu} = 3.4 \times 10^{-29}$, the value expected if the spin-down is dominated by magnetic dipole braking.

sar in the gravitational field of the cluster as a whole or of neighbouring stars.

3.2.3 Periodicities

For each of our pulsars we have obtained a power spectrum. A detailed description of our method for obtaining power spectra in the presence of steep red-noise and irregularly sampled data is beyond the scope of this paper and will be presented elsewhere. Here we concentrate on those pulsars (PSRs B1540-06, B1642-03, B1818-04, B1826-17, B1828-11 and B2148+63) which show significant periodicities or quasi-periodic structures. A Lomb-Scargle power spectrum that has been oversampled by a factor of four (Press et al. 1986) for each of these pulsars is shown in Figure 14 after whitening the timing residuals by fitting a $\ddot{\nu}$ term.

• **PSR B1540–06:** A significant periodicity is observed with a period of 4.38 yr. It is possible that the periodic signal is caused by the orbital motion of an unmodelled Earth-mass planetary companion. Including such a companion in the timing fit indicates an orbital period of $P_b = 1530(3)$ days, a projected semi-major axis of $a \sin i = 0.00393(7)$ and an epoch of periastron of $T_0 = 48992(5)$. The rms timing residual decreases from 7.0 ms without subtracting a cubic term or binary companion, 3.0 ms after subtracting the cubic term alone and 1.1 ms after subtracting the cubic and binary parameters. However, significant structure remains in the timing residuals after the removal of these terms and we do not consider this as compelling evidence for a planetary companion. In the top-left panel of Figure 15 we show one oscillation of the timing residuals. For this pulsar the radii of curvature (and hence the magnitude of the local value of $\dot{\nu}$) at the maxima and minima are similar.

• **PSR B1642–03:** The timing residuals for this pulsar show a clear quasi-periodic structure. The time between successive peaks ranges from 3.4 yr to 6.6 yr. In Figure 15 we show three local maxima and overplot dashed lines with a gradient of $+5 \times 10^{-5}$ s day⁻¹. We note that the radius of

An analysis of the timing irregularities for 366 pulsars 17

0052+51 0.0087 0.0041		0069+65 0.0229 0.0138		0114+68 0.1690 1.6659	\sim	0144+59 0.0070 0.0355	\sim
0149-16 0.0072 0.0086	1719 1 Harriston .	0.0179 0.0129	Investility in the second	0.0319 0.0165	······································	0353+57 0.0031 0.0157	month 1
0402+61 0.0538 0.0904	$\sqrt{2}$	0410+69 0.0035 0.0090	The second states into	0421-0345 0,0086 0,0040	PRIMIT	0450-18 0,0470 0,0856	\sim
0450+55 0.0783 0.2298	$\sim\sim$	0458+46 0.0199 0.0312	**************************************	0523+11 0.0025 0.0071		0638+2817 0.0025 0.0171	yest by
0540+23 0.0394 0.1604	~ 1	0609+37 0.0057 0.0193	······	0611+22 2.1251 6.3442	\sim	0843+80 0.0054 0.0044	Hariatian an I
0656+14 0.0431 0.1121	~~	0727-18 0.2500 0.4900	V~/	0820+02 0,0102 0,0118	· · · · · · · · · · · · · · · · · · ·	0844-35 0.0084 0.0075	1 411
0906-17 0.0048 0.0113	1111 A.	0919+06 0.1803 0.4186	~~~~~~~~~~~~~~~~~~~~~~~~~~~~~~~~~~~~~~~	0943+10 55.3111 50.3879		1141-3107 0.1405 0.2609	$\Delta \Delta$
1141-3322 0.0177 0.0606	N	1237+25 0.011 0.8502		1322+83 0.0161 0.0241	I SAY HA MATTER	1508+55 0.1145 0.1548	~/
1540-06 0.0117 0.0168	MAN	1541+09 0.0341 0.0456	ithe worth.	1562-23 0.0102 0.0192	المنافقين والمعادين	1604-00 0.000	1. 1. 1. 1. 1. 1. 1. 1. 1. 1. 1. 1. 1. 1
1620-26 0.0125 1.1280	~	1649-23 0.0129 0.0076	-	1857-13 0.0189 0.0264	and the second s	1700-3312 0.0118 0.0087	NAME IN
1700-32 0.0029 0.0024		1708-3428 0.0107 0.0155	HIMIN W	1706-16 0.3840 0.5835	/~/	1709-15 0.0093 0.0107	There my land
1717-29 0.0045 0.0073		1718-35 0.1978 0.7048	~~	1726-00 0.0072 0.0187	朝鮮の言語	1727-33 0.1888 1.3541	\sim
1738-29 0.1736 0.5375		1737+13 0.0267 0.0333		1740-13 0.0772 0.1906	· · · · · · · · · · · · · · · · · · ·	1740-31 0.8425 0.0176	VALIN
1742-30 0.0465 0.1268	\sim	1745-12 0.0161 0.0410	5-1	1754-24 0.2642 1.1285		1756-22 0.0584 0.1267	$\sim \sim$
1800-21 13.1712 98.5741	MANN	1602+03 0.0147 0.0670	1-1	1804-12 0.0066 0.0126	i New 'w	1804-08 0.0029 0.0176	~~~
1804-27 0.0164 0.0188	W. Mys	1805-20 0.0308 0.0335	Horas And W	1806-21 0,0117 0,0167	Way!	1809-173 0,3744 0,3106	1
1809-176 0.0155 0.0289	机物料和制	1811+40 0.0070 0.0075	Hell Maria J	1813-17 0.1669 0.2133	5~~	1817-13 0.0111 0.0120	A Wall Watch
1817-18 0.0036 0.0118	此、劉林朝、御	1820-11 0.0720 0.2574	"manther"	1820-30A 0.0005 0.0964	MANNA M	1820-31 0.0430 0.1515	1-1
1821+05 0.0037 0.0049	WANNA	1823-0154 0.0038 0.0051		1822-09 1,2843 1,6702	~~.1	1822-14 0.0669 0.2397	V~~~
1823—11 0.0259 0.0124	-	1823-13 0.4877 4.6099	\sim	1824-10 0.0232 0.0943	HUN HUNN	1826-17 0.0330 0.1074	MM.~

Figure 13. Pulsar timing residuals after the removal of a cubic term.

curvature is smaller at local maxima than minima suggesting that the residuals between a local maxima and the next minima can be modelled simply as two discrete $\dot{\nu}$ values. This pulsar therefore has three separate slow down rates. The quasi-periodic nature of the timing residuals implies that the power spectrum (Figure 14) does not show a single periodicity, but rather multiple low frequency components (which we consider as evidence against the free-precession model of Shabanova, Lyne & Urama 2001).

• **PSR B1818–04:** The timing residuals shows a clear oscillation where the time between local maxima ranges between ~ 7 and ~ 10 years. The spectrum contains significant low frequency power, but no significant individual periodicities.

• **PSR B1826–17:** The power spectrum for this pulsar shows a significant periodicity of 2.9 yr. However, the time between successive peaks ranges from 2.4 to 3.2 yr suggesting a variation in this periodicity of ~ 10%. It is clear from Figure 15 that this pulsar is similar to PSR B1642–03 where

local maxima have a smaller radii of curvature than local minima.

• PSR B1828-11: The timing residuals for PSR B1828-11 are dominated by a significant frequency derivative. However, if this cubic polynomial term is fitted and removed then the timing residuals show the clear periodic structures reported by Stairs, Lyne & Shemar (2000). Previously these periodicities, and correlated pulse shape changes, have been explained by free-precession of the neutron star. However, counter theoretical arguments have been put forward stating that the interior superfluid in the neutron star would damp out any free-precessional effects on a short time scale (Shaham 1977; Sedrakian, Wasserman & Cordes 1999). Our spectral analysis agrees with that of Stairs, Lyne & Shemar (2000) clearly showing a highlystable significant periodicity at $\sim 500 \,\mathrm{d}$. A close-up study of one oscillation (Figure 15) shows three components plotted as dashed lines which suggests that the local minima are

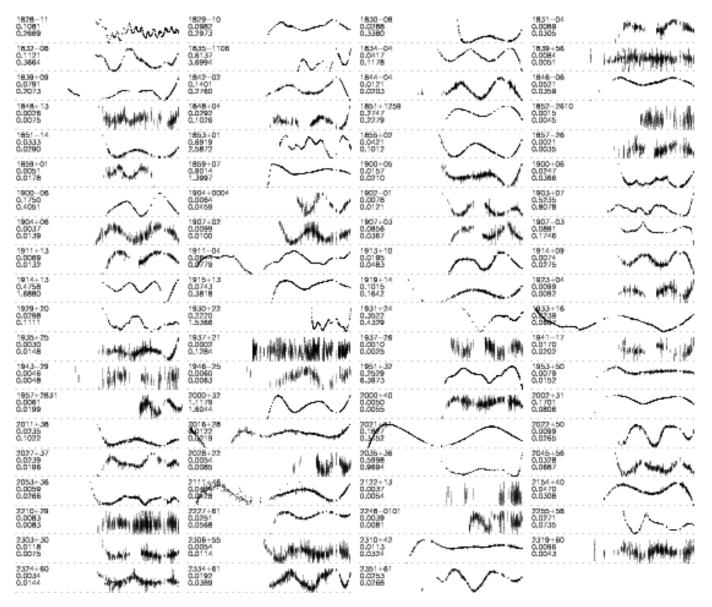


Figure 13. ... continued

made up of two components whereas local maxima only have one component.

• **PSR B2148+63:** The timing noise is at a much lower level compared with the TOA uncertainties for this pulsar. However, the periodogram shows clear periodicities with 3.2 yr (~ 1200 d), 7.1 yr and, at a lower level, 2.1 yr. In contrast to the residuals for PSR B1642-03 and B1826-17 this pulsar exhibits larger radii of curvature at local maxima than at minima.

For completeness we note that it has often been proposed that PSR B0329+59 has planetary companions. Demiański & Prószyński (1979) and Bailes, Lyne & Shemar (1993) found a three-year periodicity in the timing residuals. However, Shabanova (1995) found no clear evidence for a three-year period, but did present the possibility of a 16.8 yr periodicity. Konacki et al. (1999) argued that there is no evidence for planetary companions. Our data set, which spans 36.5 yr, also shows no evidence for either a 3 yr nor a 16.8 yr periodicity and we believe that the timing noise for PSR B0329+59 has a similar form to the other pulsars in our sample.

3.2.4 Slow glitches

Zou et al. (2004) reported a phenomenon known as "slow glitches" for PSRs B1822–09 and J1825–0935. "Slow glitches" are characterised by a permanent increase in frequency, but no significant change in the slow-down rate. More recently Shabanova (2007) identified a further five slow glitches in the timing of PSR B1822–09. In Figure 16 we present our timing residuals for this pulsar between MJD 49708 and 53426. The epochs of the slow-glitches reported by Shabanova (2007) are indicated by vertical lines. The observed timing residuals are not dis-similar to those plotted in Figure 15 and described in §3.2.3. We therefore suggest that slow-glitches are not a unique phenomenon, but

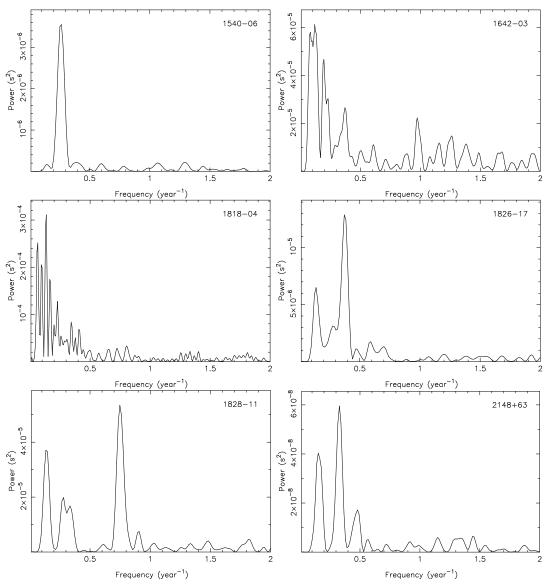


Figure 14. Power spectra of PSRs B1540-06, B1642-03, B1818-04, B1826-17, B1828-11 and B2148+63.

are caused by the same process as the timing noise seen in our sample of pulsars.

4 CONCLUSION

We have presented the timing residuals of 366 pulsars over the past 36 yr. These residuals show that

- timing noise is widespread in pulsars (§2).
- the timing noise described here is not an artefact of the observing systems nor offline processing ($\S3.1$).
- timing noise is inversely correlated with characteristic age, τ_c (§3.2.1).
- the timing noise cannot be explained using a simple random walk model in the pulse phase, frequency or spindown rate ($\S 3.2.1$).

• the structures seen in the timing noise vary with data span. As more data is collected more quasi-periodic features are observed. Shorter data spans generally exhibit a signif-

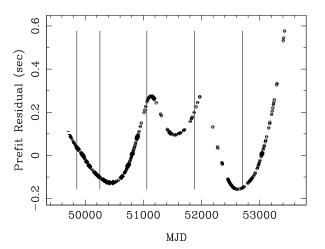


Figure 16. The timing residuals for PSR B1822–09 from MJD 49708 to 53426. The time of "slow-glitch" events as reported by Shabanova (2007) are indicated by vertical lines.

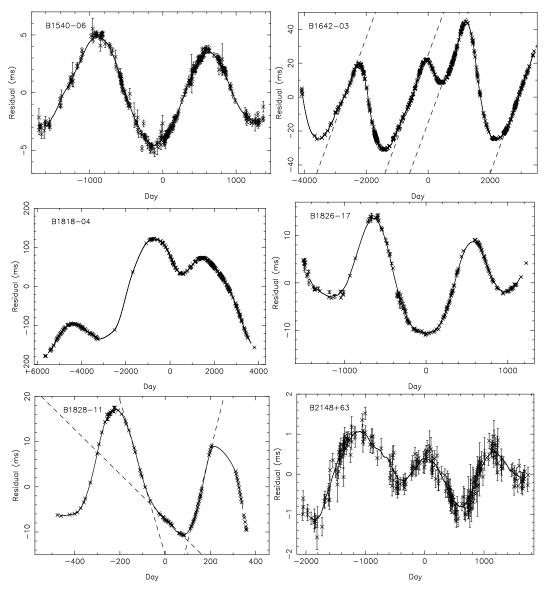


Figure 15. Short sections of the timing residuals for PSRs B1540-06, B1642-03, B1818-04, B1826-17, B1828-11 and B2148+63. A smoothed, constrained cubic spline curve is plotted through the data points.

icant $\ddot{\nu}$ term that is not related to the magnetic braking of the neutron star (§3.2.2).

• the dominant contribution to timing noise for all pulsars with $\tau_c < 10^5$ can be explained as being caused by the recovery from previous glitch events (§3.2.2).

• significant periodicities are seen in the timing residuals of a few pulsars (e.g. PSRs B1540-06, B1826-17, B1828-11 and B2148+63). However, quasi-periodic structures are seen in the timing residuals of many pulsars (§3.2.3).

• the detailed structure of the timing noise indicates that local maxima usually have different radii of curvature than local minima (§3.2.3).

• there is no evidence for a planetary companion to PSR B0329+54 (§3.2.3).

• "slow glitches" are not likely to be a different phenomenon to that causing timing noise (§3.2.4).

We emphasise that these results could only have been found by studying the timing residuals over very long data

spans and further work is continuing to search for correlated pulse shape changes and to relate the glitch phenomena with timing noise.

ACKNOWLEDGEMENTS

During the course of this work we made extensive use of NASA's Astrophysics Data System bibliographic database and the astro-ph preprint service. GH is the recipient of an Australian Research Council QEII Fellowship (#DP0878388). Many people have been involved in timing pulsars from Jodrell Bank Observatory. In particular we acknowledge Christine Jordan and the many telescope operators who have overseen the thousands of observations used in this paper.

REFERENCES

- Alpar M. A., Baykal A., 2006, MNRAS, 372, 489
- Arzoumanian Z., Nice D. J., Taylor J. H., Thorsett S. E., 1994, ApJ, 422, 671
- Bailes M., Lyne A. G., Shemar S. L., 1993, in Phillips J. A., Thorsett S. E., Kulkarni S. R., eds, Planets Around Pulsars. Astronomical Society of the Pacific Conference Series, p. 19
- Baykal A., Ali Alpar M., Boynton P., Deeter J., 1999, MNRAS, 306, 207
- Beer M. E., King A. R., Pringle J. E., 2004, MNRAS, 355, 1244
- Boynton P. E., Groth E. J., Hutchinson D. P., Nanos G. P., Partridge R. B., Wilkinson D. T., 1972, ApJ, 175, 217
- Cordes J. M., Downs G. S., 1985, ApJS, 59, 343
- Cordes J. M., Helfand D. J., 1980, ApJ, 239, 640
- Cordes J. M., 1993, in Phillips J. A., Thorsett S. E., Kulkarni S. R., eds, Planets around Pulsars. Astron. Soc. Pac. Conf. Ser. Vol. 36, p. 43
- D'Alessandro F., McCulloch P. M., Hamilton P. A., Deshpande A. A., 1995, MNRAS, 277, 1033
- Demiański M., Prószyński M., 1979, Nat, 282, 383
- Downs G. S., Krause-Polstorff J., 1986, ApJS, 62, 81
- Downs G. S., Reichley P. E., 1983, ApJS, 53, 169
- Edwards R. T., Hobbs G. B., Manchester R. N., 2006, MNRAS, 372, 1549
- Ford E. B., Joshi K. J., Rasio F. A., Zbarsky B., 2000, ApJ, 528, 336
- Hobbs G., 2005, Proc. Astr. Soc. Aust., 22, 179
- Hobbs G. B., Edwards R. T., Manchester R. N., 2006, MNRAS, 369, 655
- Hobbs G. et al., 2009, Proc. Astr. Soc. Aust., 26, 103
- Hobbs G. et al., 2002, MNRAS, 333, L7
- Hobbs G., Lyne A. G., Kramer M., Martin C. E., Jordan C., 2004, MNRAS, 353, 1311
- Hobbs G., Lorimer D. R., Lyne A. G., Kramer M., 2005, MNRAS, 360, 974
- Janssen G., Stappers B., 2006, A&A, 457, 611
- Johnston S., Galloway D., 1999, MNRAS, 306, L50
- Konacki M., Lewandowski W., Wolszczan A., Doroshenko O., Kramer M., 1999, ApJ, 519, L81
- Livingstone M. A., Kaspi V. M., Gavriil F. P., Manchester R. N., 2005, ApJ, 619, 1046
- Lorimer D. R., Kramer M., 2005, Handbook of Pulsar Astronomy. Cambridge University Press
- Lyne A. G., Smith F. G., 2004, Pulsar Astronomy, 3rd ed. Cambridge University Press, Cambridge
- Arzoumanian Z., van der Hooft F., van den Heuvel E. P. J., eds, Pulsar Timing, General Relativity, and the Internal Structure of Neutron Stars, North Holland, Amsterdam, 1999
- Lyne A. G., Shemar S. L., Graham-Smith F., 2000, MNRAS, 315, 534
- Manchester R. N., Taylor J. H., 1977, Pulsars. Freeman, San Francisco
- Matsakis D. N., Taylor J. H., Eubanks T. M., 1997, AA, 326, 924
- Melatos A., Peralta C., Wyithe J. S. B., 2008, ApJ, 672, 1103
- Press W. H., Flannery B. P., Teukolsky S. A., Vetterling W. T., 1986, Numerical Recipes: The Art of Scientific Computing. Cambridge University Press, Cambridge
- Rodin A. E., 2008, MNRAS, 387, 1583
- Sedrakian A., Wasserman I., Cordes J. M., 1999, ApJ, 524, 341
- Shabanova T. V., 1995, ApJ, 453, 779
- Shabanova T. V., Lyne A. G., Urama J. O., 2001, ApJ, 552, 321
- Shaham J., 1977, ApJ, 214, 251
- Shemar S., Lyne A. G., 1996, MNRAS, 282, 677
- Splaver E. M., Nice D. J., Stairs I. H., Lommen A. N., Backer D. C., 2005, ApJ, 620, 405
- Stairs I. H., Lyne A. G., Shemar S., 2000, Nat, 406, 484
- Standish E. M., 2004, AA, 417, 1165

- Thorsett S. E., Arzoumanian Z., Camilo F., Lyne A. G., 1999, ApJ, 523, 763
- Verbiest J. P. W. et al., 2008, ArXiv e-prints, 801
- Warszawski L., Melatos A., 2008, MNRAS, 390, 175
- You X. P., Hobbs G. B., Coles W. A., Manchester R. N., Han J. L., 2007, ApJ, 671, 907
- You X. P., Hobbs G. B., Coles W. A., Manchester R. N., Han J. L., 2007, ApJ, 671, 907
- Zou W. Z., Wang N., Wang H. X., Manchester R. N., Wu X. J., Zhang J., 2004, MNRAS, 354, 811