Minimum Cycle Basis and All-Pairs Min Cut of a Planar Graph in Subquadratic Time

Christian Wulff-Nilsen *

October 31, 2018

Abstract

A minimum cycle basis of a weighted undirected graph G is a basis of the cycle space of G such that the total weight of the cycles in this basis is minimized. If G is a planar graph with non-negative edge weights, such a basis can be found in $O(n^2)$ time and space, where n is the size of G. We show that this is optimal if an explicit representation of the basis is required. We then present an $O(n^{3/2} \log n)$ time and $O(n^{3/2})$ space algorithm that computes a minimum cycle basis *implicitly*. From this result, we obtain an output-sensitive algorithm that explicitly computes a minimum cycle basis in $O(n^{3/2} \log n + C)$ time and $O(n^{3/2} + C)$ space, where C is the total size (number of edges and vertices) of the cycles in the basis. These bounds reduce to $O(n^{3/2} \log n)$ and $O(n^{3/2})$, respectively, when G is unweighted. We get similar results for the all-pairs min cut problem since it is dual equivalent to the minimum cycle basis problem for planar graphs. We also obtain $O(n^{3/2} \log n)$ time and $O(n^{3/2})$ space algorithms for finding, respectively, the weight vector and a Gomory-Hu tree of G. The previous best time and space bound for these two problems was quadratic. From our Gomory-Hu tree algorithm, we obtain the following result: with $O(n^{3/2} \log n)$ time and $O(n^{3/2})$ space for preprocessing, the weight of a min cut between any two given vertices of Gcan be reported in constant time. Previously, such an oracle required quadratic time and space for preprocessing. The oracle can also be extended to report the actual cut in time proportional to its size.

^{*}Department of Computer Science, University of Copenhagen, koolooz@diku.dk, http://www.diku.dk/hjemmesider/ansatte/koolooz/

1 Introduction

A cycle basis of a graph is a set of cycles that gives a compact representation of the set of all the cycles in the graph. Such a representation is not only of theoretical interest but has also found practical use in a number of fields. One of the earliest applications is in electrical circuit theory and dates back to the work of Kirchhoff [17] in 1847. Knuth [18] used them in the analysis of algorithms. Cycle bases also play an important role in chemical and biological pathways, periodic scheduling, and graph drawing [15]. See also [4, 5, 6, 8, 20, 23, 25].

In many of the above applications, it is desirable to have a cycle basis of minimum total length or, more generally, of minimum total weight if edges of the graph are assigned weights. The minimum cycle basis problem, formally defined below, is the problem of finding such a cycle basis. For a survey of applications and the history of this problem, see [14].

Let us define cycle bases and minimum cycle bases. Let G(V, E) be an undirected graph. To each simple cycle C in G, we associate a vector xindexed on E, where $x_e = 1$ if e belongs to C and $x_e = 0$ otherwise. A set of simple cycles of G is said to be *independent* if their associated vectors are independent over GF(2). The vector space over this field generated by these vectors is the cycle space of G and a maximal independent set of simple cycles of G is called a cycle basis of G. Any cycle basis of G consists of m - n + ccycles, where m is the number of edges, n the number of vertices, and c is the number of connected components of G [26].

Assume that the edges of G have real weights. Then a minimum cycle basis (MCB) of G is a cycle basis such that the sum of weights of edges of the cycles in this basis is minimized. The MCB problem (MCBP) is the problem of finding an MCB of G.

The MCBP is NP-hard if negative weights are allowed [12]. The first polynomial time algorithm for graphs with non-negative edge weights was due to Horton [14]. His idea was to first compute a polynomial size set of cycles guaranteed to contain an MCB. In a subsequent step, such a basis is then extracted from this set using a greedy algorithm. Running time is $O(m^3n)$. This was improved in a sequence of papers [7, 9, 2, 16, 21, 1] to $O(m^{\omega})$, where ω is the exponent of matrix multiplication.

For planar graphs with non-negative edge weights, an $O(n^2 \log n)$ algorithm was presented in [12]. This was recently improved to $O(n^2)$ [1].

The quadratic time bound also holds for the following problem for pla-

nar graphs since it was shown to be dual equivalent to the MCBP for such graphs [12] (meaning that one problem can be transformed into the other in linear time): find a minimal collection of cuts such that for any pair of vertices s and t, this collection contains a minimum s-t cut. We refer to this problem as the *all-pairs min cut problem* (APMCP).

We prove that quadratic running time for the two problems is optimal by presenting a family of graphs of arbitrarily large size for which the total length (number of edges) of all cycles in any MCB is $\Theta(n^2)$.

We then present an algorithm with $O(n^{3/2} \log n)$ running time and $O(n^{3/2})$ space requirement that computes an MCB of a planar graph *implicitly*. From this result, we get an output-sensitive algorithm with $O(n^{3/2} \log n + C)$ time and $O(n^{3/2} + C)$ space requirement, where C is the total size of cycles in the MCB that the algorithm returns. For unweighted planar graphs, these bounds simplify to $O(n^{3/2} \log n)$ and $O(n^{3/2})$, respectively. Since the MCBP and the APMCP are dual equivalent for planar graphs, we get similar bounds for the latter problem.

The weight vector of a weighted graph G is a vector containing the weights of cycles of an MCB in order of non-decreasing weight. Finding such a vector has applications in chemistry and biology [3]. From our implicit representation of an MCB, we obtain an $O(n^{3/2} \log n)$ time and $O(n^{3/2})$ space algorithm for finding the weight vector of a planar graph. The best previous bound was $O(n^2)$, obtained by applying the algorithm in [1].

A Gomory-Hu tree, introduced by Gomory and Hu in 1961 [10], is a compact representation of minimum weight cuts between all pairs of vertices of a graph. Formally, a Gomory-Hu tree of a weighted connected graph G is a tree T with weighted edges spanning the vertices of G such that:

- 1. for any pair of vertices s and t, the weight of the minimum s-t cut is the same in G and in T, and
- 2. for each edge e in T, the weight of e equals the weight of the cut in G, defined by the sets of vertices corresponding to the two connected components in $T \setminus \{e\}$.

Such a tree T is very useful for finding a minimum s-t cut in G since we only need to consider the cuts of G encoded by the edges on the simple path between s and t in T. Gomory-Hu trees have also been applied to solve the minimum k-cut problem [24].

For planar graphs, quadratic time and space is the best known bound for finding such a tree. The bound can easily be obtained with the algorithm in [1]. From our MCB algorithm, we obtain an algorithm that constructs a Gomory-Hu tree in only $O(n^{3/2} \log n)$ time and $O(n^{3/2})$ space.

An important corollary of the latter result is that with $O(n^{3/2} \log n)$ time and $O(n^{3/2})$ space for preprocessing, a query for the weight of a min cut (or max flow) between two given vertices of a planar undirected graph with non-negative edge weights can be answered in constant time. Previously, quadratic preprocessing time and space was required to obtain such an oracle. The actual cut can be reported in time proportional to its size.

The organization of the paper is as follows. In Section 2, we give some definitions and notation and state some basic results. We give the quadratic lower bound for an explicit representation of an MCB of a planar graph in Section 3. In Section 4, we mention the greedy algorithm which has been applied in previous papers to find an MCB. Based on it, we present our algorithm in Section 5 and bound its time and space requirements. The corollaries of our result are presented in Section 6. In order for our ideas to work, we need shortest paths to be unique. We show how to ensure this in Section 7. Finally, we give some concluding remarks in Section 8.

2 Definitions, Notation, and Basic Results

In the following, G = (V, E) denotes an *n*-vertex plane, straight-line embedded, undirected graph. This embedding partitions the plane into maximal open connected sets which we refer to as the *elementary faces* (of G). Exactly one of the elementary faces is unbounded and we call it the *external elementary face* (of G). All other elementary faces are called *internal*.

A Jordan curve \mathcal{J} partitions the plane into an open bounded set and an open unbounded set. We denote them by $int(\mathcal{J})$ and $ext(\mathcal{J})$, respectively. We refer to the closure of these sets as $int(\mathcal{J})$ and $ext(\mathcal{J})$, respectively.

We say that a pair of elementary faces of G are *separated* by a simple cycle C in G if one face is contained in $\overline{int}(C)$ and the other face is contained in $\overline{ext}(C)$.

A set of simple cycles of G is called *nested* if, for any two distinct cycles C and C' in that set, either $int(C) \subset int(C')$, $int(C') \subset int(C)$, or $int(C) \subseteq ext(C')$. A simple cycle C is said to *cross* another simple cycle C' if $\{C, C'\}$ is not nested.

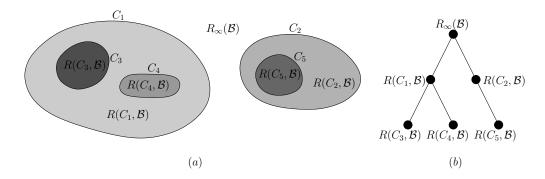


Figure 1: (a): A nested set \mathcal{B} of five cycles C_1, C_2, C_3, C_4, C_5 defining five internal regions and an external region $R_{\infty}(\mathcal{B})$ (white). (b): The region tree $\mathcal{T}(\mathcal{B})$ of \mathcal{B} .

For cycles C and C' in a nested set \mathcal{B} , we say that C is a *child* of C' and C' is the *parent* of C (w.r.t. \mathcal{B}) if $int(C) \subset int(C')$. We also define ancestors and descendants in the obvious way. We can represent these relationships in a forest where each tree vertex corresponds to a cycle of \mathcal{B} .

For any cycle $C \in \mathcal{B}$, we define *internal region* $R(C, \mathcal{B})$ as the subset $int(C) \setminus (\bigcup_{i=1,\dots,k} int(C_i))$ of the plane, where C_1, \dots, C_k are the children (if any) of C, see Figure 1(a).

The external region $R_{\infty}(\mathcal{B})$ is defined as the set $\mathbb{R}^2 \setminus (\bigcup_{i=1,\dots,k} int(C_i))$, where C_1, \dots, C_k are the cycles associated with roots of trees in the forest defined above. Collectively, we refer to the internal regions and the external region as regions.

With C_1, \ldots, C_k defined as above for a region R (internal or external), we refer to the internal regions $R(C_i, \mathcal{B})$ as the *children* of R and we call Rthe *parent* of these regions. Again, we can define ancestors and descendants in the obvious way. Note that the external region is the ancestor of all other regions. We can thus represent the relationships in a tree where each vertex corresponds to a region. We call it the *region tree* of \mathcal{B} and denote it by $\mathcal{T}(\mathcal{B})$, see Figure 1(b).

Note that for two cycles C and C' in \mathcal{B} , C is a child of C' if and only if $R(C, \mathcal{B})$ is a child of $R(C', \mathcal{B})$. Hence, the region tree $\mathcal{T}(\mathcal{B})$ also describes the parent/child relationships between cycles of \mathcal{B} .

The elementary faces of G belonging to a region R are the elementary faces of R. For each child C_i of R, $\overline{int}(C_i)$ is called a non-elementary face of R. If R is an internal region $R(C, \mathcal{B})$, the external face of R is the subset

 $\overline{ext}(C)$ of the plane and we classify it as a non-elementary face of R. Collectively, we refer to the elementary and non-elementary faces of R as its faces.

A cycle C in G is said to be *isometric* if for any two vertices $u, v \in C$, there is a shortest path between u and v contained in C. A set of cycles is said to be isometric if all cycles in the set are isometric.

The dual G^* of G is the multigraph having a vertex for each elementary face of G and having an edge e^* between two dual vertices for every edge e of G shared by the elementary faces corresponding to the two dual vertices. The weight of e^* in G^* is equal to the weight of e in G. We identify elementary faces of G with vertices of G^* and since there is a one-to-one correspondence between edges of G and edges of G^* , we identify an edge of G with the corresponding edge in G^* .

Assume in the following that G is connected. Given a vertex $u \in V$, we let T(u) denote a shortest path tree in G with source u. The dual of T(u) is the subgraph of G^* defined by the edges not in T(u). It is well-known that this subgraph is a spanning tree in G^* and we denote it by $\tilde{T}(u)$. The following lemma will prove useful.

Lemma 1. Assume that for any two vertices in G, there is a unique shortest path between them in G. Let C be an isometric cycle in G and let $u \in V$. If $u \in \overline{ext}(C)$ resp. $u \in \overline{int}(C)$ then the elementary faces of G in $\overline{int}(C)$ resp. in $\overline{ext}(C)$ are spanned by a subtree of $\tilde{T}(u)$. If $u \in \overline{ext}(C) \cap \overline{int}(C)$, i.e., $u \in C$, then these two subtrees are obtained by removing the single edge of $\tilde{T}(u)$ having one end vertex in $\overline{int}(C)$ and one end vertex in $\overline{ext}(C)$.

Proof. Suppose that $u \in \overline{ext}(C)$, see Figure 2. The subgraph of shortest path tree T(u) contained in $\overline{int}(C)$ is a forest. Since C is isometric and since shortest paths are unique, each tree in this forest contains exactly one vertex of C. This implies that the edges of G belonging to $\overline{int}(C)$ and not to this forest define a connected component in the dual of G. Since all these edges belong to $\tilde{T}(u)$, it follows that the elementary faces of G in $\overline{int}(C)$ are spanned by a subtree of $\tilde{T}(u)$, as desired.

A similar argument shows that if $u \in \overline{int}(C)$ then the elementary faces of G in $\overline{ext}(C)$ are spanned by a subtree of $\tilde{T}(u)$.

Finally, assume that $u \in C$. There is at least one edge in T(u) with one end vertex in int(C) and one end vertex in ext(C) since otherwise, $\tilde{T}(u)$ would be disconnected. There cannot be more than one such edge since that would contradict the first part of the lemma. This shows the second part. \Box

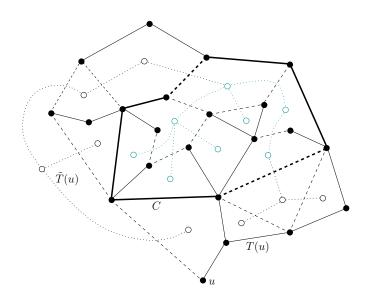


Figure 2: If $u \in \overline{ext}(C)$ then the subgraph of T(u) in $\overline{int}(C)$ is a tree.

A Horton cycle of G is a cycle obtained by adding a single edge e to a shortest path tree in G rooted at some vertex r. We denote this cycle by C(r, e). For a subset V' of V, we let $\mathcal{H}(V')$ denote the set of Horton cycles of G obtained from shortest path trees rooted at vertices of V'.

For any graph H, we let V_H and E_H denote its vertex and edge set, respectively. If $w : E \to \mathbb{R}$ is a weight function on the edges of G, we say that a subgraph H of G has weight $W \in \mathbb{R}$ if $\sum_{e \in E_H} w(e) = W$.

3 A Tight Lower Bound

In this section, we show that there are planar graphs of arbitrarily large size for which the total length of cycles in any MCB is quadratic. This implies that the algorithm in [1] is optimal since it runs in $O(n^2)$ time.

The instance G_n containing n vertices is defined as follows. Let v_1, \ldots, v_n be the vertices of G_n . For $i = 1, \ldots, n-1$, there is an edge $e_i = (v_i, v_{i+1})$ of weight 0. For $i = 1, \ldots, n-2$, there is an edge $e'_i = (v_1, v_{i+2})$ of weight 1.

Since G_n has m = 2n-3 edges, any MCB of G_n consists of m-n+1 = n-2 cycles. In such a basis, every cycle must contain at least one of the edges e'_i , $i = 1, \ldots, n-2$. Hence, the cycles in any MCB of G_n have total weight at least n-2.

- 1. initialize $\mathcal{B} = \emptyset$
- 2. for each simple cycle C of G in order of non-decreasing weight,
- 3. if there is a pair of elementary faces of G separated by C and not by any cycle in \mathcal{B} ,
- 4. add C to \mathcal{B}
- 5. output \mathcal{B}

Figure 3: The generic greedy algorithm to compute the GMCB of G.

For $i = 1, \ldots, n-2$, let C_i be the cycle containing edges $e_1, \ldots, e_{i+1}, e'_i$ in that order. It is easy to see that the set of these cycles is a cycle basis of G. Furthermore, their total weight is n-2 so by the above, they must constitute an MCB of G_n . In fact, it is the unique MCB of G_n since in any other cycle basis, some cycle must contain at least two weight 1 edges, implying that the total weight is at least n-1.

The cycles in the unique MCB of G_n clearly have quadratic total length. This gives the following result.

Theorem 1. There are instances of planar graphs of arbitrarily large size n for which the cycles in any MCB for such an instance have total length $\Omega(n^2)$.

In Section 5, we show how to break the quadratic time bound by computing an implicit rather than an explicit representation of an MCB.

4 The Greedy Algorithm

In the following, G = (V, E) denotes an *n*-vertex plane, straight-line embedded, undirected graph with non-negative edge weights. We may assume that G is connected since otherwise, we can consider each connected component separately. We require that there is a unique shortest path in G between any two vertices. In Section 7, we show how to avoid this restriction.

The algorithm in Figure 3 will find an MCB of G (see [12, 19]). We call this algorithm the *generic greedy algorithm* and we call the MCB obtained this way a *greedy MCB* (GMCB) (of G). We assume that ties in the ordering in line 2 are resolved in some deterministic way so that we may refer to the cycle basis output in line 5 as *the* GMCB of G. The following two results are from [12]. Lemma 2. The GMCB is isometric and nested and consists of Horton cycles.

Lemma 3. For every pair of elementary faces of a plane undirected graph H with non-negative edge weights, the GMCB of H contains a minimum-weight cycle C in H that separates those two faces. Cycle C is the first such cycle considered when applying the generic greedy algorithm to H.

Our algorithm is essentially the generic greedy algorithm except that we consider a smaller family of cycles in line 2. The main difficulty in giving an efficient implementation of the greedy algorithm is testing the condition in line 3. Describing how to do this constitutes the main part of the paper.

5 Divide-and-Conquer Algorithm

The family of cycles that we pick in line 2 of the generic greedy algorithm is obtained with the divide-and-conquer paradigm.

To separate our problem, we apply the cycle separator theorem of Miller [22] to G. This gives in linear time a Jordan curve \mathcal{J} intersecting $O(\sqrt{n})$ vertices and no edges of G such that the subgraph G_1 of G in $\overline{int}(\mathcal{J})$ and the subgraph G_2 of G in $\overline{ext}(\mathcal{J})$ each contain at most 2n/3 vertices. We let $V_{\mathcal{J}}$ denote the set of vertices on \mathcal{J} and refer to them as *boundary vertices* of G.

As in G, we assume that shortest paths in G_1 and G_2 are unique. In Section 7, we show how to avoid this assumption.

For i = 1, 2, let \mathcal{B}_i be the GMCB of G_i . Let \mathcal{B}'_i be the subset of cycles of \mathcal{B}_i containing no vertices of $V_{\mathcal{J}}$.

Lemma 4. With the above definitions, $\mathcal{B}'_1 \cup \mathcal{B}'_2 \cup \mathcal{H}(V_{\mathcal{J}})$ contains the GMCB of G.

Proof. Let \mathcal{B} be the GMCB of G and let C be a cycle of G not belonging to $\mathcal{B}'_1 \cup \mathcal{B}'_2 \cup \mathcal{H}(V_{\mathcal{J}})$. We need to show that $C \notin \mathcal{B}$.

By Lemma 2, we may assume that C is isometric. Furthermore, we may assume that it does not belong to $\mathcal{B}_1 \cup \mathcal{B}_2$ (since otherwise, it would belong to $\mathcal{B}_1 \cup \mathcal{B}_2 \setminus (\mathcal{B}'_1 \cup \mathcal{B}'_2)$ and hence to $\mathcal{H}(V_{\mathcal{J}})$ since it is isometric and since shortest paths are unique). Since $C \notin \mathcal{H}(V_{\mathcal{J}})$, C does not contain any vertices of $V_{\mathcal{J}}$ so it belongs to G_i , where $i \in \{1, 2\}$. In particular, it is considered by the generic greedy algorithm in the construction of \mathcal{B}_i .

Since $C \notin \mathcal{B}_i$, Lemma 3 implies that every pair of elementary faces (f_1, f_2) of G_i , where $f_1 \subseteq int(C)$ and $f_2 \subseteq ext(C)$, must be separated by some cycle

of \mathcal{B}_i having smaller weight than C (or a cycle having the same weight as C but considered earlier in the generic greedy algorithm). We claim that this statement also holds when replacing \mathcal{B}_i by \mathcal{B} and G_i by G. If we can show this, it will imply that C is not added to \mathcal{B} by the generic greedy algorithm.

So let (f_1, f_2) be a pair of elementary faces of G with $f_1 \subseteq \overline{int}(C)$ and $f_2 \subseteq \overline{ext}(C)$. Either f_1 or f_2 is an elementary face of G_i since either $\mathcal{J} \subset \overline{ext}(C)$ or $\mathcal{J} \subset \overline{int}(C)$. Assume w.l.o.g. that f_1 is an elementary face of G_i .

If f_2 is also an elementary face of G_i belonging to the same connected component K of G_i as f_1 , the above implies that f_1 and f_2 are separated by some cycle $C' \in \mathcal{B}_i$ having smaller weight than C. Since C' is also considered by the generic greedy algorithm when constructing \mathcal{B} , it follows that f_1 and f_2 are separated by a cycle in \mathcal{B} having weight smaller than that of C, as desired.

Conversely, if f_2 is not an elementary face of G_i belonging to K, f_2 must be contained in the external elementary face f_K of K. By Lemma 3, there is a cycle of \mathcal{B}_i which is shorter than C and which separates f_1 and f_K . This cycle also separates f_1 and f_2 and it follows that f_1 and f_2 are separated by a cycle in \mathcal{B} having weight smaller that that of C.

The above shows that $C \notin \mathcal{B}$, completing the proof of the lemma.

Lemma 4 suggests the following divide-and-conquer algorithm for our problem: recursively compute GMCB's \mathcal{B}_1 and \mathcal{B}_2 of G_1 and G_2 , compute $\mathcal{H}(V_{\mathcal{J}})$, and extract from $\mathcal{B}'_1 \cup \mathcal{B}'_2 \cup \mathcal{H}(V_{\mathcal{J}})$ the GMCB of G by applying the generic greedy algorithm to this smaller set of cycles. Pseudocode of this algorithm is shown in Figure 4 (it is assumed that a brute-force algorithm is applied to find the GMCB of G when G has constant size). We call it the recursive greedy algorithm.

We will show how to implement the top-level of the recursion in $O(n^{3/2} \log n)$ time and $O(n^{3/2})$ space. Since each step of the recursion partitions the graph into two subgraphs of (almost) the same size [22], it will follow that these bounds hold for the entire algorithm.

Since the algorithm constructs the GMCB, \mathcal{B} is isometric and nested at all times. Thus, \mathcal{B} represents a set of regions that change during the course of the algorithm. More specifically, when the algorithm starts, $\mathcal{B} = \emptyset$ and there is only one region, namely the external region $R_{\infty}(\mathcal{B})$. Whenever a cycle C is added to \mathcal{B} in line 5, the region R containing C is replaced by two new regions, one, R_1 , contained in int(C) and one, R_2 , contained in ext(C). We say that C splits R into R_1 and R_2 . We call R_1 the internal region and

- 1. recursively compute GMCB's \mathcal{B}_1 and \mathcal{B}_2 of G_1 and G_2 , respectively
- 2. initialize $\mathcal{B} = \emptyset$
- 3. for each cycle $C \in \mathcal{B}'_1 \cup \mathcal{B}'_2 \cup \mathcal{H}(V_{\mathcal{J}})$ in order of non-decreasing weight,
- 4. if there is a pair of elementary faces of G separated by C and not by any cycle in \mathcal{B} ,
- 5. add C to \mathcal{B}
- 6. output \mathcal{B}

Figure 4: The recursive greedy algorithm to compute the GMCB of G. For $i = 1, 2, \mathcal{B}'_i$ is the set of cycles of \mathcal{B}_i not containing any vertices of $\mathcal{H}(V_{\mathcal{J}})$.

 R_2 the external region (w.r.t. R and C). Figure 5 gives an illustration.

The following lemma relates the test in line 4 to the two regions generated by the split.

Lemma 5. The condition in line 4 in the recursive greedy algorithm is satisfied if and only if C splits a region into two each of which contains at least one elementary face.

Proof. Let R be the region containing C and suppose that C splits R into R_1 and R_2 .

Consider two elementary faces of G separated by C. No cycle of \mathcal{B} separates them if and only if the two faces belong to the same region. Hence, the condition in line 4 is satisfied if and only if C separates a pair of elementary faces both belonging to R. The latter is equivalent to the condition that there is an elementary face in R_1 and an elementary face in R_2 .

5.1 Contracted and Pruned Dual Trees

Lemma 5 shows that if we can keep track of the number of elementary faces of G in regions during the course of the algorithm, then testing the condition in line 4 is easy: it holds if and only if the number of elementary faces of G in each of the two regions obtained by inserting C is at least one. In the following, we introduce so called contracted dual trees and pruned dual trees that will help us keep track of the necessary information. First, we need the following lemma.

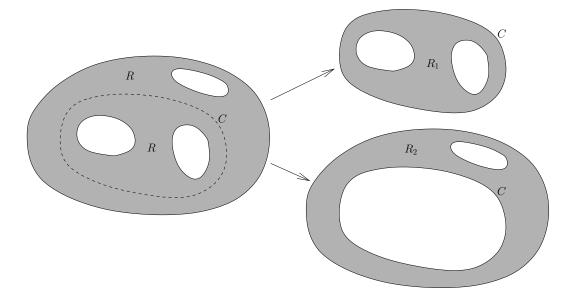


Figure 5: Adding a cycle C to \mathcal{B} splits a region R into internal region R_1 and external region R_2 .

Lemma 6. Let H be a plane graph with non-negative edge weights and assume that shortest paths in H are unique. Let C be an isometric cycle in Hand let P be a shortest path in H between vertices u and v. If both u and v belong to int(C) then P is contained in int(C). If both u and v belong to ext(C) then P is contained in ext(C).

Proof. Suppose that $u, v \in \overline{int}(C)$ and assume for the sake of contradiction that P is not contained in $\overline{int}(C)$. Then there is a subpath P' of P between a vertex $u' \in C$ and a vertex $v' \in C$ with all interior vertices belonging to ext(C). Since C is isometric, there is a shortest path P'' contained in C between u' and v'. But P' is also a shortest path between u' and v'. Since $P' \neq P''$, this contradicts the uniqueness of shortest paths in H.

A similar proof holds when $u, v \in \overline{ext}(C)$.

For a region R and a boundary vertex v belonging to R, the *contracted* dual tree $\tilde{T}_R(v)$ is the tree obtained from dual tree $\tilde{T}(v)$ by contracting each edge (u, u'), where u and u' are elementary faces in G both contained in the same non-elementary face of R, see Figure 6.

An important observation is that there is a one-to-one correspondence between the vertices of $\tilde{T}_R(v)$ and the faces of R. We assign the colour white

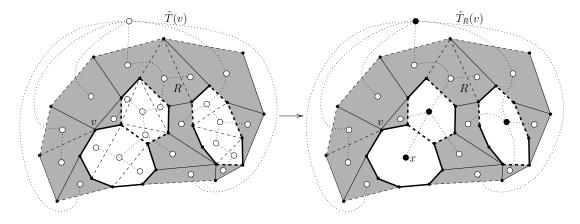


Figure 6: Contracted dual tree $\tilde{T}_R(v)$ is obtained from $\tilde{T}(v)$ by contracting edges between elementary faces belonging to the same non-elementary face (bold edges and white interior) of R. For this instance, applying the pruning procedure to obtain $\tilde{T}'_R(v)$ removes x and its adjacent edge in $\tilde{T}_R(v)$.

resp. black to those vertices of $\tilde{T}_R(v)$ corresponding to elementary resp. nonelementary faces of R, see Figure 6. We identify each edge in $\tilde{T}_R(v)$ with the corresponding edge in $\tilde{T}(v)$.

To ease the presentation of our ideas, we assume for now that only cycles from $\mathcal{H}(V_{\mathcal{J}})$ are encountered in line 3 of the recursive greedy algorithm. In Section 5.4, we show how to handle cycles from $\mathcal{B}'_1 \cup \mathcal{B}'_2$ as well.

So consider some iteration of the algorithm where a cycle $C = C(v, e) \in \mathcal{H}(V_{\mathcal{J}})$ has just been picked in line 3 and assume that all cycles added to \mathcal{B} so far all belong to $\mathcal{H}(V_{\mathcal{J}})$. Cycle C should be added to \mathcal{B} only if $\mathcal{B} \cup \{C\}$ is nested. We will now show how to detect whether this is the case using the contracted dual trees.

If there is a region R containing v such that $\tilde{T}_R(v)$ contains e then e (in G) belongs to R (since otherwise, e would have been contracted in $\tilde{T}_R(v)$). Since each cycle in \mathcal{B} is isometric and since shortest paths are unique, Lemma 6 implies that $\mathcal{B} \cup \{C\}$ is nested. And the converse is also true: if $\mathcal{B} \cup \{C\}$ is nested then there is a region R containing C. In particular, R contains e so this edge must belong to $\tilde{T}_R(v)$.

It follows that detecting whether $\mathcal{B} \cup \{C\}$ is nested amounts to checking whether e is present in $\tilde{T}_R(v)$ for some region R.

Now, assume that $\mathcal{B} \cup \{C\}$ is nested (otherwise, we can discard C) and let us see how the contracted dual trees can help us check the condition in line 4 of the recursive greedy algorithm.

Define R to be the region containing C. Since e belongs to R, this edge belongs to the contracted dual tree $\tilde{T}_R(v)$. Let v_1 and v_2 be the end vertices of e in $\tilde{T}_R(v)$. Removing e from $\tilde{T}_R(v)$ splits this tree into two subtrees, one, \tilde{T}_1 , attached to v_1 and one, \tilde{T}_2 , attached to v_2 . By Lemma 5, the condition in line 4 is satisfied if and only if \tilde{T}_1 and \tilde{T}_2 each contain at least one white vertex.

Unfortunately, both of these two subtrees may contain many black vertices so for performance reasons, a simple search in these trees to determine whether they contain white vertices is infeasible.

We therefore introduce pruned (contracted) dual tree $\tilde{T}'_R(v)$, defined as the subtree of $\tilde{T}_R(v)$ obtained by removing a black degree one vertex and repeating this procedure on the resulting tree until all degree one vertices are white, see Figure 6. We refer to this as the pruning procedure.

Lemma 7. With the above definitions, $e \in \tilde{T}'_R(v)$ if and only if \tilde{T}_1 and \tilde{T}_2 both contain white vertices.

Proof. If \tilde{T}_1 contains only black vertices then the pruning procedure will remove all vertices in \tilde{T}_1 . In particular, the procedure removes v_1 . Similarly, if \tilde{T}_2 contains only black vertices then v_2 is removed. In both cases, e is removed so $e \notin \tilde{T}'_R(v)$.

Conversely, if both \tilde{T}_1 and \tilde{T}_2 contain white vertices then the pruning procedure does not remove all vertices from \tilde{T}_1 and does not remove all vertices from \tilde{T}_2 . Hence, neither v_1 nor v_2 is removed so $e \in \tilde{T}'_B(v)$.

Lemma 7 shows that once $\tilde{T}'_R(v)$ is given, it is easy to determine whether both \tilde{T}_1 and \tilde{T}_2 contain white vertices and hence whether the condition in line 4 is satisfied: simply check whether $e \in \tilde{T}'_R(v)$.

Note that if line 4 is satisfied, $e \in \tilde{T}'_R(v)$ and hence $e \in \tilde{T}_R(v)$. By the above, this implies that $\mathcal{B} \cup \{C\}$ is nested. This shows that we only need $\tilde{T}'_R(v)$ to test the condition in line 4.

5.2 Inserting a Cycle

In the previous section, we introduced contracted and pruned dual trees and showed how the latter can be used to test the condition in line 4 of the recursive greedy algorithm for cycles in $\mathcal{H}(V_{\mathcal{J}})$. In the following, we show

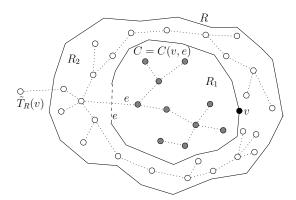


Figure 7: Faces of R belonging to R_1 resp. R_2 are identified by visiting the subtree of contracted dual tree $\tilde{T}_R(v)$ consisting of gray resp. white vertices.

how to maintain regions and contracted and pruned dual trees when such cycles are added to \mathcal{B} in line 5.

Initially, $\mathcal{B} = \emptyset$ so the contracted and pruned dual trees are simply the dual trees $\tilde{T}(v)$ for each boundary vertex $v \in V_{\mathcal{J}}$. And there is only one region, namely the external region $R_{\infty}(\mathcal{B})$.

Now, suppose $C = C(v, e) \in \mathcal{H}(V_{\mathcal{J}})$ has just been inserted into \mathcal{B} in line 5, see Figure 7. Let R be the region such that C splits R into internal region R_1 and external region R_2 . We need to identify the faces of R belonging to R_1 and to R_2 . This can be done with two searches in contracted dual tree $\tilde{T}_R(v)$. One search starts in the end vertex of e belonging to int(C) and avoids e (visiting the gray vertices in Figure 7). The other search starts in the end vertex of e belonging to ext(C) and also avoids e (visiting the white vertices in Figure 7). It follows from Lemma 1 and from the definition of contracted dual trees that the first search identifies the faces of R that should belong to R_1 and the second search identifies those that should belong to R_2 .

We also need to form one new face for R_1 , namely the face defined by $\overline{ext}(C)$. We denote this face by f_{R_1} . Similarly, we need to form a new face for R_2 , defined by $\overline{int}(C)$, and we denote this face by f_{R_2} .

Next, we update contracted dual trees. The only ones affected are those of the form $\tilde{T}_R(u)$, where $u \in R$. There are three cases to consider: $u \in int(C)$, $u \in ext(C)$, and $u \in C$.

Case 1: Consider first a contracted dual tree $T_R(u)$ with $u \in int(C)$. Then $u \in R_1$ so we need to discard $\tilde{T}_R(u)$ and construct $\tilde{T}_{R_1}(u)$. We obtain the

latter from the former by contracting all edges of $\tilde{T}_R(u)$ having both end vertices in $\overline{ext}(C)$ to a single vertex (this is possible by Lemma 1). We identify this new vertex with the new face f_{R_1} of R_1 .

Case 2: Now, assume that $u \in ext(C)$. Then $u \in R_2$ so $\tilde{T}_R(u)$ should be replaced by $\tilde{T}_{R_2}(u)$. We do this by contracting all edges of $\tilde{T}_R(u)$ having both end vertices in int(C) to a single vertex (again, we make use of Lemma 1) and we identify this vertex with the new face f_{R_2} of R_2 .

Case 3: Finally, assume that $u \in C$. Now, u belongs to both R_1 and R_2 so we need to discard $\tilde{T}_R(u)$ and construct $\tilde{T}_{R_1}(u)$ and $\tilde{T}_{R_2}(u)$. To do this, we first identify the edge e' in $\tilde{T}_R(u)$ having one end vertex u_1 in int(C) and one end vertex u_2 in ext(C). Then we construct the two trees T_1 and T_2 formed by removing e' from $\tilde{T}_R(u)$ with $u_1 \in T_1$ and $u_2 \in T_2$. We let T'_1 be T_1 augmented with the edge from u_1 to f_{R_1} and let T'_2 be T_2 augmented with the edge from u_2 to f_{R_2} .

It follows from Lemma 1 that T'_1 is the contracted dual tree $\tilde{T}_{R_1}(u)$ for R_1 and that T'_2 is the contracted dual tree $\tilde{T}_{R_2}(u)$ for R_2 .

We have described how to update contracted dual trees when C is added to \mathcal{B} . We apply the same method to update pruned dual trees. The only difference is that the pruning procedure needs to be applied whenever a change is made to a pruned dual tree.

5.3 Implementation

Above, we gave an overall description of the algorithm when only cycles of $\mathcal{H}(V_{\mathcal{J}})$ are considered. We now go into more details and show how to give an efficient implementation of this algorithm. We start by describing the data structures that our algorithm makes use of. The main objects involved are regions, contracted dual trees, and pruned dual trees and we consider them in the following.

5.3.1 Regions

Associated with a region R is a face list $\mathcal{F}(R)$ which is a linked list containing the faces of R. An entry of $\mathcal{F}(R)$ corresponding to a face f is assigned the colour white resp. black if f is elementary resp. non-elementary. If it is black, it has a bidirected pointer to the child of R contained in f. This gives

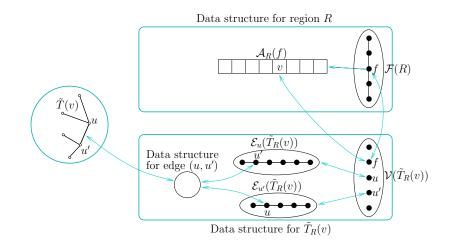


Figure 8: Illustration of data structures and some of their associated pointers.

a representation of the region tree $\mathcal{T}(\mathcal{B})$. If the entry is white, it points to the corresponding elementary face of G. The entry also points to the entire data structure for R.

Associated with the f-entry of $\mathcal{F}(R)$ is also an array $\mathcal{A}_R(f)$ with an entry for each boundary vertex in $V_{\mathcal{J}}$. The entry of $\mathcal{A}_R(f)$ for a boundary vertex v belonging to R has a bidirected pointer to vertex f in contracted dual tree $\tilde{T}_R(v)$, see Figure 8. It also has a bidirected pointer to vertex f in pruned dual tree $\tilde{T}'_R(v)$ if that vertex has not been deleted by the pruning procedure. All other entries of $\mathcal{A}_R(f)$ point to null.

5.3.2 Contracted and pruned dual trees

Associated with a contracted dual tree $\tilde{T}_R(v)$ is a vertex list $\mathcal{V}(\tilde{T}_R(v))$ which is a linked list with an entry for each vertex of $\tilde{T}_R(v)$. The entry for a vertex upoints to the entry of $\mathcal{F}(R)$ for the face of R corresponding to u. Associated with the u-entry of $\mathcal{V}(\tilde{T}_R(v))$ is also an edge adjacency list $\mathcal{E}_u(\tilde{T}_R(v))$, a linked list representing the edges adjacent to u in $\tilde{T}_R(v)$. Each list entry contains a pointer to the u-entry of vertex list $\mathcal{V}(\tilde{T}_R(v))$ (allowing us to find the head of $\mathcal{E}_u(\tilde{T}_R(v))$ in constant time) as well as a bidirected pointer to an edge data structure. The edge data structure thus contains two pointers, one for each of its end vertices. Furthermore, it contains a bidirected pointer to the corresponding edge in dual tree $\tilde{T}(v)$, see Figure 8.

We keep a similar data structure for pruned dual tree $\tilde{T}'_R(v)$. Both data

structures need to support edge contractions, edge insertions, and edge deletions and the data structure for $\tilde{T}'_R(v)$ also needs to support the pruning procedure. We describe how to do this in the following.

Edge contraction: We only describe edge contractions for contracted dual trees since pruned dual trees can be dealt with in a similar way. Assume we have a set E_c of edges (or edge data structures) in $\tilde{T}_R(v)$ to be contracted to a single new vertex v_c and that these edges span a subtree of $\tilde{T}_R(v)$. We assume that we have a pointer to the entry of $\mathcal{F}(R)$ corresponding to v_c .

To contract an edge $e \in E_c$, we first remove the pointer to the edge of dual tree $\tilde{T}(v)$ corresponding to e. Traversing the two pointers associated with e, we find an entry in $\mathcal{E}_{u_1}(\tilde{T}_R(v))$ and an entry in $\mathcal{E}_{u_2}(\tilde{T}_R(v))$, where u_1 and u_2 are the end vertices of e in $\tilde{T}_R(v)$.

We remove those two entries in lists $L_1 = \mathcal{E}_{u_1}(\tilde{T}_R(v))$ and $L_2 = \mathcal{E}_{u_2}(\tilde{T}_R(v))$ and then merge L_1 and L_2 to one list L since the new vertex is adjacent to edges adjacent to u_1 and u_2 except e. If L_1 is appended to the tail of L_2 , we make every entry in L_1 point to the u_2 -entry in vertex list $\mathcal{V}(\tilde{T}_R(v))$. Otherwise, we make every entry in L_2 point to the u_1 -entry in that list. For performance reasons, we append the shorter of the two lists to the tail of the other.

We repeat the above for each edge of E_c and we end up with a single entry in $\mathcal{V}(\tilde{T}_R(v))$ representing the new vertex v_c . We make this entry point to the entry of $\mathcal{F}(R)$ corresponding to v_c and we update the pointer to the *v*-entry in the associated array.

How long does it take to contract edges? We will need the following lemma in our analysis (the proof can be found in the appendix).

Lemma 8. Consider a set of objects, each assigned a positive integer weight. Let merge(o, o') be an operation that replaces two objects o and o' by a new object whose weight is the sum of the weights of o and o'. Assume that the time to execute merge(o, o') is bounded by the smaller weight of objects o and o'. Then repeating the merge-operation on pairs of objects in any order until at most one object remains takes $O(W \log W)$ time where W is the total weight of the original objects.

Fix a $v \in V_{\mathcal{J}}$ and consider the set of contracted dual trees of the form $\tilde{T}_R(v)$ generated during the course of the algorithm. Each time a cycle from $\mathcal{H}(V_{\mathcal{J}})$ is added to \mathcal{B} , at most two new edges are inserted into trees of this

form (case 3 in Section 5.2). Hence, there are O(n) edges in total. It then follows easily from Lemma 8 and from the way we concatenate lists during edge contractions that the total time spent on edge contractions in all contracted dual trees of the form $\tilde{T}_R(v)$ is $O(n \log n)$. Since the number of choices of v is $O(\sqrt{n})$, we get a bound of $O(n^{3/2} \log n)$ time for all edge contractions performed by the algorithm.

Edge deletion: We also describe this only for contracted dual trees. So suppose we are to delete an edge $e = (u_1, u_2)$ from $\tilde{T}_R(v)$. We need to form two new trees, T_1 and T_2 . Let T_1 be the tree containing u_1 and let T_2 be the tree containing u_2 . For i = 1, 2, a simple search (say, depth-first) in $\tilde{T}_R(v)$ starting in u_i and avoiding e finds the vertices of T_i in time proportional to the size of this tree. By alternating between these two searches (i.e., essentially performing them in parallel), we can find the vertices of the smaller of the two trees in time proportional to the size of that tree.

Suppose that, say, T_1 is the smaller tree. Then we can form the two data structures for T_1 and T_2 in time proportional to the size of T_1 : extract the entries of vertex list $\mathcal{V}(\tilde{T}_R(v))$ that should belong to T_1 and form a new vertex list containing these entries. The old data structure for $\tilde{T}_R(v)$ now becomes the new data structure for T_2 after the entries have been removed. We also need to remove the pointer between e and the corresponding edge in dual tree $\tilde{T}(v)$ and remove e from the edge adjacency lists but this can be done in constant time.

The following lemma, which is similar to Lemma 8, immediately implies that the total time for edge deletions is $O(n^{3/2} \log n)$ (the proof of the lemma is in the appendix).

Lemma 9. Consider an object o with a positive integer weight W. Let split be an operation that splits an object of weight at least two into two new objects of positive integer weights such that the sum of weights of the two equals the weight of the original object. Assume that split runs in time proportional to the smaller weight of the two new objects. Then repeating the split-operation in any order, starting with object o, takes $O(W \log W)$ time.

Edge insertion: The only situation where edge insertions are needed is in case 3 of Section 5.2. With our data structure, this can clearly be done in constant time per insertion.

Pruning procedure: Finally, let us describe how to implement the pruning procedure for pruned dual trees. Recall that this procedure repeatedly removes black degree one vertices until no such vertices exist.

We only need to apply the pruning procedure after an edge contraction and after an edge deletion (edge insertions are not needed in pruned dual trees since these edges will be removed by the pruning procedure). Let us only consider edge deletions since edge contractions are similar.

Consider a pruned dual tree $\tilde{T}'_R(v)$ and suppose the algorithm removes an edge $e = (u_1, u_2)$ from this tree. This forms two new trees T_1 and T_2 , containing u_1 and u_2 , respectively. In T_1 , only u_1 can be a black degree one vertex since in $\tilde{T}'_R(v)$, no vertices had this property. Checking whether u_1 should be removed takes constant time. If it is removed, we repeat the procedure on the vertex that was adjacent to u_1 . We apply the same strategy in T_2 , starting in u_2 .

The total time spent in the pruning procedure is proportional to the number of vertices removed. Since the number of vertices only decreases and since the initial number of vertices in all pruned dual trees is $O(n^{3/2})$, the total time spent by the pruning procedure is $O(n^{3/2})$.

5.3.3 The algorithm

Having described the data structures involved and how they can support the basic operations that we need, let us show how to give an efficient implementation of our algorithm. Still, we only consider cycles from $\mathcal{H}(V_{\mathcal{J}})$ in the for-loop.

Initialization: First, we consider the initialization step. Applying the separator theorem of Miller gives us \mathcal{J} and $V_{\mathcal{J}}$ in linear time. For each boundary vertex v, we need to compute shortest path tree T(v) and shortest path distances from v in G. This can be done in $O(n \log n)$ time with Dijkstra's algorithm for a total of $O(n^{3/2} \log n)$ time (in fact, a shortest path tree can be computed in linear time [13] but this will not improve the overall running time of our algorithm). We also need to compute dual trees $\tilde{T}(v)$ and this can easily be done in $O(n^{3/2})$ additional time. These dual trees are also the initial contracted and pruned dual trees. Since we need all three types of trees during the course of the algorithm, three copies of each dual tree are initialized.

The algorithm then recursively computes \mathcal{B}_1 and \mathcal{B}_2 . It is assumed that the recursive calls also return the weights of cycles in these sets.

Our algorithm needs to extract \mathcal{B}'_1 and \mathcal{B}'_2 from these sets. This is done as follows. For every shortest path tree T(v) that has been computed in recursive calls (we assume that these trees are kept in memory), we mark vertices of T(v) belonging to $V_{\mathcal{J}}$. Then we mark all descendants of these vertices in T(v) as well. Now, a Horton cycle C(v, e) obtained by adding eto T(v) contains a vertex of $V_{\mathcal{J}}$ if and only if at least one of the end vertices of e is marked. Since the total size of all recursively computed shortest path trees is bounded by the total space requirement which is $O(n^{3/2})$, it follows that \mathcal{B}'_1 and \mathcal{B}'_2 can be extracted from \mathcal{B}_1 and \mathcal{B}_2 in $O(n^{3/2})$ time.

The cycles in $\mathcal{B}'_1 \cup \mathcal{B}'_2 \cup \mathcal{H}(V_{\mathcal{J}})$ need to be sorted in order of non-decreasing weight. We are given the weights of cycles in $\mathcal{B}'_1 \cup \mathcal{B}'_2$ from the recursive calls and we can compute the weights of cycles in $\mathcal{H}(V_{\mathcal{J}})$ in a total of $O(n^{3/2})$ time using the shortest path distances computed above. Hence, sorting the cycles in $\mathcal{B}'_1 \cup \mathcal{B}'_2 \cup \mathcal{H}(V_{\mathcal{J}})$ can be done in $O(n^{3/2} \log n)$ time.

Testing condition in line 4: Next, we consider the for-loop of the algorithm for some cycle $C = C(v, e) \in \mathcal{H}(V_{\mathcal{J}})$. As we saw in Section 5.1, testing the condition in line 4 amounts to testing whether dual edge e in $\tilde{T}(v)$ is present in some pruned dual tree. Recall that we keep pointers between edges of dual trees and pruned dual trees. Since we remove a bidirected pointer between an edge data structure and the corresponding edge in a dual tree whenever it is contracted or deleted in a pruned dual tree, we can thus execute line 4 in constant time.

Inserting a cycle: Line 5 requires more work and we deal with it in the following. Suppose we are about to add the above cycle C to \mathcal{B} in line 5. With the pointer associated with e, we find the corresponding edge data structure in a contracted dual tree $\tilde{T}_R(v)$. Traversing pointers from this data structure, we find the data structure for R in constant time. This region should be split into two new regions R_1 and R_2 , where R_1 is the internal and R_2 the external region w.r.t. R and C. We need to identify the boundary vertices and the of faces in R that belong to R_1 and R_2 , respectively.

Identifying boundary vertices in R_1 and R_2 : We first identify the set $\delta(R)$ of boundary vertices of $V_{\mathcal{T}}$ belonging to R by traversing any one of

the arrays $\mathcal{A}_R(f)$ associated with an entry of $\mathcal{F}(R)$ and picking the vertices not having null-pointers. This takes $O(\sqrt{n})$ time. Since the total number of times we add a cycle to \mathcal{B} is O(n), total time for this during the course of the algorithm is $O(n^{3/2})$.

We will extract three subsets from $\delta(R)$: the subset $\delta_{int}(R, C)$ of vertices belonging to int(C), the subset $\delta_{ext}(R, C)$ belonging to ext(C), and the subset $\delta(R, C)$ belonging to C.

If we can find these three subsets, we also obtain sets $\delta(R_1)$ and $\delta(R_2)$ of boundary vertices for R_1 and R_2 , respectively, since $\delta(R_1) = \delta(R, C) \cup \delta_{int}(R, C)$ and $\delta(R_2) = \delta(R, C) \cup \delta_{ext}(R, C)$.

The following lemma bounds the time to find the three subsets. The proof is somewhat long and can be found in the appendix.

Lemma 10. With the above definitions, we can find in $O(\sqrt{n})$ time the sets $\delta_{int}(R, C)$, $\delta_{ext}(R, C)$, and $\delta(R, C)$ with $O(n^{3/2} \log n)$ time and $O(n^{3/2})$ space for preprocessing.

Lemma 10 implies that the total time spent on computing sets of boundary vertices over all regions generated by the algorithm is $O(n^{3/2})$ (plus $O(n^{3/2} \log n)$ time for preprocessing).

Identifying faces of R_1 and R_2 : Having found the boundary vertices belonging to R_1 and R_2 , we next focus on the problem of identifying the faces of R belonging to each of the two new regions.

As previously observed (see Figure 7), we can identify the faces of R_1 resp. R_2 with, say, a depth-first search in $\tilde{T}_R(v)$ starting in the end vertex of e belonging to int(C) resp. ext(C) and avoiding e. We use the edge adjacency lists to do this. By alternating between the two searches, we can identify the smaller set of faces in time proportional to the size of this set.

Let us assume that internal region R_1 contains this smaller set (the case where external region R_2 contains the set is similar). The search in $\tilde{T}_R(v)$ visited the entries of $\mathcal{V}(\tilde{T}_R(v))$ corresponding to faces in R_1 . Since each such entry points to the corresponding entry in $\mathcal{F}(R)$, we can thus identify the faces in this face list that should belong to $\mathcal{F}(R_1)$.

We can extract these faces in time proportional to their number and thus form the face lists $\mathcal{F}(R_1)$ and $\mathcal{F}(R_2)$ in this amount of time. By reusing the arrays associated with entries of $\mathcal{F}(R)$, we do not need to form new arrays for $\mathcal{F}(R_1)$ and $\mathcal{F}(R_2)$. However, we need to set the pointers of some entries of these arrays to null. For R_1 , the new null-pointers are those corresponding to boundary vertices of $\delta_{ext}(R, C)$ since these are the boundary vertices of R not belonging to R_1 . And for R_2 , the new null-pointers are those corresponding to boundary vertices of $\delta_{int}(R, C)$.

Since we index the arrays by boundary vertices, we can identify pointers to be set to null in constant time per pointer. Pointers that are set to null remain in this state so we can charge this part of the algorithm's time to the total number of pointers which is $O(n^{3/2})$.

We also need to associate a new face with the data structure for R_1 and for R_2 (i.e., faces f_{R_1} and f_{R_2} in Section 5.2). And we need to initialize an array for each of these two faces. This takes $O(\sqrt{n})$ time which is $O(n^{3/2})$ over all regions.

Contracted and pruned dual trees for R_1 **and** R_2 : What remains is to construct contracted and pruned dual trees for R_1 and R_2 . Due to symmetry, we shall only consider contracted dual trees. We have already given an overall description of how to do this in Section 5.2. As we showed,

- 1. for each $u \in \delta_{int}(R, C)$, we obtain $\tilde{T}_{R_1}(u)$ from $\tilde{T}_R(u)$ by contracting all edges belonging to $\overline{ext}(C)$,
- 2. for each $u \in \delta_{ext}(R, C)$, we obtain $\tilde{T}_{R_2}(u)$ from $\tilde{T}_R(u)$ by contracting all edges belonging to int(C), and
- 3. for each $u \in \delta(C)$, we obtain $\tilde{T}_{R_1}(u)$ and $\tilde{T}_{R_2}(u)$ from $\tilde{T}_R(u)$ by removing the unique edge in $\tilde{T}_R(u)$ having one end vertex in $\overline{int}(C)$ and one end vertex in $\overline{ext}(C)$.

In Section 5.3.2, we described how to support edge contraction, edge deletion, and edge insertion such that the total time is $O(n^{3/2} \log n)$. The only detail missing is how to efficiently find the edges to be contracted or removed in the three cases above. We consider these cases separately in the following.

Case 1: Assume that $\delta_{int}(R, C) \neq \emptyset$ and let $u \in \delta_{int}(R, C)$.

With a depth-first search in $\tilde{T}_R(v)$ as described above, we can identify all faces of R belonging to ext(C) in time proportional to the number of such faces. We can charge this time to the number of edges in $\tilde{T}_R(u)$ that are to be contracted.

For each such face f, we can mark the corresponding vertex in $\tilde{T}_R(u)$ by traversing the pointer associated with entry u of array $\mathcal{A}_R(f)$. Again, we can charge the time for this to the number of edges to be contracted.

Now, we need to contract all edges of $T_R(u)$ whose end vertices are both marked. In order to do this efficiently, we need to make a small modification to the contracted dual tree data structure in Section 5.3.2.

More precisely, we make the contracted dual trees rooted at some vertex. The choice of root is not important and may change during the course of the algorithm. What is important is that each non-root vertex now has a parent. By checking, for each marked non-root vertex whether its parent is also marked, we can identify the edges to be contracted in time proportional to the number of such edges. Of course this only works if the parent of a vertex can be obtained in constant time. Let us show how the contracted dual tree data structure can be adapted to support this.

Recall that each vertex of a contracted dual tree $\tilde{T}_R(v)$ is associated with an edge-adjacency list $\mathcal{E}_u(\tilde{T}_R(v))$ containing the edges adjacent to u in $\tilde{T}_R(v)$. We now require the edge from v to its parent (if defined) to be the located at the first entry of this list. This allows us to find parents in constant time.

How do we ensure that the parent edge is always located at the head of the list? This is not difficult after an edge insertion or deletion so let us focus on edge contractions. When an edge $e = (u_1, u_2)$ is contracted, either u_1 is the parent of u_2 or u_2 is the parent of u_1 . Assume, say, the former. Then the parent of u_1 becomes the parent of the new vertex obtained by contracting e. When the two edge adjacency lists are merged, one of the two heads of the two old lists should thus be the head of the new list. This can easily be done in constant time.

Case 2: This case is similar to case 1.

Case 3: We need an efficient way of finding the unique edge e in $T_R(u)$ having one end vertex in $\overline{int}(C)$ and one end vertex in $\overline{ext}(C)$. We do as follows: first we mark the entries in $\mathcal{F}(R)$ corresponding to the set of faces of R belonging to $\overline{int}(C)$ or the set of faces of R belonging to $\overline{ext}(C)$. The set we choose to mark is the smaller of the two. We do this with "parallel" searches in $\tilde{T}_R(v)$ as described above, using time proportional to the number of marked faces.

We mark the corresponding vertices of $\tilde{T}_R(u)$ (using pointers from the

arrays associated with entries of $\mathcal{F}(R)$). By Lemma 1, these form a subtree of $\tilde{T}_R(u)$ so we can find e by starting a search in any marked vertex of $\tilde{T}_R(u)$ and stopping once we encounter a vertex which is not marked. Then e is the last edge encountered in the search. This search also takes time proportional to the number of marked faces.

Hence, constructing the contracted and pruned dual trees for R_1 and R_2 takes time proportional to the number of marked faces. Lemma 9 then implies that the total time for this during the course of the algorithm is $O(n^{3/2} \log n)$.

Having constructed the contracted and pruned dual trees for R_1 and R_2 , what remains before adding C to \mathcal{B} is to add bidirected pointers between entries of the array associated with the new face in $\mathcal{F}(R_1)$ resp. $\mathcal{F}(R_2)$ and the new vertex in the contracted/pruned dual tree for R_1 resp. R_2 . Since the size of the array is $O(\sqrt{n})$, this can clearly be done in a total of $O(n^{3/2})$ time.

This concludes the description of the implementation of our algorithm. We have shown that it runs in $O(n^{3/2} \log n)$ time and requires $O(n^{3/2})$ space.

5.4 Recursively Computed Cycles

So far, we have assumed that only cycles from $\mathcal{H}(V_{\mathcal{J}})$ are encountered in line 3 of the recursive greedy algorithm. Now, we show how to deal with cycles from $\mathcal{B}'_1 \cup \mathcal{B}'_2$. In the following, we only consider \mathcal{B}'_1 since dealing with \mathcal{B}'_2 is symmetric.

The overall idea is the following. When a cycle $C \in \mathcal{H}(V_{\mathcal{J}})$ is added to \mathcal{B} , all cycles of \mathcal{B}'_1 that cross C are marked. If in the for-loop, a cycle $C \in \mathcal{B}'_1$ is picked, it is skipped if it is marked since the GMCB is nested by Lemma 2. Otherwise, C must be fully contained in some region of the form $R(C', \mathcal{B})$, $C' \in \mathcal{B}$. Then C is added to \mathcal{B} if and only if C separates a pair of elementary faces of $R(C', \mathcal{B})$.

We will assume that the recursive invocation of the algorithm in G_1 returns region tree $\mathcal{T}(\mathcal{B}_1)$ in addition to \mathcal{B}_1 .

By applying Lemma 3, we see that every pair of elementary faces of G_1 is separated by some cycle of \mathcal{B}_1 . Hence, each region associated with a vertex u of $\mathcal{T}(\mathcal{B}_1)$ contains exactly one elementary face of G_1 and we assume that the recursive call has associated this face with u. We let $R(f, \mathcal{B}_1)$ denote the region containing elementary face f.

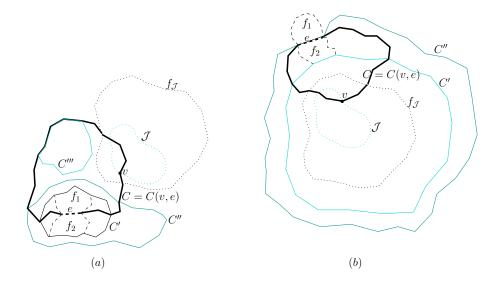


Figure 9: (a): Neither $R(C', \mathcal{B}_1)$, $R(C'', \mathcal{B}_1)$, nor $R(C''', \mathcal{B}_1)$ are ancestors of $R(f_{\mathcal{J}}, \mathcal{B}_1)$ and only $R(C', \mathcal{B}_1)$ and $R(C'', \mathcal{B}_1)$ are ancestors of both $R(f_1, \mathcal{B}_1)$ and $R(f_2, \mathcal{B}_1)$. Thus, C crosses C' and C'' and not C'''. (b): Both $R(C', \mathcal{B}_1)$ and $R(C'', \mathcal{B}_1)$ are ancestors of $R(f_{\mathcal{J}}, \mathcal{B}_1)$ and only $R(C', \mathcal{B}_1)$ is an ancestor of neither $R(f_1, \mathcal{B}_1)$ nor $R(f_2, \mathcal{B}_1)$. Thus, C crosses C' and only $R(C', \mathcal{B}_1)$ is an ancestor of neither $R(f_1, \mathcal{B}_1)$ nor $R(f_2, \mathcal{B}_1)$. Thus, C crosses C' and not C''.

We use the conditions in the following lemma to identify those cycles of \mathcal{B}'_1 that should be marked whenever a cycle of $\mathcal{H}(V_{\mathcal{J}})$ is added to \mathcal{B} .

Lemma 11. Let $C = C(v, e) \in \mathcal{H}(V_{\mathcal{J}})$. If e does not belong to G_1 then C does not cross any cycle of \mathcal{B}'_1 . Otherwise, let f_1 and f_2 be the elementary faces of G_1 adjacent to e and let $f_{\mathcal{J}}$ be the elementary face of G_1 containing \mathcal{J} . Then the set of cycles $C' \in \mathcal{B}'_1$ that C crosses are precisely those which satisfy one of the following two conditions:

- 1. $R(C', \mathcal{B}_1)$ is not an ancestor of $R(f_{\mathcal{J}}, \mathcal{B}_1)$ and is an ancestor of both $R(f_1, \mathcal{B}_1)$ and $R(f_2, \mathcal{B}_1)$ in $\mathcal{T}(\mathcal{B}_1)$ (Figure 9(a)),
- 2. $R(C', \mathcal{B}_1)$ is an ancestor of $R(f_{\mathcal{J}}, \mathcal{B}_1)$ and is an ancestor of neither $R(f_1, \mathcal{B}_1)$ nor $R(f_2, \mathcal{B}_1)$ in $\mathcal{T}(\mathcal{B}_1)$ (Figure 9(b)).

The proof can be found in the appendix.

The next lemma will simplify the test in line 4 of the recursive greedy algorithm for $C \in \mathcal{B}'_1$. Again, the proof is in the appendix.

Lemma 12. Suppose that in the recursive greedy algorithm, $C \in \mathcal{B}'_1$ is the cycle currently considered and assume that it does not cross any cycle of the partially constructed GMCB \mathcal{B} of G. If $\mathcal{J} \subset ext(C)$ then all descendants of C in region tree $\mathcal{T}(\mathcal{B}_1)$ belong to the GMCB of G. If $\mathcal{J} \subset int(C)$ then all cycles of non-descendants of C in $\mathcal{T}(\mathcal{B}_1)$ belong to the GMCB of G.

Now, we are ready to describe how the algorithm deals with cycles from \mathcal{B}'_1 . Each cycle in this set is in one of three states: *active*, *passive*, or *cross* state.

Initially, all cycles in \mathcal{B}'_1 are active. When a cycle from $\mathcal{H}(V_{\mathcal{J}})$ is added to \mathcal{B} , Lemma 11 is applied to identify all cycles from \mathcal{B}'_1 that cross this cycle. These cycles have their state set to the cross state.

When the algorithm encounters a cycle $C \in \mathcal{B}'_1$ in the for-loop, C is skipped if it is in the cross state.

If C is active, it is completely contained in some region R. There are two cases to consider: $\mathcal{J} \subset ext(C)$ and $\mathcal{J} \subset int(C)$. We assume that $\mathcal{J} \subset ext(C)$ since the case $\mathcal{J} \subset int(C)$ is similar. We need to determine whether C should be added to \mathcal{B} . By Lemma 5, this amounts to checking whether there are two elementary faces of R which are separated by C. By Lemma 12, we know that the elementary faces of R belonging to int(C) are exactly the elementary faces of the region R' in int(C) that was generated when C was added to \mathcal{B}_1 during the recursive call for G_1 .

Hence, we add C to \mathcal{B} if and only if the number of elementary faces in R is strictly larger than the number of elementary faces in R'.

If C is added to \mathcal{B} , region R is split into two smaller regions. Let R_1 be the internal region and let R_2 be the external region. Since $\mathcal{J} \subset ext(C)$, Lemma 12 implies that the cycles belonging to int(C) that are added to \mathcal{B} during the course of the algorithm are exactly C and its descendants in $\mathcal{T}(\mathcal{B}_1)$. We therefore do not need to maintain R_1 or any regions contained in int(C).

Instead, we make all descendants of C in $\mathcal{T}(\mathcal{B}_1)$ passive. When a passive cycle is encountered by the algorithm, there is no need to update regions or contracted or pruned dual trees and the cycle is simply added to \mathcal{B} .

Now, let us consider R_2 . In order to obtain this region, we replace all faces of R belonging to int(C) with a single new face defined by int(C). And we contract all edges in int(C) to a single black vertex in all contracted and pruned dual trees for R.

This completes the description of the extension of our algorithm that

deals with cycles from $\mathcal{B}'_1 \cup \mathcal{B}'_2$.

5.4.1 Implementation

Let us show how to give an efficient implementation of the above algorithm for cycles from $\mathcal{B}'_1 \cup \mathcal{B}'_2$. Due to symmetry, we may restrict our attention to \mathcal{B}'_1 in the following.

Identifying cross state cycles: The first problem is to identify the cycles of \mathcal{B}'_1 that should be in the cross state when a cycle $C = C(v, e) \in \mathcal{H}(V_{\mathcal{J}})$ is added to \mathcal{B} .

To solve this problem, we apply Lemma 11. Checking whether e belongs to G_1 takes constant time. If e is not an edge of G_1 then no new cycles will be in the cross state. Otherwise, we obtain elementary faces f_1 and f_2 in constant time since these are the end vertices of e in the dual of G_1 .

We assume that we can compute lowest common ancestors in $\mathcal{T}(\mathcal{B}_1)$ efficiently. We can use the data structure of Harel and Tarjan [11] for this.

Let a_1 be the lowest common ancestor of $R(f_1, \mathcal{B}_1)$ and $R(f_2, \mathcal{B}_1)$ in $\mathcal{T}(\mathcal{B}_1)$, see Figure 10. Let a_2 be the lowest common ancestor of $R(f_1, \mathcal{B}_1)$ and $R(f_{\mathcal{J}}, \mathcal{B}_1)$. Let a_3 be the lowest common ancestor of $R(f_2, \mathcal{B}_1)$ and $R(f_{\mathcal{J}}, \mathcal{B}_1)$. Finally, let P be the path in $\mathcal{T}(\mathcal{B}_1)$ containing $R(f_{\mathcal{J}}, \mathcal{B}_1)$ and its ancestors.

A cycle $C' \in \mathcal{B}'_1$ satisfies the first condition in Lemma 11 if and only if it is not associated with a vertex on P and if it is associated with a_1 or an ancestor of a_1 (Figure 10(a)). And it satisfies the second condition if and only if it is associated with a vertex on P and not with a_2 , a_3 , or an ancestor of either of these two vertices (Figure 10(b)).

To identify cycles that satisfy the first condition, we start at a_1 and walk upwards in $\mathcal{T}(\mathcal{B}_1)$, marking cycles as we go along. The process stops when a vertex on P is reached.

To identify cycles satisfying the second condition, we instead move upwards in $\mathcal{T}(\mathcal{B}_1)$ along P, starting in $R(f_{\mathcal{J}}, \mathcal{B}_1)$. We stop when the root of $\mathcal{T}(\mathcal{B}_1)$ or when a_2 or a_3 is reached.

Although this strategy works, it is slow since the same cycles may be considered several times during the algorithm. To remedy this, we first observe that when identifying cycles associated with vertices from a_1 to P, we may stop if we encounter a cycle that is already in the cross state since then all its ancestors which are not on P must also be in this state.

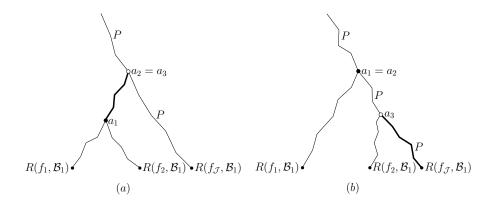


Figure 10: (a): Cycles associated with a_1 or an ancestor of a_1 and not with a vertex on P are exactly those that satisfy the first condition in Lemma 11. (b): Cycles associated with a vertex on P and not with a_2 , a_3 , or an ancestor of either a_2 or a_3 are exactly those satisfying the second condition in Lemma 11.

Next, we observe that when identifying cycles associated with vertices on P, we always consider them from bottom to top. Hence, by keeping track of the bottommost b vertex on P whose associated cycle is not in the cross state, we can start the next traversal of P from b. If the cycle associated with a_2 or with a_3 is already in the cross state, we need not consider any vertices. Otherwise, we walk upwards in P from b, changing the state of cycles to the cross state and stop if a_2 or a_3 is reached.

It follows that we can identify cycles satisfying one of the two conditions and change their state in time proportional to the number of cycles whose state changes as a result of this. Hence, the total time for this is bounded by the size of $\mathcal{T}(\mathcal{B}_1)$ which is linear.

Testing condition in line 4: In the following, let C be an active or passive cycle in \mathcal{B}'_1 just encountered by our algorithm. We will assume that $\mathcal{J} \subset ext(C)$. The case $\mathcal{J} \subset int(C)$ is similar.

We first need to determine whether C should be added to \mathcal{B} . This is trivial if C is passive since passive cycles should always be added. And as noted in Section 5.4, no pruned dual trees need to be updated after the insertion of a passive cycle.

So assume that C is active. Let R be the region containing C and let R' be the region in $\overline{int}(C)$ that was generated when C was added to \mathcal{B}_1 during

the construction of the GMCB of G_1 . As we showed above, determining whether C should be added to \mathcal{B} amounts to checking whether the number of elementary faces in R is strictly larger than the number of elementary faces in R'.

We can easily extend our region data structure to keep track of the number of elementary faces in each region without increasing the time and space bounds of our algorithm. By recording this information for R' during the recursive call for G_1 , it follows that we can determine in constant time whether R contains more elementary faces than R'.

Of course, this only works if we can quickly identify R and R'. Identifying R' is simple since this region is associated with the vertex v_C of region tree $\mathcal{T}(\mathcal{B}_1)$ associated with C.

To identify R, let R_{v_C} be the region associated with v_C in $\mathcal{T}(\mathcal{B}_1)$. Since \mathcal{B}_1 is the GMCB of G_1 , each pair of elementary faces of G_1 is separated by some cycle of \mathcal{B}_1 . It follows that R_{v_C} contains exactly one elementary face f_{v_C} of G_1 . We may assume that this face was associated with v_C during the construction of \mathcal{B}_1 so that we can obtain this face in constant time from v_C .

Face f_{v_C} is also an elementary face in G and it belongs to R. Recall from Section 5.3.1 that there is a bidirected pointer between R and each elementary face of G belonging to R. Hence, we can obtain R from f_{v_C} in constant time

It follows from the above that we can check if C should be added to \mathcal{B} in constant time.

Inserting a cycle: Now, suppose C should be inserted into \mathcal{B} . We first make cycles of \mathcal{B}'_1 passive according to Lemma 12. This can be done with, say, a depth-first search in $\mathcal{T}(\mathcal{B}_1)$ starting in vertex v_C of $\mathcal{T}(\mathcal{B}_1)$ and visiting descendants of this vertex. The search stops when a vertex associated with a passive cycle is encountered. Each search identifies the vertices of $\mathcal{T}(\mathcal{B}_1)$ that are associated with cycles whose state changes from non-passive to passive. And since we stop a search when a passive cycle is encountered, all searches take total time proportional to the size of $\mathcal{T}(\mathcal{B}_1)$ which is O(n).

Next, we need to update regions and contracted and pruned dual trees. Let R_1 be the internal region and let R_2 be the external region w.r.t. R and C. As we showed in the overall description of the algorithm, the only problem that we need to consider is how to construct R_2 and its contracted and pruned dual trees. We showed that this amounts to replacing all faces

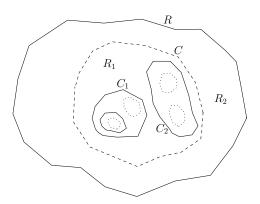


Figure 11: Solid cycles belong to the partially constructed GMCB \mathcal{B} of G. All descendants of vertices of $\mathcal{T}(\mathcal{B}_1)$ associated with solid cycles are passive and thus do not define faces of R. For this instance, C_1 and C_2 define the non-elementary faces of R.

of R belonging to $\overline{int}(C)$ with a single new face defined by $\overline{int}(C)$ and to contract all edges in $\overline{int}(C)$ to a single black vertex in all contracted and pruned dual trees for R.

We will show how to find the faces of R belonging to int(C) in time proportional to their number. Applying the charging schemes introduced in Section 5.3.3, this will suffice to prove the desired time and space bounds for the entire algorithm.

Consider an active cycle C' associated with a descendant u of v_C in $\mathcal{T}(\mathcal{B}_1)$. If C' was previously considered in the for-loop of our algorithm, it must have been added to \mathcal{B} (by Lemma 12). This implies that int(C') must be a nonelementary face of R since otherwise, C' would be passive, see Figure 11. The converse holds as well: any non-elementary face of R belonging to int(C) is realized by int(C') for such a cycle C' previously considered in the for-loop.

It follows that we can find all non-elementary faces of R belonging to $\overline{int}(C)$ by identifying the active descendants of C in $\mathcal{T}(\mathcal{B}_1)$ that have already been considered in the for-loop. Since all active cycles associated with descendants of C are to become passive, we can charge the time for finding these faces to the number of cycles whose state changes from active to passive.

What remains is to find the elementary faces of R belonging to int(C). Recall that we have associated with each vertex u of $\mathcal{T}(\mathcal{B}_1)$ the unique elementary face of G_1 contained in the region associated with u. Vertex v_C and its descendants in $\mathcal{T}(\mathcal{B}_1)$ are thus associated with exactly the elementary faces of G_1 belonging to $\overline{int}(C)$. These faces are also elementary faces in G.

It follows that the elementary faces of R belonging to int(C) are associated with exactly the descendants of C corresponding to active cycles not already considered by the algorithm. Using the same charging scheme as above, we can also identify these faces within the required time and space bounds.

We have shown how to implement the entire recursive greedy algorithm to run in $O(n^{3/2} \log n)$ time and $O(n^{3/2})$ space and we can conclude this section with the main result of our paper.

Theorem 2. Given an n-vertex planar, undirected graph G = (V, E) with non-negative edge weights, the following implicit representation of the GMCB \mathcal{B} of G can be computed in $O(n^{3/2} \log n)$ time and $O(n^{3/2})$ space:

- 1. a set of trees T_1, \ldots, T_k in G rooted at vertices v_1, \ldots, v_k , respectively,
- 2. a set of triples (i, e, w) representing the cycles in \mathcal{B} , where $i \in \{1, \ldots, k\}$, $e = (u, v) \in E \setminus E_{T_i}$, and $w \in \mathbb{R}$, where u and v are vertices in T_i . The pair (i, e) represents the cycle in \mathcal{B} formed by concatenating e and the two paths in T_i from v_i to u and from v_i to v, respectively. The value of w is the weight of this cycle,
- 3. the region tree $\mathcal{T}(\mathcal{B})$ where each vertex points to the associated region,
- 4. a set of regions. Each region is associated with the unique elementary face of G contained in that region. Each internal region $R(C, \mathcal{B})$ is associated with the triple representing C.

6 Corollaries

In this section, we present results all of which follow from Theorem 2. The first is an output-sensitive sensitive algorithm for computing an MCB.

Corollary 1. A minimum cycle basis of an n-vertex planar, undirected graph with non-negative edge weights can be computed in $O(n^{3/2} \log n + C)$ time and $O(n^{3/2} + C)$ space, where C is the total length of all cycles in the basis.

Proof. Follows immediately from Theorem 2.

A stronger result holds when the graph is unweighted:

Corollary 2. A minimum cycle basis of an n-vertex planar undirected, unweighted graph can be computed in $O(n^{3/2} \log n)$ time and $O(n^{3/2})$ space.

Proof. Let G be an *n*-vertex planar, undirected, unweighted graph. The internal elementary faces of G define a cycle basis of of G of total length O(n). Hence, since G is unweighted, an MCB of G has total length O(n). The result now follows from Corollary 1.

Since the all-pairs min cut problem is dual equivalent to the MCB problem for planar graphs, we also get the following two results.

Corollary 3. All-pairs min cuts of an n-vertex planar, undirected graph with non-negative edge weights can be computed in $O(n^{3/2} \log n + C)$ time and $O(n^{3/2} + C)$ space, where C is the total length of the cuts.

Proof. Let G be an n-vertex planar, undirected graph with non-negative edge weights. As shown in [12], if G is connected, we can solve the APMCP for G by solving the MCBP for the dual G^* of G.

We may assume that G is connected since otherwise, we can consider each connected component separately. We cannot immediately solve the MCBP for G^* since this is a multigraph. But we can avoid an edge of the form (u, u)by splitting it into two edges (u, v) and (v, u) whose sum of weights equal the weight of (u, u). And we can avoid multi-edges in a similar way. Let G' be the resulting planar graph. It is easy to see that G' has size O(n). Furthermore, an MCB \mathcal{B} of G' can be transformed into an MCB of G^* in time proportional to the total size of cycles in \mathcal{B} . The result now follows from Corollary 1.

Corollary 4. All-pairs min cuts of an n-vertex planar, undirected, unweighted graph can be computed in $O(n^{3/2} \log n)$ time and $O(n^{3/2})$ space.

Proof. This result is easily obtained by combining the proofs of Corollary 2 and Corollary 3. \Box

Next, we present our subquadratic time and space algorithm for finding the weight vector of a planar graph.

Corollary 5. The weight vector of an n-vertex planar, undirected graph with non-negative edge weights can be computed in $O(n^{3/2} \log n)$ time and $O(n^{3/2})$ space.

Proof. From Theorem 2, we obtain an implicit representation of the GMCB \mathcal{B} for the input graph. We then compute the weights of all cycles in \mathcal{B} using linear time and space. Sorting them takes $O(n \log n)$ time. This gives the weight vector of the input graph in a total of $O(n^{3/2} \log n)$ time and $O(n^{3/2})$ space.

From Theorem 2, we also obtain a faster algorithm for computing a Gomory-Hu tree of a planar graph.

Corollary 6. A Gomory-Hu tree of an n-vertex connected, planar, undirected graph with non-negative edge weights can be computed in $O(n^{3/2} \log n)$ time and $O(n^{3/2})$ space.

Proof. The following algorithm constructs a Gomory-Hu tree for G [26]: a tree T spanning a collection of vertex sets S_1, \ldots, S_t is maintained, starting with $S_1 = V$. At each step, a set S_i is picked such that $|S_i| > 1$ and any two distinct vertices $u, v \in S_i$ are chosen. Set S_i is then regarded as the root of T and each subtree of T, i.e., each tree in $T \setminus \{S_i\}$, is collapsed into a single supernode. A min u-v cut in the resulting graph is found, partitioning V into two subsets, V_1 and V_2 , where $u \in V_1$ and $v \in V_2$. Tree T is then modified by splitting S_i into two vertices, S_{i_1} and S_{i_2} , where $S_{i_1} = S_i \cap V_1$ and $S_{i_2} = S_i \cap V_2$. The two vertices are connected by a new edge whose weight equals the size of the min cut found. Finally, each subtree of the old T is connected to S_{i_1} if the corresponding supernode was in the same partition as u in the cut. Otherwise, the subtree is connected to S_{i_2} .

Let us show how to implement this algorithm to obtain the desired time and space bounds. We first apply Theorem 2 to the dual G^* of G, giving an implicit representation of the GMCB of G^* . By Lemma 3, each cycle Cin this basis is a minimum-weight cycle that separates some pair of faces f_1 and f_2 in G^* . Let u_1 and u_2 be the vertices of G corresponding to f_1 and f_2 , respectively. By duality of the GMCBP and the APMCP [12], the edges of C are the edges of a min u_1 - v_1 cut in G of weight equal to the weight of C.

Now, pick any C cycle in the GMCB of G^* . As the initial min cut in the Gomory-Hu tree algorithm, we pick the one corresponding to C. This separates the initial set $S_i = S_1 = V$ into two sets S_{i_1} and S_{i_2} , where S_{i_1} is the set of vertices of G corresponding to faces of G^* in int(C) and S_{i_2} is the set of vertices of G corresponding to faces of G^* in ext(C). Now, T consists of vertices S_{i_1} and S_{i_2} and an edge (S_{i_1}, S_{i_2}) . The weight of this edge is equal to the weight of C. Since we are given the weight of C from Theorem 2, we can this obtain the weight of edge (S_{i_1}, S_{i_2}) in constant time.

Note that for each pair of vertices u and v in S_{i_1} , there is a min u-v cut defined by a cycle of \mathcal{B} which is a descendant of C in $\mathcal{T}(\mathcal{B})$. And for each pair of vertices u and v in S_{i_2} , there is a min u-v cut defined by a cycle of \mathcal{B} which is a non-descendant of C in $\mathcal{T}(\mathcal{B})$.

Hence, we have separated our problem in two and we can recursively compute the Gomory-Hu tree for G by splitting region tree $\mathcal{T}(\mathcal{B})$ in two at each recursive step. The recursion stops when we obtain a set S_i of size one. At this point, we obtain the elementary face f of G^* corresponding to the vertex in S_i using part four of Theorem 2. The vertex of G corresponding to f in G^* is then the unique vertex in S_i .

Let us analyze the running time of this algorithm. Applying Theorem 2 takes $O(n^{3/2} \log n)$ time and $O(n^{3/2})$ space. Note that in the algorithm above, we do not need to compute the vertices in the S_i -sets until they have size one. So each step of the algorithm, where the current S_i -set has size greater than one, can be implemented to run in constant time. And we can also execute a step where $|S_i| = 1$ in constant time using the fourth part of Theorem 2 to find the vertex in S_i .

Since the GMCB of G^* contains O(n) cycles, it follows that the algorithm runs in linear time and space, in addition to the time and space in Theorem 2.

Finally, we present our oracle for answering min cut queries.

Corollary 7. Let G be an n-vertex planar, undirected graph with non-negative edge weights. With $O(n^{3/2} \log n)$ time and $O(n^{3/2})$ space for preprocessing, the weight of a min cut between any two given vertices of G can be reported in constant time. The cut itself can be reported in time proportional to its size.

Proof. We may assume that G is connected since otherwise, we can consider each connected component separately. We first construct a Gomory-Hu tree T of G. By Corollary 6, this can be done in $O(n^{3/2} \log n)$ time and $O(n^{3/2})$ space. By definition of Gomory-Hu trees, answering the query for the weight of a min cut between two vertices u and v of G reduces to answering the query for the minimum weight of an edge on the simple path between u and v in T. It is well-known that any tree with m vertices has a vertex v such that the tree can be split into two subtrees, each rooted at v and each containing between m/4 and 3m/4 vertices. Furthermore, this separator can be found in linear time.

We find such a separator in T and recurse on the two subtrees. We stop the recursion at level $\log(\sqrt{n})$. The total time for this is $O(n \log n)$.

Let S be the subtrees at level $\log(\sqrt{n})$. We observe that these trees are edge-disjoint and their union is T. Furthermore, $|S| = O(\sqrt{n})$ and each subtree has size $O(\sqrt{n})$. The boundary vertices of a subtree $S \in S$ are the vertices that S shares with other subtrees in S. Vertices of S that are not boundary vertices are called *interior vertices* of S. We let B be the set of boundary vertices over all subtrees in S. It is easy to see that $|B| = O(\sqrt{n})$.

For each boundary vertex $b \in B$, we associate an array with an entry for each vertex of T. The entry corresponding to a vertex $v \neq b$ contains the edge of minimum weight on the simple path in T between b and v.

Since $|B| = O(\sqrt{n})$, it follows easily that we can construct all these arrays and fill in their entries in a total of $O(n^{3/2})$ time and space. This allows us to answer queries in T in constant time when one of the two vertices belongs to B.

We associate each vertex v of T not belonging to B with the unique subtree S_v in \mathcal{S} containing v as an interior vertex.

Associated with v is also an array with an entry for each $S \in \mathcal{S} \setminus \{S_v\}$. This entry contains the vertex b of B belonging to S_v such that any path from v to S contains b. Note that for any other vertex v' of S_v , any path from v' to S also contains b. From this observation and from the fact that $|\mathcal{S}| = O(\sqrt{n})$, it follows that we can compute the arrays associated with interior vertices in all subtrees using a total of $O(n^{3/2})$ time and space.

Finally, we associate with v an array with an entry for each vertex v' of S_v . This entry contains the edge of minimum weight on the simple path in S_v from v to v'. Since S_v has size $O(\sqrt{n})$, the entries in this array can be computed in $O(\sqrt{n})$ time. Over all interior vertices of all subtrees of S, this is $O(n^{3/2})$ time.

Now, let us describe how to answer a query for vertices u and v in T. In constant time, we find the subtrees $S_u, S_v \in \mathcal{S}$ such that $u \in S_u$ and $v \in S_v$. If $S_u = S_v$ or if u or v belongs to B, we can answer the query in constant time with the above precomputations.

Now, assume that $S_u \neq S_v$ and that u and v are interior vertices. We find the boundary vertex b of S_u such that any path from u to R_v contains

b. Let P_1 be the simple path in S_u from u to b and let P_2 be the simple path in T from b to v. For i = 1, 2, the above precomputations allow us to find the least-weight edge e_i on P_i in constant time. Let e be the edge of smaller weight among e_1 and e_2 . Returning the weight of e then answers the query in constant time.

To show the last part of the corollary, observe that when the weight of edge e is output by the above algorithm, the set of edges in the corresponding cut is defined by a cycle C_e in the GMCB \mathcal{B} of G^* . During the construction of Gomory-Hu tree T (see Corollary 6), we can associate e with the implicit representation of C_e from Theorem 2. Hence, given e, we can output C_e in time proportional to its size. This completes the proof.

7 Obtaining Lex-Shortest Path Trees

Let $w : E \to \mathbb{R}$ be the weight function on the edges of G. In Section 4, we assumed uniqueness of shortest path in G between any two vertices w.r.t. w. We now show how to avoid this assumption. We assume in the following that the vertices of G are given indices from 1 to n.

By results in [12], there is another weight function w' on the edges of G such that for any pair of vertices in G, there is a unique shortest path between them w.r.t. w' and this path is also a shortest path w.r.t. w. Furthermore, for two paths P and P' between the same pair of vertices in G, w'(P) < w'(P) exactly when one of the following three conditions is satisfied:

- 1. P is strictly shorter than P' w.r.t. w,
- 2. P and P' have the same weight w.r.t. w and P contains fewer edges than P',
- 3. *P* and *P'* have the same weight w.r.t. *w* and the same number of edges and the smallest index of vertices in $V_P \setminus V_{P'}$ is smaller than the smallest index of vertices in $V_{P'} \setminus V_P$.

A shortest path w.r.t. w' is called a *lex-shortest path* and a shortest path tree w.r.t. w' is called a *lex-shortest path tree*.

As shown in [12], lex-shortest paths between all pairs of vertices in G can be computed in $O(n^2 \log n)$ time. We need something faster. In the following, we show a stronger result, namely how to compute a lex-shortest path tree in $O(n \log n)$ time. Since we only need to compute shortest paths from $O(\sqrt{n})$ boundary vertices, this will give a total time bound of $O(n^{3/2} \log n)$.

We also need to find lex-shortest path trees in subgraphs of G when recursing and we need to compute them w.r.t. the same weight function w'. By the above, this can be achieved simply by keeping the same indices for vertices in all recursive calls.

Now, let $s \in V$ be given and let us show how to compute the lex-shortest path tree in G with source s in $O(n \log n)$ time.

We first use a small trick from [12]: for function w, a sufficiently small $\epsilon > 0$ is added to the weight of every edge. This allows us to disregard the second condition above. When comparing weights of paths, we may treat ϵ symbolically so we do not need to worry about precision issues.

We will apply Dijkstra's algorithm with a few additions which we describe in the following. We keep a queue of distance estimates w.r.t. w as in the standard implementation. Now, consider any point in the algorithm. Let d be the distance estimate function. Consider an unvisited vertex v with current distance estimate $d[v] < \infty$ and predecessor vertex p.

Suppose that at this point, the algorithm extracts a vertex p' from Q which is adjacent to v in G and suppose that d[p'] + w(p', v) = d[v]. The central problem is to decide whether v should keep p or get p' as its new predecessor. In the following, we show how to decide this in $O(\log n)$ time. This will suffice to give an $O(n \log n)$ time algorithm that computes the lexshortest path tree in G with source s.

Let P be the path in the partially constructed lex-shortest path tree T from s to p followed by edge (p, v). Let P' be the path in T from s to p' followed by edge (p', v). Note that P and P' both have weight d[v] w.r.t. w. Hence, P is shorter than P' w.r.t. w' if and only if the third condition above is satisfied. In other words, v should keep p as its predecessor if and only if this condition is satisfied.

Let q be the lowest common ancestor of p and p' in T. Paths P and P' share vertices from s to q. Then they split up and do not meet before v.

Let Q be the subpath of P from the successor of q to p. Let Q' be the subpath of P' from the successor of q to p'. Testing the third condition above is equivalent to deciding whether the smallest vertex index in V_Q is smaller than the smallest vertex index in $V_{Q'}$.

We assume that for each vertex u in T, we have pointers $p_0[u], \ldots, p_{k_u}[u]$ and values $m_0[u], \ldots, m_{k_u}[u] \in \{1, \ldots, n\}$. For $i = 0, \ldots, k_u, p_i[u]$ points to the ancestor a of u in T for which the number of edges from a to u is 2^i . And $m_i[u]$ is the smallest vertex index on the path in T from a to u. The value of k_u is defined as the largest i such that $p_i[u]$ is defined. Note that $k_u = O(\log n)$.

Since P and P' have the same number of edges, the same holds for Q and Q'. From this observation, it follows that we can apply binary search on the pointers defined above to find lowest common ancestor q in $O(\log n)$ time. And with these pointers and the m_i -values, we can partition Q and Q' into $O(\log n)$ intervals in $O(\log n)$ time and find the smallest index in each interval in constant time per interval. Hence, we can decide whether the smallest vertex index in V_Q is smaller than the smallest vertex index in $V_{Q'}$ in logarithmic time, which gives the desired.

The only problem that remains is how to compute pointers and m_i -values during the course of the algorithm. Whenever the partially constructed lexshortest path tree is extended with a new vertex u, we need to compute $p_0[u], \ldots, p_{k_u}[u]$ and $m_0[u], \ldots, m_{k_u}[u] \in \{1, \ldots, n\}$. But this can easily be done in $O(\log n)$ time using the p_i -pointers and m_i -values for the ancestors of u in T.

We can now conclude this section with the following theorem. Since we did not make use of planarity in this section, we get a more general result, which we believe to be of independent interest.

Theorem 3. A lex-shortest path tree in an undirected graph with m edges and n vertices can be computed in $O((m+n)\log n)$ time.

Proof. Follows by combining the above with a standard implementation of Dijkstra's algorithm. \Box

8 Concluding Remarks

We showed that finding a minimum cycle basis of an *n*-vertex planar, undirected, connected graph with non-negative edge weights requires $\Omega(n^2)$ time, implying that a recent algorithm by Amaldi et al. is optimal. We then presented an algorithm with $O(n^{3/2} \log n)$ time and $O(n^{3/2})$ space requirement that computes such a basis implicitly.

From this result, we obtained an output-sensitive algorithm requiring $O(n^{3/2} \log n + C)$ time and $O(n^{3/2} + C)$ space, where C is the total length of cycles in the basis that the algorithm outputs. For unweighted graphs, we obtained $O(n^{3/2} \log n)$ time and $O(n^{3/2})$ space bounds.

Similar results were obtained for the all-pairs min cut problem for planar graphs since for planar graphs, this problem is known to be dual equivalent to the minimum cycle basis problem.

As corollaries, we obtained algorithms that compute the weight vector and a Gomory-Hu tree of a planar *n*-vertex graph in $O(n^{3/2} \log n)$ time and $O(n^{3/2})$ space. The previous best bound was quadratic.

From the Gomory-Hu tree algorithm, we derived an oracle for answering queries for the weight of a min cut between any two given vertices. Preprocessing time is $O(n^{3/2} \log n)$ and space is $O(n^{3/2})$. Quadratic time and space was previously the best bound for constructing such an oracle. Our algorithm can output the actual cut in time proportional to its size.

Acknowledgments

I thank Sergio Cabello for some interesting comments and for introducing me to Gomory-Hu trees.

References

- [1] E. Amaldi, C. Iuliano, T. Jurkiewicz, K. Mehlhorn, and R. Rizzi. Breaking the $O(m^2n)$ Barrier for Minimum Cycle Bases. A. Fiat and P. Sanders (Eds.): ESA 2009, LNCS 5757, pp. 301–312, 2009.
- [2] F. Berger, P. Gritzmann, and S. de Vries. Minimum cycle bases for network graphs. Algorithmica, 40 (1): 51–62, 2004.
- [3] F. Berger, P. Gritzmann, and S. de Vries. Minimum Cycle Bases and Their Applications. Algorithmics, LNCS 5515, pp. 34–49, 2009.
- [4] D. W. Cribb, R. D. Ringeisen, and D. R. Shier. On cycle bases of a graph. Congr. Numer., 32 (1981), pp. 221–229.
- [5] D. Cvetkovic, I. Gutman, and N. Trinajstic. Graph theory and molecular orbitals VII: The role of resonance structures. J. Chemical Physics, 61 (1974), pp. 2700–2706.
- [6] N. Deo, G. M. Prabhu, and M. S. Krishnamoorthy. Algorithms for generating fundamental cycles in a graph. ACM Trans. Math. Software, 8 (1982), pp. 26–42.

- [7] J. C. De Pina. Applications of shortest path methods. PhD thesis, University of Amsterdam, The Netherlands, 1995.
- [8] E. T. Dixon and S. E. Goodman. An algorithm for the longest cycle problem. Networks, 6 (1976), pp. 139–149.
- [9] A. Golynski and J. D. Horton. A polynomial time algorithm to find the minimum cycle basis of a regular matroid. In SWAT 2002: Proceedings of the 8th Scandinavian Workshop on Algorithm Theory, pages 200–209, 2002.
- [10] R. Gomory and T. C. Hu. Multi-terminal network flows. J. SIAM, 9 (1961), pp. 551–570.
- [11] D. Harel and R. E. Tarjan. Fast Algorithms for Finding Nearest Common Ancestors. SIAM J. Comput. Volume 13, Issue 2, pp. 338–355 (1984).
- [12] D. Hartvigsen and R. Mardon. The All-Pairs Min Cut Problem and the Minimum Cycle Basis Problem on Planar Graphs. SIAM J. Discrete Math. Volume 7, Issue 3, pp. 403–418 (May 1994).
- [13] M. R. Henzinger, P. Klein, S. Rao, and S. Subramanian. Faster Shortest-Path Algorithms for Planar Graphs. Journal of Computer and System Sciences volume 55, issue 1, August 1997, pages 3–23.
- [14] J. D. Horton. A polynomial time algorithm to find the shortest cycle basis of a graph. SIAM J. Comput., 16 (1987), pp. 358–366.
- [15] T. Kavitha, C. Liebchen, K. Mehlhorn, D. Michail, R. Rizzi, T. Ueckerdt, and K. Zweig. Cycle bases in graphs: Characterization, algorithms, complexity, and applications. 78 pages, submitted for publication, March 2009.
- [16] T. Kavitha, K. Mehlhorn, D. Michail, and K. E. Paluch. An $O(m^2n)$ algorithm for minimum cycle basis of graphs. Algorithmica, 52 (3): 333–349, 2008. A preliminary version of this paper appeared in ICALP 2004, volume 3142, pages 846–857.
- [17] G. Kirchhofff. Ueber die Auflösung der Gleichungen, auf welche man bei der Untersuchung der linearen Vertheilung galvanischer Ströme geführt

wird. Poggendorf Ann. Physik 72 (1847), pp. 497–508 (English transl. in Trans. Inst. Radio Engrs., CT-5 (1958), pp. 4–7).

- [18] D. E. Knuth. The Art of Computer Programming, Vol. 1. Addison-Wesley, Reading, MA, 1968.
- [19] E. Lawler. Combinatorial Optimization. Holt, Rinehart and Winston, New York, 1976.
- [20] P. Matei and N. Deo. On algorithms for enumerating all circuits of a graph. SIAM J. Comput., 5 (1976), pp. 90–99.
- [21] K. Mehlhorn and D. Michail. Minimum cycle bases: Faster and simpler. Accepted for publication in ACM Transactions on Algorithms, 2007.
- [22] G. L. Miller. Finding small simple cycle separators for 2-connected planar graphs. J. Comput. Syst. Sci., 32:265–279, 1986.
- [23] M. Randic. Resonance energy of very large benzenoid hydrocarbons. Internat. J. Quantum Chemistry, XVII (1980), pp. 549–586.
- [24] H. Saran and V. V. Vazirani. Finding k-cuts within twice the optimal. SIAM Journal on Computing, 24:101–108, 1995.
- [25] N. Trinajstic. Chemical Graph Theory. CRC Press, Boca Raton, FL, Vol. 2, 1983.
- [26] V. V. Vazirani. Approximation Algorithms. Springer-Verlag, 2003.

Appendix

Proof of Lemmas 8 and 9

Let us first prove Lemma 8. We only need to consider the hard case where in beginning, all objects have weight 1 and at termination, exactly one object of weight W remains.

Consider running the algorithm backwards: starting with one object of weight W, repeatedly apply an operation *split* that splits an object of weight at least two into two new objects of positive integer weights such that the sum of weights of the two equals the weight of the original object. Assume that *split* runs in time proportional to the smaller weight of the two new objects. If we can give a bound of $O(W \log W)$ for this algorithm, we also get a bound on the algorithm stated in the theorem.

The running time for the new algorithm satisfies:

$$T(w) \le \max_{1 \le w' \le \lfloor w/2 \rfloor} \{T(w') + T(w - w') + cw'\}$$

for integer w > 1 and constant c > 0. It is easy to see that the right-hand side is maximized when $w' = \lfloor w/2 \rfloor$. This gives $T(W) = O(W \log W)$, as desired.

The above proof also holds for Lemma 9.

Proof of Lemma 10

We need to show that for a cycle $C = C(v, e) \in \mathcal{H}(V_{\mathcal{J}})$ belonging to a region R, sets $\delta_{int}(R, C)$, $\delta_{ext}(R, C)$, and $\delta(R, C)$ can be computed in $O(\sqrt{n})$ time with $O(n^{3/2} \log n)$ preprocessing time and $O(n^{3/2})$ space.

First, observe that since C is completely contained in R, $\delta(R, C)$ is the subset of all boundary vertices belonging to C. Hence, this subset does not depend on R. We will thus refer to it as $\delta(C)$ in the following.

Let v_0, \ldots, v_{r-1} be the boundary vertices encountered in that order in a simple, say clockwise, walk of \mathcal{J} and let $\mathcal{J} = \mathcal{J}_0 \mathcal{J}_1 \cdots \mathcal{J}_{r-1}$ be a decomposition of \mathcal{J} into smaller curves where \mathcal{J}_i starts in v_i and ends in $v_{(i+1) \mod r}$, $i = 0, \ldots, r-1$. Each curve \mathcal{J}_i is completely contained in an elementary face of G and we let $f(\mathcal{J}_i)$ denote this face.

In our proof, we need the following lemma and its corollary.

Lemma 13. Let P be a shortest path in G from a vertex u to a vertex v. Then a vertex w belongs to P if and only if $d_G(u, w) + d_G(w, v) = d_G(u, v)$.

Proof. If w belongs to P then clearly $d_G(u, w) + d_G(w, v) = d_G(u, v)$. And the converse is also true since shortest paths in G are unique.

Corollary 8. Let C = C(v, e) be defined as above. Let $w \in V$ and assume that single-source shortest path distances in G with sources v and w have been precomputed. Then determining whether w belongs to C can be done in constant time.

Proof. Let u_1 and u_2 be the end vertices of e and let P_1 resp. P_2 be the shortest paths in G from v to u_1 resp. u_2 . Since C is isometric, both P_1 and P_2 belong to C and the union of their vertices is exactly the vertices of C. Hence, determining whether w belongs to C is equivalent to determining whether w belongs to P_1 or to P_2 . The result now follows from Lemma 13. \Box

We will assume that single-source shortest path distances in G with each boundary vertex as source have been precomputed. As observed earlier, this can be done in $O(n^{3/2} \log n)$ time and $O(n^{3/2})$ space. Corollary 8 then allows us to find the set $\delta(C)$ of boundary vertices belonging to C in $O(r) = O(\sqrt{n})$ time. We may assume that we have the boundary vertices on C cyclically ordered according to how they occur on \mathcal{J} in a clockwise walk of that curve.

In the following, let $v_i = v$ (so $C = C(v_i, e)$). Consider two consecutive vertices v_{i_1} and v_{i_2} of $\delta(C)$ in this cyclic ordering. We assume that $i_2 \neq i$ since the case $i_2 = i$ can be handled in a similar way. There are two possible cases:

- 1. the boundary vertices (excluding v_{i_1} and v_{i_2}) encountered when walking from v_{i_1} to v_{i_2} along \mathcal{J} all belong to int(C), or
- 2. they all belong to ext(C).

Let v_{i_3} be the predecessor boundary vertex of v_{i_2} on \mathcal{J} (i.e., $i_3 = (i_2 - 1) \mod r$), see Figure 12. Then elementary face $f(\mathcal{J}_{i_3})$ belongs to int(C) if and only if the first case above holds. This follows from the fact that \mathcal{J} does not cross any edges of G.

Lemma 14 below shows how we can check whether $f(\mathcal{J}_{i_3})$ belongs to int(C). First, let u and v be the end vertices of e and let P_u and P_v be the shortest paths from v_i to u and v, respectively. Suppose w.l.o.g. that v_{i_2}

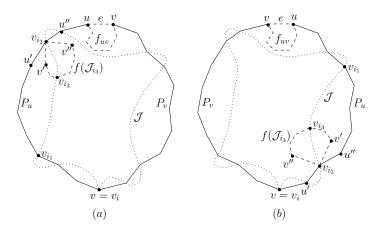


Figure 12: (a) The first condition and (b): the second condition in Lemma 14.

belongs to P_u , see Figure 12. Let u' be the predecessor of v_{i_2} on P_u . This is well-defined since $i_2 \neq i$. If $v_{i_2} \neq u$, let u'' be the successor of v_{i_2} on P_u . Otherwise, let u'' = v (so u'' is the vertex $\neq u'$ adjacent to v_{i_2} on C). Let v' resp. v'' be the predecessor resp. successor of v_{i_2} in a clockwise walk of $f(\mathcal{J}_{i_3})$.

For three points p, q, r in the plane, let W(p, q, r) be the wedge-shaped region with legs emanating from p and with right resp. left leg containing qresp. r.

Lemma 14. With the above definitions, $f(\mathcal{J}_{I_3})$ belongs to int(C) if and only if one of the following conditions hold:

- 1. P_u is part of a clockwise walk of C (when directed from v_i to u) and $W(v_{i_2}, u', u'')$ contains $W(v_{i_2}, v', v'')$ (Figure 12(a)),
- 2. P_u is part of a counter-clockwise walk of C (when directed from v_i to u) and $W(v_{i_2}, u'', u')$ contains $W(v_{i_2}, v', v'')$ (Figure 12(b)).

Proof. Assume first that P_u is part of a clockwise walk of C, see Figure 12(a). Then $\overline{int}(C)$ is to the right of the directed path $u' \to v_{i_2} \to u''$. Since G is straight-line embedded, $f(\mathcal{J}_{I_3})$ belongs to $\overline{int}(C)$ if and only if $W(v_{i_2}, u', u'')$ contains $W(v_{i_2}, v', v'')$.

Now, assume that P_u is part of a counter-clockwise walk of C, see Figure 12(b). Then $\overline{int}(C)$ is to the right of the directed path $u'' \to v_{i_2} \to u'$. Thus, $f(\mathcal{J}_{I_3})$ belongs to $\overline{int}(C)$ if and only if $W(v_{i_2}, u'', u')$ contains $W(v_{i_2}, v', v'')$.

Lemma 14 and the above discussion show that to efficiently determine whether the boundary vertices between v_{i_1} and v_{i_2} belong to $\overline{int}(C)$ or to $\overline{ext}(C)$, we need to quickly find u', u'', v', and v'' and determine whether P_u is part of a clockwise or counter-clockwise walk of C.

By keeping a clockwise ordering of vertices of all elementary faces, we can find v' and v'' in constant time. For each shortest path tree in G rooted at a boundary vertex, we assume that each non-root vertex is associated with its parent in the tree. This allows us to find also u' in constant time.

As for u'', suppose we have precomputed, for each boundary vertex v_j and each $w \in V \setminus \{v_j\}$, the successor of v_j on the path from v_j to w in shortest path tree $T(v_j)$. Depth-first searches in each shortest path tree allow us to make these precomputations in $O(n^{3/2})$ time and space.

Now, since shortest paths are unique, the subpath of P_u from v_{i_2} to u is a path in shortest path tree $T(v_{i_2})$ and u'' is the successor of v_{i_2} on this path. With the above precomputations, we can thus find u'' in constant time.

Finally, to determine whether P_u is part of a clockwise walk of C, we do as follows. We first find the elementary faces adjacent to e in G. They can be obtained from dual tree $\tilde{T}(v_i)$ in constant time. We can also determine in constant time which of the two elementary faces belongs to int(C) since that elementary face is a child of the other in $\tilde{T}(v_i)$. Let f_{uv} be the elementary face in the interior of C. We check if the edge directed from u to v is part of a clockwise or counter-clockwise walk of f_{uv} . Again, this takes constant time. If it is part of a clockwise walk of f_{uv} then P_u is part of a clockwise walk of C (Figure 12(a)) and otherwise, P_u is part of a counter-clockwise walk of C(Figure 12(b)).

This concludes the proof of Lemma 10.

Proof of Lemma 11

Assume first that e is not an edge of G_1 . Let P_1 and P_2 be the two shortest paths in G from v to the end vertices of e, respectively. Since e is not in G_1 , it must belong to G_2 . Hence, the intersection between C and G_1 is the union of paths Q, where Q is a subpath of either P_1 or P_2 with both its end vertices in $V_{\mathcal{J}}$. Each such path Q is a shortest path in G_1 . It then follows from Lemma 6 that C does not cross any cycle of \mathcal{B}'_1 .

Now, assume that e belongs to G_1 and let f_1 , f_2 , and $f_{\mathcal{J}}$ be defined as in the lemma. Let $C' \in \mathcal{B}'_1$ be given. We consider two cases: $\mathcal{J} \subset int(C')$ and $\mathcal{J} \subset ext(C')$.

Assume first that $\mathcal{J} \subset int(C')$. Then $R(C', \mathcal{B}_1)$ is an ancestor of $R(f_{\mathcal{J}}, \mathcal{B}_1)$. Since vertex v of C belongs to $V_{\mathcal{I}}$, part of C is contained in int(C').

It follows that if C does not cross C' then e is contained in $\overline{int}(C')$. The converse is also true. For if e is contained in $\overline{int}(C')$ then by Lemma 6, both P_1 and P_2 are contained in $\overline{int}(C')$, implying that C does not cross C'.

Thus, C crosses C' if and only if e is not in $\overline{int}(C')$, i.e., if and only if f_1 and f_2 are both contained in $\overline{ext}(C')$. The latter is equivalent to the condition that $R(C', \mathcal{B}_1)$ is an ancestor of neither $R(f_1, \mathcal{B}_1)$ nor $R(f_2, \mathcal{B}_1)$ in $\mathcal{T}(\mathcal{B}_1)$. Hence, C crosses C' if and only if the second condition of the lemma is satisfied.

Now, assume that $\mathcal{J} \subset ext(C')$. Then $R(C', \mathcal{B}_1)$ is not an ancestor of $R(f_{\mathcal{J}}, \mathcal{B}_1)$. Again, Lemma 6 shows that C crosses C' if and only if e is not in $\overline{ext}(C')$, i.e., if and only if f_1 and f_2 are both contained in $\overline{int}(C')$. This holds if and only if $R(C', \mathcal{B}_1)$ is an ancestor of both $R(f_1, \mathcal{B}_1)$ and $R(f_2, \mathcal{B}_1)$ in $\mathcal{T}(\mathcal{B}_1)$. It follows that C crosses C' if and only if the first condition of the lemma is satisfied.

Proof of Lemma 12

Assume first that $\mathcal{J} \subset ext(C)$ and let C' be a descendant of C in $\mathcal{T}(\mathcal{B}_1)$. We need to show that C' is added to \mathcal{B} . Since $C' \in \mathcal{B}_1$, there is a pair of elementary faces f_1 and f_2 in G_1 which are separated by C' and not by any other cycle in \mathcal{B}_1 . Let f_1 be contained in int(C') and let f_2 be contained in ext(C'). Note that f_2 is contained in int(C) since otherwise, C would separate f_1 and f_2 .

Since $\mathcal{J} \subset ext(C)$ and since no cycle of \mathcal{B} crosses C, all cycles of $\mathcal{B} \setminus \mathcal{B}'_1$ belong to ext(C). Hence, no cycle of $\mathcal{H}(V_{\mathcal{J}}) \cup \mathcal{B}'_1 \cup \mathcal{B}'_2 \setminus \{C'\}$ separates f_1 and f_2 . Since the set of cycles in the GMCB of G is a subset of $\mathcal{H}(V_{\mathcal{J}}) \cup \mathcal{B}'_1 \cup \mathcal{B}'_2$ by Lemma 4 and since $C' \in \mathcal{B}'_1$, it follows that C' is added to \mathcal{B} .

Now assume that $\mathcal{J} \subset int(C)$. Since no cycle of \mathcal{B} crosses C, all cycles of $\mathcal{B} \setminus \mathcal{B}'_1$ belong to int(C). A similar argument as the above then shows that all cycles of \mathcal{B}_1 belonging to ext(C) must be part of the GMCB of G. These cycles are exactly the those that are not descendants of C in $\mathcal{T}(\mathcal{B}_1)$.