PyCUDA and PyOpenCL: A Scripting-Based Approach to GPU Run-Time Code Generation

Andreas Klöckner^a, Nicolas Pinto^{b,c}, Yunsup Lee^d, Bryan Catanzaro^d, Paul Ivanov^{e,f}, Ahmed Fasih^g

^aCourant Institute of Mathematical Sciences, New York University, New York, NY 10012

^bMcGovern Institute for Brain Research, Massachusetts Institute of Technology, Cambridge, MA 02139 ^cRowland Institute, Harvard University, Cambridge, MA 02142

^dElectrical Engineering and Computer Sciences, University of California, Berkeley, CA 94720

^eVision Science Graduate Program, University of California, Berkeley, CA 94720

^fRedwood Center for Theoretical Neuroscience, University of California, Berkeley, CA 94720

^gDepartment of Electrical and Computer Engineering, The Ohio State University, Columbus, OH 43210

Abstract

High-performance computing has recently seen a surge of interest in heterogeneous systems, with an emphasis on modern Graphics Processing Units (GPUs). These devices offer tremendous potential for performance and efficiency in important large-scale applications of computational science. However, exploiting this potential can be challenging, as one must adapt to the specialized and rapidly evolving computing environment currently exhibited by GPUs. One way of addressing this challenge is to embrace better techniques and develop tools tailored to their needs. This article presents one simple technique, *GPU run-time code generation* (RTCG), along with PyCUDA and PyOpenCL, two open-source toolkits that support this technique.

In introducing PyCUDA and PyOpenCL, this article proposes the combination of a dynamic, high-level scripting language with the massive performance of a GPU as a compelling two-tiered computing platform, potentially offering significant performance and productivity advantages over conventional single-tier, static systems. The concept of RTCG is simple and easily implemented using existing, robust infrastructure. Nonetheless it is powerful enough to support (and encourage) the creation of custom application-specific tools by its users. The premise of the paper is illustrated by a wide range of examples where the technique has been applied with considerable success.

Key words: GPU, Many-core, Code generation, Automated Tuning, Software engineering, High-level Languages, Massive Parallelism, Single-instruction multiple-data, CUDA, OpenCL

1. Introduction

Graphics Processing Units (GPUs) [6, 28, 44] promise tremendous advantages in throughput over conventional processor architectures, ideally resulting in a large reduction of execution time for suitable compute- or bandwidth-bound algorithms. However, execution time is not the only time scale to consider when comparing computer architectures. Indeed, the development time for a scientific code will, in many cases, be a significant fraction of its useful lifespan. GPUs now threaten to tip this balance even further out of the programmer's favor, through the following four factors.

First, there is still much change going on in the area of massively parallel processors. These changes are driven by many factors-chip manufacturing processes change, new ideas and abstractions in hardware and software emerge and disappear at a rapid pace, market conditions change. Programs that work well

Email addresses: kloeckner@cims.nyu.edu (Andreas Klöckner), pinto@mit.edu (Nicolas Pinto),

yunsup@eecs.berkeley.edu (Yunsup Lee), catanzar@eecs.berkeley.edu (Bryan Catanzaro), pi@berkeley.edu (Paul Ivanov), fasih.1@osu.edu (Ahmed Fasih)

on last year's machines may not continue to represent optimal choices today. While the OpenCL standard [14] provides a unified abstraction for conceptualizing widely divergent hardware architectures, performance portability remains a difficult problem, both between contemporary competing architectures available today, as well as between today's architectures and those of the future. Even though some patterns are emerging, the world is still very far from having settled on a programming model for massively parallel machines–a model that is as stable as the one we have enjoyed on CPUs for the last few decades.

Second, GPU code is very sensitive to seemingly innocent changes. Hardware implementation details are much more visible and have a much greater performance effect in GPU programs than they do in today's CPU programs. Relative component clock rates, bus widths, vector widths, memory and buffer sizes all have an immediate impact on a successful code. The *very premise* of GPU computing is to try and find a better use for the silicon tied up in the caching, speculation and out-of-order execution that frees a modern CPU developer from having to worry about hardware peculiarities. We therefore expect that GPU developers will continue to be exposed to these details.

Third, and potentially a corollary of the last point, GPUs offer many more implementation choices, and often little guidance on which choice may lead to efficient code. It is not uncommon to see differences of an order of magnitude in execution time between codes that accomplish the same basic task. This is not likely to occur on a current-generation CPU, where, with few exceptions, "reasonably coded" and "highly optimized" fall within at most a factor of two or three of each other.

The fourth and possibly worst factor is that GPU development tools are in their infancy. Many years have been spent creating development tools that help the CPU developer achieve high productivity. These tools range from high-level languages and libraries that allow the programmer to deal in convenient abstractions, to optimizing compilers, debuggers, and profilers, which likewise shield the programmer from having to deal with the full complexity of the hardware. Many of these tools are either unavailable, inadequate or rudimentary on today's parallel architectures.

We propose that *GPU run-time code generation* ("RTCG") helps the programmer reclaim a significant share of the productivity lost to these factors. By GPU RTCG, we mean the ability to seamlessly execute arbitrary, generated low-level C (or C-like) source code for high-volume computational tasks in the context of the generating program. In the form described in this paper, the generation and execution of the low-level code is performed from a high-level scripting language. By the term "scripting language" or "high-level language", we mean a language that

- enables various programming paradigms (e.g. functional, procedural, object, aspect, etc.),
- is dynamically typed,
- includes error reporting facilities,
- manages resources automatically,
- offers comprehensive built-in functionality,
- requires no user-visible compilation (i.e. suitable for interactive use), and
- works well as a "glue language" for lower level building blocks.

The family of major general-purpose scripting languages at the time of this writing includes Python [49], Ruby [11], Lua [19], JavaScript [8] and numerous others.

The present work describes lessons learned from many earlier approaches. GPU RTCG is a form of "metaprogramming": instead of directing computer code immediately at a problem, one directs code at the creation of and reasoning about other codes which then solve the problem at hand. It is not initially clear that this additional level actually results in any tangible gain, but we defer this discussion to the later parts of this article. For now, it should suffice to say that we are by no means the first to apply the basic principle. Today, perhaps the most common mechanism used to implement metaprogramming ideas is the template mechanism of the C++ programming language. Many things have been implemented in

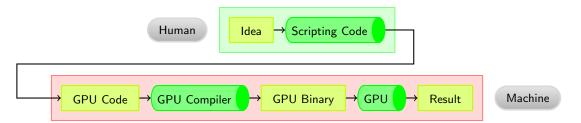


Figure 1. Operating principle of GPU code generation.

this effective (if cumbersome) way: Expression evaluators [51], parser generators [7], even entire PDE solver frameworks [41, 42]. The template-based technique is, however, constrained to being applied at the time when the software is built, which limits its usefulness. A variety of ways have been devised to circumvent this restriction, reaching from assembly of small prefabricated pieces into a full code [12], to build-time evaluation of different code versions [55]. It should further not be forgotten that the Lisp programming language already brought the fundamental insight of the von Neumann architecture, namely that 'code is data', to higher-level languages in the early 1960s [29], albeit not necessarily with computational efficiency as the primary target.

In the context of GPUs, metaprogramming has so far been applied mainly in a graphics and image processing context [26, 54] and to ease the use of a standard rendering pipeline for general-purpose uses [46]. Other projects focus on generating GPU code using a compile-time C++-based framework [30, 31].

Further, this work can be seen in the context of recent efforts [27] to promote program generation as a mainstream idea. In comparison however, we are choosing a decidedly simple approach that values pragmatism over theoretical appeal: Why should we invent new tools from scratch when good results are achievable using a scripting language with a GPU and a C compiler? Curiously, many previous authors give up the immeasurable advantage of being able to generate code *at run time* all too easily. This capability is the main point of this article.

The text is organized as follows: We begin by giving a very brief overview of how GPUs differ from other computing platforms, first from the point of view of hardware in Section 2, then from that of software in Section 3. We continue in Section 4 by providing a sampling of problems arising from a GPU's special structure where GPU RTCG can be profitably applied. Section 5 then describes a scripting-based approach to these problems that is supported by our open-source PyCUDA and PyOpenCL toolkit. Section 6 describes how a number of applications from varied disciplines have benefited from our approach. Finally, in Section 7, we close with a few remarks and ideas for future work.

2. GPU Hardware: A Brief Introduction

In the early days of GPU programming, the programmer had to repurpose marginally programmable fixed-function graphics hardware for computing purposes by a variety of methods [36]. With today's generation of GPUs, this is not true any more. Instead, GPUs should be viewed as general-purpose highly parallel processors that are designed for a different type of target workload than current CPUs, and "GPU" becomes just a convenient moniker for this type of technology. For CPUs, the set of design workloads typically includes web browsers, word processors and a diverse collection of other desktop programs–characterized by high complexity and marginal potential for parallelization. GPUs, on the other hand, are aimed at applying uniform, moderately complex operations to large volumes of data. This constitutes a special (but important) subset of parallel computation, often called data-parallel or "stream" computing [52].

One of the most significant problems that modern processor design needs to address is the slowness of memory. While there have been significant advances in latency and access speed to affordable, large-scale, off-chip random access memory, these advances have in no way kept pace with the progress made in the throughput of processor cores. Variants of Moore's Law predicted this latter progress to be exponential in nature, and so far reality has kept pace with prediction. Consequently, we now deal with a growing gap between the computational capabilities of parallel processors, and the speed at which they can access the data required to perform computation. The time between the issuing of a memory request by a core and the subsequent response from off-chip memory can be very long, up to hundreds or even thousands of processor cycles, and the gap is widening.

While bandwidth can be increased to some extent by widening and improving the memory interface, latency cannot, as it is a fundamental property of the type of memory. Obviously, the design workloads for CPUs are very vulnerable to memory delays, and therefore CPU designers tend to take extreme measures to mitigate their effects. Three types of strategies are particularly popular here: First, include large amounts of fast cache memory on the chip to avoid having to wait for off-chip memory at all. Second, engage in many forms of prediction and speculation to make sure that required data is already present on-chip when it is needed. And finally, reorder the instruction stream to lessen the impact of memory-related stalls.

It is apparent that the hardware implementation of all these strategies can easily occupy large amounts of silicon. In contrast, the target workloads for a GPU are much less vulnerable to memory-related stalls. Since GPUs aim to apply similar operations to large amounts of data, exact ordering is less important. This allows the use of a much larger number of execution contexts, each of which may occupy a functional (i.e. floating-point or integer) unit whenever it has data available. While the management of large numbers of contexts is nontrivial in itself, the associated management logic is less expensive to implement than the CPU's strategies, freeing a GPU to dedicate much more chip space to functional units, further increasing parallelism.

This abundance of functional units confronts GPU designers with yet another interesting challenge. Context management logic grows strongly superlinearly with the number of contexts it manages. One set of central logic that would manage the execution of all contexts on all functional units on the chip would be prohibitively large. This, together with physical limits of on-chip signal propagation speed, strongly suggests dividing up the available chip are into individual sub-processors, each of which manages a more limited set of execution contexts. It is the same thinking that drives heavyweight CPUs towards integrating multiple cores on a single die. Likewise, modern GPUs contain tens of management subdomains, each of which may manage hundreds of execution contexts. (These subdomains are called 'compute units' by OpenCL, 'multiprocessors' by Nvidia, and simply 'cores' by others. Execution contexts are called 'threads' by Nvidia and 'work items' by OpenCL.) To further improve the functional-unit-to-control-logic ratio and reach the cited width of hundreds of contexts per subdomain, most GPUs are built as relatively wide SIMD (Single Instruction Multiple Data) vector machines.

The chip \rightarrow unit \rightarrow context hierarchy has a twofold effect on GPU software: First, each unit is typically designed to operate independently of its siblings, limiting communication to contexts executing on the same unit. Second, programs must explicitly specify how to use each level of parallelism, typically by providing a suitable decomposition of an index space. Together with the remaining possibility of sequential execution, this poses the problem of *loop slicing*. Given a sequential description of the algorithm as a set of nested loops, loop slicing refers to the combined process of

- identifying loop axes that can serve as parallelization indices,
- assigning loop axes to available parallelization axes, such as compute units, execution context numbers within a unit, and SIMD lanes,
- interchanging loop orders to achieve a more beneficial order of memory accesses, and lastly,
- finding size restrictions on each loop axis, and splitting axes as necessary.

Observe that each of the above steps may depend on the outcome of all the others, resulting in a complicated joint optimization problem. The purpose of the remainder of this article is to explore these (and other) software challenges and propose solutions for some of them.

3. GPU Software Creation

Writing efficient software for GPUs using low-level programming environments such as OpenCL and CUDA requires mapping computation directly onto GPU architectural structures. This mapping depends critically on a host of architectural parameters, such as:

- the width and number of available compute units,
- the amount of available register file state on chip
- the amount of available on-chip buffer memory,
- the speed of various access patterns to on- and off-chip memory,
- the ratio of available memory bandwidth to compute bandwidth,
- the latency and bandwidth between the host (CPU) and the device (GPU), and
- the instruction scheduling details of the processor in use.

There are many possible mappings of a given computation onto GPU hardware constructs, each with unique performance characteristics. As might be expected, the mapping process is complicated, often involving trade-offs between efficiency in one dimension versus another. In many cases, the programmer making these trade-offs has incomplete information on the factors involved. For example, design details of the compute device may be unavailable to the programmer. But even if they are, program execution in massively parallel processors is a complicated and non-local process that may defy easy comprehension even by the processor's designers.

GPU programming therefore relies extensively on experimentation and microbenchmarking to overcome missing knowledge of causes by obtaining measurements of symptoms. As a software developer, this is a very unsatisfying place to be in: the obtained results may not be robust to changes of hardware, problem sizes or other parameters. The optimization problem is further complicated by the fact that GPUs by their very nature consist of simple cores that omit features like speculative execution and out-of-order execution which might help make some decisions less critical. Further, this experimentation and benchmarking is generally tedious work that needs to be carried out systematically, consistently and repeatably. It is therefore not far-fetched to wish for these tasks to be automated. From there, it is a small step to *metaprogramming*, the automated reasoning about programs, and RTCG.

4. Problems Solved by GPU Run-Time Code Generation

This section is devoted to describing a number of issues that are commonly faced when programming a GPU. In each case, we point out how a GPU RTCG strategy can be used to address these issues in a natural and straightforward manner.

4.1. Automated Tuning

During the creation of a GPU program, it is natural for the programmer to come up with a number of variants of a given code, each of which will be observed to have certain properties regarding data layout and computation speed. The conventional approach to code tuning then calls for the fastest variant to survive, while the others will be discarded. This is not necessarily a desirable course of action, as information is lost. Instead, it seems more appropriate to retain as many of these variants as is practical, assuming that they hold at least some promise. Further, each variant may have a number of tunable parameters, such as loop lengths, block sizes, etc. Retaining variant information permits choosing the best one from a reasonable-size pool of candidates in an automated fashion, guided by some metric such as execution speed. This is the basic premise of automated tuning, which is trivially enabled by GPU RTCG. Further, automated tuning is not just enabled by RTCG, it is enabled at the right time-namely at run time-when complete information is available. We present three examples illustrating the type of choices optimally resolved by automatic tuning.

The first and perhaps the most important choice in GPU algorithm design is that of loop slicing, as explained in Section 2. Even loops that are trivially linear on the CPU must typically be subdivided into several levels for the GPU to be efficient, with levels corresponding to SIMD lanes, execution units, as well as serial execution. For some algorithms such as matrix multiplication, loop slicing is important even on the CPU to preserve locality of access and thereby the efficiency of on-chip caches. Since GPUs have even less cache and even more slicing levels, getting the loop slicing right is of paramount importance to obtaining reasonable performance.

Second, today's GPU architectures have *user-managed on-chip memories*. Upon creation of a code, it is often not obvious which pieces of data will yield the most benefit from low latency local storage. It is almost certain that on-chip memory will remain a scarce resource for the foreseeable future. Thus, peak performance necessitates trade-offs that adapt to the hardware situation at hand.

Third, GPU architectures are built to utilize large amounts of DRAM bandwidth. Contention for DRAM bandwidth is therefore a critical performance limiting factor. Due to the characteristics of DRAM and memory controller architectures, efficiently utilizing DRAM bandwidth requires paying close attention to how memory is accessed. Consequently, GPU performance tuning often centers around optimizing memory access patterns, which entails changing data structure layouts as well as the mapping of computation onto GPU threads. This optimization problem involves making trade-offs between how computation is performed and how data is stored. In the absence of tools for examining these trade-offs, the programmer must manually restructure their code and data to explore the tuning space, which is tedious and error prone.

4.2. The Cost of Flexibility

Flexibility is commonly seen as a desirable feature of a computer code–where "code" usually means a user-facing executable. The more functions a certain executable can perform without having to be modified, the better. Yet there exists a flexibility versus performance trade off. As an example that is the polar opposite of flexibility, one may consider an optimized code that can only multiply matrices of a certain size. No matter how fast or otherwise attractive such a code may be, unless the user's desired application requires matrix multiplications of this size, it is entirely useless. Thus almost all computer codes are built with at least some flexibility.

It should then be realized that flexibility comes at a cost: Constants get replaced by variables, formerly fixed loop trip counts become variable, and quite generally a compiler has less knowledge available at compile time, making its optimizer less effective. The process of removing such flexibility, on the other hand, is generally frowned upon and derisively called "hardcoding". We feel, however, that this point of view has no merit once run-time code generation is available, as one is at liberty to generate code for exactly one purpose–any extra flexibility is likely just unneeded ballast.

In *compile-time* metaprogramming frameworks, hardcoding is sometimes replaced by generating a large number of potentially needed code variants ahead of time by considering anticipated needs for different problem sizes, data types, etc. Once the number of variants surpasses "a few", the costs of this approach quickly become very significant both in compilation time and memory footprint of the executable. In comparison, GPU RTCG suffers no such scaling penalty: It can use information available only at run time to cut down the number of variants that need to be generated, it can use caching to amortize the cost of finding the optimal code, and unused code variants can be disposed of immediately.

4.3. High-Performance Abstractions

Nearly all computer programs are built in 'layers', where each individual layer solves a certain subproblem and presents a more abstract, 'higher-level' interface to surrounding layers. This is good engineering practice, as it allows for the partitioning of a big problem into many smaller ones, and it enables reuse of engineering effort. In some cases, this layering is easily achieved and results in very little loss for the 'consumer' of the interface. In other cases, such abstractions can be made uneconomical by coding circumstance. We will first look at examples of how this might happen, and then at what RTCG does to improve the situation. One common instance of uneconomical abstractions occurs when a consumer of an interface needs to specify details about an operation that is to be performed on large volumes of data, as part of an inner loop in the abstraction. As a trivial example, consider an abstract form of vector addition allowing a variety of scalar types.

One simple run-time technique is the use of function pointers (or equivalently, virtual methods). In the frame of our example, the cost of a scalar addition is far smaller than that of a call through a function pointer, often by several orders of magnitude. The reason for this is that such a call may may defeat prediction logic and stall the execution pipeline. The use of a computed call for a single additions is therefore impractical, and one would need to amortize its cost over many operations (scalar additions in the example), if this is feasible. In addition to the added complexity, this approach may not be viable on certain GPU architectures that are still quite common as of this writing. (OpenCL 1.1 for example specifically excludes function pointers.)

The disadvantages of the function pointer approach drove the development of mechanisms for compiletime-polymorphism on the CPU and the GPU. In C++, this is achieved through the use of class and function templates. If the user's customization is assumed to be known at compile time, the compiler can make use of that knowledge and generate efficient code. In our example, the vector addition would be written with respect to an unspecified type, relying (for example) on the assumption that the underlying scalar supplies addition. The type of the scalar is required to be known at compile time, and hence the compiler can statically find the addition routine and substitute ("inline") its use, ideally eliminating all overhead. This is a popular approach, but it has two shortcomings: First, it requires early concretization. In the example, all desired uses of the vector addition code have to be known before the program is run. Second, the C++ template mechanism in particular responds unfavorably to complexity growth. It makes simple things like type substitution quite easy. But templates alone, even without the rest of C++, form a fully capable-if awkward-programming language [50], and some implementers have seen this as an invitation to do rather advanced things with them. While such use validates the need for a meta-level where code is able to reason about other code, the actual end results in this case tend to be both brittle and complicated.

The ideal solution would be a compromise of these two. Function pointers are simple, flexible and do not require early concretization, while templates have very little overhead. By removing the distinction between 'compile time' and 'run time', RTCG fills this void. Once RTCG is available, appropriate code can be generated whenever a different requirement arises, leading to flexibility. RTCG code is also fast–it can do away with any sort of flexibility, because it can safely be considered "single-purpose". Further, code generation can be seen as a text processing task. Since one is not limited in the choice of tools with which to perform this generation, RTCG-based codes can be as simple as possible and respond favorably to complexity growth.

4.4. GPUs and the Need for Flexibility

As a final comment, it should be emphasized that in the past, due to the associated development complexity especially for C++-based techniques, metaprogramming was restricted to high-need applications. The cost of metaprogramming outweighed the disadvantages of "hardcoding" only for the largest of projects.

GPUs however democratize this need, as they put a larger penalty on inflexible, untuned code. By deciding to perform a GPU port of an algorithm, one implicitly states that one is willing to trade some implementation effort for a substantial performance gain. As explained above, finding a good implementation is often nontrivial, and therefore the potential gain from RTCG is large. In other words, GPUs increase the relative cost of not using metaprogramming techniques, and therefore it is likely that code generation and techniques like it will see much wider adoption. However, good tools are required to allow the broadest possible cross-section of developers to take advantage of RTCG.

5. PyCUDA and PyOpenCL: A Scripting-Based Approach to GPU RTCG

We have seen in the previous section that GPU RTCG solves a number of pressing problems in the development of high-performance compute-oriented codes. In this section, we present the basic functional principles of our practical and mature open-source toolkits for supporting GPU RTCG.

As already suggested by their naming, PyCUDA connects the high-level Python programming language [49] with the Nvidia CUDA compute abstraction [33], and PyOpenCL connects Python with the OpenCL

[14] industry standard compute abstraction. At least the choice of Python deserves brief justification at this point. The dominating factor in choosing a high-level, dynamic programming language over a potentially better-performing, low-level, static one is the complementarity of tasks between the GPU and the host processor. The GPU is optimally suited to carrying out throughput-oriented parts of a program, namely the part that would have conventionally constituted the 'inner loops'. Freed from this duty, the CPU now is responsible for "only" control and communication (including, e.g., disk input/output). In other words, it now works at a higher level of abstraction. Therefore a high-level scripting language (such as Python) can perform this higher-level job equally well or better, simply because the performance demands are reduced, and both code generation and execution control can be of considerable complexity. Control input is needed by the GPU about once every millisecond, and code generation is needed far less frequently. A Python-based GPU compute code will have no trouble realizing the same full performance potential of GPU hardware as a C-controlled GPU compute code, but with much less effort on the part of the programmer. This reduction in effort is achieved in many ways-for example, data types and resources are managed by the language itself instead of by a human, also closures and other high-level constructs are available. Relatedly we would like to emphasize that PyCUDA and PyOpenCL do not inhabit Python's software ecosystem by themselves: a large number of packages for such diverse purposes as plotting, computer algebra, or optimization are available easily and under liberal licenses [25]. Significantly, the combination of our software with the mpi4py package [5] allows a straightforward use of hybrid shared-memory GPU-based and distributed-memory MPI-based parallelism. The easy availability of a multitude of packages contributes to making scripting languages more productive than their conventional compiled counterparts. Scripting languages such as Python or even MATLAB are already popular for exploratory prototyping, but in combination with a GPU, their usefulness extends well into the territory of 'full-scale' production codes.

Our packages themselves are built from multiple levels. At the lowest level, each makes the *entirety* of the underlying run-time system available from Python by introducing a thin object-oriented shell. In this context, we would like to emphasize the word "entirety": every feature of the CUDA and OpenCL run-time systems is accessible from Python, including e.g. textures/images, OpenGL interaction, zero-copy host memory mapping, timing, and control of host/compute device parallelism.

While this low-level interface translation is relatively straightforward, care was taken to make the interface a "good citizen" of the high-level-language system: Memory allocation and resource management concerns are handled automatically in close coordination with the Python garbage collector, avoiding spurious resource shortages. Entities such as textures, code modules, and compute devices are reflected into Python using object-oriented terms, providing better abstraction than the low-level C interface. Errors are detected and reported automatically. Further, programmers of high-level languages expect that their programs do not abort upon executing erroneous code, that most error conditions are recoverable and that useful feedback is available on what happened that caused the error. Our packages satisfy these expectations. Care is taken however that these automatisms do not turn into a liability. For example, a program under tight memory constraints may not have the luxury of allowing automatic resource management. For this use case, we still allow the user to manually control deallocation of resources. Further, memory allocation on the device understands that the host-level garbage collector might be able to help satisfy a memory request by freeing up otherwise held device memory.

The basic shell described so far establishes the basis for more interesting, higher-level features. PyCUDA augments the CUDA runtime system by a critical capability: It allows the user to easily create on-GPU binaries simply by providing C-like CUDA¹ source code as a simple character string. This is what enables GPU run-time code generation. A similar capability is available in OpenCL itself, and thereby also in PyOpenCL.

Two factors contribute to making this process easy and transparent: First, the user makes no contact with the underlying compiler infrastructure unless desired. Second, the result of the compilation process is stored in a semi-permanent cache and reused if possible. The cache is sensitive to changes in the hardware

¹For completeness, it should be mentioned that PyCUDA also allows the just-in-time compilation of code expressed in Nvidia's lower-level "PTX" abstract machine language.

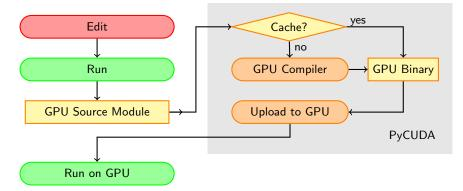


Figure 2. Workflow of PyCUDA GPU program compilation. PyCUDA aims to maintain a scripting-like "editrun-repeat" style of working for the user. The compilation and caching operations in the gray box are performed without user involvement.

and software environment and initiates recompilation when necessary. As a result, compilation of source code and subsequent loading of the binary code becomes nearly instantaneous and invisible to the user, and the quick turn-around time of a scripting-based programming environment is retained. Figure 2 illustrates the principle, the end result of which is to make computations specified by C source code a library service that is available cheaply.

As a side observation, it is interesting to note that this way of programming amounts to embedding one language in another, a concept that dates back to the early days of computing [e.g. 10] and continues to be popular for, e.g., embedding of assembly in higher-level languages today.

Further, whenever GPU RTCG is used for automated tuning, it is desirable that the expense of time and processing power involved in the tuning is only incurred once per relevant code change. In most cases, the presence of a compiler cache is already sufficient here, as compilation is usually several orders of magnitude more time-consuming than the actual timing run of the code. However, when that is not the case, we support the building of an application-level cache by offering means for the easy gathering of identifying information regarding hardware, software and their corresponding versions.

The combination of RTCG with services of the run-time system such as high-precision timing and code property access already suffices to enable the strategies laid out in Section 4. Figure 3a) illustrates, by way of a sample program, how the pieces explained so far fit together.

5.1. Comparison to related Projects

This may be an opportune time to compare our approach based on RTCG and language embedding to a number of related projects seeking to ease programming of GPU-like computer architectures.

- **CorePy** [32] was a direct inspiration to PyCUDA (and, indirectly, PyOpenCL) in clarifying the utility of run-time code generation. It allows the programmer to build an in-memory representation of an assembly-language program, using machine-level instructions and various generation utilities, which can then be executed.
- **jCUDA** [56] for Java is a far more literal language mapping of the original CUDA C than PyCUDA, implementing equivalents of CUDA C's source-to-source translation and, just like it, focusing on ahead-of-time compilation.
- hiCUDA [15] could conceivably be described as an attempt at "OpenMP for GPU programming". In adding an often substantial number of **#pragma** directives, the user enables a source-to-source translator to rewrite an otherwise valid single-processor C program into a GPU-executable variant. Memory organization, data movement and execution layout are still explicit, and much of the underlying abstraction (and complexity) is preserved at a user-facing level, while removing some of the possibilities

```
a)
                                                                a) cont'd.
import pycuda. driver as cuda
                                                                a_doubled = numpy.empty_like(a)
                                                                cuda.memcpy_dtoh(a_doubled, a_gpu) # device-to-host
import pycuda. autoinit
import numpy
                                                                print a_doubled
                                                                print a
a = numpy.random.randn(4,4).astype(numpy.float32)
a_gpu = cuda.mem_alloc(a.nbytes)
                                                                b)
cuda.memcpy_htod(a_gpu, a) # host-to-device
                                                                import numpy
                                                                import pycuda. autoinit
mod = cuda.SourceModule("""
                                                                import pycuda.gpuarray as gpuarray
     __global___ void multiply_by_two(float *a)
                                                                a_gpu = gpuarray.to_gpu(
      int idx = threadIdx.x + threadIdx.y*4;
                                                                    numpy.random.randn(4,4).astype(numpy.float32))
     a[idx] = 2;
                                          Compute Kernel
                                                                a_doubled = (2*a_gpu).get()
                                                                print a_doubled
                                                                print a_gpu
func = mod.get_function("multiply_by_two")
func(a_gpu, block=(4,4,1))
```

Figure 3. a) An example of the use of PyCUDA, showing the use of the SourceModule facility for (static) GPU run-time code generation. This simple program uploads a 4×4 array of single-precision floating point numbers, multiplies them by two on the GPU, and retrieves the result. b) An example performing the same function as a), but using GPUArrays.

(such as texture fetches). As such, we perceive hiCUDA as an alternative syntax for CUDA kernels which relieves the user from coding explicit data movement.

- **BSGP** [18] is an adaptation of the bulk-synchronous parallel (BSP) model [47] to the GPU environment. It implements a rather more general execution model than is supported by current GPU hardware and makes many hardware-related choices (such as computation layouts) for the programmer.
- **Sh** [30, 31] is discussed elsewhere in this text.
- **Brook** [2] is one of the earlier, very high-level abstractions available for GPU computing. Within a C-like language, it exposes a "stream" abstraction that puts rather severe constraints on the data access pattern that a program may use, commensurate with the capabilities of the graphics hardware it was targeting. Brook was subsequently generalized to Brook++, which served as an abstract programming model for AMD GPU hardware for a while.

5.2. Abstractions and Convenience Functions

One of the fundamental principles of our software is that while high-level features are desired, their use should never obstruct access to low-level capabilities, and their use should never obscure the underlying processes. The purpose of this is twofold:

- Uninhibited low-level access ensures that all opportunities for unanticipated uses of low-level facilities are retained.
- Whenever a high-level abstraction is used, the developer deciding to use it assumes a responsibility to know what the abstraction does, fix it if it breaks, or adapt it if is no longer suitable.

Keeping this in mind, PyCUDA and PyOpenCL include a number of abstractions, but strive to keep them simple and "flat". They further strive to only include "popular" abstractions that are expected to be useful to a significant share of client codes, lessening the maintenance burden on every individual user. As such, they exhibit a reasonably low-level interface that can and is being used by others to create higher-level machinery (cf. [3, 35]).

5.2.1. Numerical Arrays on the Compute Device

Our packages provides computational linear algebra involving vectors and multi-dimensional arrays that are designed to match the interface of the widely-used (CPU-based) Python array package numpy [34]. This array class, called GPUArray in PyCUDA, and simply Array in PyOpenCL, offers a complete set of features, including

- elementwise algebraic operations such as addition, multiplication, etc.,
- a full set of floating-point transcendental as well as utility functions,
- type promotion and arbitrary combinations of data types (e.g. adding 32-bit integers to 32-bit floating point values results in 64-bit floating point values to preserve precision),
- reductions such as sums, maxima, and inner products, and
- tight integration with the numpy [34] Python array package.

Using the array infrastructure, PyCUDA also implements GPU-based sparse matrix-vector multiplication, as described by Garland and Bell [1]. Based on this feature, in turn, we were able to include a fast conjugategradient-based [16] linear system solver, which uses the GPU to solve large systems about ten times faster than competing CPU implementations. Both of these facilities interact seamlessly with the CPU-based SciPy module [20].

a)

```
b)
import pycuda. autoinit
                                                                     import pycuda. autoinit
import pycuda.gpuarray as gpuarray
                                                                     import pycuda.gpuarray as gpuarray
from pycuda.curandom import rand as curand
                                                                     from pycuda.curandom import rand as curand
from pycuda.elementwise import ElementwiseKernel
                                                                     from pycuda.elementwise import ElementwiseKernel, \
                                                                             VectorArg, ScalarArg
x = curand((500000,))
y = curand((500000,))
                                                                     x = curand((500000,))
z = gpuarray.empty_like(x)
                                                                     y = curand((500000.))
                                                                     z = gpuarray.empty_like(x)
lin comb = ElementwiseKernel(
     float a, float *x, float b, float *y, float *z",
                                                                     lin_comb = ElementwiseKernel([
                                                                         ScalarArg(x.dtype, "a"), VectorArg(x.dtype, "x"),
ScalarArg(y.dtype, "b"), VectorArg(y.dtype, "y"),
    "z[i] = a*x[i] + b*y[i]")
lin\_comb(5, x, 6, y, z)
                                                                         VectorArg(x.dtype, "z")],
                                                                         "z[i] = a*x[i] + b*y[i]")
                                                                     lin_comb(5, x, 6, y, z)
```

Figure 4. Elementwise linear combinations implemented via PyCUDA's elementwise-operation code generator, accessible as pycuda.elementwise.ElementwiseKernel. a) shows a simple, statically typed version. b) shows a version that relies on type introspection to generate code that is appropriate for the given combination of array types. (The result type is defaulted to the first argument's type for simplicity.)

On top of arrays, our packages offer code generation features for custom elementwise and reduction operations. These work by letting the user specify only short snippets of C code for core functionality, while supplying loop slicing and driver code automatically. Figure 4a) illustrates this for the elementwise operation case, implementing a two-vector linear combination. The reduction code generator is similar in spirit. We would like to emphasize the ease with which this simple RTCG tool overcomes the common problem of proliferation of temporary variables plaguing abstract, operator-overloading array packages. C++ packages employing template techniques can achieve a similar degree of efficiency through the *expression template* mechanism [51], but a robust, usable implementation of this technique is far more complex than the simple generation of C code involved in the RTCG solution. In general, the effort required to create RTCG programs scales very gently with the degree of sophistication required. Figure 4b) illustrates this by extending the previous linear combination code to adapt the vector types in the generated code dynamically, by making use of Python's run-time type introspection. It may be argued that these examples look pleasant only because PyCUDA contains a nice enough pre-made user interface that suits this purpose. This is certainly true, but the point should be seen in a different light: Only by working in a high-level language were we able to provide this type of user interface. Since providing usable, abstract interfaces is more straightforward in scripting environments, this niceness becomes the rule rather than the exception.

5.3. Code Generation

We now turn to how a user might go about creating abstractions such as ElementwiseKernel herself. Since PyCUDA and PyOpenCL can natively process a flavor of C code, the objective is the generation of such code. Either package makes no assumptions about the origins of the code it processes, which allows the logic involved in the generation to be designed to match the needs of the application. There are, however, three suggested ways of generating code which we have found to cover a variety of needs.

```
a)
                                                                  b)
from jinja2 import Template
                                                                  from codepy.cgen import FunctionBody, \
                                                                           FunctionDeclaration, Typedef, POD, Value, \setminus
tpl = Template("""
                                                                           Pointer, Module, Block, Initializer , Assign
     __global__ void add(
                                                                  from codepy.cgen.cuda import CudaGlobal
               type_name }} *tgt,
            {{ type_name }} *op1,
                                                                  mod = Module([
                                                                       FunctionBody(
            {{ type_name }} *op2)
                                                                           CudaGlobal(FunctionDeclaration(
      int idx = threadIdx.x +
                                                                               Value("void", "add"),
        {{ thread_block_size }} * {{ block_size }}
                                                                               arg_decls = [Pointer(POD(dtype, name))
                                                                                   for name in ["tgt", "op1", "op2" ]])),
        * blockIdx.x;
                                                                           Block([
                                                                                Initializer (
      {% for i in range( block_size ) %}
          {% set offset = i * thread_block_size \%}
                                                                                   POD(numpy.int32, "idx"),
          tgt[idx + \{ offset \} \} =
                                                                                   "threadIdx.x + %d*blockIdx.x"
            op1[idx + \{\{ offset \}\}]
                                                                                   % (thread_block_size * block_size )),
            + op2[idx + {{ offset }}];
                                                                               ]+[
    {% endfor %}
}""")
                                                                               Assign(
                                                                                    tgt[idx+%d]" % (o*thread_block_size),
                                                                                   "op1[idx+%d] + op2[idx+%d]" % (
rendered_tpl = tpl.render(
                                                                                       o* thread_block_size ,
    type_name="float", block_size=block_size,
                                                                                       o* thread_block_size ))
                                                                               for o in range( block_size )]))])
    thread_block_size = thread_block_size )
smod = SourceModule(rendered_tpl)
                                                                  smod = SourceModule(mod)
```

Figure 5. Different methods of Run-Time Code Generation (RTCG) with PyCUDA. Example a) generates a piece of C code from a textual template implementing an unrolled version of vector addition. (using the Jinja2 engine [43] in this instance) Example b) builds a data structure approximating a C syntax tree for the same purpose as a). This tree is then converted to C code using the authors' codepy package [22]. Full context for both examples can be found in the PyCUDA source tree as examples/demo_meta_template.py.txt and examples/demo_meta_codepy.py.txt.

- Simple textual keyword replacement. This simple technique performs the equivalent of search-andreplace on source code. It suffices for a surprisingly large range of use cases, such as the substitution of types and constants into source code at run time. Its technological reach is increased by combining it with C preprocessor macros. Further contributing to its attractiveness, Python's standard library can perform keyword substitution without relying on external software.
- **Textual Templating.** For code generation applications where control flow and conditionals are required, but all code variants are textually related, the use of a so-called templating engine, commonly used

for the generation of web pages, offers a natural escalation of the capabilities of keyword substitution. Many templating engines (and correspondingly, templating languages) exist. Figure 5a) demonstrates the use of the Jinja2 [43] engine for the generation of a simple, partially unrolled vector addition code.

Syntax Tree Building. The use of templating finds its limits if the codes to be generated cease to be textually related. Then it may become appropriate to introduce a full representation of the target code in the host language in the form of a syntax tree. Syntax tree building allows code to be generated using all facilities of the host language. In particular, while templating is mostly "flat" and oriented along the lines of the output, syntax tree building allows the user to use, e.g., a hierarchy of functions to generate the desired code.

Figure 5b) demonstrates the use of the authors' CodePy [22] package for the generation of the same unrolled vector addition code as in the previous example. Comparing Figures 5a) and b) reveals that syntax tree generation code entails a significant departure from a form that may be easily written by someone familiar with the underlying C-like programming language. This may introduce maintenance difficulties, even though it is also visible that tree generation does not require much more generating code or a "giant conceptual leap" when compared to templating.

We have already emphasized various times that one of the central goals of PyCUDA and PyOpenCL is to facilitate the construction of abstractions, the more sophisticated of which amount to *domain-specific languages*. From a compiler construction perspective, the three strategies above amount to using C as an intermediate representation in the building of a compiler for such a language.

PyCUDA is available from http://mathema.tician.de/software/pycuda, PyOpenCL from http:// mathema.tician.de/software/pyopencl. Both are distributed under the liberal MIT open-source software license. Full documentation is available online and packaged with the distribution, along with a large body of examples and tests. The package supports all platforms on which CUDA and/or OpenCL is available. Both have been used in a variety of research codes (see Section 6 for a few examples). In addition, both packages can be used interactively from the command line as well as from the notebook interface of the Sage exploratory computation system [45].

6. Successful Applications

PyCUDA has been used successfully in a considerable number of research projects. We outline a few projects and their use of RTCG in detail below. Beyond those, an up-to-date listing of successful uses of PyCUDA, PyOpenCL and GPU run-time code generation in general can be found on the web at http://wiki.tiker.net/PyCuda/ShowCase.

6.1. Discontinuous Galerkin Finite Element PDE Solvers

Discontinuous Galerkin finite element methods (DG-FEM) for the numerical solution of partial differential equations are popular because they are both flexible and robust: They allow arbitrary geometries and easy control of accuracy without compromising simulation stability. In addition to their favorable numerical properties, DG schemes combine high arithmetic intensity, local memory access and locally dense linear algebra. They are therefore computationally well-suited for implementation on GPUs. However, DG-FEM also face significant challenges for GPU implementation, many of which were already captured in abstract form above.

Computationally, the method operates on a long vector of degrees of freedom, partitioned up by the element to which they belong. Each element may have between four and a few hundred degrees of freedom associated with it, depending on the desired order of approximation. The unstructured computational mesh on which the method is carried out may then contain hundreds of thousands of individual elements. The application of a DG operator necessitates a number of element-local matrix-vector multiplications (by matrices of sizes between 4×4 and about 300×300) along with a number of non-local inter-element operations. This operator is then applied many times within a time-stepping loop. The major challenge is to provide code that performs well across a broad range of orders of approximation.

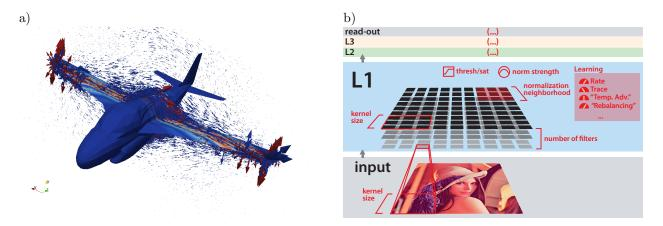


Figure 6. a) A sample scattering problem solved using the DG-FEM methods described Section 6.1. The incident plane-wave electric field is shown as pseudocolor values on the scatterer, while the scattered electric field is shown as arrows. The computation was performed at fourth order on a mesh of 78745 elements using an incident-field formulation [17] and characteristic absorbing boundary conditions. It achieved and sustained more than 160 GFlops/s using a single Tesla C1060. b) A schematic diagram of the family of biologically-inspired computer vision models considered in Section 6.2. The system architecture consists of three feedforward filtering layers, with the filters in each layer being applied across the previous layer. Red colored labels indicate a selection of configurable parameters (only a subset of the 52 parameters are shown). Exploring this family efficiently was fundamentally enabled by the methods and tools described in this paper, as writing optimal GPU code for any model instantiation *by hand* would be prohibitive.

A number of techniques for dealing with this problem are enumerated and evaluated in [23]. We will not reiterate all the different options here, but instead refer the interested reader to that work for the details. Our code employs automated tuning, as described above, to choose between these options. The first (or "outermost") tuning stage concerns memory layouts. For each given memory layout, we exploit that DG operators can be split into of independent operations, each of which is then tuned independently, using various choices for, e.g. loop slicing and use of on-chip storage. From these individual measurements, a joint score assigned based on a target operator, and the memory layout is chosen based on this score. While the procedure is still mainly brute-force in nature, it employs a few heuristics to recognize poor solutions early on. In addition, the code exploits code generation to efficiently generalize over many different partial differential equations and mesh dimensionalities. In summary, we found that for high orders of accuracy (and thus large matrices), numerous fast code variants exist, and manual tuning is feasible (if tedious). At lower orders, fast codes seem to be less abundant and depend on "lucky coincidences" that are difficult to find by hand. This difficulty is owed in part to many of the matrices' sizes being poorly matched to the number of SIMD lanes available.

This finding is supported by comparing with a mathematically equivalent code which was hand-written by a colleague. This alternative code does not employ automated tuning or RTCG. In terms of development effort and line count, a fair comparison is difficult to make, since the generating version is both faster and more general. The GPU-specific parts occupy roughly 6500 lines of code within a solver package of 33000 lines, with about 150 lines specific to each application problem. Each individual application problem in the conventional version occupies perhaps 1000 lines, within a code of also 33000 lines. When reasoning about these numbers, the reader should further consider that the general code contains a number of alternative codes that perform the same task, serving as alternatives in automated tuning. With respect to performance, the non-generating code manages to do just as well as the generating version for large matrices (and rather very high orders), but for a practically relevant middle range of orders (3, 4, and 5, with matrix sizes of 20×20 and 56×56), the generating version fares better by a factors of 2, 1.6, and 1.3. Further, it is encouraging to see that the generated code achieves full memory bandwidth utilization from order 3 upwards. For further details and performance data on the generating version, we refer the interested reader to [23].

6.2. Computational Visual Neuroscience

The study of biological vision and the creation of artificial vision systems are naturally intertwined as they represent simultaneous efforts to forward and reverse engineer systems with similar goals. However, while neuroscience has provided inspiration for some of the "broad-stroke" properties of natural visual systems, much is still unknown. As a result, we are often left exploring a staggeringly large hypothesis space of models, rather than evaluating any one model per se. To pave a way forward, we have recently developed a high-throughput approach [40] to more expansively explore the possible range of brain-inspired models (which consist, roughly speaking, of a cascade of multiple layers of regular parallel computations such as linear filtering operations and static nonlinearities, see Figure 6b), including models of larger, more realistic scale by leveraging recent advances in commodity stream processing hardware. In analogy to high-throughput screening approaches in molecular biology, we generate and train thousands of potential model instantiations, and "screen" their visual representations using an object recognition task. From these candidate models, the most promising are selected for further analysis. We have shown that this approach can yield significant, reproducible gains in performance across an array of object and face recognition tasks, consistently outperforming a variety of state-of-the-art purpose-built vision systems from the literature, and that it can offer insight into which computational ideas are most important for achieving this performance [37, 38, 40].

The brain itself is a highly parallel statistical supercomputer, and thus algorithms inspired by its function are well suited to the computational advantages offered by GPUs. This power naturally comes at the cost of increased complexity for the developer (Section 4), and the need to explore a wide range of different kinds of biologically-inspired models poses a serious challenge for optimization. Optimization is often an exercise in specialization: an algorithm is carefully matched to set of hardware/software resources, exploiting as much regularity in the underlying problem and inputs as possible. However, for our problem, we must build algorithms that can tolerate widely varying input domains since a major drive of our work is to find model parameter sets that can provide high levels of performance on many different tasks (like the human visual system). Ideally, we would like to have the best possible implementation in each context, without having to undertake a massive effort in hand-tuning.

In the last five years, our group has experienced three different "paradigms": programming GPUs with graphics primitives² in 2006, programming the PlayStation 3 using low-level Cell Broadband Engine intrinsics³ in 2007 and programming GPUs with compute primitives like CUDA⁴ in 2008. To overcome the challenge of optimizing for each architecture, we applied RTCG to auto-tune the core operations by "instrumentalizing" low-level code and manipulating it with a Python template engine (Figure 5b). We implemented common optimization strategies (e.g. loop unrolling [21], pre-fetching and software pipelining [24], alleviation of register pressure using spilling [53], communication and computation load distribution, etc.) and achieved comfortable speed-ups with a simple auto-tuning method (i.e. coarse grid search, see below). In the future, we plan to investigate the use of machine learning techniques for auto-tuning, an approach recently undertaken by IBM's Milepost GCC [13].

Using RTCG with Python, we were able to combine the flexibility and ease-of-use of a high-level language for "outer loop" control and auto-tuning, with the raw performance of highly optimized "close-to-the-metal" GPU or Cell code to achieve hundred-fold speedups over conventional MATLAB/MEX CPU implementations (the standard in the fields of computational neuroscience and computer vision; see [40]'s Figure 1, S1 and Text S2 for more details about these comparisons and for an in-depth discussion about the impact of our RTCG approach on programmability and productivity). We argue that the combination of these qualities enables a new kind of exploration of ideas in biological and computational sciences, where scale is matched with the fluid ability to experiment new ideas.

Below, we illustrate the power of RTCG toolkits like PyCUDA to perform simple empirical auto-tuning using a key computational bottleneck in our algorithms: 3D filter-bank convolution (which mimics one part

²http://www.opengl.org, http://developer.nvidia.com/page/cg_main.html, http://www.gpgpu.org

³http://www.ibm.com/developerworks/power/cell/index.html

⁴ http://developer.nvidia.com/object/gpucomputing.html

of the processing that is thought to be done by biological neurons). Note that this *regular* operation is arguably straightforward to optimize when all of the relevant constraints of the hardware/software stack are known in advance and the inputs' dimensions are fixed, which is not the case in our particular research application.

For the purposes of demonstration, we chose a large set of simple optimization configurations (i.e. unique combinations of loop unrolling depth, register spilling, block/grid dimensions, thread work size, shared memory padding, etc.) and auto-tuned for four different inputs, which roughly bracket the range of possible input shapes and sizes that the are encountered in our experiments. The results of RTCG auto-tuning, on various NVIDIA GPUs spanning multiple generations of graphics hardware, multiple end-user markets (gaming versus professional), and a wide range of variation in hardware-level resources available, are shown in Table 1. Large performance gains are observed for the GPU programs generated and tuned *automatically* as compared to the "default" GPU program, which was laboriously *hand-coded* and *hand-tuned* to allow (optimal) correct execution of all input ranges on all GPUs – without running up against hardware limitations.

GPU	Input	Filter-bank	Default	RTCG auto-tuned	Boost
SDK			GFLOP/s	GFLOP/s	
	256x256x8	64x9x9x8	5.493 ± 0.019	33.881 ± 0.068	516.8~%
8600GT	512x512x4	32x13x13x4	11.619 ± 0.007	33.456 ± 0.045	187.9~%
CUDA2.3	1024x1024x8	16x5x5x8	19.056 ± 0.017	33.109 ± 0.632	73.7~%
	2048x2048x4	4x8x8x4	23.824 ± 0.055	38.867 ± 0.118	63.1~%
	256x256x8	64x9x9x8	2.177 ± 0.013	15.796 ± 0.049	625.6~%
9400M	512x512x4	32x13x13x4	5.562 ± 0.001	15.331 ± 0.004	175.6~%
CUDA3.1	1024x1024x8	16x5x5x8	2.309 ± 0.022	4.571 ± 0.015	98.0~%
	256x256x8	64x9x9x8	104.188 ± 0.051	168.083 ± 0.372	61.3~%
C1060	512x512x4	32x13x13x4	125.739 ± 0.109	234.053 ± 0.266	86.1 %
CUDA2.3	1024x1024x8	16x5x5x8	144.279 ± 0.764	243.697 ± 0.346	68.9~%
	2048x2048x4	4x8x8x4	180.060 ± 0.018	322.328 ± 0.348	79.0~%
	256x256x8	64x9x9x8	126.563 ± 0.590	262.848 ± 0.176	107.7 %
GTX295	512x512x4	32x13x13x4	172.701 ± 0.014	317.108 ± 0.056	83.6~%
CUDA2.3	1024x1024x8	16x5x5x8	104.972 ± 0.011	168.298 ± 0.174	60.3~%
	2048x2048x4	4x8x8x4	120.693 ± 0.020	226.534 ± 0.195	87.7~%
	256x256x8	64x9x9x8	523.316 ± 8.677	623.759 ± 13.754	19.2~%
GTX480	512x512x4	32x13x13x4	872.353 ± 12.375	1002.976 ± 7.685	15.0~%
CUDA3.2	1024x1024x8	16x5x5x8	634.110 ± 0.411	667.912 ± 0.364	5.3~%
	2048x2048x4	4x8x8x4	387.524 ± 0.176	811.660 ± 0.212	109.4~%

Table 1. Performance of RTCG auto-tuning on 3D filter-bank convolutions using PyCUDA.

Interestingly, further analyses of the data (see [39] for details) show that a different peak-performing optimization configuration was chosen for each input size, and different for distinct hardware platforms. Given the many demands on system resources that trade-off against each other, a different "sweet-spot" implementation exists for different incoming inputs and for different constellations of hardware resources. We also observe large differences in performance (in some cases over 100%) when a custom hardware RTCG auto-tuned GPU program is used, as compared to when an optimal GPU program for a different platform is used. Such performance differences are particularly important when development is done on a different machine (e.g. a laptop) than where the code will be run in production mode. Similarly, for applications that are widely deployed on a variety of user hardware, optimal performance can be achieved by either optimizing *in situ* or shipping with a database of optimization configurations for different platforms. Without metaprogramming, hand-tuning for each of the many hardware configuration in existence and for many different input configurations would be a tedious and error-prone process. By contrast, RTCG, in combination with a trivial auto-tuning scheme, allow optimal implementations to be chosen on any platform and input size (see [39] for more information).

As the scale of available computational power continues to expand, and more RTCG tools like PyCUDA emerge, we believe that this approach has the potential to greatly accelerate progress in both artificial vision and our understanding of the computational underpinning of biological vision. (N. Pinto, J.J. DiCarlo, David D. Cox)

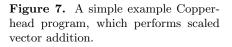
6.3. Copperhead

RTCG also serves as the foundation of higher level programming tools and environments, such as Copperhead. Copperhead [3] is a data parallel language embedded in Python, with the goal to improve programmer productivity while still providing excellent computational performance. Using Copperhead, programmers express computation in terms of composition of data-parallel primitives, such as map, reduce, gather and scatter. Copperhead is implemented as a standard Python library that uses RTCG to map compositions of data parallel primitives onto GPU hardware. An embedded source-to-source compiler creates CUDA code which implements the desired computation, which is then compiled and executed on the GPU. PyCUDA manages lazy data transfers to and from the GPU, as well as all GPU memory resources, thanks to its efficient memory pool facility which avoids extraneous calls to cudaMalloc and cudaFree when repeatedly reallocating data of similar shapes.

Although systems like Copperhead could conceivably be implemented using static compilation approaches, RTCG brings three crucial benefits. Firstly, it obviates the standard static compilation workflow, which impedes productivity, especially for programmers who ordinarily use scripting languages such as Python. The details of invoking static compilers are abstracted away cleanly using RTCG, and there is no need to write compilation scripts in order to build programs using RTCG. Although this is a minor theoretical advantage, in practice we find this to be quite useful, since many programmers are accustomed to working with scripting languages and find traditional compilation flows daunting. This impedes the adoption of new architectures such as GPUs which are not supported directly by today's scripting languages, and is overcome by RTCG. Secondly, as attested elsewhere in this paper, RTCG naturally enables autotuning and design space exploration. The Copperhead compiler must make mapping and scheduling decisions during the process of lowering a set of nested data-parallel primitives into a parallel program running on a particular processor. With RTCG, an autotuner can instruct the compiler to generate multiple variants of the same code, in order to ensure efficiency. Thirdly, with RTCG, the compiler can examine selected properties of the inputs to a Copperhead function, and specialize the resulting code for those inputs. This must be done with caution, in order to avoid extraneous invocation of the static compiler, which is costly, but can be very useful; for example, when the compiler attempts to allocate data to onchip memories on the GPU, knowledge of data shapes and types is very helpful. Summarizing, RTCG has proven an essential tool for Copperhead's infrastructure.

```
from copperhead import *
import numpy as np
```

```
@cu
def axpy(a, x, y):
    def triad(xi, yi):
        return a * xi + yi
    return map(triad, x, y)
a = np.float32(np.random.randn())
n = 1000000
x = np.random.randn(n, 1).astype(np.float32)
y = np.random.randn(n, 1).astype(np.float32)
z = axpy(a, x, y)
```



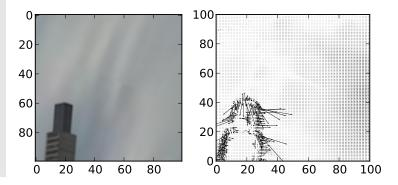


Figure 8. Step in Non-linear Optical Flow solver computed and visualized using Copperhead

Figure 7 shows a simple Copperhead program which performs scaled vector addition. The abstraction ability of today's scripting languages such as Python allows for the compilation and data movement required to run programs on the GPU to be hidden in the Copperhead library. By carefully mapping nested data parallel computations onto the GPU, the Copperhead compiler is able to achieve fairly high performance - within 45-100% of handcoded CUDA programs. Since Copperhead is embedded in Python, it can inter-operate with standard Python libraries for numeric and scientific computing, such as numpy, scipy, and matplotlib. This makes Copperhead a productive environment for implementing entire programs, not just their computationally intensive kernels. For example, the graph in figure 8 was created during execution of a Copperhead program using matplotlib.

Example	CUDA	Copperhead
	Perf.	Perf.
	(GFLOP/s)	(GFLOP/s)
CSR Scalar SpMV	1.8	1.8
CSR Vector SpMV	12.0	5.5
ELL SpMV	13.5	10.5
PCG Solver	34	24.5
SVM Solver	71	36

Example	CUDA	Copperhead
	LOC	LOC
CSR Scalar SpMV	16	6
CSR Vector SpMV	39	6
ELL SpMV	22	4
PCG Solver	172	79
SVM Solver	429	111

 Table 2. Copperhead performance versus Handwritten CUDA performance

 Table 3.
 Standardized Lines of Code comparison

 between Copperhead and CUDA
 \$\$\$

Performance results of some sample Copperhead programs are shown in Table 2. As mentioned earlier, we achieve between 45-100% of hand-coded CUDA performance (see [3] for more details.)

In Table 3, we show the size of some example Copperhead programs, as well as the equivalent handwritten CUDA C++ code. Productivity cannot be directly measured using standard-lines-of-code counting, however we believe line counts are correlated to programmer productivity. Accordingly, we believe that the fact that Copperhead programs require, on average, approximately 4 times fewer lines of code than CUDA C++ programs, may indicate that it is a more productive way to program parallel processors like GPUs. Copperhead is enabled by RTCG, and we believe there will be many other frameworks which utilize RTCG to provide programmers with highly productive, efficient ways to take advantage of modern parallel processors like GPUs. Copperhead is available at http://code.google.com/p/copperhead under the Apache 2.0 license. (B. Catanzaro, M. Garland, K. Keutzer and Y. Lee)

6.4. Estimating the Entropy of Natural Scenes

Characterizing the statistics of natural scenes is an important area of vision research. The entropy of images provides a measure of the information content available to the visual system and as such quantifies the demands placed on neural information processing mechanisms. From an applications perspective, entropy is the theoretical limit of compression–the lower bound on *any* compression scheme. Recently, [4] used an entropy estimation algorithm to binlessly estimate the entropy of small patches of natural images from the distribution of nearest-neighbor distances.

The main computational bottleneck involves finding, for each 8×8 image patch in a target set, its Euclidean distance nearest neighbor in a neighbors set. Due to the high-dimensional nature of the data and the requirement for finding exact and not just approximate nearest neighbors, we are limited to using an exhaustive approach of calculating the distance of each target to each of the neighbors, and taking the smallest of these. Furthermore, the method requires for the neighbors set to double in size with each iteration, so we need to calculate the distance to every neighbor patch in an exponentially growing set. We mitigate this limitation by parallelizing the brute force nearest neighbor search on the GPU.

PyCUDA gave me an efficient manner with explore and experiment with different approaches. As a GPU novice, when I started CUDA programming in C, the overhead of recompiling and keeping track of different versions of the code greatly slowed down experimentation with using different kinds of memory (global, shared, texture, register), access patterns, and computational strategies. Exploration is essential for

neighbors	PyCUDA	PyCUDA	С	speedup	speedup
	(8800GTX)	(GTX 295)	(gcc -O)	(8800 GTX)	(GTX 295)
4096	0.144 s	$0.089 \mathrm{\ s}$	$3.76 \mathrm{~s}$	25.95	42.25
16384	$0.521 \mathrm{~s}$	$0.299 \mathrm{~s}$	$15.03~{\rm s}$	28.83	50.27
65536	$2.047~\mathrm{s}$	$1.146 { m \ s}$	$60.16 \mathrm{~s}$	29.39	52.50
262144	$8.036 \ s$	$4.508 \mathrm{\ s}$	$242.13 { m \ s}$	30.13	53.79
1048576	$32.093~\mathrm{s}$	$17.989 { m \ s}$	$969.00~\mathrm{s}$	30.19	53.87

Table 4. The computational time and speedup comparison for finding the nearest neighbor of 4096 target patches from among different numbers of neighbors. Each patch is 64 dimensional (8×8) . The C implementation ran on one core of a 2.4 GHz Intel Core2 Q6600.

learning the performance landscape, but I lacked the means for doing such exploration efficiently. RTCG let me concentrate on writing compute kernels, instead of keeping track of makefiles, with code generation and compilation conveniently abstracted away.

One Nvidia 8800GTX card performs 30 times faster than a compiler optimized C version and the speedup increased to being 53 times faster on one of the two GPUs in a GTX295 without any code changes (see Table 4 for details). Reproducing the results in [4] for 2^{18} neighbors takes 3 hours using our CPU implementation, but the same computation takes just 3.2 or 6 *minutes* depending on the GPU used. The speedups obtained enable us to perform more extensive entropy and fractal dimensionality analyses on the entire database of about 4000 thousand natural images[48] in a single day, whereas this would take more than a month using the CPU, which is why only a few dozen images were used in the previous work. Additionally, because our implementation uses PyCUDA, we can easily optimize the parameters of the implementation for newer cards, and extend the parallelism to multiple cards. Such computational capabilities will enable us to analyze and compare previously unimaginable large classes of images in a reasonable amount of time. (*P. Ivanov*)

6.5. Filtered Backprojection for Radar Imaging

Tomographic systems as diverse as x-ray CT and synthetic aperture radar use a sensor that projects a three-dimensional function (such as x-ray absorption and electromagnetic reflectivity of a scene, respectively) onto one-dimensional range profiles. Reconstruction of the original function from a collection of these line projections can be accomplished by the filtered backprojection algorithm, which for the simpler two-dimensional problem is:

$$I[n_x, n_y] = \sum_{m=1}^M D[m, r] \cdot e^{jur},$$

where a two-dimensional image I is indexed by integer pixels n_x and n_y for some imaging grid, and where each of the M range profiles is a row in the complex-valued data matrix D. This data matrix is indexed by the profile number m, and a factional range bin $r \equiv r(n_x, n_y, p_x[m], p_y[m], p_w[m])$, an arithmetic function of the image pixel in question, the two-dimensional location of the sensor at each projection $(p_x[m], p_y[m])$, and the distance between the sensor and the scene center at each projection $p_w[m]$. Each image pixel must query each projection—a row in the data matrix—for its scalar contribution, and apply a phase shift proportional to a sensor-specific u (potentially variable across projections, i.e., $u \equiv u[m]$) and r before summing. Here, $j = \sqrt{-1}$.

This algorithm can be seen as M interpolation steps, and may be implemented as a triple loop indexing n_x and n_y , the output image axes, and m, the projections, giving $\mathcal{O}(MN^2)$ complexity for an $N \times N$ image. The interpolation at each pixel-and-projection pair requires a different fractional index, and as precomputing them all poses a significant memory burden, they must be calculated within the inner-most loop. Fetching irregular data samples from memory for weighting is the major obstacle that implementations need to overcome.

Thanks to the large number of execution units and linear interpolation hardware available on modern GPUs, a mildly-optimized CUDA implementation performs SAR backprojection over 50 times faster on a

C1060 Tesla than a single-threaded implementation on a modern CPU [9]. The range profile data matrix is loaded into texture memory to take advantage of both caching and linear interpolation. The three or more time series required by the algorithm (the position and range of the sensor and the potentially variable phase offset) may be loaded into texture memory or uncached global memory. The output image is partitioned to blocks, with each thread responsible for a single pixel, implementing the "inner" loop over range profiles. After processing all range profiles, the image is copied, in block-sized chunks, back to GPU global memory or pinned host memory (with little difference between these two).

The irregular unpatterned nature of the algorithm's memory accesses, the indeterminism of texture caching, and register pressure make tuning a CUDA implementation essential. Orientation of the twodimensional data matrix in texture memory (D[m, r] versus D[r, m]), location of the per-projection sensor time series, location of the output (global memory to host memory versus pinned host memory), and of course block sizes are all non-kernel implementation factors that affect throughput.

The algorithm was implemented for use from Python via PyCUDA as well as from MATLAB through the MEX interface, which enables MATLAB to interact with compiled C programs, in our case, an all-C CUDA backprojection implementation In both these cases, preliminary data processing was done on the host. However, facilities to load the data and recover the result were provided by PyCUDA, whereas these steps required manual coding for the MEX version. Special array conversion code was also required for the MEX version, whereas this was provided for by PyCUDA and the numpy Python package.

The use of newer C or C++ packages that abstract away some of this bookkeeping would have simplified the MEX code. However, the numerous edit-compile-run cycles needed to tune the MEX implementation are an inherent part of this toolchain, whereas the PyCUDA version allowed for the more rapid interactive command-line experimentation expected from a Python environment.

Also note that a cleaner and simpler kernel is obtained by the use of pre-compiled constants for the numerous imaging and sensor parameters, rather than passing these in as function arguments. Programmatic modification of the source code to update such constants is much more natural in Python, per Section 5.3, than in MATLAB, where the transformed source code would be written to the disk and explicit compile commands invoked in the shell.

For reasons outlined above, the C source code required by the PyCUDA implementation was shorter than the C source code for the CUDA-enabled MEX implementation, as well as the benchmark single-threaded CPU MEX implementation.

- CPU MEX implementation: 570 lines of C source code, excluding header lines
- CUDA MEX implementation: 420 lines
- PyCUDA implementation: 115 lines

Although runtimes between the PyCUDA and the CUDA MEX implementations were not systematically measured for the same imaging scenarios, users did not report a performance discrepancy between the two implementations. Runtime comparisons between the separate CUDA implementations and the CPU implementation, as well as the implementation tuning needed for two imaging scenarios, were given in [9]. (A. Fasih)

7. Conclusions

We have described the powerful consequences of the confluence of two events in high-performance computing: First, the emergence of general-purpose programmable GPUs as a viable mass market product has made performance jumps of an order of magnitude or more a reality for a number of important applications. Second, the maturing of open-source scripting languages and their software ecosystems has enabled similar jumps in productivity for creators of scientific software. It is straightforward to see that a hybrid model combining GPUs and scripting offers numerous advantages over more traditional models of software creation.

The main message of this paper is that through the natural addition of GPU run-time code generation to this mixture, one automatically combines the strengths and compensates for the weaknesses of each of the technologies involved, leading to a compelling way of constructing high-performance computational software. To make GPU RTCG accessible, we have built, documented, and published PyCUDA and PyOpenCL, two toolkits that allow the easy application of the principles described here. We have described the facilities available and demonstrated their use. We will continue to extend and maintain both PyCUDA and PyOpenCL.

Based on these toolkits, we will explore the construction of tools that allow researchers to focus on their target areas, while leaving the detailed work involved in accomplishing basic computational tasks to the machine. One effort that is currently underway will use empirical optimization to try and find wellperforming kernels for a certain set of basic array operations, such as those involved in dense numerical linear algebra or certain PDE solvers. Further, it should not be forgotten that PyCUDA and PyOpenCL were born out of the need of actual applications, as Section 6 illustrated. As the research in these application areas progresses, we fully expect that more advanced needs will drive the implementation of even better tools.

In summary, we believe that the flexibility of run-time generated code provides a crucial tool in unlocking the performance capabilities of advanced hardware to a broader mass of developers, and we look forward to the opportunities and challenges that future hardware generations will bring.

Acknowledgments

The authors would like to thank the PyCUDA and PyOpenCL communities, without whom both projects would not be where they are today.

AK would first and foremost like to thank his doctoral advisor Jan Hesthaven at Brown University for providing constant encouragement and a stimulating environment. Jan Hesthaven and Xueyu Zhu at Brown read the manuscript and contributed many improvements. AK would also like to thank Tim Warburton at Rice University and Michael Garland at Nvidia for the valuable advice they provided along the way. Last, but not least, he would like to acknowledge Nvidia Corporation, who, upon completion of this work, provided Brown University with a generous hardware donation for further research. AK's research was partially funded by AFOSR under contract number FA9550-07-1-0422, through the AFOSR/NSSEFF Program Award FA9550-10-1-0180 and also under contract DEFG0288ER25053 by the Department of Energy. The opinions expressed are the views of the authors. They do not necessarily reflect the official position of the funding agencies.

NP would like to thank James J. DiCarlo, David D. Cox, Steven G. Johnson and Hanspeter Pfister for helpful discussions—as well as David Luebke, Joe Stam, John Roberts and Nvidia for their support in both his research and teaching.

AF would like to thank Ümit Çatalyürek and Tim Hartley for their collaboration as well as Randy Moses, Emre Ertin, and Josh Ash, all of The Ohio State University, for technical discussion and financial support. Finally, AF gladly acknowledges the support of the Ohio Supercomputer Center.

References

- N. Bell and M. Garland. Implementing sparse matrix-vector multiplication on throughput-oriented processors. In SC '09: Proceedings of the 2009 ACM/IEEE conference on Supercomputing, New York, NY, USA, 2009. ACM.
- [2] I. Buck, T. Foley, D. Horn, J. Sugerman, K. Fatahalian, M. Houston, and P. Hanrahan. Brook for GPUs: stream computing on graphics hardware. In Int. Conf. on Computer Graphics and Interactive Techniques, pages 777–786. ACM New York, NY, USA, 2004.
- [3] B. Catanzaro, M. Garland, and K. Keutzer. Copperhead: Compiling an embedded data parallel language. In *Principles and Practices of Parallel Programming (PPoPP)*, pages 47–56, 2011.
- [4] D. M. Chandler and D. J. Field. Estimates of the information content and dimensionality of natural scenes from proximity distributions. J. Opt. Soc. Am A Opt. Image Sci. Vis., 24(4):922–941, Apr. 2007.
- [5] L. Dalcín, R. Paz, and M. Storti. MPI for Python. J. Par. Dist. Comp., 65(9):1108–1115, Sept. 2005.

- [6] W. J. Dally, P. Hanrahan, M. Erez, T. J. Knight, F. Labonté, J. H. Ahn, N. Jayasena, U. J. Kapasi, A. Das, and J. Gummaraju. Merrimac: Supercomputing with streams. In Proc. of the ACM/IEEE SC2003 Conference (SC'03), volume 1, 2003.
- [7] J. de Guzman. The Boost Spirit Parser Generator Framework, 2008. URL http://spirit. sourceforge.net/.
- [8] B. Eich. JavaScript at ten years. In Proceedings of the tenth ACM SIGPLAN international conference on Functional programming, page 129. ACM, 2005. ISBN 1595930647. URL http://ecmascript.org.
- [9] A. R. Fasih and T. D. R. Hartley. GPU-accelerated synthetic aperture radar backprojection in CUDA. In *Radar Conference*, 2010 IEEE, pages 1408–1413, May 2010.
- [10] J. Feldman and D. Gries. Translator writing systems. Commun. ACM, 11:77–113, February 1968. ISSN 0001-0782. doi: 10.1145/362896.362902.
- [11] D. Flanagan and Y. Matsumoto. The Ruby programming language. O'Reilly, 2008. URL http://www. ruby-lang.org.
- [12] M. Frigo and S. G. Johnson. The design and implementation of FFTW3. Proc. IEEE, 93(2):216–231, 2005. Special issue on "Program Generation, Optimization, and Platform Adaptation".
- [13] G. Fursin, C. Miranda, O. Temam, M. Namolaru, E. Yom-Tov, A. Zaks, B. Mendelson, P. Barnard, E. Ashton, E. Courtois, F. Bodin, E. Bonilla, J. Thomson, H. Leather, C. Williams, and M. O'Boyle. MILEPOST GCC: machine learning based research compiler. In *Proc. GCC Developers' Summit*, June 2008.
- [14] K. O. W. Group. The OpenCL 1.0 Specification. Khronos Group, Beaverton, OR, Dec. 2008.
- [15] T. D. Han and T. S. Abdelrahman. /hi/cuda: a high-level directive-based language for gpu programming. In GPGPU-2: Proceedings of 2nd Workshop on General Purpose Processing on Graphics Processing Units, pages 52–61, New York, NY, USA, 2009. ACM. ISBN 978-1-60558-517-8. doi: http://doi.acm.org/10.1145/1513895.1513902.
- [16] M. R. Hestenes and E. Stiefel. Methods of conjugate gradients for solving linear systems. Journal of Research of the National Bureau of Standards, 49(6):409–436, 1952.
- [17] J. S. Hesthaven and T. Warburton. Nodal High-Order Methods on Unstructured Grids: I. Time-Domain Solution of Maxwell's Equations. J. Comp. Phys., 181:186–221, Sept. 2002.
- [18] Q. Hou, K. Zhou, and B. Guo. BSGP: bulk-synchronous GPU programming. In ACM SIGGRAPH 2008 papers, pages 1–12. ACM, 2008.
- [19] R. Ierusalimschy. Programming in Lua. Roberto Ierusalimschy, 2006. ISBN 8590379825. URL http: //www.lua.org.
- [20] E. Jones, T. Oliphant, P. Peterson, et al. SciPy: Open source scientific tools for Python, 2001-. URL http://www.scipy.org/.
- [21] K. Kennedy and J. Allen. Optimizing compilers for modern architectures: a dependence-based approach. Morgan Kaufmann, 2001.
- [22] A. Klöckner. The CodePy C Code Generation Library, 2009. URL http://mathema.tician.de/ software/codepy.
- [23] A. Klöckner, T. Warburton, J. Bridge, and J. Hesthaven. Nodal discontinuous Galerkin methods on graphics processors. J. Comp. Phys., 228:7863–7882, 2009.

- [24] M. Lam. A systolic array optimizing compiler. Springer, 1989.
- [25] H. P. Langtangen. Python Scripting for Computational Science. Springer, 3rd edition, Feb. 2009. ISBN 3540739157.
- [26] C. Lejdfors and L. Ohlsson. Implementing an embedded GPU language by combining translation and generation. In Proceedings of the 2006 ACM symposium on Applied computing, pages 1610–1614, 2006.
- [27] C. Lengauer, D. Batory, C. Consel, and M. Odersky, editors. *Domain-Specific Program Generation*. Number 3016 in Lecture Notes in Computer Science. Springer-Verlag, 2004.
- [28] E. Lindholm, J. Nickolls, S. Oberman, and J. Montrym. Nvidia Tesla: A Unified Graphics and Computing Architecture. *IEEE Micro*, 28:39–55, 2008.
- [29] J. McCarthy. LISP 1.5 Programmer's Manual. MIT Press, Aug. 1962.
- [30] M. McCool and R. Inc. Data-parallel programming on the Cell BE and the GPU using the RapidMind development platform. In *Proc. GSPx Multicore Applications Conference*, 2006.
- [31] M. McCool and S. D. Toit. *Metaprogramming GPUs with Sh.* A K Peters, Wellesley MA, 2004.
- [32] C. Mueller, B. Martin, and A. Lumsdaine. CorePy: High-Productivity Cell/BE Programming. In Proc. of the First STI/Georgia Tech Workshop on Software and Applications for the Cell/BE Processor, 2007.
- [33] Nvidia Corporation. NVIDIA CUDA 2.2 Compute Unified Device Architecture Programming Guide. Nvidia Corporation, Santa Clara, USA, Apr. 2009.
- [34] T. Oliphant. Guide to NumPy. Trelgol Publishing, Spanish Fork, UT, July 2006.
- [35] C. Omar. "cl.oquence: High-level language abstractions for low-level heterogeneous computing", 2011. In preparation.
- [36] J. D. Owens, D. Luebke, N. Govindaraju, M. Harris, J. Krüger, A. E. Lefohn, and T. J. Purcell. A survey of General-Purpose computation on graphics hardware. *Computer Graphics Forum*, 26(1):80–113, 2007.
- [37] N. Pinto and D. Cox. Evaluating the Invariance Properties of a Successful Biologically-Inspired Face Recognition System. In BIONETICS'10: ICST Bio-Inspired Models of Network, Information, and Computing Systems, 2010.
- [38] N. Pinto and D. Cox. Beyond Simple Features: A Large-Scale Feature Search Approach to Unconstrained Face Recognition. In FG'11: IEEE International Conference on Automatic Face and Gesture Recognition, 2011.
- [39] N. Pinto and D. Cox. GPU Meta-Programming: A Case Study in Biologically-Inspired Machine Vision. GPU Computing Gems, 2, 2011.
- [40] N. Pinto, D. Doukhan, J. DiCarlo, and D. Cox. A high-throughput screening approach to discovering good forms of biologically inspired visual representation. *PloS computational biology*, 5(11):e1000579, 2009.
- [41] C. Prud'homme. A domain specific embedded language in C++ for automatic differentiation, projection, integration and variational formulations. Sci. Prog., 14(2):81–110, 2006.
- [42] J. Reynders, P. Hinker, J. Cummings, S. Atlas, S. Banerjee, W. Humphrey, K. Keahey, M. Srikant, and M. Tholburn. POOMA: A Framework for Scientific Simulation on Parallel Architectures. In G. Wilson and P. Lu, editors, *Parallel Programming using C++*. MIT Press, 1996.
- [43] A. Ronacher. The Jinja 2 Templating Engine, 2009. URL http://jinja.pocoo.org/2/.

- [44] L. Seiler, D. Carmean, E. Sprangle, T. Forsyth, M. Abrash, P. Dubey, S. Junkins, A. Lake, J. Sugerman, R. Cavin, R. Espasa, E. Grochowski, T. Juan, and P. Hanrahan. Larrabee: a many-core x86 architecture for visual computing. ACM Trans. Graph., 27(3):1–15, 2008. ISSN 0730-0301.
- [45] W. Stein and D. Joyner. Sage: System for algebra and geometry experimentation. ACM SIGSAM Bulletin, 39(2):61–64, 2005.
- [46] D. Tarditi, S. Puri, and J. Oglesby. Accelerator: using data parallelism to program GPUs for generalpurpose uses. In *Proceedings of the 2006 ASPLOS Conference*, volume 40, page 325–335, 2006.
- [47] L. Valiant. A bridging model for parallel computation. Communications of the ACM, 33(8):103–111, 1990. ISSN 0001-0782.
- [48] J. H. van Hateren and A. van der Schaaf. Independent component filters of natural images compared with simple cells in primary visual cortex. Proc. Royal Soc. B: Biol. Sci., 265(1394):359–366, Mar. 1998.
- [49] G. van Rossum et al. The Python programming language, 1994. URL http://python.org.
- [50] T. L. Veldhuizen. C++ templates are turing complete. Technical report, Indiana University Computer Science, 2003.
- [51] T. L. Veldhuizen and M. E. Jernigan. Will C++ be faster than Fortran? In Proceedings of the 1st International Scientific Computing in Object-Oriented Parallel Environments (ISCOPE'97), Lecture Notes in Computer Science. Springer-Verlag, 1997.
- [52] S. Venkatasubramanian. The graphics card as a stream computer. In SIGMODDIMACS Workshop on Management and Processing of Data Streams, 2003.
- [53] J. Wang, A. Krall, M. Ertl, and C. Eisenbeis. Software pipelining with register allocation and spilling. In Proc. 27th annual international symposium on Microarchitecture, pages 95–99. ACM New York, NY, USA, 1994.
- [54] J. Wedekind, B. Amavasai, K. Dutton, and M. Boissenin. A machine vision extension for the Ruby programming language. In Int. Conf. on Information and Automation, pages 991–996, 2008.
- [55] R. C. Whaley, A. Petitet, and J. J. Dongarra. Automated empirical optimizations of software and the ATLAS project. *Par. Comp.*, 27:3–35, 2001.
- [56] Y. Yan, M. Grossman, and V. Sarkar. JCUDA: a programmer-friendly interface for accelerating Java programs with CUDA. In *Euro-Par 2009 Parallel Processing*, pages 887–899. Springer, 2009.