Spatially Resolved Chandra HETG Spectroscopy of the NLR Ionization Cone in NGC 1068

D. A. Evans^{*}, P. M. Ogle[†], H. L. Marshall^{*}, M. A. Nowak^{*}, S. Bianchi^{**}, M. Guainazzi[‡], A. L. Longinotti^{*}, D. Dewey^{*}, N. S. Schulz^{*}, M. S. Noble^{*}, J. Houck^{*} and C. R. Canizares^{*}

*MIT Kavli Institute for Astrophysics and Space Research, 77 Massachusetts Avenue, Cambridge, MA 02139, USA

[†]Spitzer Science Center, California Institute of Technology, Mail Code 220-6, Pasadena, CA 91125, USA

**Dipartimento di Fisica, Universita degli Studi Roma Tre, via della Vasca Navale 84, I-00146 Roma, Italy

[‡]European Space Astronomy Centre of ESA, P.O.Box 78, Villanueva de la Canada, E-28691 Madrid, Spain

Abstract. We present initial results from a new 440-ks Chandra HETG GTO observation of the canonical Seyfert 2 galaxy NGC 1068. The proximity of NGC 1068, together with Chandra's superb spatial and spectral resolution, allow an unprecedented view of its nucleus and circumnuclear NLR. We perform the first spatially resolved high-resolution X-ray spectroscopy of the 'ionization cone' in any AGN, and use the sensitive line diagnostics offered by the HETG to measure the ionization state, density, and temperature at discrete points along the ionized NLR. We argue that the NLR takes the form of outflowing photoionized gas, rather than gas that has been collisionally ionized by the small-scale radio jet in NGC 1068. We investigate evidence for any velocity gradients in the outflow, and describe our next steps in modeling the spatially resolved spectra as a function of distance from the nucleus.

Keywords: galaxies: active – galaxies: individual (NGC 1068) – X-rays: galaxies **PACS:** 98.54.-h, 98.62.Js

OVERVIEW: THE ROLE OF AGN OUTFLOWS IN GALAXY EVOLUTION

Outflows and feedback from AGN are widely invoked as the key mediator between the co-evolution of black holes and their host galaxies over cosmic time. It is now well understood from large optical surveys that galaxies evolve through mergers from blue, star-forming spirals (the 'blue cloud') whose black holes accrete at or close to their Eddington limits, through a transition region (the 'green valley'), to so-called 'red and dead' ellipticals (the 'red sequence'), which instead are described by markedly less black-hole growth. The importance of outflows in this evolution has now taken center stage; yet before we can successfully incorporate AGN feedback into numerical simulations of galaxy growth, a number of key questions need to be answered from observations:

• Can AGN actually deliver enough power to their environments to alter the evolution of their host galaxies in a meaningful way?




FIGURE 1. (*left*): HETG zero-order image of NGC 1068. Shown are events in the 0.5–0.75 keV (red), 0.75–1.5 keV (green), and 1.5–7 keV (blue) energy bands. (*right*): Multiwavelength composite of NGC 1068, in 0.75–1.5 keV X-rays (red), HST [O III] (green), and VLA radio (blue) bands.

- On what spatial scales does this occur?
- Where are the outflows in the first place?

X-RAY OBSERVATIONS OF OUTFLOWS IN AGN: INTRODUCING NGC 1068

Observations of Type 1 Seyfert galaxies with the high-resolution X-ray gratings instruments on board *Chandra* and *XMM-Newton* have yielded strong evidence for outflows seen in absorption against the nuclear continuum, with velocities of hundreds to thousands of km s⁻¹ (e.g., [8, 9]). However, owing to the face-on orientation of these systems with respect to the observer, there is little information on the *spatial extent* of these outflows. The kpc-scale NLR in Type 2 Seyfert galaxies, on the other hand, which have edge-on inclinations, do not suffer from this orientation issue; yet since only a small percentage of the nuclear flux is scattered into the line of sight by a medium external to the AGN, the signal-to-noise of any outflow seen this time in *emission* tends to be poor and is dominated by the nucleus, rather than the off-nuclear gas.

There is one AGN, the prototypical Seyfert 2 galaxy NGC 1068, that is sufficiently near (z=0.003793; 1"=80 pc) and bright that we can, in principle, perform *spatially* resolved, high-resolution gratings spectroscopy of both the nucleus and any off-nuclear gas. NGC 1068 has a $10^7 M_{\odot}$ black hole that is accreting at or close to its Eddington limit (e.g., [5]), making it an excellent source to examine the role of AGN outflows on galaxy-scale gas on a galaxy in the 'green valley'. NGC 1068 has been extensively studied at optical wavelengths; spatially resolved HST spectroscopy [1] shows that the NLR takes the form of a series of radiatively driven outflowing clouds, but its distribution is complex and cannot be modeled by a simple biconical outflow. NGC 1068 also shows evidence of a kpc-scale radio jet [11], meaning that we can investigate the competing roles of collisional ionization from the radio ejecta and photoionization from the AGN radiation field. We can also compare these effects between Seyfert galaxies and radio-loud AGN, such as the well-studied radio galaxy 3C 33 [6, 10].

We have recently obtained a 440-ks *Chandra* HETG GTO observation of NGC 1068 (PI Canizares), and present our initial results here. In particular, we use:

- 1. Multiwavelength imaging of kpc-scale circumnuclear gas; and
- 2. High-resolution Chandra HETG spectroscopy

to study the NLR in NGC 1068, and in doing so determine the physical conditions and kinematics of any AGN-induced outflow.

MULTIWAVELENGTH IMAGING OF NGC 1068

In Figure 1, we show a tri-color X-ray image of NGC 1068 (left), together with a multiwavelength (X-ray, [O III] and radio) overlay (right). It is clear from the left panel that the hard X-ray emission tends to principally be concentrated in the nucleus itself, though there is evidence that it extends \sim 1 kpc from the AGN in a biconical distribution. The soft X-rays are much more spatially elongated, and extend several kpc from the nucleus in either direction. The multiwavelength image (right panel) demonstrates the complex morphology between the X-ray and [O III] NLR, and the kpc-scale radio jet. Although there is evidence for jet-gas interactions, it is evident that the soft X-ray emission and [O III] lie several kpc *beyond* the radio ejecta, which suggests that shockheating of gas by the jet does not dominate the energetics of the source. However, it is only by performing high-resolution spectroscopy that we can distinguish between collisional ionization from the jet and photoionization from the AGN radiation field, and test if the extended X-ray gas is ambient or outflowing.

HETG SPECTROSCOPY OF NGC 1068

In Figure 2 we show the co-added *Chandra* MEG and HEG spectrum of the nucleus of NGC 1068 from the entire 440-ks observation. We plot the principal transitions of Hand He-like species, together with radiative recombination continuua (RRCs). Many of these transitions have already been identified by [4] and [7]. We detect clear evidence for blueshifts in the lines, which indicate that the gas is outflowing, with velocities of several hundred km s⁻¹. The detection of narrow RRCs and the ratios of the resonance, intercombination, and forbidden lines strongly suggest that the gas is *photoionized* by the AGN radiation field and takes the form of an *outflow*.

NEXT STEPS: SPATIALLY RESOLVED HETG SPECTROSCOPY

In Figure 3, we show the an video of the *Chandra* HETG spectrum of NGC 1068 between -1 and +1 kpc, in 1'' (80 pc) steps. There is sufficient signal-to-noise to enable us to perform detailed photoionization modeling of the off-nuclear gas along this ionization

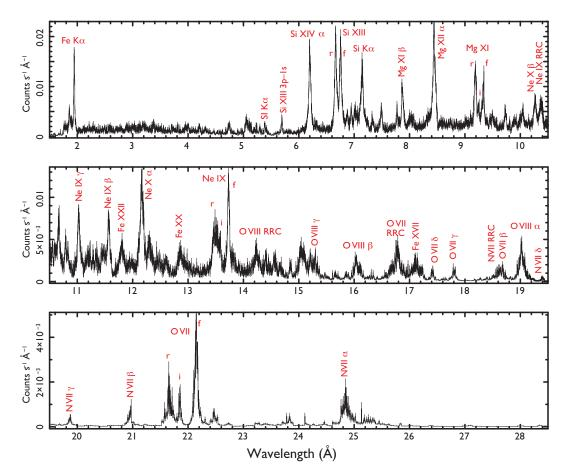


FIGURE 2. Co-added *Chandra* HETG MEG and HEG gratings spectrum of NGC 1068 from the entire 440-ks data set. Shown are the principal transitions from H- and He-like species, together with RRCs.

cone. Our preliminary work indicates that *outflows of several hundred km* s^{-1} *are detected out to 1 kpc from the AGN*. From our ongoing photoionization modeling, we will be able to calculate the mass outflow rate and power deposited by the photoionized outflow into the galaxy-scale gas, providing key constraints need to answer the long standing question about the role of AGN outflows on galaxy evolution.

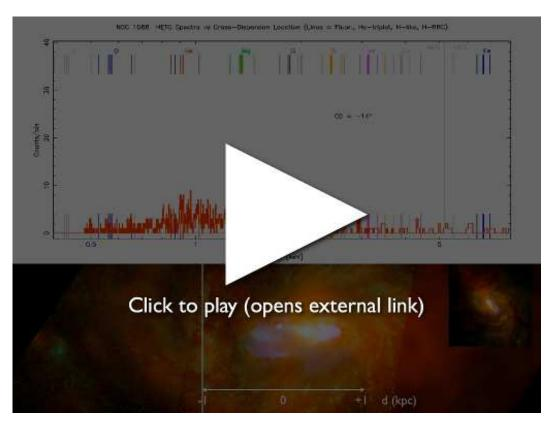


FIGURE 3. Video of the *Chandra* HETG spectrum of NGC 1068, ranging between -1 and +1 kpc in steps of 1'' (80 pc). Click here to launch.

REFERENCES

- 1. Das, V., Crenshaw, D. M., & Kraemer, S. B. 2007, ApJ, 656, 699
- 2. Evans, D. A., et al. 2010, in prep.
- 3. Hickox, R. C., et al. 2009, ApJ, 696, 891
- 4. Kinkhabwala, A., et al. 2002, ApJ, 575, 732
- 5. Kishimoto, M. 1999, Advances in Space Research, 23, 899
- 6. Kraft, R. P., et al. 2007, ApJ, 659, 1008
- 7. Ogle, P. M., Brookings, T., Canizares, C. R., Lee, J. C., & Marshall, H. L. 2003 A&A, 402, 849
- 8. Reeves, J. N., Sambruna, R. M., Braito, V., & Eracleous, M. 2009, ApJL, 702, L187
- 9. Steenbrugge, K. C., Fenovčík, M., Kaastra, J. S., Costantini, E., & Verbunt, F. 2009, A&A, 496, 107
- 10. Torresi, E., et al. 2009, A&A, 498, 61
- 11. van der Hulst, J. M., Hummel, E., & Dickey, J. M. 1982, ApJL, 261, L59