π -phases in balanced fermionic superfluids in spin-dependent optical lattices

I. Zapata, B. Wunsch, N. T. Zinner, and E. Demler

¹Departamento de Física de Materiales, Universidad Complutense de Madrid, E-28040 Madrid, Spain ²Department of Physics, Harvard University, 17 Oxford Street, Cambridge, MA 02138, USA (Dated: June 26, 2022)

We study a balanced two-component system of ultracold fermions in one dimension with attractive interactions and subject to a spin-dependent optical lattice potential of opposite sign for the two components. We find states with different types of modulated pairing order parameters which are conceptually similar to π -phases discussed for superconductor-ferromagnet heterostructures. Increasing the lattice depth induces sharp transitions between states of different parity. While the origin of the order parameter oscillations is similar to the FFLO phase for paired states with spin imbalance, the current system is intrinsically stable to phase separation. We discuss experimental requirements for creating and probing these novel phases.

PACS numbers: 67.85.-d,03.75.Ss,71.10.Pm,74.45.+c

One of the most intriguing examples of the interplay of superconductivity and magnetism is the Fulde-Ferrel-Larkin-Ovchinnikov (FFLO) phase, where Zeeman splitting of the Fermi surfaces is expected to lead to spatial oscillations of the pairing amplitude. It is difficult to obtain such phases in superconductors, since the orbital effect of the magnetic field is typically much larger than the spin Zeeman splitting. Several proposals have been made, however they remain controversial [1]. For example, FFLO phase has been discussed in the context of heavy fermion CeCoIn₅ superconductors [2, 3], but alternative interpretation in terms of competing magnetic order has also been given [4]. So far the only unambiguous demonstration of FFLO-like physics has been achieved in heterostructures of ferromagnetic and superconducting (F/SC) layers [5], where proximity coupling through ferromagnetic layers results in superconducting π -junctions (see [1] for a review). We note that π -phases arising from a different mechanism than FFLO have also been discussed for high- T_c cuprates [1, 6].

Recently, in cold atoms, there has been a large body of work, both experimental and theoretical, aimed at achieving FFLO states. The biggest difficulty is that FFLO phases are fragile and extremely susceptible to phase separation and the experimental situation remains unclear [7–12]. In this paper we propose a novel system of ultracold fermions in an optical lattice [13, 14] which can be used to observe FFLO type states with oscillating pairing amplitude. The system which we discuss is somewhat similar to F/SC heterostructures and should be stable against phase separation. Our proposal relies on the ability to create spin dependent optical lattices and we find that beyond a certain critical strength of such optical potential, the superconducting pairing amplitude becomes a sign changing function (we will refer to such states as as π -phases, see Fig. 2).

The gap profile in the ground-state depends on the wavelength of the lattice, λ , the strength of the potential, V_0 , and the interaction strength. In Fig. 1 we present

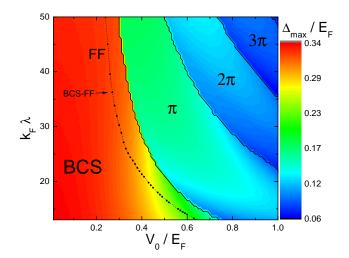


FIG. 1: Phase diagram showing the emergence of π -phases for a spin-dependent lattice potential of wavelength λ and strength V_0 for interaction strength $g_{1D}k_F/E_F=-2.04$ and zero temperature. A gradient of colors gives $\Delta_{\max}:=\max|\Delta_{\bar{m}}|$, the largest Fourier component amplitude of the gap. The black lines indicate transitions from gap profiles with zero (BCS), two (π) , four (2π) and six (3π) zero-crossings per unit cell. The dashed FF line and the BCS-FF arrow are from a Fulde-Ferrell calculation in the homogeneuos system and is explained in the text.

the (V_0, λ) phase diagram showing the transitions from constant gap to the π -phases with several zero-crossings per unit cell in the pairing amplitude. A color gradient gives the largest Fourier component amplitude of the gap (see below) and the black lines indicate the transitions. We clearly see π -phases occurring in a broad range of λ restricted from below only by the coherence length as we will discuss. The emergence of oscillations in the gap gives clear signatures in the Fourier transform. We will demonstrate how the rapid-ramp techniques can be used to observe these states in time-of-flight measurements. We also suggest ways to make spin dependent large wave-

length lattice potentials in the high-field regime as is needed to access π -phases.

The quasi-1D system we study is described by the effective Hamiltonian [15]

$$H - \mu_{\downarrow} N_{\downarrow} - \mu_{\uparrow} N_{\uparrow} = \sum_{\sigma = \uparrow \downarrow} \int dx \Psi_{\sigma}^{\dagger}(x) \left[-\frac{\hbar^{2}}{2m} \frac{\partial^{2}}{\partial x^{2}} + V_{\sigma}(x) - \mu_{\sigma} \right] \Psi_{\sigma}(x) + g_{1D} \int dx \Psi_{\uparrow}^{\dagger}(x) \Psi_{\downarrow}^{\dagger}(x) \Psi_{\downarrow}(x) \Psi_{\uparrow}(x),$$
(1)

where g_{1D} is the effective 1D coupling constant. We use $g_{1D}k_F/E_F = -2.04$ as in [15] corresponding to an interaction to kinetic energy ratio of $-mg_{1D}/\hbar^2 = 1.6$. This is neither weak coupling nor the unitary limit.

We consider a balanced system but introduce chemical potentials μ_{σ} since the optical lattice potential is spin-dependent. For the main part of this work we use $V_{\uparrow}(x) = V_0 \cos(2\pi x/\lambda)$ and $V_{\downarrow}(x) = -V_{\uparrow}(x)$ in which case $\mu_{\uparrow} = \mu_{\downarrow}$. In the non-interacting system, the spin-dependent lattice spatially displaces the degenerate solution of the two components as V_0 is increased. In a simple-minded picture, pairing of these states will generate spatial variation in the order parameter which is the origin of π -phases.

We solve the Hamiltonian of Eq. (1) in mean-field theory by using the inhomogeneous Bogoliubov-deGennes (BdG) ansatz for the field operator $\Psi_{\sigma}(x,t) = \sum_{k} [u_{k\sigma}(x)e^{-i\omega_{k\sigma}t}c_{k\sigma} + \sigma\bar{v}_{k\bar{\sigma}}(x)e^{i\omega_{k\bar{\sigma}}t}c_{k\bar{\sigma}}^{\dagger}]$, where the c and c^{\dagger} denote the quasiparticles and the sum runs over $\omega_{k\sigma} > 0$ with k the quasiparticle index composed of a quasimomentum and the band index. The mean-field equations are

$$\begin{bmatrix} H_{\sigma} & \Delta(x) \\ \bar{\Delta}(x) & -H_{-\sigma} \end{bmatrix} \begin{pmatrix} u_{k\sigma}(x) \\ v_{k\sigma}(x) \end{pmatrix} = \omega_{k\sigma} \begin{pmatrix} u_{k\sigma}(x) \\ v_{k\sigma}(x) \end{pmatrix},$$

$$H_{\sigma} = -\frac{\hbar^2}{2m} \frac{\partial^2}{\partial x^2} + V_{\sigma}(x) - \mu_{\sigma} + g_{1D} n_{-\sigma}(x), \qquad (2)$$

where $n_{\sigma}(x) = \langle \Psi_{\sigma}^{\dagger}(x)\Psi_{\sigma}(x)\rangle$ and $\Delta(x) = -g_{1D}\langle \Psi_{\downarrow}(x)\Psi_{\uparrow}(x)\rangle$. These equations can be solved self-consistently for densities and gap through

$$n_{\uparrow}(x) = \sum_{\omega_{k\uparrow}} f(\omega_{k\uparrow}) |u_{k\uparrow}(x)|^2 = \sum_{\tilde{m}=-\infty}^{\infty} n_{\uparrow\tilde{m}} e^{i2\pi\tilde{m}x/\lambda}$$

$$n_{\downarrow}(x) = \sum_{\omega_{k\uparrow}} f(-\omega_{k\uparrow}) |v_{k\uparrow}(x)|^2 = \sum_{\tilde{m}=-\infty}^{\infty} n_{\downarrow\tilde{m}} e^{i2\pi\tilde{m}x/\lambda}$$

$$\Delta(x) = g_{1D} \sum_{\omega_{k\uparrow}} f(\omega_{k\uparrow}) u_{k\uparrow}(x) \bar{v}_{k\uparrow}(x)$$

$$= \sum_{\tilde{m}=-\infty}^{\infty} \Delta_{\tilde{m}} e^{i2\pi\tilde{m}x/\lambda}, \qquad (3)$$

where $f(\omega_{k\sigma}) = 1/(1 + \exp(\hbar\omega_{k\sigma}/k_BT))$ is the Fermi-Dirac distribution. In Eq. (3) we use the periodicity of

the optical lattice to do a Fourier decomposition. Notice that these equations only contain u, v for $\sigma = \uparrow$ and the sums over $\omega_{k\uparrow}$ are unrestricted [15]. We have explicitly checked the convergence of our numerical solutions by extending the cut-off on the basis size.

The mean-field BdG ansatz does not take into account soft collective modes of the order parameter which, in principle, lead to the power law decay of the superconducting correlations. However, the BdG approach describes the ground state energy in our parameter regime well, which is determined by correlations on the scale of the BCS correlation length, $\xi = \hbar v_F/\Delta$ [15, 16]. Thus we expect it to also correctly capture the competition between 0- and π -phases.

In Fig. 2 we show $(n_{\uparrow}(x) - n_{\downarrow}(x))/k_F$ and $\Delta(x)/E_F$ as functions of $2x/\lambda$ with $k_F\lambda = 30$ for amplitudes $V_0/E_F = 0.39, 0.40, 0.77$ and 0.78. Here we notice a sudden change in the gap profile from an even to an odd function (around x = 0) at the definite value $V_0/E_F = 0.39$, and again at $V_0/E_F = 0.78$. We will give arguments as to why this occurs in the following sections. The signature of the new phases are even more clear in Fig. 3 which shows the largest components of $|\Delta_{\tilde{m}}|$. Here we see a very clear jump between even and odd Fourier components as V_0 is increased. This transition constitutes the main result of our paper and below we propose a way to observe the π -phases which is clearly distinguishable from other oscillatory behaviors in the gap.

The spin-dependent lattice we use here is invariant under spatial reflection. In addition, for the balanced system we study, the symmetry of the lattice potential implies that the densities are even and interchanged every half wavelength $(\lambda/2)$. We can use this observation to restrict the functional form of the gap. In the absence of any currents, the gap obeys $\Delta(x + \lambda/2) = \pm \Delta(x)$. Combined with the full periodicity $\Delta(x + \lambda) = \Delta(x)$, we see that either only even or only odd Fourier components survive which facilitates its unmistakable detection.

Our spin-dependent lattice potential effectively acts as a spatially varying magnetic field. In contrast, in homogeneous systems the wavevector of a Fulde-Ferrell (FF) state increases monotonically with increasing chemical potential difference. Using the results presented in [15], we determine which chemical potential difference V_0 (at fixed density) is needed so that the order parameter of the FF state has the wavevector $2\pi/\lambda$ corresponding to the lattice used in our calculation. The result is presented as a dashed line in Fig. 1. This line indicates where FF solutions exists, however only for $V_0 \geq 0.27$ (the BCS-FF arrow in Fig. 1) is it a global energy minimum. The qualitative agreement clearly demonstrates the connection to FFLO physics. The difference for our system is that the wavelength of variations in the gap does not vary continuously but changes at discrete values of V_0 since the oscillations must be commensurate with the lattice potential. FFLO states are similar to

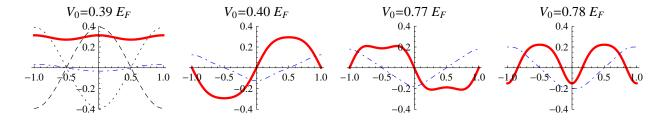


FIG. 2: The polarization $(n_{\uparrow}(x) - n_{\downarrow}(x))/k_F$ in dot-dashed blue and pairing $\Delta(x)/E_F$ in thick red as functions of $2x/\lambda$, for the case of 0-phase (left), π -phase (two figures in the middle), and 2π -phase (right) at zero temperature. The dashed and dotted black lines in the left plot show the spin-dependent lattice potential. Here $k_F\lambda = 30, T = 0, g_{1D}k_F/E_F = -2.04$, and $V_{\uparrow}(x) = -V_{\downarrow}(x) = V_0 \cos(2\pi x/\lambda)$.

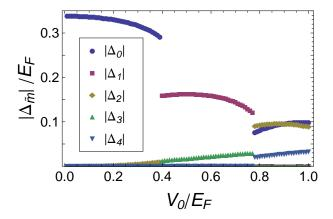


FIG. 3: Plot of the absolute value of the Fourier components of $\Delta(x)$ in Eq. (3) as function of the lattice potential strength V_0 (parameters as in Fig. 2). Only even components are nonzero for $V_0/E_F \leq 0.38$, whereas only odd ones are non-zero for $0.39 \leq V_0/E_F \leq 0.77$, and so forth. This is the tell-tale sign of the transition from the 0- to the π -phase.

 π -phases since modulation of the pairing field generates a lower energy solution. However, the present proposal differs from FFLO since we do not have a global spin imbalance and the system is intrinsically stable to phase separation.

The transition between the different π -phases can be explained by an energy balance argument. They are driven by the competition between interaction (pairing and Hartree terms) and potential energy in the lattice. First consider the situation where the gap and densities are almost constant and even functions, $\Delta^e(x) = \Delta_0$ and $n_{\uparrow}(x) = n_{\downarrow}(x) = n_0/2$ ($V_0/E_F \leq 0.38$ in Fig 2), and contrast this with the situation where the gap is an odd function. Let us for simplicity assume the same magnitude of the gap and introduce a corresponding oscillation in the densities, thus $\Delta^o(x) = \Delta_0 \sin(2\pi x/\lambda)$ and $n^o_{\uparrow/\downarrow}(x) = n_0/2 \mp (\delta n/2) \cos(2\pi x/\lambda)$. In the long-wavelength limit we can neglect the kinetic energy and the energy densities of the even and odd state can be

written

$$v_{e/o} := \int dx \left[\sum_{\sigma} V_{\sigma}(x) n_{\sigma}^{e/o}(x) + g_{1D} n_{\downarrow}^{e/o}(x) n_{\uparrow}^{e/o}(x) + |\Delta^{e/o}(x)|^2 / g_{1D} \right] / L, \quad (4)$$

where L is the system size. From our ansatz we get $v_e = g_{1D}n_0^2/4 + \Delta_0^2/g_{1D}$ and $v_o = g_{1D}n_0^2/4 + \Delta_0^2/(2g_{1D}) V_0\delta n/2 - (g_{1D}/2)(\delta n/2)^2$. If we determine the density variation in the odd state by requiring minimal energy, we find $v_o = g_{1D}n_0^2/4 + \Delta_0^2/(2g_{1D}) + V_0^2/(2g_{1D})$ from which it follows that the constant even solution is lower in energy until $V_0 = \Delta_0$. Taking $\Delta_0/E_F \sim 0.3$ from Fig. 2 gives $V_0/E_F \sim 0.3$. Numerically we find $V_0/E_F \sim 0.39$, about 30% higher. At small λ we expect large deviations from this estimate. This is caused by the neglected kinetic term that grows with decreasing λ and pushes the jump to larger V_0 . Non-commensurate solutions should be thermodynamically unstable by the same argument as they do not benefit from lowering of the potential energy. Initially we did search for non-commensurate solutions but as expected we found only commensurate ones.

The transitions we find are very sharp as illustrated in Figs. 2 and 3. The 0- and π -phase have different parities and we therefore have a crossing of ground-states as we tune V_0 . We test the stability of our predictions by using a potential that has $V_{\uparrow}(x) = -3V_{\downarrow}(x)/2$. As Fig. 4 shows, a sharp transition occurs also in this case. Even though this potential breaks $\lambda/2$ symmetry, there is still conservation of parity, thus $\Delta_{-\tilde{m}} = \pm \Delta_{\tilde{m}}$, and a sharp transition still occurs. However, now the order parameter constains both even and odd Fourier components.

The results presented in Figs. 3 and 4 have $k_F\lambda=30$. For smaller $\lambda\sim\xi$, the lattice drives the system into the normal state before showing any noticeable oscillations of the gap. For the interaction strength $g_{1D}k_F/E_F=-2.04$, we estimate that $k_F\lambda\gtrsim12$ is necessary to support observable π -phases. In the phase diagram in Fig. 1 the suppression of the gap at the transitions at small λ is clearly seen. Fig. 1 also demonstrates that more zeros of the gap per unit cell could be accessible in experiments. The presented results are for the zero temperature case.

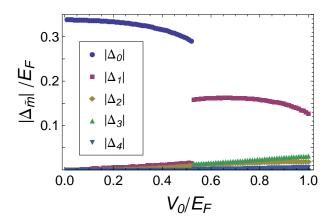


FIG. 4: Same as Fig. 3 but with $V_{\uparrow}(x) = -3V_{\downarrow}(x)/2 = V_0 \cos(2\pi x/\lambda)$.

For the parameter regime in Fig. 1, we find that the phase diagram is qualitatively the same up to $T \sim 0.1 T_F$. We have not performed a detailed analysis of the transition to the normal state outside of this parameter regime or for even higher temperatures. An interesting aspect of this system is that the spin-dependent potential leads to an appreciable triplet component in the pairing [17].

In order to detect the π -phase, the rapid ramp technique can be used to transfer opposite spin pairs into molecules on the Bose-Einstein condensate (BEC) side of the Feshbach resonance as shown in [18–20]. can calculate the number of molecules with center-ofmass momentum $q := 2\pi \tilde{m}/\lambda$, with \tilde{m} an integer, by projection of the state before the ramp into the bound s-wave molecular state $f_s(r) \sim \sqrt{2/a_s} \exp(-r/a_s)/r$, where r is the relative distance and a_s the scattering length on the BEC side [21, 22]. Assuming $a_s, a_{\perp} \ll \xi$, with a_{\perp} the transverse confinement length, we obtain $n_q \sim (8La_{\perp}^2/g_{1D}^2 a_s) \kappa \left[a_{\perp}/a_s\right]^2 |\Delta_{\tilde{m}}|^2$ [23]. Additional density terms give only a featureless continuous contribution to n_q . For $V_{\sigma}(x) = -V_{-\sigma}(x)$, π -phases are linked to either only odd or only even Fourier components of the order parameter. After the rapid ramp process, the BCS to π -phase transition is seen as the disappearance of a single spot and the apperance of two new spots, ruling out other types of oscillation in Δ . In contrast, phase-separated densities located in the minima of the potentials would require many Fourier components. Observation of sharp peaks in the distribution is therefore a clear sign of π -phases.

For experimental realization we focus here on 40 K [24]. 6 Li is another possible candidate, although we note that a spin-dependent lattice is harder to implement [25]. We assume a 1D geometry of tubes that are optically trapped with a superposed magnetic field to control the interaction via the Feshbach resonance at $B_0 = 202.1$ G. Using $N \sim 100$ per tube of length $L \sim 40\mu\text{m}$, we have $n \sim 2.5$ μm^{-1} and $k_F = \pi n/2 \sim 3.93~\mu\text{m}^{-1}$. For simplicity we

neglect the external confinement. With $a_{\perp}=60.3 \mathrm{nm}$ and $a_s=132.3 \mathrm{nm}$ from [24], and using $\Delta_1/E_F=0.15$ and $g_{1D}k_F/E_F=-2.04$, we find $n_{2\pi/\lambda}=1.58$. However, the number of tubes in [24] was 4900 so we expect a signal of 7742 molecules, which should be detectable.

In the unpolarized system, the appearance of π -phases in the order parameter requires a spin-dependent lattice potential with a wavelength longer than the coherence length; $\lambda \gtrsim \xi$. To fulfil both requirements multiple lasers should be used [26–28]. To get spin-dependence there are several proposals and we focus on the one of [28]. The splitting is controlled by the difference in laser intensity and phase of left-circular and right-circular polarized light. Furthermore the transition is between the ${}^{2}S_{1/2}$ and ${}^2P_{1/2}, {}^2P_{3/2}$ lines with optical wavelength $\lambda_{opt} \sim 770$ nm. To change λ in the lattice one changes the angle between laser and tubes. The magnetic field is aligned parallel to the lasers. If θ is the angle between the tubes and these lasers, the lattice wave-length is $\lambda = \lambda_{opt}/2\cos(\theta)$. $k_F\lambda = 30$ translates to 7.6 μm and $\theta \sim 87^{\circ}$. Since this is almost perpendicular to the 1D tube, the heating will also be reduced as most of the recoil is absorbed in the confining potential.

In an actual experiment it has been suggested that 1D tubes in an intermediate strength 2D optical lattice will give the best conditions for observing the FFLO state in 1D [29], and we expect this to hold for our π -phases as well. Our proposal differs from other studies on FFLO states in cold atom since we use an unpolarized gas. The Fermi surfaces are therefore identical for the two spins and the non-trivial pairing properties of the system are entirely due to the spin-dependent lattice potential.

We thank R. Sensarma, D. Pekker, L. Fritz, D. Weld, M. A. Cazalilla and F. Sols for helpful discussions. The authors acknowledge support from Real Colegio Complutense en Harvard, MEC (Spain) grant FIS2007-65723, the German Research Foundation grant WU 609/1-1, the Villum Kann Rasmussen foundation, CUA, DARPA, MURI, and NSF grant DMR-0705472.

^[1] A. I. Buzdin, Rev. Mod. Phys. 77, 935 (2005).

^[2] H. A. Radovan et al., Nature **425**, 51 (2003).

^[3] A. Bianchi, R. Movshovich, C. Capan, P. G. Pagliuso, and J. L. Sarrao, Phys. Rev. Lett. **91**, 187004 (2003).

^[4] F. Ronning et al., Phys. Rev. B 71, 104528 (2005).

^[5] P. H. Barsic, O. T. Valls and K. Halterman, Phys. Rev. B, 75, 104502 (2007).

^[6] E. Berg et al., New J. Phys. 11, 115004 (2009).

^[7] M.W. Zwierlein *et al.*, Science **311**, 492 (2006); Nature (London) **442**, 54 (2006)

^[8] Y. Shin, M. W. Zwierlein, C. H. Schunck, A. Schirotzek, and W. Ketterle, Phys. Rev. Lett. 97, 030401 (2006).

^[9] C.H. Schunck et al., Science 316, 867 (2007).

^[10] G.B. Partridge et al., Science 311, 503 (2006); Phys. Rev. Lett. 97, 190407 (2006).

- [11] P.F. Bedaque, H. Caldas, and G. Rupak, Phys. Rev. Lett. **91**, 247002 (2003).
- [12] Y. Liao et al., arXiv:0912.0092v2.
- [13] R. Jördens et al., Nature (London) 455, 204 (2008).
- [14] U. Schneider et al., Science **322**, 1520 (2008).
- [15] X.-J. Liu, H. Hu and P. D. Drummond, Phys. Rev. A 76, 043605 (2007).
- [16] H. Hu, X.-J. Liu, and P. D. Drummond, Phys. Rev. Lett. **98**, 070403 (2007).
- [17] I. Zapata et al., in preparation.
- [18] M. Greiner, C.A. Regal, and D.S. Jin, Nature (London) **426**, 537 (2003).
- [19] C.A. Regal, M. Greiner, and D.S. Jin, Phys. Rev. Lett. **92**, 040403 (2004).
- [20] M.W. Zwierlein, C.A. Stan, C.H. Schunck, S.M.F. Raupach, A.J. Kerman, and W. Ketterle, Phys. Rev. Lett. **92**, 120403 (2004).

- [21] R.B. Diener and T.L. Ho, arXiv:cond-mat/0404517.
- [22] E. Altman and A. Vishwanath, Phys. Rev. Lett. 95, 110404 (2005).
- $[23] \ \kappa \left[\alpha \right] = \int_0^\infty dx \int_0^\infty dy \frac{y \exp(-\sqrt{x^2 + \alpha^2 y^2} y^2/4)}{\sqrt{x^2 + \alpha^2 y^2}}$ [24] H. Moritz, T. Stöferle, K. Güenter, M. Köhl, and T.
- Esslinger, Phys. Rev. Lett. 94, 210401 (2005).
- J.K. Chin et al., Nature (London) 443, 961 (2006).
- [26] D. Jaksch, H. J. Briegel, J. I. Cirac, C. W. Gardiner, and P. Zoller, Phys. Rev. Lett. 82, 1975 (1999).
- [27] G. Grynberg and C. Robilliard, Phys. Rep. 355, 335 (2001).
- [28] W.V. Liu, F. Wilczek, and P. Zoller, Phys. Rev. A 70, 033603 (2004).
- [29] M.M. Parish, S.K. Baur, E.J. Mueller, and D.A. Huse, Phys. Rev. Lett. 99, 250403 (2007).