Backward-angle η photoproduction from protons at $E_{\gamma} = 1.6 - 2.4$ GeV

M. Sumihama,¹ D.S. Ahn,^{1,2} J.K. Ahn,² H. Akimune,³ Y. Asano,⁴ W.C. Chang,⁵

S. Daté,⁴ H. Ejiri,¹ H. Fujimura,⁶ M. Fujiwara,¹ S. Fukui,⁷ S. Hasegawa,⁸ K. Hicks,⁹

T. Hotta,¹ K. Imai,¹⁰ T. Ishikawa,⁶ T. Iwata,¹¹ Y. Kato,¹ H. Kawai,¹² K. Kino,¹³

H. Kohri,¹ N. Kumagai,¹⁴ T. Matsuda,¹⁵ T. Matsumura,¹⁶ T. Mibe,¹⁷ M. Miyabe,¹

N. Muramatsu,¹ T. Nakano,¹ M. Niiyama,¹⁸ M. Nomachi,¹⁹ Y. Ohashi,⁴ H. Ohkuma,⁴

T. Ooba,¹² D.S. Oshuev,⁵ C. Rangacharyulu,²⁰ A. Sakaguchi,¹⁹ P.M. Shagin,²¹ Y. Shiino,¹²

A. Shimizu,¹ H. Shimizu,⁶ Y. Sugaya,¹⁹ Y. Toi,¹⁵ H. Toyokawa,⁴ A. Wakai,²² C.W. Wang,⁵

S.C. Wang,⁵ K. Yonehara,²³ T. Yorita,¹ M. Yoshimura,²⁴ M. Yosoi,¹ and R.G.T. Zegers²⁵

(LEPS Collaboration)

¹Research Center for Nuclear Physics,

Osaka University, Ibaraki, Osaka 567-0047, Japan

²Department of Physics, Pusan National University, Busan 609-735, Korea

³Department of Physics, Konan University, Kobe, Hyogo 658-8501, Japan

⁴Japan Synchrotron Radiation Research Institute, Sayo, Hyogo 679-5198, Japan

⁵Institute of Physics, Academia Sinica, Taipei 11529, Taiwan

⁶Laboratory of Nuclear Science, Tohoku University, Sendai, Miyagi 982-0826, Japan ⁷Department of Physics and Astrophysics, Nagoya University, Aichi 464-8602, Japan

⁸J-PARC Center, Japan Atomic Energy Agency,

Tokai-mura, Ibaraki, 319-1195, Japan

⁹Department of Physics and Astronomy,

Ohio University, Athens, Ohio 45701, USA

¹⁰Department of Physics, Kyoto University, Kyoto 606-8502, Japan

¹¹Department of Physics, Yamagata University, Yamagata 990-8560, Japan

¹²Department of Physics, Chiba University, Chiba 263-8522, Japan

¹³Graduate School of Engineering, Hokkaido University,

Sapporo, Hokkaido 060-8628, Japan

¹⁴XFEL Project Head Office, RIKEN, Sayo, Hyogo 679-5198, Japan

¹⁵Department of Applied Physics, Miyazaki University, Miyazaki 889-2192, Japan ¹⁶National Defense Academy in Japan, Yokosuka, Kanagawa 239-8686, Japan ¹⁷High Energy Accelerator Research Organization, KEK, Tsukuba, Ibaraki, 305-0801, Japan ¹⁸RIKEN, The Institute of Physical and Chemical Research, Wako, Saitama 351-0198, Japan ¹⁹Department of Physics, Osaka University, Toyonaka, Osaka 560-0043, Japan ²⁰Department of Physics and Engineering Physics, University of Saskatchewan, Saskatoon SK S7N 5E2, Canada ²¹School of Physics and Astronomy, University of Minnesota, Minneapolis, Minnesota 55455, USA ²²Akita Research Institute of Brain and Blood Vessels, Akita, 010-0874, Japan ²³Illinois Institute of Technology, Chicago, Illinois 60616, USA ²⁴Institute for Protein Research, Osaka University, Suita, Osaka, 565-0871, Japan ²⁵National Superconducting Cyclotron Laboratory, Michigan State University, Michigan 48824-1321, USA

(Dated: October 30, 2018)

Abstract

Differential cross sections for η photoproduction off protons have been measured at $E_{\gamma} = 1.6 - 2.4$ GeV in the backward direction. A bump structure has been observed above 2.0 GeV in the total energy. No such bump is observed in η', ω and π^0 photoproductions. It is inferred that this unique structure in η photoproduction is due to a baryon resonance with a large $s\bar{s}$ component which is strongly coupled to the ηN channel.

PACS numbers: 13.60.Le, 14.20.Gk

The constituent quark model has been very successful in describing the ground state of the flavor SU(3) octet and decuplet baryons. Many baryon resonances predicted by the constituent quark model have been discovered and are well established [1, 2, 3]. There are two well-known problems for the 3-quark model of baryons. One is the mass-order-reverse problem for the lowest excited state [4]. According to the constituent quark model, the negative-parity state with the orbital angular momentum, L = 1, should be the lowest except for proton and neutron. However, the lowest has been experimentally found as $S_{11}(1535)$, which is heavier than $P_{11}(1440)$, and $\Lambda(1405)$ with a s-quark. This mass-orderreverse problem may be solved by taking into account the extra quark and anti-quark pair. A large admixture of $s\bar{s}$ for $S_{11}(1535)$, $u\bar{u}$ for $P_{11}(1440)$ and $d\bar{d}$ for $\Lambda(1405)$ was proposed to explain the mass order of these resonances [4]. As a natural consequence of a large $s\bar{s}$ admixture in $S_{11}(1535)$, we expect a strong coupling to ηN because η meson is the lightest meson with a $s\bar{s}$ component.

The other problem is concerned with so-called "missing baryon resonances". Many resonances around 2 GeV are predicted in the constituent quark model. However, a large number of them are not identified experimentally. Information on baryon resonances mainly comes from the pion induced productions. A part of missing resonances may couple to other mesons such as ηN , ωN , $K\Lambda$, etc, and could escape from search [3]. Study of η photoproduction has the advantage of looking for specific resonances with a large $s\bar{s}$ component and an isospin of $\frac{1}{2}$ by means of decay into the ηN .

Recently, η photoproduction has been studied by the CB-ELSA and CLAS collaborations. An enhancement of differential cross sections was observed around W = 1.85 GeV in the total energy, and was claimed to be due to the third S_{11} resonance by CLAS [5]. On the other hand, CB-ELSA found evidence of a new resonance $D_{15}(2070)$, but did not observe the third S_{11} resonance [6]. The BES collaboration found a peak around 2065 MeV in the invariant mass spectrum of πN from J/ψ decay into $\bar{N}N\pi$ [7]. The peak is suggested to be due to the $P_{11}(2100)$ resonance, which is predicted to strongly couple to ηN by the Pitt-ANL model [1, 8]. The πN system in this decay mode has an isospin $\frac{1}{2}$. All the experimental results indicate that there are some unestablished resonances around 2 GeV. Therefore, it is expected that the additional precise measurement of η photoproduction sheds light to clarify the nature of these resonances.

In this letter, we report the differential cross sections of backward-angle η photoproduc-

tions from protons in the energy range $E_{\gamma} = 1.6 - 2.4$ GeV by detecting protons at forward angles to identify η mesons in the missing-mass spectrum. At backward angles, no appreciable contribution is expected from forward diffractive processes, and it is expected that one can clearly observe resonances.

The experiment was carried out at the SPring-8/LEPS facility [9]. The laser-electron photon beam was produced by backward-Compton scattering between Ar-ion laser photons with a 351-nm wave length and electrons with the 8 GeV energy. The photon energy range was from 1.6 GeV to 2.4 GeV. The energy resolution was 10 MeV in root-mean-square. A liquid hydrogen target with a thickness of 16.5 cm was used. The data were accumulated with 1.0×10^{12} photons at the target. Charged particles were detected by using the LEPS magnetic spectrometer. The angular coverage of the spectrometer was about $\pm 20^{\circ}$ and $\pm 10^{\circ}$ in the horizontal and vertical directions, respectively. Charged particle events with more than 98% of confidence level of a track fitting were used in this analysis. Mass identification was made using the momentum, the path length, and the time-of-flight. The momentum range of protons was 1.4 - 2.4 GeV/c in the present analysis. The momentum resolution for 1.4 - 2.4 GeV/c protons was 0.7 - 0.9%. The proton mass resolution was 46 MeV/c² at $2 \, \text{GeV/c}$ momentum. Proton events were selected in the reconstructed mass spectrum within 4σ of the nominal value [10]. Contaminations from pions and kaons were estimated to be less than 0.1%. Reaction vertex points were reconstructed as the closest point between a track and the beam axis, and were used to select events produced from the liquid hydrogen target. Some contaminations came from the events produced in a charge-defining plastic scintillator placed behind the target. The contamination rate was typically 1%, but increased up to 5%at a scattering angle less than six degrees because of poorer vertex reconstruction resolution. The spectrometer acceptance, including the efficiency for detectors and track reconstruction, was obtained using a Monte Carlo simulation with the GEANT3 code [11]. The acceptance, which depended on the photon energy and the scattering angle, was calculated. Detail descriptions about the detectors and particle identification are given in Ref. [9, 10].

The data were divided into eight energy bins from 1.6 to 2.4 GeV, and 4 angular bins from -1.0 to -0.6 in $\cos\Theta_{c.m.}$, where $\Theta_{c.m.}$ is a scattering angle of mesons in the center of mass system. The spectrum of missing mass square for the $\gamma p \rightarrow pX$ reaction is shown in Fig. 1. The peaks observed are due to π^0 , η , ω , η' and ϕ meson photoproductions. The background under the η meson peak consists of non-resonant 2π , 3π , and ρ^0 photoproduc-

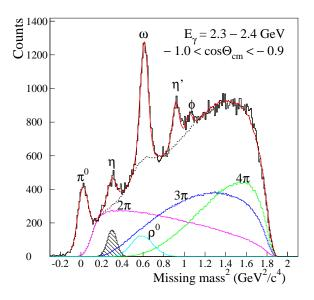


FIG. 1: (Color online). Spectrum of missing mass square for $\gamma p \to pX$ at $E_{\gamma} = 2.3 - 2.4$ GeV and $\cos\Theta_{c.m.} = -1.0 \sim -0.9$, where $\Theta_{c.m.}$ is a scattering angle of mesons. The peaks are due to π^0 , η , ω , η' and ϕ meson photoproductions. The red curve is the fitting results. The pink, blue, green and light-blue curves are for 2π , 3π , 4π and ρ^0 photoproductions determined by a fit to the data, respectively. The dashed curve is the distribution of the sum of them. The hatched histogram is for η meson.

tions. The missing mass distributions for each photoproduction at different energies and at different angular bins were generated in the Monte Carlo simulation by taking into account the detector resolution of the present experiment. The experimental data were fitted by summing all the generated missing-mass distributions of signal and background processes. The contribution of each reaction channel were determined by the relative height of the distribution in order to minimize the fitting χ^2 . The reduced χ^2 was 1.2 at minimum, and 2.3 at maximum. The contributions of each reaction channel in the fitting are shown in Fig. 1. Finally, the yield of η was extracted from the fit. The energy dependence of cross sections for the non-resonant multi-pion productions was estimated from the fitting, and assumed to be smooth in determining the generated distributions. The distribution for 2π production, which is the main background for η photoproduction, gradually decreases toward high energies.

Experimentally, the statistics of η photoproduction increased with the scattering angles

of η meson and with energies since the spectrometer acceptance was larger at smaller angles of protons, and the number of photons is larger at higher energies. The statistical error is 4% at minimum at W = 2.20 - 2.24 GeV and at $-1.0 < \cos\Theta_{c.m.} < -0.9$, and is 13% at maximum at W = 1.97 - 2.02 GeV and at $-0.7 < \cos\Theta_{c.m.} < -0.6$. Background events from the charge-defining plastic scintillator behind the target make a broad missing mass distribution due to the Fermi motion. The contamination rate was estimated to be 3% and 0.5% at $-1.0 < \cos\Theta_{c.m.} < -0.9$ and $-0.9 < \cos\Theta_{c.m.} < -0.6$, respectively, and was subtracted from the yields.

The systematic uncertainty for the resolution estimated in Monte Carlo simulation is obtained from the η peak fitting by using Gaussian function. The systematic uncertainty is 4% at minimum, and 20% at maximum. The systematic uncertainty for the background subtraction due to the uncertainty of the energy dependence was obtained to be 0.1 - 3.3%. The systematic uncertainty for the target thickness, due to fluctuations of the temperature and pressure of the liquid hydrogen, was estimated to be 1.0%. The systematic error of the photon number normalization was 3.0%. The systematic uncertainty of the aerogel Čerenkov counter (AC) due to accidental vetoes and δ -rays was measured to be lower than 1.6%. The overall systematic uncertainties were calculated as the square root of the quadratic sum of these systematic uncertainties, and were 3.6 - 20.1%.

Figure 2 shows the differential cross sections for η photoproduction. The differential cross sections have been obtained for the first time in the angular range of $-1 < \cos\Theta_{c.m.} < -0.8$. A wide bump structure has been observed above 2.0 GeV in the total energy, W. The present results are consistent with the data from CLAS and CB-ELSA that indicate the presence of a bump structure around W = 2.1 GeV.

The maximum cross section of the bump amounts to about 0.08 $\mu b/sr$ on top of the continuum background, which may come from the non-resonant process. The background decreases with increasing energy (shown by the solid curves in Fig. 2). Therefore, the bump is comparable to the background. In order to explain the presence of a large bump, a contribution from resonances is required. The central position of the bump structure shifts to higher energies at backward angles. The locations are $W \sim 2.06 \text{ GeV}$ at $-0.7 < \cos\Theta_{c.m.} < -0.6$, and $W \sim 2.17 \text{ GeV}$ at $-1.0 < \cos\Theta_{c.m.} < -0.9$. This is possible because an interference between resonances and diffractive processes may depend on the scattering angles. The other possibility is that the bump structure consists of more than one resonance, whose

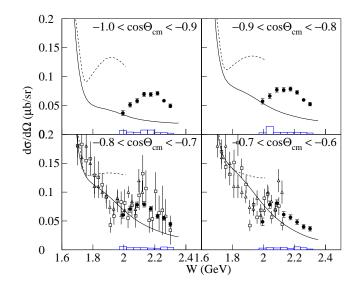


FIG. 2: (Color online). Differential cross sections for η photoproduction plotted as a function of the total energy, W. The angular range is indicated. The closed circles are the present results. Statistical error is plotted as error bars, and the blue boxes show systematic uncertainties. The open triangles and open squares are the experimental data from CLAS [5] and CB-ELSA [6], respectively. The solid and dashed curves are the results of SAID [12] and ETA-MAID [13], respectively.

angular distributions are different.

The SAID calculations are consistent with the experimental data below 2.0 GeV, but underestimate the data above 2 GeV. An additional process is needed for explaining the bump structure above 2 GeV. In the SAID analysis, the possible resonance is $G_{17}(2190)$ with $(M, \Gamma) = (2152, 484)$ MeV around 2.1 GeV [14]. The results of ETA-MAID are consistent with the data below 1.8 GeV. However, the bump structure does not appear in the calculation [13]. Although the central position of the bump structure in the present analysis moves from 2.06 to 2.17 GeV, the position and the bump width is roughly consistent with those of the resonance D_{15} with $(M, \Gamma) = (2068 \text{ MeV}, 295 \text{ MeV})$ as suggested by the CB-ELSA collaboration work [6]. Detailed studies including the precise angular distribution at backward angles will help to improve theoretical calculations in revealing the hidden resonance states contributing to the bump structure.

Figure 3 shows the differential cross sections for η , η' , ω and π^0 photoproductions. Differential cross sections for η' , ω and π^0 photoproductions have been simultaneously obtained

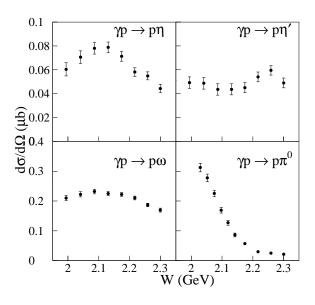


FIG. 3: Differential cross sections for η, η', ω and π^0 photoproductions plotted as a function of the total energy (W) at $-0.8 < \cos \Theta_{c.m.} < -0.7$.

in the present analysis. The results on π^0 photoproduction have been reported in Ref. [10]. A small bump structure is observed around 2.25 GeV in η' photoproduction. There is no prominent structure for the ω photoproduction cross-section. The cross section for π^0 photoproduction drastically decreases with energies up to 2.15 GeV and shows a mostly flat distribution above 2.15 GeV. The energy dependence of cross sections for π^0 , η' and ω photoproductions are different from that for η photoproduction. The wide bump structure is a specific character of η photoproduction. Therefore, the bump structure is expected to be due to resonances with a large $s\bar{s}$ component and with a strong coupling to the ηN channel.

In summary, η photoproduction off protons has been measured at $E_{\gamma} = 1.6 - 2.4$ GeV at the SPring-8/LEPS facility. The differential cross sections have been obtained with high statistics at backward scattering angles of η mesons in the $\gamma p \rightarrow p\eta$ reaction by detecting protons scattered at forward angles. This work provides unambiguous evidence for a bump structure above W = 2.0 GeV. No such structure is seen in η' , ω , and π^0 photoproductions. It is inferred that this unique structure in η photoproduction is due to a baryon resonance with a large $s\bar{s}$ component which strongly coupled to the ηN channel.

We thank the staff at SPring-8 for providing excellent experimental conditions. We thank I. I. Strakovsky for fruitful discussions on the possible resonances around 2.1 GeV. This work was supported in part by the Ministry of Education, Science, Sports and Culture of Japan, by the National Science Council of the Republic of China (Taiwan), and by the National Science Foundation (USA).

- [1] Particle Data Group, Phys. Lett. B 667, 1 (2008).
- [2] N. Isgur and G. Karl, Phys. Rev. D 18, 4187 (1978); N. Isgur and G. Karl, Phys. Rev. D 19, 2653 (1979).
- [3] S. Capstick and W. Roberts, Phys. Rev. D 49, 4570 (1994); S. Capstick and W. Roberts,
 Phys. Rev. D 58, 074011 (1998); S. Capstick and W. Roberts, Prog. Part. Nucl. Phys. 45,
 S241 (2000).
- [4] B. S. Zou, Nucl. Phys. A **790**, 110c (2007).
- [5] M. Dugger *et al.* (CLAS Collaboration), Phys. Rev. Lett. **89**, 222002 (2002).
- [6] V. Crede et al. (CB-ELSA Collaboration), Phys. Rev. Lett. 94, 012004 (2005).
- [7] M. Ablikim et al. (BES Collaboration), Phys. Rev. Lett. 97 062001 (2006).
- [8] T. P. Vrana, S. A. Dytman, and T. -S.H. Lee, Phys. Rep. **328**, 181 (2000).
- [9] M. Sumihama *et al.* (LEPS Collaboration), Phys. Rev. C 73, 035214 (2006); T. Nakano *et al.* (LEPS Collaboration), Phys. Rev. C 79, 025210 (2009).
- [10] M. Sumihama et al. (LEPS Collaboration), Phys. Lett. B 657, 32 (2007).
- [11] R. Brun et al., Applications Software Group, CERN Program Library Long Writeup W5013.
- [12] R. Arndt, W. J. Briscoe, I. I. Strakovsky, and R. L. Workman, Phys. Rev. C 74, 045205 (2006); http://gwdac.phys.gwu.edu/.
- [13] L. Tiator and S. Kamalov, nucl-th/0603012; D. Drechsel, O. Hanstein, S.S. Kamalov and L. Tiator, Nucl. Phys. A 645, 145 (1999); http://www.kph.uni-mainz.de/MAID/.
- [14] I. I. Strakovsky (private communication).