Self-Regulated Black Hole Growth via Momentum **Deposition in Galaxy Merger Simulations**

Jackson DeBuhr,^{1,2} Eliot Quataert,^{1,2} Chung-Pei Ma² and Philip Hopkins²

²Department of Astronomy and Theoretical Astrophysics Center, University of California, Berkeley, CA 94720, USA

10 November 2018

ABSTRACT

We perform hydrodynamical simulations of major galaxy mergers using new methods for calculating the growth of massive black holes (BH) in galactic nuclei and their impact on the surrounding galaxy. We model BH growth by including a subgrid model for accretion produced by angular momentum transport on unresolved scales. The impact of the BHs radiation on surrounding gas is approximated by depositing momentum into the ambient gas, which produces an outward force away from the BH. We argue that these phenomenological models for BH growth and feedback better approximate the interaction between the BH and dense gas in galaxies than previous models. We show that this physics leads to self-regulated black hole growth: during the peak of activity, the accretion rate onto the BH is largely determined by the physics of BH feedback, not the subgrid accretion model. The BH significantly modifies the gas dynamics in the galactic nucleus ($\leq 300 \text{ pc}$), but does not generate large-scale galactic outflows. Integrated over an entire galaxy merger, BH feedback has little effect on the total number of stars formed, but is crucial for setting the BHs mass.

INTRODUCTION

Modern theories of galaxy formation hold that strong feedback processes regulate star formation in galaxies across a wide range of masses. For more massive galaxies, stellar feedback processes appear to become less efficient and feedback from a central massive black hole (BH) begins to dominate. Feedback from an active galactic nucleus (AGN) has been invoked to account for many observational results in galaxy formation, including the $M_{BH} - M_*$ and $M_{BH} - \sigma$ relations and the suppression of star formation in elliptical galaxies (Silk & Rees 1998; King 2003; Murray et al. 2005; Di Matteo et al. 2005; Springel et al. 2005a; Hopkins et al. 2007).

Many recent studies developing numerical models for the effects of BHs on galactic scales have used broadly similar implementations of the uncertain physics of AGN fueling and feedback (e.g., Springel et al. 2005b; Kawata & Gibson 2005; Johansson et al. 2009). It is, e.g., often assumed that a BH of mass M_{BH} accretes mass from the surrounding interstellar medium (ISM) at a rate proportional to the Bondi rate (Bondi 1952),

$$\dot{M}_{Bondi} = \frac{4\pi f G^2 M_{BH}^2 \rho}{c_s^3},$$
 (1)

where ρ is the surrounding gas density, c_s is the sound speed and $f \sim 10 - 100$ takes into account the fact that the sphere of influence of the black hole is not always resolved (Booth & Schaye 2009). Moreover, these same calculations assume that the black hole's impact on its host galaxy can be approximated by depositing thermal energy released by

accretion back into the surrounding gas. There is, however, little detailed motivation or justification for either of these assumptions.

Eq. (1) is only applicable when the gas fueling the central BH has very little angular momentum. Otherwise, the transport of angular momentum regulates the accretion rate onto the central BH (e.g., Shlosman et al. 1990). It is generally believed that gas-rich disk galaxies are the progenitors of today's $\gtrsim L^*$ ellipticals and, in particular, that mergers of gas-rich galaxies lead to luminous starbursts and the growth of central massive BHs (Sanders et al. 1988; Hopkins et al. 2005). Most of the gas in disk galaxies, merging galaxies, luminous starbursts (Downes & Solomon 1998; Tacconi et al. 2006), and nearby luminous AGN (Ho et al. 2008) appears to reside in a rotationally supported disk. There is therefore no strong reason to believe that the spherically-symmetric Bondi accretion rate is a reasonable estimate of the accretion rate onto a BH in gas-rich disk galaxies.

The energy generated by a central AGN can couple to its surroundings in a variety of ways, all of which may have a significant dynamical influence on gas in the host galaxy and in the surrounding intergalactic medium. For example, relativistic jets inject energy into intracluster plasma and may be the key mechanism for suppressing cooling flows in galaxy clusters (McNamara & Nulsen 2007), although the details of how the energy in the jet couples to the surrounding plasma in a volume-filling way are not fully understood (Vernaleo & Reynolds 2006). On galactic scales, winds from an accretion disk around the BH may sweep-up and drive gas out of galaxies (e.g., King 2003). And the AGN's radiation can strongly impact the surrounding gas, both via Compton cooling/heating (e.g., Sazonov et al. 2005) and via the momentum imparted as UV radiation is absorbed by dust grains (Chang et al. 1987; Sanders et al. 1988).

The precise physical mechanism(s) responsible for AGN feedback are not fully understood, particularly on galactic scales. For this reason, it is useful to distinguish between two classes of models: energy and momentum injection. We believe that momentum injection, not energy injection, is likely the dominant form of feedback for the majority of the gas in a galaxy. In most circumstances, jets take the path of least resistance and travel relatively unimpeded out of a galaxy. Furthermore, while radiation from an AGN can, in principle, Compton heat the surrounding gas enough to unbind it, it can only do so for very low density gas. For example, for a BH radiating at ~ 10^{46} erg s⁻¹ with a typical quasar spectrum, only gas with $n \lesssim 1 \,\mathrm{cm}^{-3}$ can be heated to the Compton temperature within ~ 100 pc. However, the mean gas densities in the central $\sim 100 \,\mathrm{pc}$ of ultraluminous infrared galaxies are $\sim 10^4 \text{cm}^{-3}$ (Downes & Solomon 1998). At these densities, the cooling time of the gas is very short and the gas is unable to retain any injected energy. Thus if the radiation from a BH strongly modifies the dynamics of the gas in its immediate vicinity, it must be via the *force* exerted when the radiation is absorbed.

Given the uncertainties in the physics of BH accretion and feedback, it is important to explore a range of models for the impact of BHs on galaxy formation. Towards this end, we have carried out numerical simulations of major galaxy mergers, qualitatively taking into account the physics of accretion induced by angular momentum transport and AGN feedback by momentum injection (radiation pressure). Our accretion and feedback prescriptions both differ from those used in previous numerical simulations of BH growth and feedback. The results in this *Letter* are taken from a larger set of calculations (DeBuhr et. al. in prep.) and represent general features of all the simulations we have carried out.

2 METHODS

We use a non-public update of the TreeSPH code GADGET-2 (Springel 2005) to perform simulations of galaxy mergers with feedback from both star formation and central supermassive BHs. The code, provided by V. Springel, includes the effective star formation model of Springel & Hernquist (2003). We describe below the additional modifications that we have implemented to model BH growth and feedback.

The multiphase equation of state of Springel & Hernquist (2003) overpredicts the "sound speed" as compared to observations of the random velocities in galaxies (in atomic or molecular gas). For example, the parameter choices $T_{SN} = 4 \times 10^8 \text{K}, A_0 = 4000,$ $t_*^0 = 8.4$ Gyr, and $q_{EOS} = 0.5$, which have been used in previous works (Springel et al. 2005b), predicts $dv \sim 30$ km s^{-1} at $n \sim 1 \text{ cm}^{-3}$ and $dv \sim 110 \text{ km s}^{-1}$ for $n \sim 10^3 \text{ cm}^{-3}$. These are too large by a factor of $\sim 2-3$ compared with the observed values (Downes & Solomon 1998). To account for this difference, we reduce the pressure everywhere by a constant factor of 10. As in Springel & Hernquist (2003), we assume that $\dot{\rho}_* \sim \rho^{1.5}$ for consistency with observations (Kennicutt 1988). The normalization of the star formation prescription is chosen so that a Milky Way-like galaxy has a total star formation rate of about one solar mass per year; for galaxies with different surface densities, the result is also consistent with Kennicutt (1988). By reducing the pressure at fixed ρ by a factor of 10, the gas is more dense in hydrostatic equilibrium. This would increase the star formation rate relative to the observed value. To correct for this, we modify the equation of state parameters to: $t_0^* = 13.86$ Gyr, $\beta = 0.1$, $A_0 = 6600$, $T_{SN} = 6.6 \times 10^8$ K, $T_c = 1000$ K and $q_{EOS} = 0.5$.

The simulations described in this work are all mergers of equal mass galaxies. Each model galaxy consists of a dark matter halo, a rotationally supported disk of gas and stars, a stellar bulge, and a central BH. The galaxy parameters are similar to those in Springel et al. (2005b): each galaxy has a total mass of $1.36 \times 10^{12} M_{\odot}$; the mass of the disk is 4.1% of the total, i.e., $5.57 \times 10^{10} M_{\odot}$, where 10% of the disk mass is assigned to gas and 90% to stars; the bulge has a mass of $1.86 \times 10^{10} M_{\odot}$, i.e., 1/3 of the total disk mass. Each galaxy is made of 8.0×10^5 simulation particles and the gravitational force softening is $\epsilon = 47$ pc. The halo and the bulge have Hernquist (1990) density profiles, where the virial and half-mass radii of the halo are 229 kpc and 102 kpc, respectively (the concentration is 9.0), and the effective radius of the bulge is 1.27 kpc. The gaseous and stellar disks have exponential profiles with scale lengths $R_d = 3.51$ kpc; the scale-height of the stellar disk is 0.7 kpc, while the scale-height of the gaseous disk is determined by hydrostatic equilibrium. The massive BH in each galaxy is modeled using a specially marked collisionless tracer particle.

The initial conditions are generated as in Springel et al. (2005b), except for the decrease in gas pressure described above. The galaxies are placed on a prograde parabolic orbit. The individual spins of the two galaxies are randomly chosen to have a relative angle of about 41 degrees. The galaxies begin at a distance of 142 kpc and the orbit has a pericenter of 14.2 kpc.

We estimate the accretion rate onto the BH from the surrounding gas, due to viscous transport of angular momentum, using

$$\dot{M}_{vis} = 3\pi\alpha\Sigma\frac{c_s^2}{\Omega}\,,\tag{2}$$

where Σ is the mean surface density of the gas in the disk, Ω is its angular rotational frequency, and the free parameter α is the dimensionless viscosity; \dot{M}_{vis} is also capped at the Eddington rate. We compute Σ and the sound speed c_s by taking an average of the properties of the individual SPH particles in a spherical region with a radius $R_{acc} = 4\epsilon = 188$ pc centred on the BH. Using velocity information directly from the simulation particles themselves to compute Ω proved to be too noisy; we thus determined Ω using the total mass, M_T , inside R_{acc} through $\Omega^2 = GM_T/R_{acc}^3$.

Note that in our accretion prescription, $\dot{M}_{vis} = 0$ if there is no gas within 4ϵ of the BH. This feature of our model accounts for the fact that our simulations capture the angular momentum transport produced by gravitational torques on large scales ($\gtrsim 4\epsilon = R_{acc}$); we assume, as is physically reasonable but by no means proven, that these must be sufficient to bring gas close to the BH (within R_{acc}) for significant BH accretion to proceed.

Eq. (2) is reminiscent of an alpha prescription of Shakura & Sunyaev (1973), but in this formulation α parameterises both the efficiency of angular momentum trans-

port on scales smaller than our gravitational force softening (by, e.g., gravitational torques) and the uncertainty due to the fraction of the inflowing mass that turns into stars vs. accreting onto the central BH. The physical processes responsible for transporting gas from \sim kpc to ~ 0.1 pc are still not fully understood (Goodman 2003), but non-axisymmetric gravitational torques are likely responsible (Shlosman et al. 1989). Detailed calculations of the structure of AGN disks from $\sim 0.01 - 100$ pc, based on transport by spiral waves, show that Eq. (2), evaluated at radii $\sim 30 - 100$ pc, can provide a reasonable estimate of the accretion rate onto the BH in some cases (Thompson et al. 2005). Although Eq. (2)is only a crude approximation to the true accretion rate onto the BH, it captures the qualitative physics of accretion induced by angular momentum transport, and is thus, we believe, a more suitable "subgrid" model than Eq. (1). Our fiducial choice for α is $\alpha = 0.05$, but we also present results for 0.15 in Sec. 3. In the future, we intend to better calibrate our model of angular momentum transport using simulations that focus on the central $\sim 100 \text{ pc}$ of galaxies (Hopkins & Quataert 2009).

To model the feedback onto the gas surrounding the BH, we have implemented a simple phenomenological model in which the AGN's luminosity L is coupled back into the surrounding gas by depositing momentum radially outward from the BH. Our goal is to account for the radiation pressure produced by the absorption and scattering of the AGN's radiation by dust in the ISM. To accurately do so would require a radiation transport calculation, which is beyond the scope of the current paper. Instead, we model the impact of this radiation on the surrounding galaxy by depositing a total momentum (per unit time) of

$$\tau L/c$$
, where $L = \min(\eta \dot{M}_{vis}c^2, L_{Edd})$ (3)

radially away from the BH into every SPH particle within a distance of R_{acc} from the BH; each particle receives the same acceleration. Note that the number of particles that receive this extra force, N, will change with time as particles enter and leave the central region of radius R_{acc} . We assume a radiative efficiency of $\eta = 0.1$. Equation (3) models the absorption by the dust of the UV radiation from the AGN (one L/c, and, more importantly, the subsequent diffusion of the far IR photons $(\tau L/c)$. In this way, the value of τ determines the total momentum deposited and corresponds to the total far IR optical depth in the nuclear region; we choose $\tau = 10$ in these calculations. This value of τ is consistent with the fact that even the far-infrared radiation produced by dust is optically thick at radii ~ 100 pc during galaxy mergers (e.g., Thompson et al. 2005). In particular, τ \sim 10 is motivated by the surface density of $\Sigma \sim 3 \text{ g cm}^{-2}$ in the inner ~ 100 pc near the peak of accretion, and a FIR opacity of $\sim 3 \text{ cm}^2$ g^{-1} . The exact value of τ does not significantly affect our conclusions, but it does normalize the values of M_{vis} and M_{BH} (see Eq. 4 below).

The strength of the feedback on an individual particle depends not only on the luminosity, but on the number of particles, N, to which the force is being applied in a given timestep. Our results do not depend strongly on N; this is because the momentum is quickly shared with the rest of the gas particles via pressure forces. We carried out a number of test problems on the evolution of gaseous shells with the

additional force $\tau L/c$; these explicitly show no dependence on N (DeBuhr et. al. in prep).

Computing the accretion rate onto and the feedback from the BH in the simulations is prone to noise induced by the stochastic motion of the BH particle. To avoid this "Brownian" motion, we choose a mass for the BH tracer particle of $2.8 \times 10^7 M_{\odot}$, which is roughly a factor of 100 higher than the other particle masses in the simulation. Note that this mass is an artificial dynamical mass for simulation purposes; in addition to this, we integrate $\dot{M}(t)$ to determine the "true" M_{BH} . Once the two BH tracers have a separation of $4R_{acc}$ or smaller, we consider that they would coalesce to form a single BH. Once the tracers merge, the two values of M_{BH} are summed and one of the BH particles is moved to the center of mass of the two tracers, and the other is removed from the region.

3 RESULTS

The top panel of Figure 1 shows the viscous accretion rate onto the BH for the fiducial run with $\alpha = 0.05$ (black) and for a run with $\alpha = 0.15$ (blue). For comparison, the Eddington rate $\dot{M}_{Edd} \equiv L_{Edd}/\eta c^2$ is shown in grey, using the BH mass as a function of time from our fiducial simulation. The accretion rate is relatively constant at early times but then peaks during the first close passage of the two galaxies at ~ 0.75 Gyr and then even more strongly as the two galaxies complete their merger at ~ 1.6 Gyr; note that $\dot{M} \ll \dot{M}_{Edd}$ at both early and late times but reaches $\sim \dot{M}_{Edd}$ for ~ 100 Myrs near both first and final passage.

One of the interesting results in Figure 1 is that differences in α do not significantly change the accretion rate onto the BH, particularly near the peaks of activity. This is contrary to what one might expect from the fact that $\dot{M}_{vis} \propto \alpha$ (eq. [2]). The origin of the weak dependence of \dot{M}_{vis} on α is that when the supply of mass is large, feedback from accretion onto the BH regulates the rate at which the BH accretes. Previous work has shown that there is a critical luminosity L_c at which the outward radiation pressure force due to the central AGN just balances the inward force of gravity. For a simple spherically symmetric problem, this is given by $\tau L_c/c = 4f_g \sigma^4/G$, where f_g is the gas fraction in the nuclear region and $\sigma^2 = GM_t/2R_{acc}$, with M_t the total mass within R_{acc} (Murray et al. 2005). This in turn implies a critical accretion rate \dot{M}_c

$$\dot{M}_c = \frac{4f_g}{\tau \eta c G} \sigma^4. \tag{4}$$

For $L \gtrsim L_c$, the radiation force on gas in the nuclear region exceeds the inward force of gravity, and thus gas in the vicinity of the BH will be pushed out of the nuclear region. In our model, the accretion rate is determined by the gas properties within $R_{acc} \simeq 188$ pc; thus if the gas is largely pushed out of the nuclear region, the accretion rate onto the BH decreases. When $L \lesssim L_c$, gravitational torques can drive gas into the nuclear region towards the BH, thus increasing \dot{M}_{vis} . This suggests that the accretion rate may self-adjust such that $\dot{M}_{vis} \sim \dot{M}_c$. To quantify this, the top panel of Figure 1 shows \dot{M}_c computed within $2R_{acc}$ of the BH for the fiducial calculation (red). The accretion rate is indeed $\sim \dot{M}_c$ near the peaks of activity. This highlights that although $\dot{M}_{vis} \ll \dot{M}_c$ is certainly possible if there is insufficient gas in the nuclear regions (e.g., after the merger).

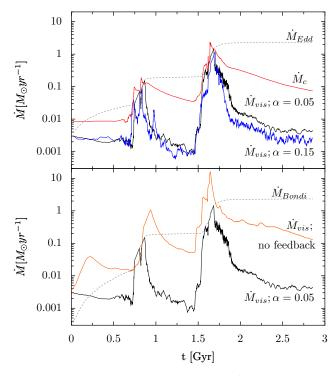


Figure 1. Top panel: Viscous accretion rate \dot{M}_{vis} onto the black hole (eq. [2]) for our fiducial galaxy merger simulation ($\alpha = 0.05$; black), and for a run with three times the viscosity ($\alpha = 0.15$; blue). Also shown is the critical mass accretion rate \dot{M}_c (eq. [4]) at which radiation pressure can push gas out of the nuclear region (red), and the Eddington rate \dot{M}_{Edd} (grey). Note that the accretion rate adjusts to $\dot{M}_{vis} \sim \dot{M}_c$ during the peaks of activity, independent of α . Bottom panel: Viscous accretion rate for the fiducial simulation (black) as compared to a simulation without feedback (orange; $\alpha = 0.15$); also shown is the Bondi accretion rate using the BH mass from the fiducial simulation. Unlike \dot{M}_{vis} , the Bondi rate is $\simeq \dot{M}_{Edd}$ at nearly all times.

feedback limits the maximum rate at which the BH can accrete to be $\sim \dot{M}_c$. One point that we return to below is that although feedback does have a strong effect on the gas dynamics in the galactic nuclei, it is *not* strong enough to blow large amounts of gas out of the galaxy as a whole.

The bottom panel of Figure 1 compares the accretion rate for the fiducial run (black) and a similar run with no BH feedback (orange; $\alpha = 0.15$). The peak accretion rate is a factor of ~ 10 higher in the case without feedback, and the duration of activity is significantly longer; moreover, \dot{M}_{vis} in the absence of feedback is $\propto \alpha$ and so can be scaled up or down by arbitrary amounts by varying α , unlike in the presence of feedback (top panel). Also shown in the lower panel is the Bondi accretion rate (grey) with the BH mass set by that in the fiducial run (which uses \dot{M}_{vis}). For nearly all of the simulation, $\dot{M}_{Bondi} \simeq \dot{M}_{Edd}$, and unlike the simulations of Springel et al. (2005b) or Johansson et al. (2009), the Bondi rate does not decrease after the final merger, because the ambient gas remains cool and dense.

Figure 2 shows the column density of gas in the vicinity of the BH for the case without feedback (right) and the case with feedback (left) both at the same time during the peak of accretion at t = 1.74Gyr. The images are 28.5kpc on a side in the top row, and 4.28kpc on a side in the bottom




Figure 2. Column densities of gas centered on the BH for the run with feedback (left) and without feedback (right), at t = 1.74 Gyr during the peak of activity (Fig. 1). The colour indicates the column density with brighter colour indicating larger densities. The large scale images are projected onto the orbital plane, whereas the small scale images are viewed along the orbital plane as the nuclear disk has a large inclination. The white box shows the relative scale of the images. Note that the large-scale gas distribution is quite similar in the two cases; the BHs only visible effect is in the nuclear region (≤ 300 pc), where some of the gas is cleared out in the case with feedback. These images were generated using SPLASH (Price 2007).

row. In the simulation with feedback, one can see explicitly that the gas has been evacuated from the region near the BH (within $\sim R_{acc}$), as argued above. These images also demonstrate that the feedback from the BH does not produce a large-scale blow-out of matter from the galactic nucleus. More quantitatively, at the end of the simulation, the runs with and without feedback have the same mass of gas outside $4R_d$ to within 10%, and the mass that is at large radii is due to the merger dynamics (e.g., tidal tails) rather than the BH driving a powerful outflow. This is qualitatively consistent with observational evidence for large reservoirs of atomic and molecular gas in nearby luminous AGN and quasars (Scoville et al. 2003), which have relatively normal kinematics (Ho et al. 2008). By contrast, previous simulations using the Bondi accretion rate and thermal feedback find that the BH unbinds the remaining gas in the galaxy near the end of the merger (e.g., Di Matteo et al. 2005) and that this can be important for shutting off star formation in ellipticals (Springel et al. 2005a).

In Figure 3 we show the BH mass M_{BH} and the integrated mass of stars formed during the merger (M_*) for the fiducial simulation (black), the run without feedback (orange, dash-dot), and the run with $\alpha = 0.15$ (blue, dash). The addition of feedback changes the total star formation during the merger by less than 1%. In addition, the final BH masses for the two runs with feedback differ by about 30%. This is a further consequence of the self regulated accretion during

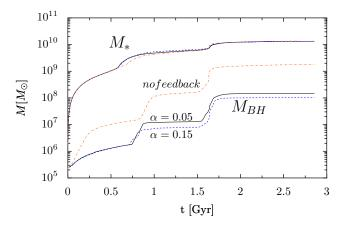


Figure 3. The black hole mass M_{BH} (lower three curves) as a function of time during the merger, and the mass of new stars formed during the merger M_* , for three simulations: runs including BH feedback with $\alpha = 0.05$ (black) and $\alpha = 0.15$ (blue, dashed), and the run without BH feedback (orange, dash-dot). Note that BH feedback has little effect on the total stellar mass formed, while it reduces the final BH mass by a factor of ~ 10 compared to the run without feedback. The BH mass is, however, nearly independent of α because the accretion self-regulates as shown in Figure 1.

most stages of the merger. There is, of course, freedom in choosing the initial mass of the BH in our calculations, but so long as this is sufficiently small, it does not significantly change the final mass of the BH. For the simulations without feedback, the final BH mass is larger than in the presence of feedback by a factor of $\simeq 10$, as would be expected from Figure 1. In addition, the mass of the BH scales $\propto \alpha$ in this case. Although we have not made a quantitative comparison, the small dispersion in BH mass for different subgrid accretion models in the presence of feedback appears consistent with the small scatter in the $M_{BH} - \sigma$ relation (while models without feedback would produce a larger dispersion in M_{BH}).

4 DISCUSSION

The model presented here is a necessarily simplified treatment of the physics occurring in the nuclear regions of galaxies. In particular, the choices of α in the accretion model and of R_{acc} and τ in the model of momentum deposition are somewhat uncertain. Changing these values affects some of details of the gas dynamics. For instance, the accretion history of the BH change modestly as we vary R_{acc} and τ . However, it is encouraging that many of the global results of the simulations are insensitive to these choices. The peak luminosity occurs at the same time and always reaches the Eddington limit. The total stellar mass formed during a merger is essentially independent of these parameters and the final BH mass is relatively insensitive to both R_{acc} and α . Perhaps most interestingly, the peak accretion rate is relatively independent of the subgrid accretion model (α) and is instead set by the structure of the host galaxy and the feedback physics, reaching the critical rate $\sim M_c$ at which radiation pressure balances gravity in the nuclear regions of the galaxy (eq. 4).

A clear next step in this modeling effort is to perform radiative transfer calculations simultaneously with the SPH calculation in order to more reliably determine the radiation pressure force. This would not only eliminate the need to specify the parameters R_{acc} and τ by hand, but would also provide information about the AGN spectrum as a function of time. Detailed comparisons between these results and observations should allow quantitative tests of the importance of AGN feedback by momentum deposition during BH growth and galaxy formation.

ACKNOWLEDGMENTS

We thank Volker Springel for providing the version of Gadget used here. JD and EQ were supported in part by NASA grant NNG06GI68G and the David and Lucile Packard Foundation. Support for PFH and EQ was provided in part by the Miller Institute for Basic Research in Science, University of California Berkeley. This research used resources of the National Energy Research Scientific Computing Center, which is supported by the Office of Science of the U.S. Department of Energy under Contract No. DE-AC02-05CH11231. This work was partially supported by the National Center for Supercomputing Applications under AST080048 and utilized the Intel 64 cluster Abe.

REFERENCES

- Bondi H., 1952, MNRAS, 112, 195
- Booth C. M., Schaye J., 2009, MNRAS, 398, 53
- Chang C. A., Schiano A. V. R., Wolfe A. M., 1987, ApJ, 322, 180
- Di Matteo T., Springel V., Hernquist L., 2005, Nature, 433, 604
- Downes D., Solomon P. M., 1998, ApJ, 507, 615
- Goodman J., 2003, MNRAS, 339, 937
- Hernquist L., 1990, ApJ, 356, 359
- Ho L. C., Darling J., Greene J. E., 2008, ApJ, 681, 128
- Hopkins P. F., Hernquist L., Cox T. J., Di Matteo T., Mar-
- tini P., Robertson B., Springel V., 2005, ApJ, 630, 705
- Hopkins P. F., Hernquist L., Cox T. J., Robertson B., Krause E., 2007, ApJ, 669, 67
- Hopkins P. F., Quataert E., 2009, ArXiv e-prints
- Johansson P. H., Naab T., Burkert A., 2009, ApJ, 690, 802
- Kawata D., Gibson B. K., 2005, MNRAS, 358, L16
- Kennicutt Jr. R. C., 1988, ApJ, 334, 144
- King A., 2003, ApJ, 596, L27
- McNamara B. R., Nulsen P. E. J., 2007, ARA&A, 45, 117 Murray N., Quataert E., Thompson T. A., 2005, ApJ, 618,
- 569
- Price D. J., 2007, Publications of the Astronomical Society of Australia, 24, 159
- Sanders D. B., Soifer B. T., Elias J. H., Madore B. F., Matthews K., Neugebauer G., Scoville N. Z., 1988, ApJ, 325, 74
- Sazonov S. Y., Ostriker J. P., Ciotti L., Sunyaev R. A., 2005, MNRAS, 358, 168
- Scoville N. Z., Frayer D. T., Schinnerer E., Christopher M., 2003, ApJ, 585, L105
- Shakura N. I., Sunyaev R. A., 1973, A&A, 24, 337
- Shlosman I., Begelman M. C., Frank J., 1990, Nature, 345, 679
- Shlosman I., Frank J., Begelman M. C., 1989, Nature, 338, 45
- Silk J., Rees M. J., 1998, A&A, 331, L1
- Springel V., 2005, MNRAS, 364, 1105

6 J. DeBuhr et. al.

- Springel V., Di Matteo T., Hernquist L., 2005a, ApJ, 620, L79
- Springel V., Di Matteo T., Hernquist L., 2005b, MNRAS, 361, 776
- Springel V., Hernquist L., 2003, MNRAS, 339, 289
- Tacconi L. J., Neri R., Chapman S. C., Genzel R., Smail I., Ivison R. J., Bertoldi F., Blain A., Cox P., Greve T., Omont A., 2006, ApJ, 640, 228
- Thompson T. A., Quataert E., Murray N., 2005, ApJ, 630, 167
- Vernaleo J. C., Reynolds C. S., 2006, ApJ, 645, 83