Monadic second-order model-checking on decomposable matroids

Yann Strozecki

Équipe de logique mathématique, Université Paris 7 - Denis Diderot

Abstract

A notion of branch-width, which generalizes the one known for graphs, can be defined for matroids. We first give a proof of the polynomial time modelchecking of monadic second-order formulas on representable matroids of bounded branch-width, by reduction to monadic second-order formulas on trees. This proof is much simpler than the one previously known. We also provide a link between our logical approach and a grammar that allows to build matroids of bounded branch-width. Finally, we introduce a new class of non-necessarily representable matroids, described by a grammar and on which monadic secondorder formulas can be checked in linear time.

1. Introduction

The model-checking of monadic second-order formulas is a natural and extensively studied problem that is relevant to many fields of computer science such as verification or database theory. This problem is hard in general (since monadic second-order logic, MSO for short, can express NP-complete properties like 3-colorability) but it has been proved tractable on various structures. For example, it is decidable in linear time on trees [1] thanks to automata techniques. It also remains linear time decidable [2] on the widely studied class of graphs of bounded tree-width. Since then, a lot of similar results have been found, either with similar notions of width, like clique-width and rank-width, or for extensions of MSO, for instance by counting predicates (see [3, 4]).

In this article, we study the model-checking of monadic second order sentences on matroids and especially on representable matroids, which are a natural generalization of both graphs and matrices. Natural notions of decomposition such as tree-width or branch-width can be adapted in this context. It is also interesting to note that tree-width and branch-width on matroids are generalizations of the same notions on graphs. In fact, the branch-width of a 2-connected graph is equal to the branch-width of its cycle matroid [5, 6].

The monadic second-order logic on matroids, denoted by MSO_M , enables to express many interesting matroids properties (see [7] and the references therein) such as the connectivity or the representability over \mathbb{F}_2 or \mathbb{F}_3 . Recently, the model-checking of MSO formulas on representable matroids of bounded branchwidth has been studied and it has been proved to be decidable in a time linear in the size of the matroid [8]. This result has been subsequently extended in [9] to a broader class of matroids. The first contribution of this article is to introduce an alternative method to study these matroids, by an appropriate decomposition into labeled trees, called *enhanced trees* and a translation of MSO_M into MSO. For this purpose, we introduce the notion of *signature* over decomposed matroids which appears to be a useful general tool to study several classes of matroids. Signatures can be seen as the states of a nondeterministic bottom-up automaton which checks the dependence of a set of a matroid represented by a set of leaves of an enhanced tree.

As a corollary of this method, we give a new proof of the linear time modelchecking of MSO_M formulas on representable matroids of bounded branchwidth, and also an enumeration algorithm of all tuples satisfying a MSO_M query with a linear delay. We apply this result to the problem A-CIRCUIT, which asks to extend a set of a matroid into a circuit. Both decision and enumeration versions of this problem have been well studied [10] and, in the case of \mathbb{F} -matroids of bounded branch-width, we obtain better algorithms.

From this starting result, we derive a general way to build matroid grammars, inspired by the parse tree of [8]. We first introduce a grammar for matrices, which is similar to the one for representable matroids introduced in [8]. We show why it is more appropriate to see this grammar as a matrix one rather than a matroid one. Thanks to the connection with enhanced trees, we easily prove that it describes the representable matroids of bounded branch-width. We then build the class of matroid \mathcal{T}_k by means of series-parallel operations. Since these operations allows to combine non representable matroids, the class \mathcal{T}_k contains different matroids than those studied in the first part of the article. We give some useful insights about the structures of matroids in \mathcal{T}_k and its relations with the branch-width. Using the same approach as for the matroids of bounded branch-width, we build a MSO formula expressing the dependence relation over terms representing a matroid of \mathcal{T}_k . It enables us to prove that the model-checking of MSO_M formulas is decidable in linear time over \mathcal{T}_k .

2. Matroids and Branch-width

2.1. Matroids

Matroids have been designed to abstract the notion of dependence that appears, for example, in graph theory or in linear algebra. All needed informations about matroids (and the proofs of what is stated in this section) can be found in the book Matroid Theory by J. Oxley [11].

Definition 1. A matroid is a pair (S, \mathcal{I}) where S is a finite set, called the ground set, and \mathcal{I} is included in $\mathcal{P}(S)$, the power set of S. Elements of \mathcal{I} are said to be independent sets, the others are dependent sets. A matroid must satisfy the following axioms:

- 1. $\emptyset \in \mathcal{I}$
- 2. If $I \in \mathcal{I}$ and $I' \subseteq I$, then $I' \in \mathcal{I}$
- 3. If I_1 and I_2 are in \mathcal{I} and $|I_1| < |I_2|$, then there is an element e of $I_2 I_1$ such that $I_1 \cup e \in \mathcal{I}$.

The matroids, like the graphs, may have *loops*, which are dependent singletons, but in all this article we assume that the matroids are loop free. In a matroid, a *base* is a maximal independent set for inclusion. A *circuit* is a minimal dependent set for inclusion.

Let M be a matroid, S a subset of its elements, the restriction of M to S, written M|S is the matroid (S, \mathcal{I}) , such that a set is in \mathcal{I} if it is independent in M and contained in S.

A function f from a matroid M to a matroid N, is a morphism of matroids if, for all dependent set S of M, f(S) is dependent in N. An isomorphism is a bijection such that itself and its inverse are matroid morphisms.

We can represent any finite matroid by giving the collection of its independent sets, which can be exponential in the size of the ground set. One usual way to address this problem is to assume that the matroid is represented by a black box deciding in unit time if a set is independent or not, see [10]. We also consider subclasses of matroids, for which we do not need the explicit set of independent sets, because we can decide if a set is independent or not in polynomial time. The two following examples, and the classes of matroids introduced in Sec.6, are of this nature.

Vector Matroid. Let A be a matrix, the vector matroid of A has for ground set the columns of A and a set of column vectors is independent if it is linearly independent.

Definition 2. A matroid M is representable over the field \mathbb{F} if it is isomorphic to a vector matroid of a matrix A with coefficients in \mathbb{F} . We also say that M is represented by A and that M is a \mathbb{F} -matroid.

Note that there are matrices which are not similar¹ but represent the same matroid. The matroids representable over \mathbb{F}_2 are called *binary* matroids and those which are representable over any field are called *regular* matroids.

Example 1.

The matrix A is defined over \mathbb{F}_2 . The convention is to name a column vector by its position in the matrix. Here the set $\{1, 2, 4\}$ is independent while $\{1, 2, 3\}$ is dependent.

¹a matrix A is similar to B if there is an invertible matrix S such that $A = SBS^{-1}$

Cycle Matroid. The second example is the cycle matroid of a graph; such matroids are said to be graphic. Let G be a graph, the ground set of its cycle matroid is the set of its edges. A set is said to be dependent if it contains a cycle. Here a base is a spanning tree if the graph is connected and a circuit is a cycle.

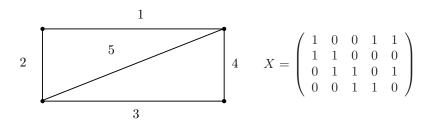


Figure 1: A graph and its representation by a matrix over \mathbb{F}_2

Example 2. In Fig. 1, the set $\{1, 2, 4\}$ is independent whereas $\{1, 2, 3, 4\}$ and $\{1, 2, 5\}$ are dependent.

Remark 1. Any cycle matroid of a graph G is a binary matroid. To see this, one chooses an order on the edges and on the vertices of G then build the incidence matrix of G over any field. The dependence relation is the same over the edges and over the vectors representing the edges.

Other representations. One interest of matroids is that they are axiomatizable in a number of different ways. The rank function on matroids, similar to the rank function on vector spaces, plays an important role. It is defined by:

 $rank(B) = max\{|A| \mid A \subseteq B \text{ and } A \text{ independent}\}$

This function is monotonic, that is for all subsets X and Y, $X \subseteq Y \Rightarrow r(X) \leq r(Y)$. It is also submodular, that is for all A and B:

 $\operatorname{rank}(A \cup B) + \operatorname{rank}(A \cap B) \le \operatorname{rank}(A) + \operatorname{rank}(B)$

and it even leads to a characterization of matroids:

Proposition 1. Let S be a finite set and r a function from $\mathcal{P}(S)$ to \mathbb{Z} . The function r is the rank of a matroid if and only if it is submodular, monotonic and such that the rank of any element is 0 or 1.

One can also define a matroid by the collection of its circuits.

Proposition 2. Let S be a finite set and let C be a subset of $\mathcal{P}(S)$. Then C is the set of circuits of a matroid if and only if it satisfies the following axioms:

- 1. $\emptyset \notin C$
- 2. If $C_1, C_2 \in \mathcal{C}$ and $C_1 \subseteq C_2$ then $C_1 = C_2$
- 3. If $C_1, C_2 \in \mathcal{C}, C_1 \neq C_2$ and $e \in C_1 \cap C_2$ then there is $C_3 \in \mathcal{C}$ such that $C_3 \subseteq C_1 \cup C_2 \setminus \{e\}$

2.2. Branch Decomposition

In this subsection we define the branch-width of a matroid, thanks to the more general notion of connectivity function, which also allows us to define the branch-width of a graph. We follow the presentation of [3].

Let S be a finite set and $\kappa : 2^S \to \mathbb{N}$. The function κ is symmetric if $\kappa(B) = \kappa(S \setminus B)$ for all $B \subseteq S$. If κ is symmetric and submodular, it is a *connectivity function*.

A branch decomposition of (S, κ) is a pair (T, l) where T is a binary tree and l is a one to one labeling of the leaves of T by the elements of S. We define the mapping \tilde{l} , from the vertices of the graph to the sets of S recursively:

 $\tilde{l}(t) = \begin{cases} \{l(t)\} & \text{if } t \text{ is a leaf} \\ \tilde{l}(t_1) \cup \tilde{l}(t_2) & \text{if } t \text{ is an inner node with children } t_1, t_2 \end{cases}$

The width of the branch decomposition of (S, κ) is defined by

$$width(T, \tilde{l}) = \max\left\{\kappa(\tilde{l}(t)) \mid t \in V(T)\right\}$$

The branch-width of (S, κ) is the minimum of the width over all branch decompositions. Thanks to a result of Iwata, Fleischer and Fujishige [12] about minimalization of a submodular function, we know that we can find an almost optimal branch decomposition with a fixed parameter tractable algorithm.

Theorem 1 (Oum and Seymour [13]). For any given k, there is an algorithm as follows. It takes as input a finite set S and κ a polynomial time computable connectivity function such that $\kappa(\{v\}) \leq 1$. The algorithm concludes in polynomial-time either that $bw(S, \kappa) > k$ or outputs a branch decomposition of (S, κ) of width at most 3k + 1.

We now define a connectivity function adapted to the matroid case. Let M be a finite matroid with ground set S and let B be a set of elements of M. We define the connectivity function by $\kappa(B) = \operatorname{rank}(B) + \operatorname{rank}(S \setminus B) - \operatorname{rank}(S)$. The function κ is symmetric by construction and submodular because the rank function is submodular.

In this article, we restrict our study of branch-width to representable matroids. It means that M is given as a matrix A over a field \mathbb{F} . In this case, the rank relative to matroids is equal to the rank in the sense of linear algebra. Moreover, the rank of a family of column vectors B is the dimension of the vector subspace it generates, denoted by $\langle B \rangle$.

The following holds, where + is the sum of vector spaces:

$$\dim(\langle S \rangle) = \dim(\langle B \rangle + \langle S \setminus B \rangle).$$

Therefore, by a classical theorem on the dimension of the sum of two vector spaces, we obtain :

$$\dim(\langle S \rangle) = \dim(\langle B \rangle) + \dim(\langle S \setminus B \rangle) - \dim(\langle B \rangle \cap \langle S \setminus B \rangle).$$

$$X = \begin{pmatrix} 1 & 1 & 0 & 0 & 1 & 1 \\ 0 & 1 & 0 & 1 & 1 & 0 \\ 1 & 1 & 1 & 0 & 0 & 0 \\ 0 & 1 & 0 & 0 & 0 & 0 \end{pmatrix} \begin{pmatrix} s_3 \\ s_3 \\ \begin{pmatrix} 1 \\ 1 \\ 1 \\ 1 \end{pmatrix} \begin{pmatrix} 0 \\ 0 \\ 0 \\ 1 \\ 0 \end{pmatrix} \begin{pmatrix} 1 \\ 0 \\ 1 \\ 0 \end{pmatrix} \begin{pmatrix} 1 \\ 0 \\ 0 \\ 0 \end{pmatrix} \begin{pmatrix} 1 \\ 1 \\ 0 \\ 0 \\ 0 \end{pmatrix} \begin{pmatrix} 0 \\ 1 \\ 0 \\ 0 \\ 0 \end{pmatrix} \begin{pmatrix} 0 \\ 1 \\ 0 \\ 0 \\ 0 \end{pmatrix}$$

Figure 2: A matrix X and one of its branch decomposition of width 1

We replace dim $(\langle S \rangle)$ by this expression in the definition of κ to obtain:

$$\kappa(B) = \dim(\langle B \rangle \cap \langle S \setminus B \rangle).$$

Let (T, l) be a branch decomposition of width t of M and let s be a node of T. In this article, we note T_s the subtree of T rooted in s and E_s the vector subspace generated by $\tilde{l}(s)$, that is to say the set of leaves of T_s . Let E_s^c be the subspace generated by $S \setminus \tilde{l}(s)$ i.e. the set of leaves which do not belong to T_s . Let B_s be the subspace $E_s \cap E_s^c$, it is the boundary between what is described inside and outside of T_s .

Remark 2. We have seen that $\kappa(l(s)) = \dim(E_s \cap E_s^c)$ which is equal by definition to $\dim(B_s)$. If t is the width of the branch decomposition (T, l), for all nodes s of T, dim $B_s \leq t$.

Example 3. To illustrate this notion, we compute E_{s_1} and $E_{s_1}^c$ to find B_{s_1} in the tree of Fig. 2. Notice that, when s is a leaf, the subspace E_s is generated by the single vector l(s). Therefore $B_s = E_s \cap E_s^c$ is either equal to E_s or trivial, i.e. equal to the zero vector, as in the case of the left child of s_3 in Fig. 2.

$$E_{s_1} = < \begin{pmatrix} 1\\1\\1\\1 \end{pmatrix}, \begin{pmatrix} 0\\0\\1\\0 \end{pmatrix}, \begin{pmatrix} 1\\0\\1\\0 \end{pmatrix} >; E_{s_1}^c = < \begin{pmatrix} 1\\0\\0\\0\\0 \end{pmatrix}, \begin{pmatrix} 0\\1\\0\\0 \end{pmatrix} >; B_{s_1} = < \begin{pmatrix} 1\\0\\0\\0\\0 \end{pmatrix} >$$

In the case of a matroid representable on a finite field, we have the following result, similar to Theorem 1, which gives an exact decomposition algorithm.

Theorem 2 (Hliněný and Oum [14]). Let k be a fixed integer and let \mathbb{F} be a fixed finite field. There is an algorithm which given as input an \mathbb{F} -matroid M outputs in cubic time (parametrized by k and $|\mathbb{F}|$), a branch-decomposition of M of width at most k, or confirms that bw(M) > k.

3. Enhanced Branch Decomposition Tree

From now on, all matroids will be representable over a fixed finite field \mathbb{F} . The results of the next part are false if \mathbb{F} is not finite, see [8]. As we do not know how to decide in polynomial time if a matroid is representable, when we say it is, we assume that it has been given as a matrix. Furthermore, to simplify the presentation, we assume that the matroids have no loops, but this condition could easily be lifted.

Let t be a fixed parameter representing the maximal branch-width of the considered matroids. Let M be a matroid represented by the matrix A over \mathbb{F} and (T, l) one of its branch decomposition of width at most t. We will sometimes not distinguish a leaf v of T from the column vector l(v) it represents. Let E be the vector space generated by the column vectors of A, we suppose that its dimension is the same as the length of the columns of A and we denote it by n.

We now build, for each node s, a matrix C_s . The construction is by bottomup induction, that is from leaves to root. The column vectors of this matrix are elements of E and they are partitioned in three parts which are bases of subspaces of E. If s is a leaf, C_s is a base vector of the subspace B_s . If shas two children s_1 and s_2 , the matrix C_s is divided in three parts $(C_1|C_2|C_3)$ where C_1 , C_2 and C_3 are bases of B_{s_1} , B_{s_2} and B_s respectively. By induction hypothesis, one already knows the bases of B_{s_1} and B_{s_2} used to build C_{s_1} and C_{s_2} and we choose them for C_1 and C_2 . We then choose any base of B_s for C_3 .

Matrices C_s are of dimension $n \times t_1$, with $t_1 \leq 3t$, because of Remark 2 on the dimension of boundary subspaces. A *characteristic matrix* at s is obtained by selecting a maximal independent set of rows of C_s by Gaussian elimination. The result is a $t_2 \times t_1$ matrix $N_s = (N_1|N_2|N_3)$ with $t_2 \leq 3t$.

The vectors in N_s still represent the bases of B_{s_1} , B_{s_2} and B_s in the same order but they only carry the dependence information. In fact, any linear dependence relation between the columns of C_s is a linear dependence relation between the same columns of N_s with the same coefficients, and conversely. Note that the characteristic matrix at a node is not unique. It depends on the choice of bases used to represent the subspaces B_s and on the rows which have been removed by Gaussian elimination.

Definition 3 (Enhanced branch decomposition tree). Let M be a \mathbb{F} -matroid and let (T, l) be one of its branch decomposition of width t. Let \tilde{T} be the tree T labeled at each node by a characteristic matrix obtained by the previous construction. We say that \tilde{T} is an enhanced branch decomposition tree of M of width t (enhanced tree for short).

Each label can be represented by a word of size polynomial in t. This is the reason why the matrix N has been chosen instead of C which is of size linear in the matroid. Indeed, the labels later appear in a formula whose size must depend only in t. Note also that the leaves of the enhanced tree are in bijection with the elements of the matroid, by the same function l as for the branch decomposition tree.

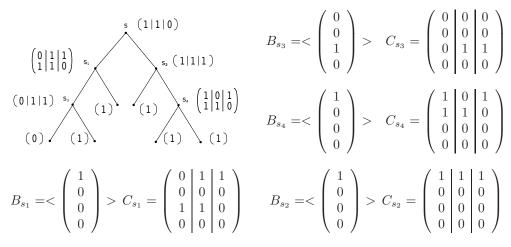


Figure 3: An enhanced tree built from the branch decomposition tree of Figure 2.

Remark that, given a $n \times m$ matrix and a branch decomposition tree of width t, one can transform this tree into an enhanced tree in cubic time. The transformation of the matrix C into N only takes a linear time, since C is of size at most 3tn. Assume that the matrix A we are working with has been given in the normal form (I|X) where I is the identity matrix. If not, it is always possible to compute such a normal form in cubic time. We must now build a matrix C for each node s of the tree, that is to find a base of the boundary space B_s . To do that we must compute the intersection of the vector space spanned by some columns of A with the one spanned by the other ones. Since A is in normal form and that the intersection we compute is of dimension less than t, it can be done in quadratic time.

Example 4. Figure 3 represents an enhanced tree constructed from the branch decomposition tree of Figure 2. Some of the intermediate computations needed to find it are also given for illustration. One may check that each label N_s of the tree is obtained by Gaussian elimination from C_s . Remark that, as it is a decomposition of branch-width 1, the subspaces B_s are of dimension 1 and are thus represented here by one vector.

4. Model-checking and Enhanced Tree

4.1. Signature

We show how dependent sets of a matroid of bounded branch-width can be characterized using its enhanced tree. This will later allow us to define the dependence predicate by a formula in MSO. To this aim, for any node s of an enhanced tree, we succintly represent by a *signature* each element of B_s which can be generated by a given set of elements of the matroid. **Definition 4 (Signature).** A signature is a finite sequence of elements of \mathbb{F} , denoted by $\lambda = (\lambda_1, \ldots, \lambda_l)$ or by \emptyset when it is of length 0.

Definition 5 (Signatures of a set). Let A be a matrix representing a matroid and T one of its enhanced tree. Let s be a node of T and let X be a subset of the leaves of T_s which are seen as columns of A. Let v be an element of B_s , obtained by a nontrivial² linear combination of elements of X. Let c_1, \ldots, c_l denote the column vectors of the third part of C_s . They form a base of B_s .

Thus there is a signature $\lambda = (\lambda_1, \ldots, \lambda_l)$ such that $v = \sum_{i=1}^{l} \lambda_i c_i$. We say that X admits the signature λ at s. The set X also always admits the signature \emptyset at s.

The size l of a signature at a node s is the dimension of B_s , thus it is at most t, the width of the branch decomposition used to build T. Notice also that a set admits a lot of different signatures, in fact they form a vector subspace of \mathbb{F}^l (without maybe the zero vector).

Example 5. We illustrate the previous definition in the case of a leaf *s*.

Case 1: the set X is empty, therefore there is no combination of its elements and the only signature it admits at s is \emptyset .

Case 2: the set $X = \{x\}$ and the label of s is the matrix (0). The space B_s is the zero vector and there is no nontrivial combination of x equals to 0, therefore the only signature X admits at s is \emptyset .

Case 3: the set $X = \{x\}$ and the label of s is the matrix (α) with $\alpha \neq 0$. The set B_s is hence generated by x and the set X admits the signatures (λ) for all $\lambda \neq 0 \in \mathbb{F}$ and \emptyset .

We now define a relation which describes how the signature a node admits is related to the signatures its children admit.

Definition 6. Let N be a matrix over \mathbb{F} divided in three parts $(N_1|N_2|N_3)$, and let λ , μ , δ be three signatures over \mathbb{F} . The submatrix N_i has l_i columns, and its j^{th} vector is denoted by N_i^j . The relation $R(N, \lambda, \mu, \delta)$ is true if:

- $\lambda = \mu = \delta = \varnothing$ or
- λ and at least one of μ , δ are not \emptyset and the following equation holds

$$\sum_{i=1}^{l_1} \mu_i N_1^i + \sum_{j=1}^{l_2} \delta_j N_2^j = \sum_{k=1}^{l_3} \lambda_k N_3^k \tag{1}$$

If a signature is \emptyset , the corresponding sum in Eq. 1 is replaced by 0.

²at least one of the coefficient of the linear combination is not zero

Lemma 1. Let T be an enhanced tree, s one of its nodes with children s_1 , s_2 and N the label of s. Let X_1 and X_2 be two sets of leaves chosen amongst the leaves of T_{s_1} and T_{s_2} respectively. If X_1 admits μ at s_1 , X_2 admits δ at s_2 and $R(N, \lambda, \mu, \delta)$ holds then $X = X_1 \cup X_2$ admits λ at s.

Proof. The case $\lambda = \mu = \delta = \emptyset$ is obvious. By construction of N, we know that N_1 , N_2 and N_3 represent the bases C_1 , C_2 and C_3 of B_{s_1} , B_{s_2} and B_s respectively, meaning that they satisfy the same linear dependence relations. Then Equation 1 implies

$$\sum_{i=1}^{l_1} \mu_i C_1^i + \sum_{j=1}^{l_2} \delta_j C_2^j = \sum_{k=1}^{l_3} \lambda_k C_3^k$$

We assume without loss of generality that X_1 admits a signature $\mu \neq \emptyset$. Therefore, there is a nontrivial linear combination of elements of X_1 equals to $\sum_{i=1}^{l_1} \mu_i C_1^i$. The set X_2 admits the signature δ , thus there is a linear combination of elements of X_2 equal to $\sum_{j=1}^{l_2} \delta_j C_2^j$. By summing the two linear combinations, we obtain a

nontrivial linear combination of elements of $X_1 \cup X_2$ equal to $\sum_{i=1}^{l_1} \mu_i C_1^i + \sum_{j=1}^{l_2} \delta_j C_2^j$

which is equal to $\sum_{k=1}^{l_3} \lambda_k C_3^k$ by the previous equality.

Lemma 2. Let T be an enhanced tree, s one of its nodes with children s_1 , s_2 and N the label of s. Let X_1 and X_2 be two sets of leaves chosen amongst the leaves of T_{s_1} and T_{s_2} respectively. If $X = X_1 \cup X_2$ admits λ at s, then there are two signatures μ and δ such that $R(N, \lambda, \mu, \delta)$ holds, X_1 admits μ at s_1 and X_2 admits δ at s_2 .

Proof. If $\lambda = \emptyset$, then the choice of $\mu = \delta = \emptyset$ proves the lemma. Assume now that X admits $\lambda \neq \emptyset$, hence there is a nontrivial linear combination of elements in X equal to $v = \sum_{k=1}^{l_3} \lambda_k C_3^k$. We can divide the linear combination of elements

in X into a sum of element in X_1 equal to v_1 and a sum of elements in X_2 equal to v_2 with $v = v_1 + v_2$. At least one of those combinations is nontrivial, we assume it is the one equal to v_1 .

Since $v_1 = v - v_2$ and $v \in B_s$, we have $v_1 \in \langle E_{s_2} \cup B_s \rangle$. Moreover $B_s \subseteq E_s^c \subseteq E_{s_1}^c$ and $E_{s_2} \subseteq E_{s_1}^c$ then $v_1 \in E_{s_1}^c$. Hence we have proven that v_1 is in $E_{s_1} \cap E_{s_1}^c = B_{s_1}$. The vectors C_1^i are a base of B_{s_1} , so that there is $\mu = (\mu_1, \ldots, \mu_{l_1}) \neq \emptyset$ such that $v_1 = \sum_{i=1}^{l_1} \mu_i C_1^i$. It means that X_1 admits the signature μ at s_1 . Since

 X_2 plays a symmetric role, the same demonstration proves that it admits the signature $\delta = (\delta_1, \ldots, \delta_{l_2})$ at s_2 such that $v_2 = \sum_{i=1}^{l_2} \delta_j C_2^j$.

Finally we have $\sum_{i=1}^{l_1} \mu_i C_1^i + \sum_{j=1}^{l_2} \delta_j C_2^j = \sum_{k=1}^{l_3} \lambda_k C_3^k$ and we can replace the columns of C_i by those of N_i , which proves that $R(N, \lambda, \mu, \delta)$ holds.

summe proves that $\mathcal{U}(\mathcal{V},\mathcal{A},\mu,0)$ notes.

We then derive a global result on enhanced trees and signatures.

Lemma 3. Let A be a matrix representing a matroid and T one of its enhanced tree. Let X be a set of leaves of T, then X admits the signature λ at the node u if and only if there exists a signature λ_s for each node s of the tree T such that:

- 1. for every node s labeled by N with children s_1 and s_2 , $R(N, \lambda_s, \lambda_{s_1}, \lambda_{s_2})$ holds.
- 2. for every leaf s, $\lambda_s \neq \emptyset$ only if s is in X and s is labeled by the matrix (α) with $\alpha \neq 0$.
- 3. $\lambda_u = \lambda$.

Proof. The proof is by induction on the height of s in T. If u is a leaf of T, the equivalence is true because of the second condition and Example 5.

Assume now that u is an internal node labeled by N and with children s_1 and s_2 . The induction hypothesis and the conditions 1 and 3 enable us to use the Lemmas 1 and 2 to prove both sides of the equivalence.

The following theorem is the key to the next part, it shows that testing dependence of a set can be done by checking local constraints on signatures.

Theorem 3 (Characterization of dependence). Let A be a matrix representing a matroid, T one of its enhanced tree and l the bijection between the leaves of T and the columns of A. Let X be a set of leaves of T, then l(X) is dependent if and only if there exists a signature λ_s for each node s of the tree T such that:

- 1. for every node s labeled by N with children s_1 and s_2 , $R(N, \lambda_s, \lambda_{s_1}, \lambda_{s_2})$ holds.
- 2. for every leaf s, $\lambda_s \neq \emptyset$ only if s is in X and s is labeled by the matrix (α) with $\alpha \neq 0$.
- 3. the signature at the root is $(0, \ldots, 0)$

Proof. If a set X admits the signature $(0, \ldots, 0)$ at the root, it means that there is a nontrivial linear combination of the elements of l(X) equal to 0. It is therefore equivalent for l(X) to be a dependent set and for X to admit the signature $(0, \ldots, 0)$ at the root of T. The proof of the theorem follows from this remark and Lemma 3 applied at the root.

4.2. Monadic second-order logic over terms and matroids

Terms. A functional signature is a pair (F, A), where F is a finite set of function symbols of positive arity and A is a finite set of constants. We denote by T(F, A)the set of terms built over (F, A). Note that a term can be seen as a ranked tree of bounded degree: each internal node is labeled by an element of F, each leaf by an element of A. In this article all the terms/trees are binary.

The terms of T(F, A) are represented by a relational structure whose domain is the set of nodes of the term. The structure has the binary relations lchild(x, y)and rchild(x, y) which are true when y is the left child, respectively the right child, of x. We also have one unary relation for each symbol in F and A, denoted by label(s) = e, which holds when e is the label of the node s.

We recall the definition of monadic second-order logic, here given over terms, i.e. the atoms are made from the relations of the structure which represents a term. The particularity of this logic is to use two types of variables. A first order variable (in lower case) represents an element of the domain, whereas a second-order variables (in upper case) represents a subset of elements of the domain.

Definition 7. One builds atomic formulas from first and second-order variables and from the relations $=, \in, rchild(x, y), lchild(x, y)$ and label(s) = e for all eof $A \cup F$. The set of Monadic Second Order formulas, denoted by MSO, is the closure of these atomic formulas by the usual quantifiers \exists, \forall and the logical connectives \land, \lor and \neg .

The equality is the equality over the elements of the domain, but we extend it to sets, since it is definable by a simple formula. The relation $x \in X$ means that the element denoted by x is a member of the set denoted by X. We also use freely \neq and \subseteq over elements and sets since they are easily definable in MSO. We can express by a FO formula the fact to be the root or a leaf:

$$root(s) \equiv \forall x \neg (lchild(x, s) \lor rchild(x, s))$$
$$leaf(s) \equiv \forall x \neg (lchild(s, x) \lor rchild(s, x))$$

One can decide if an MSO formula holds over a term by building an appropriate tree automaton and running it on the term. This yields the following classical theorem.

Theorem 4 (Thatcher and Wright [1]). The model-checking of MSO formulas over terms is solvable by a fixed parameter linear algorithm, the parameter is the sum of the size of the formula and the size of the functional signature on which the terms are defined.

Matroids. A matroid is represented by a structure whose domain is the ground set of elements of the matroid. There is a second-order relation in the structure, denoted by indep(X), which holds when the set X is independent in the matroid. Notice that, since *indep* is a set predicate, we are not in the usual framework

of first-order relational structures. We define the monadic second-order logic structure representing matroids, exactly as for terms, but with the relations =, \in and *indep*. This logic is denoted by MSO_M . We now give some properties definable in this logic. For more details and examples, one may read [7].

The circuits are definable in MSO_M , X is a circuit if and only if it satisfies:

$$circuit(X) \equiv \neg indep(X) \land \forall Y (Y \not\subseteq X \lor X = Y \lor indep(Y))$$

We can also express that a matroid is connected, meaning that every pair of elements is in a circuit, a notion similar to 2-connectivity in graphs:

$$\forall x, y \exists X x \in X \land y \in X \land circuit(X)$$

The axioms defining a matroid in term of circuits, given at the end of Sec. 2.1, are also expressible in MSO_M .

One defines the notion of minor of a matroid by using the restriction presented in Sec.2.1 and an operation of contraction. For any matroid N, one can write a formula ψ_N of MSO_M which is true on a matroid M if and only if Nis a minor of the matroid M (see [7]). Therefore all classes of matroids defined by excluded minors, such as the matroids representable over \mathbb{F}_2 [15], \mathbb{F}_3 [16] or \mathbb{F}_4 [17], are also definable by an MSO_M formula.³

One can express some properties about a graph by a formula over its cycle matroid. For instance, one can check that a graph is Hamiltonian if and only if it has a cycle containing a spanning tree. This can be stated by the next formula, where basis(X) is a formula which holds if and only if X is a basis:

$$\exists C \ circuit(C) \land \exists x \ basis(C \setminus \{x\})$$

In fact, it has been proven in [8] that any sentence about a loopless 3connected graph G in MS_2 can be expressed as a sentence about its cycle matroid in MSO_M . This property can be generalized to any graph, by considering the cycle matroid of $G \uplus K_3$ which is a disjoint union of G and K_3 with all edges between the two graphs.

4.3. From Matroids to Trees

The aim of this subsection is to translate MSO_M formulas over a matroid into MSO formulas over its enhanced tree. The main difficulty is to express the predicate *indep* in MSO. To achieve that, we use Theorem 3 which reduces this property to an easily checkable condition on a signature at each node of the enhanced tree. This can be seen as finding an accepting run of a non deterministic automaton whose states are signatures.

The formula is defined for enhanced trees of width less than t over a field \mathbb{F} of size k. We have to encode in MSO a signature λ of size at most t at each

 $^{^{3}}$ These examples are partial results towards Rota's conjecture, that is to prove that the matroids representable over a finite field can be characterized by excluded minors for any finite field.

node of an enhanced tree. These signatures are represented by the set \vec{X} of set variables X_{λ} indexed by all signatures λ of size at most t. The number of such variables is bounded by $(k+1)^t$, a constant because both the field and the branch-width are fixed.

The relation $X_{\lambda}(s)$ holds if and only if λ is the signature at s. The following formula states that there is one and only one value for the signature at each s.

$$\Omega(\vec{X}) \equiv \forall s \bigvee_{\lambda} \left(X_{\lambda}(s) \bigwedge_{\lambda' \neq \lambda} \neg X_{\lambda'}(s) \right)$$

Remark 3. We could have defined the signature of a set as the union of all the signatures it admits, as we do in Sec. 6. The signature would then be unique, and our construction would correspond to a deterministic automaton. But in this case, we would deal with 2^{k^t} possible signatures, a number still bounded if k and t are fixed, but which is much larger and further decreases the practical interest of the algorithm we provide.

If we want to be more efficient and use less variables, we may encode in binary the value of each element $\lambda_i \in \mathbb{F}$ of a signature λ . We only need $\log(k)t$ variables to do so and it also spares us the formula Ω but it would obfuscate the presentation.

The formula dep(Y) that represents the negation of the relation *indep* is now built in three steps corresponding to the three conditions of Theorem 3.

1. The formula Ψ_1 ensures that the relation R holds at every internal node. It is a conjunction on all possible characteristic matrices N and all signatures λ .

$$\Psi_1(\vec{X}) \equiv \forall s \neg leaf(s) \Rightarrow [\exists s_1 \ s_2 \ lchild(s, s_1) \land rchild(s, s_2) \\ \bigwedge_{\lambda_1, \lambda_2, \lambda, N} \left((label(s) = N \land X_{\lambda_1}(s_1) \land X_{\lambda_2}(s_2) \land X_{\lambda}(s)) \Rightarrow R(N, \lambda, \lambda_1, \lambda_2)) \right]$$

2. We define the formula $\Psi_2(Y, \vec{X})$ which means that a leaf with a signature different from \emptyset is in Y and has a label different from the matrix (0).

$$\Psi_2(Y, \vec{X}) \equiv \forall s \, (leaf(s) \land \neg X_{\varnothing}(s)) \Rightarrow (Y(s) \land label(s) \neq (0))$$

3. $\Psi_3(\vec{X})$ states that the signature at the root is $(0, \ldots, 0)$.

$$\Psi_3(X) \equiv \exists s \, root(s) \land X_{(0,\ldots,0)}(s)$$

Thanks to Theorem 3 we know that the following formula is true on an enhanced tree T of a matroid M if and only if Y is a set of leaves of T in bijection with a dependent set of M.

$$dep(Y) \equiv \exists \vec{X} \ \Omega(\vec{X}) \land \Psi_1(\vec{X}) \land \Psi_2(Y, \vec{X}) \land \Psi_3(\vec{X})$$

The size of the formula dep(Y) is up to a constant factor the size of Ψ_1 which is a conjunction of less than k^{9t^2+3t} terms of constant size plus the size of Ω which is disjunction of k^t terms of size k^t . Therefore, when k and t are fixed, dep is of fixed size.

We now define by induction a formula $F(\phi(\vec{x}))$ of MSO from the formula $\phi(\vec{x}) \in MSO_M$, by relativization to the leaves.

- if $\phi(\vec{x})$ is the relation x = y or $x \in X$, $F(\phi(\vec{x}))$ is the same relation
- if $\phi(\vec{x})$ is the relation indep(X), $F(\phi(\vec{x}))$ is the negation of the formula dep(X) we have just defined
- if $\phi(\vec{x})$ is the formula $\psi(\vec{x}) \wedge \chi(\vec{x})$, $F(\phi(\vec{x}))$ is the formula $F(\psi(\vec{x})) \wedge F(\chi(\vec{x}))$
- if $\phi(\vec{x})$ is the formula $\exists y \psi(y), F(\phi(\vec{x}))$ is the formula $\exists y (leaf(y) \land F(\psi(y)))$
- if $\phi(\vec{x})$ is the formula $\exists Y \psi(Y), F(\phi(\vec{x}))$ is the formula $\exists Y [\forall y (y \in Y \Rightarrow leaf(y)) \land F(\psi(Y))]$

Moreover, for every free first-order variable y and every free second-order variable Y, we take the conjunction of the relativized formula above with:

- leaf(y)
- $\forall y(y \in Y \Rightarrow leaf(y))$

We can now state the main theorem:

Theorem 5. Let M be a \mathbb{F} -matroid of branch-width less than t, T one of its enhanced tree and l the bijection between the leaves of T and the elements of M. Let $\phi(\vec{x})$ be a MSO_M formula with free variables \vec{x} , we have

$$(M, \vec{a}) \models \phi(\vec{x}) \Leftrightarrow (T, l(\vec{a})) \models F(\phi(\vec{x}))$$

Proof. The demonstration is done by induction, every case is trivial except the translation of the predicate *indep* whose correctness is given by Theorem 3. \Box

Suppose we have a formula ϕ of MSO_M and a representable matroid M of branch-width t. We know that we can find a branch-width decomposition of width equal to t in cubic time [14]. Furthermore, we can build from it an enhanced tree of M in cubic time. By Theorem 5, we know that we need only to decide the formula $F(\phi)$ on the enhanced tree to decide ϕ on M, which is done in linear time by Theorem 4. We have, as a corollary, the main result of [8].

Corollary 1 (Hliněný [8]). The model-checking problem of MSO_M formulas is decidable in time $f(t, k, l) \times n^3$ over the set of \mathbb{F} -matroids given by a matrix, where n is the number of elements in the matroid, t is its branch-width, k is the size of \mathbb{F} , l is the size of the formula and f is a computable function. Since we can decide dependence in a represented matroid of bounded branchwidth in linear time by only using one of its enhanced tree, the enhanced trees are a way to describe completely a matroid and then to represent it. Moreover, this representation is compact, since the size of an enhanced tree is $O(t^2 \times n)$, where n is the size of the ground set of the matroid, while the matrix which usually defines it, is of size $O(n^2)$.

5. Extensions and Applications

In this section, we present generalizations of the result of the previous section, by an extension of the model or of the language. As an application, we show that Theorem 5 can be used to solve enumeration problems in a more efficient way.

5.1. Logical extension

Colored matroids. We can work with colored matroids, meaning that we add a fixed number of unary predicates to the language which are interpreted by subsets of the ground set. Theorem 5 still holds for colored matroids except that we now have colored trees, on which the decision problem for MSO is still in linear time.

Let A-CIRCUIT be the problem to decide, given a matroid M and a subset A of its elements, if there is a circuit in which A is included. This problem is interesting, since when |A| = 1 and the matroid is representable over a finite field, a circuit extending A is a minimal solution (for inclusion of the support) of a linear system. If the field is \mathbb{F}_2 , a circuit extending A is a minimal solution (for the pointwise order) of an affine formula. It is an affine variation of the circumscription problem for propositional formulas studied in artificial intelligence [18].

- 1. If |A| = 1 or 2, the problem is decidable in polynomial time. For the particular case of a vector matroid see [19], in general one uses a matroid separation algorithm.
- 2. If |A| = 3, the question is open.
- 3. If |A| = k is fixed and the matroid is a cycle matroid then it is decidable in polynomial time by reduction to the problem of finding k disjoint paths in a graph [20].
- 4. If |A| is unbounded, even if the matroid is only a cycle matroid, the question is NP-complete by reduction from the Hamiltonian Path problem.

This problem is easily expressible in MSO_M over a matroid equipped with a unary second-order predicate A, by the formula $A - Circuit(X) \equiv A \subseteq X \wedge Circuit(X)$. Thus A-CIRCUIT is decidable in polynomial time over representable matroids of branch-width t, while it is a NP-complete problem in general. Counting MSO. The second generalization is to add to the language a fixed number of second-order predicates $Mod_{p,q}(X)$ which mean that X is of size p modulo q. We obtain the logic called $CMSO_M$ for counting monadic secondorder. In this logic, we can express the fact that a set is a circuit of even cardinality, which is not possible in MSO_M . Theorem 5 also holds for $CMSO_M$ except that the translated formula is now in CMSO. This is interesting since the model-checking of CMSO is solvable in linear time over trees [21].

We could also adapt Theorem 5 to MSO_M problems with optimization constraints, that is finding the minimal or maximal size of a set which satisfies a formula. This kind of problem has been introduced in [22] for graphs under the name of EMSO. These problems are solvable in linear time for graphs of bounded tree-width. For instance, using the formula A - Circuit(X), we can find the size of the minimum circuit which extends a set A. When the matroid is binary and |A| = 1, it is equivalent to the problem of finding the minimum weight of a solution of an affine formula, which is NP-complete [23].

5.2. Enumeration

Let us first define enumeration problems and the associated complexity measures. Let A be binary predicate over Σ^* where Σ is finite alphabet. One says that A is *polynomially balanced* when there is a polynomial Q such that if A(x, y)holds then |y| < Q(|x|). We write A(x) for the finite set $\{y \mid A(x, y)\}$. The enumeration problem associated to A, denoted by ENUM·A, consists in computing the function which associates A(x) to x.

An enumeration algorithm does not output the whole set A(x) and stops: it outputs the elements of A(x) one after the other. The measure of complexity, out of the total time to output all elements, is the time between the output of one solution and the next, which is called the *delay*. We say that a problem ENUM·A is solvable by an algorithm in *incremental delay* if, for all inputs x, its delay between the i^{th} and the $i + 1^{\text{th}}$ solutions is polynomial in |x| and i. If its delay is polynomial in |x| only, we say that the algorithm is in *polynomial delay*.

We now present a theorem, which gives algorithms in polynomial delay to solve a lot of problems on matroids. We use it specifically to solve the problem ENUM·A-CIRCUIT over matroids of bounded branch-width representable on finite fields.

Theorem 6 (Courcelle [24]). Let $\phi(X_1, \ldots, X_m)$ be an MSO formula, there exists an enumeration algorithm which given a term T of size n and of depth d enumerate the m-tuples B_1, \ldots, B_m such that $T \models \phi(B_1, \ldots, B_m)$ with a linear delay and a preprocessing time $O(n \times d)$.

The next corollary is a direct consequence of Theorems 5 and 6.

Corollary 2. Let $\phi(X_1, \ldots, X_m)$ be an MSO_M formula, let t be an integer and let \mathbb{F} be a field. There is an algorithm, which given a \mathbb{F} -matroid M of branch-width less than t, enumerates the m-tuples B_1, \ldots, B_m such that $M \models \phi(B_1, \ldots, B_m)$ with a linear delay after a cubic preprocessing time. *Proof.* Let $\phi(X_1, \ldots, X_m)$ be an MSO_M formula, we compute in constant time $F(\phi(X_1, \ldots, X_m))$, the formula for matroids of branch-width at most t given by Theorem 5. Then, given a matroid of branch-width t, we compute its enhanced tree in cubic time. We run the enumeration algorithm given by Theorem 6 on this enhanced tree and the formula $F(\phi(X_1, \ldots, X_m))$. Each time we find a m-tuple satisfying the formula, we output its image by the bijection between the leaves of the enhanced tree and the elements of the matroid. This algorithm gives the solutions of $\phi(X_1, \ldots, X_m)$ with a linear delay and a cubic preprocessing time.

Our example of the previous subsection, the problem A-CIRCUIT, yields the interesting enumeration problem ENUM-A-CIRCUIT. This problem admits an algorithm in incremental delay [10] when |A| = 1 and the matroid has an independence predicate decidable in polynomial time. We would like to have an algorithm for this problem with polynomial delay rather than incremental. The only known result in this vein is for |A| of fixed size and cycle matroids [25].

Corollary 2 can be adapted to MSO_M over colored matroids and thus applied to the formula A - Circuit(X). We obtain an algorithm in linear delay, which solves ENUM-A-CIRCUIT on matroids representable over a finite field and of branch-width t. In addition to its good delay, this algorithm is the first which solves the problem for an unbounded A. Moreover, the time it takes to output all solutions is linear in the number of solutions, while the incremental algorithm of [10] needs a time cubic in this number. Another polynomial delay algorithm for ENUM-A-CIRCUIT on a class of very "dense" representable matroids is also presented in the second chapter of [26].

6. Matroid Operations

In this section, we give two different ways to build matroids by means of some well chosen operations. We then prove that the model-checking of MSO_M is decidable in linear time on these classes of matroids. Definitions and notations are inspired from [8] and are sometimes slightly modified to deal with different matroid grammars.

6.1. Pushout of boundaried matrices

Definition 8 (Boundaried matroid). A pair (M, γ) is called a *t* boundaried matroid if *M* is a matroid and γ is an injective function from [1, t] to *M* whose image is an independent set. The elements of the image of γ are called boundary elements and the others are called internal elements.

The restriction of M to its ground set minus the elements of the boundary is called the internal matroid of (M, γ) . We need an operation \oplus , which associates a matroid $N_1 \oplus N_2$ to two t boundaried matroids N_1 and N_2 . By means of this operation, we try to properly define a set of terms similar to those introduced in [8]. Hereafter, we explain how these terms are related to enhanced trees. The same technique will be used with a different operation in the next section. A t boundaried matrix is a matrix A and an injective function γ from [1, t] to A whose image is an independent set of columns. Boundaried matrices represent boundaried matroids in the obvious way. In fact, we define the operation \oplus on boundaried matrices and not on the boundaried matroids they represent.

We want to define \oplus as the pushout (or amalgam) of two boundaried matrices. It would then generalize the construction of decomposition trees for graphs of bounded branch-width, also obtained by a pushout in the category of graphs. By pushout, we mean an operation such that A_1 and A_2 can be injected in $A_1 \oplus A_2$ by the morphisms i_1 and i_2 respectively and such that $i_1(\gamma_1(j)) = i_2(\gamma_2(j))$ for all j. We present a way to define such a pushout between two vector spaces, which yields an operation on boundaried matrices.

Let (A_1, γ_1) and (A_2, γ_2) be two t boundaried matrices over the same field \mathbb{F} . We see A_i as a set of vectors in the vector space E_i . Let $E_1 \times E_2$ be the direct product of the two vector spaces and let B be its subspace generated by the elements $(\gamma_1(j), -\gamma_2(j))$ for all j.

Definition 9. Let *E* be the quotient space of $(E_1 \times E_2)$ by *B*. We write $(A_1, \gamma_1) \oplus (A_2, \gamma_2)$ the set of vectors in *E* of the form $(a_1, 0)$ with $a_1 \in A_1 \setminus \gamma_1([1, t])$ and $(0, a_2)$ with $a_2 \in A_2 \setminus \gamma_2([1, t])$.

Remark that $(A_1, \gamma_1) \oplus (A_2, \gamma_2)$ defines a (non boundaried) F-matroid. To have a more specific idea of the action of \oplus and give examples, we must explain how to unambiguously represent $(A_1, \gamma_1) \oplus (A_2, \gamma_2)$ by a matrix. Since, once a base is chosen, a set of vectors and a matrix are the same objects, we only have to give an algorithm to build a base of E. We build a base B of E from C and D, the canonical bases of E_1 and E_2 . Let i_1 (respectively i_2) be the injection from E_1 to E (resp. from E_2 to E). Let $B_0 = i_1(C)$ and $B_{j+1} = B_j \cup \{i_2(D_{j+1})\}$ if this set is independent, otherwise $B_{j+1} = B_j$. Let n be the size of C_2 , then Bis B_n , which is by construction a base of E.

Example 6.

$$\begin{pmatrix} 1 & 0 & | & 1 \\ 0 & 1 & | & 1 \end{pmatrix} \oplus \begin{pmatrix} 1 & 0 & | & 1 & 0 \\ 0 & 1 & | & 1 & 0 \\ 0 & 1 & | & 1 & 1 \end{pmatrix} = \begin{pmatrix} 1 & 1 & 0 & | & 1 & 1 \\ 0 & 0 & -1 \end{pmatrix}$$
$$\begin{pmatrix} 1 & 0 & | & 1 & | & 1 \\ 0 & 1 & | & 1 & 1 \end{pmatrix} \oplus \begin{pmatrix} 1 & 0 & | & 2 & 0 \\ 0 & 1 & | & 1 & 0 \\ 0 & 1 & | & 1 & 1 \end{pmatrix} = \begin{pmatrix} 1 & 2 & 0 & | & 1 & 1 \\ 0 & 0 & -1 \end{pmatrix}$$

The matrices of the example can be seen as defined over \mathbb{F}_3 or any larger field. The boundary elements are the two first columns of the matrices, separated from the others by the symbol | for clarity. The image of the canonical base of E_1 in E is $\{e_1, e_2\}$ and the image of E_2 is $\{e_3, e_4, e_5\}$. By identification of the first and second columns, we have $e_1 = e_3$ and $e_2 = e_4 + e_5$. The basis built by the algorithm is thus $\{e_1, e_2, e_4\}$.

The column $(1,1,1)^t$ of the second matrix in the left hand side of the first equation is represented in the right hand side by $(1,1,0)^t$. Indeed, once injected

in E, this vector is equal to $e_3 + e_4 + e_5$ which is equal to $e_1 + e_2$, the sum of the two first vectors of the base we have built.

Notice that the columns 1 and 2 of the result in the first equation form a dependent set but not in the result of the second, thus the two matrices obtained represent distinct matroids. Yet the matrices we combine by \oplus , although different, represent the same matroid in both equations.

Example 6 shows that \oplus cannot be seen as an operation on matroids because the result depends on the way the matroids are represented. We could also make this kind of construction by representing matroids by projective spaces, as it is done in [8]. Unfortunately, we would define essentially the same operation, which would still be defined over the projective spaces and not the matroids. Nevertheless, if we restrict \oplus to matrices over \mathbb{F}_2 , it properly defines an operation on the matroids they represent.

Proposition 3. Let (M_1, γ_1) and (M_2, γ_2) be two boundaried \mathbb{F}_2 -matroids. For all matrices A_1 and A_2 which represents these matroids, the matroid represented by $A_1 \oplus A_2$ is the same.

Proof. We are going to show that the fact to be a circuit of $A_1 \oplus A_2$ depends only on M_1 and M_2 . Since a matroid is entirely determined by its set of circuits, it will prove the proposition.

A circuit of $A_1 \oplus A_2$ is the union of internal elements of A_1 and A_2 denoted by X and Y such that $\sum_{x \in X} (x, 0) + \sum_{y \in Y} (0, y) \in \left\langle \{(\gamma_1(j), -\gamma_2(j))\}_{j \leq t} \right\rangle$ and $X \cup Y$

is minimal for this property. Equivalently, there is a set $S \subseteq [1, t]$ such that the two following relation hold:

• $\sum_{x \in X} x + \sum_{i \in S} \gamma_1(i) = 0$ • $\sum_{y \in Y} y + \sum_{i \in S} \gamma_2(i) = 0$

This is true because, the matrices A_1 and A_2 are defined over \mathbb{F}_2 , therefore all coefficients different from zero have to be one. It is equivalent to: $X \cup \gamma_1(S)$ is a circuit of A_1 , thus of M_1 and $Y \cup \gamma_2(S)$ is a circuit of A_2 thus of M_2

Behind this proof is hidden the notion of the signature of a set in a boundaried matroid that we are going to use afterwards. We now want to build matroids from successive applications of the operation \oplus .

Definition 10. Let A be a matrix and let γ_i^A for i = 1, 2, 3 be three injective functions from $[1, t_i]$ to the columns of A. If the sets $\gamma_i^A([1, t_i])$ are independent and form a partition of the columns of A, then $(A, \{\gamma_i^A\}_{i=1,2,3})$ is called a 3-partitioned matrix.

Let M be a matroid and let γ_i^M for i = 1, 2, 3 be three injective functions from $[1, t_i]$ to the ground set of M. If the sets $\gamma_i^M([1, t_i])$ are independent and form a partition of the columns of M, then $(M, \{\gamma_i^M\}_{i=1,2,3})$ is called a 3-partitioned matroid.

The characteristic matrices used to build the enhanced trees may be seen as 3-partitioned matrices. From \oplus and A a 3-partitioned matrix we define an operator \odot_A which associates a boundaried matrix to two boundaried matrices. It is defined by two successive uses of \oplus on the boundaries γ_1^A and γ_2^A .

Definition 11. Let $\overline{A_1} = (A_1, \gamma_1)$ and $\overline{A_2} = (A_2, \gamma_2)$ be respectively a t_1 and a t_2 boundaried matrix and let A be a 3-partitioned matrix. We call $\overline{A_1} \odot_A \overline{A_2}$ the t_3 boundaried matrix defined by $(\overline{A_1} \oplus (A, \gamma_1^A), \gamma_2^A) \oplus \overline{A_2}$ with boundary γ_3^A .

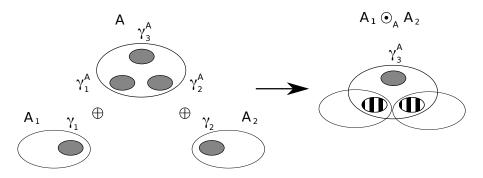


Figure 4: Representation of the operation \odot , boundaries represented in grey and removed parts hatched

The operation \oplus is "associative" meaning that $\overline{A_1} \odot_A \overline{A_2}$ can also be defined by $\overline{A_1} \oplus ((A, \gamma_2^A) \oplus \overline{A_2}, \gamma_1^A)$ with boundary γ_3^A .

Let Υ be the set containing the two following 1-boundaried matrices:

- Υ_0 is the matrix $\begin{pmatrix} 1 & 0 \\ 0 & 1 \end{pmatrix}$.
- Υ_1 is the matrix $\begin{pmatrix} 1 & 1 \end{pmatrix}$.

Definition 12. Let $\mathcal{M}_t^{\mathbb{F}}$ be the set of terms which are inductively defined by:

- An element of Υ is a term of $\mathcal{M}_t^{\mathbb{F}}$.
- Let T_1 and T_2 be two terms of value A_1 and A_2 which are a t_1 and a t_2 boundaried matrix. Let A be a 3-partitioned matrix, its three parts being of cardinality t_1 , t_2 and t_3 , all less than or equal to t. Then $A_1 \odot_A A_2$ is a term of $\mathcal{M}_t^{\mathbb{F}}$ whose value is a t_3 boundaried matrix.

The value of a term of $\mathcal{M}_t^{\mathbb{F}}$ is a matrix with a boundary. We will not distinguish a term from its value and the matroid it represents when we remove the boundary. To study the matroids represented by these terms, we now need to define the signature of a set X in exactly the same way as for enhanced trees.

Definition 13. Let T be a term of $\mathcal{M}_t^{\mathbb{F}}$ and let (A, γ^A) the boundaried matrix defined by T. We write l for the size of the boundary of A. Let X be a subset of

internal elements of A. We say that X admits the signature $\lambda = (\lambda_1, \dots, \lambda_l)$ in T if there is a nontrivial linear combination of its elements equal to $\sum_{i \leq l} \lambda_i \gamma^A(i)$.

The set X always admits the signature \varnothing .

We now show that the signatures in a term of $\mathcal{M}_t^{\mathbb{F}}$ satisfy the relation R given in Definition 6. To this aim, we prove two lemmas similar to Lemmas 1 and 2 in which we use the following notations:

- Let T be a term of $\mathcal{M}_t^{\mathbb{F}}$ equal to $T_1 \odot_A T_2$, where A is a 3-partitioned matrices.
- The terms T_1 , T_2 and T represent the t_1 , t_2 and t_3 boundaried matrices $(N_1, \gamma_1), (N_2, \gamma_2)$ and (N, γ_3) .
- Let E_1 , E_2 and E_3 be the vector spaces generated by the columns of N_1 , N_2 and A.
- Let V be the vector space $E_1 \times E_2 \times E_3$.
- Let B be $\langle \{(\gamma_1(j), 0, 0) (0, 0, \gamma_1^A(j))\} \rangle$ and C be $\langle \{(0, \gamma_2(j), 0) (0, 0, \gamma_2^A(j))\} \rangle$.
- Let E be the quotient of V by B and then by C, it is the vector space which is used to define (N, γ_3) .
- Let ϕ_1 , ϕ_2 and ϕ_3 be the injection of E_1 , E_2 and E_3 in E.

Lemma 4. Let X_1 and X_2 be two sets of internal elements of N_1 and N_2 . If X_1 admits μ in T_1 , X_2 admits δ in T_2 and $R(A, \lambda, \mu, \delta)$ holds then $X = X_1 \cup X_2$ admits λ in T.

Proof. By definition of the signature, we know that a nontrivial combination of internal elements of X_1 (respectively of X_2) is equal to $\sum_{1 \le i \le t_1} \mu_i \gamma_1(i)$ (re-

spectively to $\sum_{1 \le j \le t_2} \delta_j \gamma_2(j)$). Therefore, there is a combination of elements of

 $X_1 \cup X_2$ seen as elements of E which we write v and which satisfies:

$$v = \phi_1 \left(\sum_{1 \le i \le t_1} \mu_i \gamma_1(i) \right) + \phi_2 \left(\sum_{1 \le j \le t_2} \delta_j \gamma_2(j) \right)$$

Since $\phi_1(\gamma_1(i)) = \phi_3(\gamma_1^A(i))$ and $\phi_2(\gamma_2(i)) = \phi_3(\gamma_2^A(i))$ for all i,

$$v = \phi_3 \left(\sum_{1 \le i \le t_1} \mu_i \gamma_1^A(i) \right) + \phi_3 \left(\sum_{1 \le j \le t_2} \delta_j \gamma_2^A(j) \right)$$

Moreover, ϕ_3 is a linear function, therefore we have:

$$v = \phi_3 \left(\sum_{1 \le i \le t_1} \mu_i \gamma_1^A(i) + \sum_{1 \le j \le t_2} \delta_j \gamma_2^A(j) \right)$$

Because $R(A, \lambda, \mu, \delta)$ holds, we have the equality

$$\sum_{1 \le k \le t_3} \lambda_k \gamma_3^A(k) = \sum_{1 \le i \le t_1} \mu_i \gamma_1^A(i) + \sum_{1 \le j \le t_2} \delta_j \gamma_2^A(j)$$

This equality yields

$$v = \phi_3\left(\sum_{1 \le k \le t_3} \lambda_k \gamma_3^A(k)\right) = \sum_{1 \le k \le t_3} \lambda_k \gamma_3(k)$$

It means that $X = X_1 \cup X_2$ admits the signature λ in T, since γ_3 is the boundary of N.

Lemma 5. Let X_1 and X_2 be two sets of internal elements of N_1 and N_2 . If $X = X_1 \cup X_2$ admits λ in T, then there are two signatures μ and δ such that $R(A, \lambda, \mu, \delta)$ holds, X_1 admits μ in T_1 and X_2 admits δ in T_2 .

Proof. Since X admits λ in T, there is a linear combination of elements of X equal to $\phi_3\left(\sum_{1 \le k \le t_3} \lambda_k \gamma_3(k)\right)$. It is equivalent to say that we have the following

equality in \vec{V} :

$$(v_1, 0, 0) + (0, v_2, 0) + (b_1, 0, b_2) + (0, c_1, c_2) = \sum_{1 \le k \le t_3} (0, 0, \lambda_k \gamma_3^A(k)), \quad (2)$$

where $(v_1, 0, 0)$ is a combination of elements of X_1 injected in V, $(0, v_2, 0)$ is a combination of elements of X_2 injected in V, $(b_1, 0, b_2) \in B$ and $(0, c_1, c_2) \in C$. Since $(b_1, 0, b_2)$ is in B, there is a signature μ such that it is equal to:

$$\sum_{1 \le i \le t_1} (\mu_i \gamma_1(i), 0, -\mu_i \gamma_1^A(i))$$

In the same way, there is a signature δ such that $(0, c_1, c_2)$ is equal to:

$$\sum_{\leq j \leq t_2} (0, \delta_j \gamma_1(j), -\delta_i \gamma_1^A(j))$$

Equation 2 implies that $v_1 = -b_1$ and $v_2 = -c_1$, therefore X_1 is of signature μ in T_1 and X_2 is of signature δ in T_2 . We also deduce from Equation 2:

$$b_2 + c_2 = \sum_{1 \le k \le t_3} (0, 0, \lambda_k \gamma_3^A(k))$$

Therefore $R(A, \lambda, \mu, \delta)$ holds.

By means of these two lemmas, we can prove that enhanced trees of width t and $\mathcal{M}_t^{\mathbb{F}}$ are the same object. Let g be the after defined bijection between the enhanced trees of width t and $\mathcal{M}_t^{\mathbb{F}}$. Let T be an enhanced tree, one replaces A on each internal node by \odot_A (a characteristic matrix is a 3-partitioned matrix). The images of the leaves labeled (0) and (1) are the constants Υ_0 and Υ_1 respectively.

Theorem 7. Let M be a \mathbb{F} -matroid, then T is one of its enhanced tree of width t if and only if M is the value of the term g(T).

Proof. One can prove a theorem of characterization of dependent sets by the signatures on the terms of $\mathcal{M}_t^{\mathbb{F}}$ identical to Theorem 3, using Lemmas 4 and 5. Therefore T and g(T) define the same matroid.

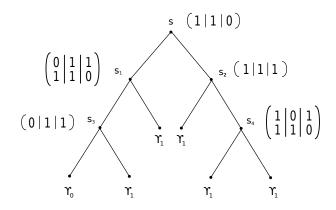


Figure 5: The term associated to the enhanced tree of Fig. 3

Example 7. We give here the matrices, with their boundary on the left side, which are constructed when evaluating the term of Fig. 5

$$M_{s_3} = \begin{pmatrix} 0 \\ 1 \\ 0 \\ 0 \\ 1 \end{pmatrix} \begin{pmatrix} 1 & 0 \\ 0 & 1 \end{pmatrix} \qquad M_{s_4} = \begin{pmatrix} 1 \\ 0 \\ 1 \\ 1 \end{pmatrix} \begin{pmatrix} 1 & 0 \\ 1 & 1 \end{pmatrix}$$
$$M_{s_1} = \begin{pmatrix} 0 \\ 0 \\ 1 \\ 1 \\ 1 \end{pmatrix} \begin{pmatrix} 0 & 1 & 1 \\ 1 & 0 \\ 1 \\ 1 \\ 1 \end{pmatrix} \qquad M_{s_2} = \begin{pmatrix} 1 \\ 0 \\ 1 \\ 1 \\ 1 \\ 1 \end{pmatrix}$$
$$M_{s_2} = \begin{pmatrix} 1 \\ 0 \\ 1 \\ 1 \\ 1 \\ 1 \end{pmatrix}$$

The matrix M_s represents the same matroid as the matrix X of Fig. 2 which was used to find an enhanced tree and then a term as explained in the proof of the previous theorem.

6.2. Series and parallel connections

In this subsection we consider two of the most simple operations on matroids, called the series and parallel connections. They extend well-known graph operations, which are used to characterize the graphs of tree-width 2 [27]. By means of these operations, we describe a class of matroids, which are not all representable, using the methods introduced in the previous subsection. The following definition and theorem are taken from [11].

Definition 14. Let M_1 and M_2 be two 1 boundaried matroids of ground set S_1 and S_2 . Their respective boundaries are $\{p_1\}$ and $\{p_2\}$. We denote by $\mathcal{C}(M)$ the collection of circuits of the matroid M. Let E be the set $S_1 \cup S_2 \cup \{p\} \setminus \{p_1, p_2\}$. We define two collections of subsets of E:

$$C_{S} = \begin{cases} \mathcal{C}(M_{1} \setminus \{p_{1}\}) \cup \mathcal{C}(M_{2} \setminus \{p_{2}\}) \\ \cup \{C_{1} \setminus \{p_{1}\} \cup C_{2} \setminus \{p_{2}\} \cup \{p\} \mid p_{i} \in C_{i} \in \mathcal{C}(M_{i})\} \end{cases}$$
$$C_{P} = \begin{cases} \mathcal{C}(M_{1} \setminus \{p_{1}\}) \cup \mathcal{C}(M_{2} \setminus \{p_{2}\}) \\ \cup_{i=1,2} \quad \{C_{i} \setminus \{p_{i}\} \cup \{p\} \mid p_{i} \in C_{i} \in \mathcal{C}(M_{i})\} \\ \cup \{C_{1} \setminus \{p_{1}\} \cup C_{2} \setminus \{p_{2}\} \mid p_{i} \in C_{i} \in \mathcal{C}(M_{i})\} \end{cases}$$

Theorem 8. The sets C_S and C_P are collections of circuits of a matroid on E.

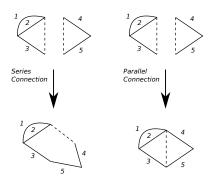


Figure 6: Example of series and parallel connections over graphs with boundaries represented by a dotted line

The matroid defined by C_P is called the parallel connection of M_1 and M_2 while the one defined by C_S is the series connection of M_1 and M_2 .

Definition 15. We write $M_1 \oplus_p M_2$ for the parallel connection of M_1 and M_2 restricted to the ground set $E \setminus \{p\}$.

The operator \oplus_p is known under the name of 2 sum (see [11]). We could also consider an operator \oplus_s , but it is only the direct sum of two matroids and it will not enlarge the class of matroids we are about to define. We now consider the operation \odot defined as in Definition 11, except that \oplus is replaced by \oplus_p .

Definition 16. Let \mathcal{L}_k be the set of 1 boundaried matroids of size at most k and let \mathcal{M} be the set of 3-partitioned matroids of size 3. We write \mathcal{T}_k for the set of terms $T(\mathcal{L}_k, \mathcal{M})$.

A term of \mathcal{T}_k has for value a 1 boundaried matroid. Remark that there are only 6 different matroids of size 3 up to isomorphism (see the proof of Lemma 6). Notice also that the class of boundaried matroids of size k closed by the series parallel operation is strictly larger than \mathcal{T}_k . Indeed, when one builds a term, the position of the boundary is imposed. It could be interesting to extend the result of this section to this broader class.

A term of \mathcal{T}_k can have a non representable matroid for value, since the constants at the leaves are arbitrary matroids. Therefore the matroids represented by elements of \mathcal{T}_k and elements of $\mathcal{M}_t^{\mathbb{F}}$ are different. Nevertheless there is a relation between the operations \oplus_p and \oplus as illustrated by the next proposition.

Proposition 4. Let M_1 (resp. M_2) be a matroid of boundary $\{p_1\}$ (resp. $\{p_2\}$) represented by the sets of vectors A_1 (resp. A_2). Then $A_1 \oplus A_2$ represents the matroid $M_1 \oplus_p M_2$.

Proof. We prove that the dependent sets of $A_1 \oplus A_2$ are the same as the dependent sets of $M_1 \oplus_p M_2$. In fact, we only show that a dependent set D of $M_1 \oplus_p M_2$ is a dependent set of $A_1 \oplus A_2$. The converse is easy and left to the reader. By the definition of \oplus_p , the dependent set D can be of two different kinds. It may be the image of a dependent set of $M_1 \setminus \{p_1\}$ or $M_2 \setminus \{p_2\}$, it is then trivially a dependent set of $A_1 \oplus A_2$.

Assume now that $D = D_1 \setminus \{p_1\} \cup D_2 \setminus \{p_2\}$, where D_1 is a dependent set of M_1 containing $\{p_1\}$ and D_2 a dependent set of M_2 containing $\{p_2\}$. Since M_1 and M_2 are represented by A_1 and A_2 , we have the following linear dependence relations of their columns in bijection with D_1 and D_2 :

$$\lambda_1 p_1 + \sum \alpha_i A_1^i = 0$$
 and $\lambda_2 p_2 + \sum \beta_i A_2^i = 0$

By linear combination of the two previous equalities we get:

$$\lambda_1(p_1 - p_2) + \sum \alpha_i A_1^i + \sum -\lambda_1 \lambda_2^{-1} \beta_i A_2^i = 0$$

In $A_1 \oplus A_2$, we have $p_1 = p_2$ therefore, the equation becomes:

$$\sum \alpha_i A_1^i + \sum -\lambda_1 \lambda_2^{-1} \beta_i A_2^i = 0$$

This last equation proves that D is dependent in $A_1 \oplus A_2$.

It seems that the previous lemma would fail for generalizations of \oplus_p to a boundary larger than one. Indeed, \oplus is not an operation on matroids as seen in Example 6 with a boundary of size two. In fact, one of the natural generalizations of \oplus_p to boundary of size k is the k sum (see [11]) which is defined on binary matroids only.

Corollary 3. A matroid defined by a term of \mathcal{T}_k whose constants are \mathbb{F} -matroids is an \mathbb{F} -matroid of branch-width at most k.

Proof. By structural induction on the terms of \mathcal{T}_k whose constants are \mathbb{F} -matroids. The constants are matroids of size k because they are in \mathcal{T}_k and they are representable by hypothesis, hence they are of branch-width at most k. Assume now that $T = T_1 \odot_M T_2$, where the values of T_1 and T_2 are matroid of branch-width krepresented by A_1 and A_2 respectively. All matroids of size 3 are cycle matroids and hence are representable in any field. Therefore M is represented by the 3-partitioned matrix A over \mathbb{F} . Using the previous proposition, we have that $A_1 \odot_A A_2$ represents the same boundaried matroid as $T = T_1 \odot_M T_2$. Finally, Theorem 7 proves that $A_1 \odot_A A_2$ is of branch-width k, which completes the proof.

We now define a very general notion of signature to use the previously introduced technique and illustrate it in this setting. A signature describes which sets of elements of the boundary make a set of internal elements dependent. Notice that, contrary to the representable matroid case, the signature of a set is unique. We could use this notion of signature for other operations than \bigoplus_p , over matroids of boundary bigger than 1.

Definition 17 (Signature). Let T be a term whose value is a boundaried matroid M and let X be a set of internal elements of M. The signature of the set X in T is the set of all the subsets S of the boundary such that $X \cup S$ is a dependent set in M.

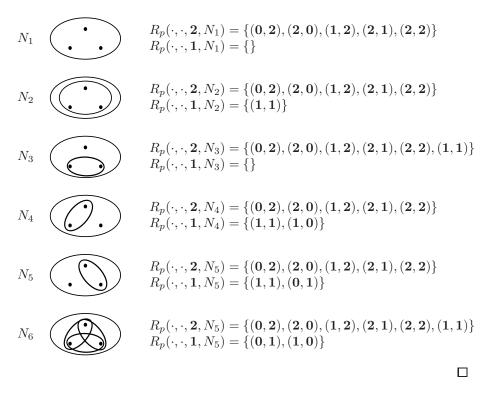
In general, if the boundary is of size s, there are less than 2^{2^s} signatures. In our setting, the term is in \mathcal{T}_k , thus there is only one boundary element denoted by 1. We have only three different signatures:

- 1. if X is dependent then it is of signature $\{\{\}, \{1\}\}\$ that we denote by **2**
- 2. if X is dependent only when we add the boundary element then it is of signature $\{\{1\}\}$ which we denote by **1**
- 3. if X is independent even with the boundary element then it is of signature \emptyset which we denote by **0**

Note that an empty set is of signature $\mathbf{0}$, because the boundary is an independent set. We now prove in this context a result similar to Lemma 1. We will not need an equivalent of Lemma 2, since here the signatures are unique.

Lemma 6. There is a relation $R_p(\mu, \delta, \lambda, N)$, where the first three arguments are signatures and N is a 3-partitioned matroid of size 3, such that the following holds. Let $T = T_1 \odot_N T_2$ be a term of \mathcal{T}_k , let X_1 and X_2 be sets of internal elements of the boundaried matroids represented by respectively T_1 and T_2 . If the set X_1 is of signature μ in T_1 , the set X_2 is of signature δ in T_2 and $R_p(\mu, \delta, \lambda, N)$ holds, then the set $X_1 \cup X_2$ is of signature λ in T.

Proof. There are six 3-partitioned matroids of size 3, which we denote by N_i for $i = 1, \ldots, 6$. We represent each of them by three points in an ellipse. The bottom left point is $\gamma_1^{N_i}(1)$, the bottom right one is $\gamma_2^{N_i}(1)$ and the top one is $\gamma_3^{N_i}(1)$. The smaller ellipses enclosing points represent the circuits of the matroid. We give here the value of the relation R_p for each N_i . One may then easily check that the proposition holds.



We give in the proof the value of the relation R_p which plays the same role as R in Lemma 1. The precise value of R_p is not important for the proof: what matters is that it only depends on μ , δ , λ and N, but not on X_1 , X_2 or T.

A close examination of the operations \odot_{N_i} in the previous proof shows that we already know three of them:

- $M_1 \odot_{N_1} M_2$ is the matroid given by the direct sum of M_1 and M_2 with boundary $\gamma_3^{N_1}$.
- $M_1 \odot_{N_2} M_2$ is the matroid given by the series connection of M_1 and M_2 with boundary $\gamma_3^{N_2}$.
- $M_1 \odot_{N_6} M_2$ is the matroid given by the parallel connection of M_1 and M_2 with boundary $\gamma_3^{N_6}$.

Observe that a leaf of a term of \mathcal{T}_k represents a matroid of size less than k, while a leaf of a term in $\mathcal{M}_t^{\mathbb{F}}$ represents one element of the matroid it defines. To use our method on terms of \mathcal{T}_k , it is convenient to modify them. At each leaf labeled by an abstract 1 boundaried matroid M, we root a binary tree with as many leaves as internal elements in M. We denote by \mathcal{T}_k , the sets of terms of \mathcal{T}_k transformed in this way. We now have a bijection between the leaves of a term of \mathcal{T}_k and the elements of the matroid it represents.

Theorem 9 (Characterization of dependence). Let T be a term of $\tilde{\mathcal{T}}_k$ which represents the matroid M and let X be a set of elements of M. The set X is dependent if and only if there exists a signature λ_s at each node s of T seen as a labeled tree:

- 1. if s_1 and s_2 are the children of s of label \odot_N then $R_p(\lambda_{s_1}, \lambda_{s_2}, \lambda_s, N)$
- 2. if s is labeled by an abstract boundaried matroid N, then $X \cap N$ is a set of signature λ_s in N
- 3. the signature at the root is 2

Proof. Let us remark that the set X is dependent in M if its signature contains the set $\{\}$, i.e. if it is **2**. We thus have to prove by induction on T that λ_s is the signature of X in T_s . The base case is given by the condition 2, while Lemma 6 and condition 1 allow us to prove the induction step.

The function F we use in the next theorem is the same as in Section 4. It associates a formula of MSO to a formula of MSO_M by relativization to the leaves and the use of a formula dep, whose new definition is given in the proof of the next theorem.

Theorem 10. There exists a mapping F such that if T is a term of \mathcal{T}_k which represents the matroid M and if f is the bijection between the leaves of T and the elements of M then $M \models \phi(\vec{a}) \Leftrightarrow T \models F(\phi(f(\vec{a})))$.

Proof. The demonstration is done by the construction of a formula dep(Y) satisfying the conditions of the characterization theorem. We use the formulas defined in the proof of Theorem 5, condition 1 is implemented by the formula Ψ_1 except that R is now the relation R_p . In Ψ_3 , we replace $X_{(0,...,0)}$ by X_2 to satisfy condition 3.

Let $Q(S, N, \lambda)$ be the relation which is true if and only if S is a subset of the boundaried matroid N of signature λ . Recall that the set of signatures λ_s is represented by a set of second-order variables \vec{X} . To enforce condition 2, we define a formula $\Psi_4(X, \vec{X}, s)$. It is true if and only if each internal node s of signature λ is labeled by a boundaried matroid N and λ is indeed the signature of the intersection of Y with N. We write $Y \cap N = S$ for the fact that the elements of Y which are leaves of a subtree rooted in a node labeled by the boundaried matroid N form the subset S of N. One may check that it is expressible by a MSO formula.

$$\Psi_2(Y, \vec{X}, s) = \bigwedge_{(N, S \subseteq N), \lambda} (label(s) = N \land X_\lambda(s) \land Y \cap N = S) \Rightarrow Q(S, N, \lambda)$$

This formula is a conjunction on all boundaried matroids N of size k and their subsets, which are in number bounded by 2^{2^k} , and on the three possible signatures. We define the formula dep of size $O(2^{2^k})$:

$$dep(Y) \equiv \exists \vec{X} \,\Omega(\vec{X}) \wedge \Psi_1(\vec{X}) \wedge \Psi_2(Y,\vec{X}) \wedge \Psi_3(\vec{X})$$

The characterization theorem proves that the formula dep is correct and the theorem is then obtained by a simple induction on the formula.

Corollary 4. The model-checking problem of MSO_M over the set of matroids given by a term of \mathcal{T}_k is decidable in time $f(k, l) \times n$, where n is the number of elements of the matroid, l is the size of the formula and f is a computable function.

7. Conclusion

In this article, we have studied the representable matroids of bounded branchwidth. We have given a new proof of the fact that model-checking of MSO_M over them can be done in polynomial time (linear if a suitable representation is given). Moreover we have linked together the notion of enhanced tree, adapted from the branch decomposition, and the terms of $\mathcal{M}_t^{\mathbb{F}}$. In both cases, we use the same tools, namely the relation R and the characterization of dependent sets through signatures and R.

We have also introduced the set of terms \mathcal{T}_k , which represent matroids different from $\mathcal{M}_t^{\mathbb{F}}$. We have then used the exact same method with signatures and a relation R_p to characterize the dependent sets in a matroid represented by a term of $\mathcal{M}_t^{\mathbb{F}}$. In fact, we could use this method on any term built from an operation $M_1 \oplus M_2$, such that M_1 and M_2 are restrictions of $M_1 \oplus M_2$. In other words, the operation has to be derived from an amalgam (or push-out) over a class of matroids.

One natural generalization to our construction, would be to lift the condition that the boundaries are independent sets and thus build more terms from \oplus . But it does not seem that we can obtain more matroids in this way. In the other hand, if we want to extend the operation of parallel connection to a boundary of any size, the properties of the boundary play a big role. There are thus two natural open questions:

- How to generalize the class \mathcal{T}_k by allowing boundaries of size larger than one?
- Is it possible to design a matroid grammar which unifies both classes presented in this paper (and possibly more)?

References

- J. Thatcher, J. Wright, Generalized finite automata theory with an application to a decision problem of second-order logic, Theory of Computing Systems 2 (1) (1968) 57–81.
- [2] B. Courcelle, Graph rewriting: An algebraic and logic approach, in: Handbook of Theoretical Computer Science, Volume B: Formal Models and Sematics (B), 1991, pp. 193–242.

- [3] M. Grohe, Logic, graphs, and algorithms, in: Logic and Automata: History and Perspectives, Amsterdam Univ Pr, 2008, pp. 357–422.
- [4] P. Hliněný, S. Oum, D. Seese, G. Gottlob, Width parameters beyond treewidth and their applications, The Computer Journal 51 (3) (2008) 326.
- [5] I. Hicks, N. McMurray Jr, The branchwidth of graphs and their cycle matroids, Journal of Combinatorial Theory, Series B 97 (5) (2007) 681–692.
- [6] F. Mazoit, S. Thomassé, Branchwidth of graphic matroids., Surveys in combinatorics 346 (2007) 275–286.
- [7] P. Hliněný, On matroid properties definable in the MSO logic, Mathematical Foundations of Computer Science (2003) 470–479.
- [8] P. Hliněný, Branch-width, parse trees, and monadic second-order logic for matroids, Journal of Combinatorial Theory, Series B 96 (3) (2006) 325–351.
- [9] D. Král', Decomposition Width of Matroids, International Conference on Automata, Languages and Programming (2010) 55–66.
- [10] L. Khachiyan, E. Boros, K. Elbassioni, V. Gurvich, K. Makino, On the complexity of some enumeration problems for matroids, SIAM Journal on Discrete Mathematics 19 (4) (2005) 966–984.
- [11] J. Oxley, Matroid Theory, Oxford University Press, 1992.
- [12] S. Iwata, L. Fleischer, S. Fujishige, A combinatorial strongly polynomial algorithm for minimizing submodular functions, Journal of the ACM 48 (4) (2001) 761–777.
- [13] S. Oum, P. Seymour, Approximating clique-width and branch-width, Journal of Combinatorial Theory, Series B 96 (4) (2006) 514–528.
- [14] P. Hliněný, S. Oum, Finding Branch-Decompositions and Rank-Decompositions, SIAM Journal on Computing 38 (2008) 1012.
- [15] W. Tutte, A homotopy theorem for matroids, I, Transactions of the American Mathematical Society 88 (1) (1958) 144–160.
- [16] P. Seymour, Matroid representation over GF (3), Journal of Combinatorial Theory, Series B 26 (2) (1979) 159–173.
- [17] J. Geelen, A. Gerards, A. Kapoor, The Excluded Minors for GF (4)-Representable Matroids, Journal of Combinatorial Theory, Series B 79 (2) (2000) 247–299.
- [18] J. McCarthy, Circumscription-a form of non-monotonic reasoning, Artificial intelligence 13 (1-2) (1980) 27–39.

- [19] A. Durand, M. Hermann, The inference problem for propositional circumscription of affine formulas is coNP-complete, Annual Symposium on Theoretical Aspects of Computer Science (2003) 451–462.
- [20] N. Robertson, P. Seymour, Graph minors. XIII. The disjoint paths problem, Journal of Combinatorial Theory, Series B 63 (1) (1995) 65–110.
- [21] B. Courcelle, The monadic second-order logic of graphs. III: Treedecompositions, minors and complexity issues, Informatique théorique et applications 26 (3) (1992) 257–286.
- [22] S. Arnborg, J. Lagergren, D. Seese, Easy problems for tree-decomposable graphs, Journal of Algorithms 12 (2) (1991) 308–340.
- [23] E. Berlekamp, R. McEliece, H. Van Tilborg, On the inherent intractability of certain coding problems, IEEE Transactions on Information Theory 24 (3) (1978) 384–386.
- [24] B. Courcelle, Linear delay enumeration and monadic second-order logic, Discrete Applied Mathematics 157 (12) (2009) 2675–2700.
- [25] R. Read, R. Tarjan, Bounds on backtrack algorithms for listing cycles, paths, and spanning trees, Networks 5 (3) (1975) 237–252.
- [26] Y. Strozecki, Enumeration complexity and matroid decomposition, Ph.D. thesis, Université Paris Diderot - Paris 7 (2010).
- [27] H. Bodlaender, A partial k-arboretum of graphs with bounded treewidth, Theoretical Computer Science 209 (1-2) (1998) 1–45.