Multi-Agent Model Predictive Control: A Survey

R.R. Negenborn*, B. De Schutter, J. Hellendoorn
Delft Center for Systems and Control,
Delft University of Technology
Mekelweg 2, 2628 CD Delft, The Netherlands
* corresponding author, e-mail: r.negenborn@dcsc.tudelft.nl

Technical report 04-010

May 30, 2018

Abstract

In this report we define characteristic control design elements and show how conventional single-agent MPC implements these. We survey recent literature on multi-agent MPC and discuss how this literature deals with decomposition, problem assignment, and cooperation.

1 Introduction

Already back in 1978, Sandell *et al.* [22] surveyed a wide range of alternative methods for decentralized control. They find that a good combination of engineering judgment and analysis can be used to define in a reasonable way an adhoc control structure for a dynamic system. They conclude that methodologies are needed that present a designer with several good control structure candidates for further consideration.

In this report we look at how research since 1978 has advanced distributed control. We consider the control of large-scale systems like power networks, traffic networks, digital communication networks, flexible manufacturing networks, ecological systems, etc. In particular, we survey some of the literature on Model Predictive Control (MPC) in distributed settings. We will refer to this as *Multi-Agent Model Predictive Control*. We are interested in the control design methods that have been developed so far.

The structure of this reported is as follows. In order to classify and find structure in the literature on multi-agent MPC, in Section 2 we first consider control methodologies in general. Control methodologies involve different kinds of models. Depending on the actual models chosen, different issues rise that have to be considered. In Section 3 we focus on Model Predictive Control (MPC). We explain the general idea behind MPC and characterize the MPC framework in terms of the models of Section 2. As it turns out, the standard MPC framework may be seen as single-agent MPC. In Section 4 we move on to the discussion of multiagent MPC. We refer to multi-agent MPC as a general term for methods that apply the MPC strategy using multiple agents to control a system. Important aspects of multi-agent MPC are the way in which a system is decomposed into subsystems (centralized, decentralized, hierarchical), the way in which control problems are formulated on these decomposed systems (centralized, decentralized, hierarchical), and the way in which agents communicate with one another in order to solve these control problems. We describe how recent literature on multi-agent MPC implements these issues. Finally, we end this report with open issues and concluding remarks in Section 5.

2 Control Methodologies

In this section we consider different types of concepts that play a role in general control methodologies. We consider the underlying task of control problems, system models that may be used for control, control problem models formulating a control problem, and agent architectures useful in solving control problems.

2.1 Control Task

In a control context, typically a system is supposed to behave in a certain way. It should accomplish some task, which may involve reaching a certain number of goals. The task has to be accomplished while making sure that any possible constraints are not violated.

Tasks may be provided by a human or some artificial entity, or they may follow from some behavioral characteristics or reasoning of the system. Goals can be short-term goals, e.g., to bring the system in a certain state, or long-term, e.g., to maximize the long-term performance or to minimize the long-term operation costs. Note that tasks need not have one single goal. They may have multiple, possibly conflicting, goals. In that case they are referred to as so-called *multi-objective* tasks.

Actions that can be performed on the system have to be chosen in such a way that the task of the system is achieved, keeping in mind the dynamics of the

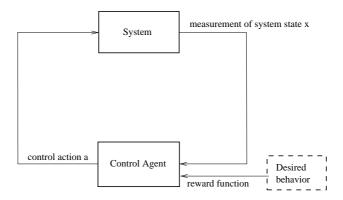


Figure 1: General scheme for controlling a system. The control agent measures the state of the system and determines an action such that the behavior of the system approaches the desired behavior as close as possible.

system, and possible constraints on the actions. Finding the actions that achieve the goal is called the *Dynamic Control Problem* (DCP). A typical DCP setting is shown in Figure 1. The general DCP can be formulated as:

Find the actions such that the goal is achieved optimally

subject to

a model of the dynamic system including constraints on the actions and states.

This problem can be seen as an *optimization problem*, since the actions have to be chosen such that they achieve the goal in the best possible way. Note that the goal is independent of the model of the dynamic system.

This section defines the elements that play a role in controlling a general system. As mentioned, controlling a system comes forth from having the desire to have the system achieve a certain goal. In order to obtain the goal we will assume that there is a *system model* of the system under consideration. Such a model can be used to define more precisely what the goal is and to predict how the system will behave given certain actions. A *control problem model* defines what the exact control problem is, often based on the system model. A control problem model is used by agents that solve the problem. The agents are organized in an *agent architecture* and follow some *communication protocol*.

¹It is not always necessary to have a model of the system, e.g. when using PID controllers.

2.2 System Models

Dynamic *system models* describe the behavior of the physical system given *actions* on the system, the *state* of the system, and possibly *disturbances*. Besides the dynamics of the system, there may be limits on possible actions and states. That is, the models are only valid in a certain operating area. These operating constraints may be due to technical limitations, regulations, safety measures, etc. System models may change over time. That is, the structural parameters of the model need not stay constant.

We can distinguish four different types of system models: *centralized*, *decentralized**distributed*, and *hierarchical* models.

- We may model the system with *one system model*, describing the whole system. This model may be very large if a high degree of detail is required, or very abstract if this is not the case. We call such a model a *centralized model*. E.g., if we consider the system of a car, we can determine one single system model which describes the dynamics of the car completely.
- In some cases, the overall system can naturally be seen as a *collection of smaller subsystems* that are completely decoupled from one another, or of which it is assumed that they are completely decoupled. Each system is autonomous. We refer to a system model consisting of several smaller decoupled subsystem models as a *decentralized model*. E.g., when we have a number of cars, the individual dynamics are decoupled and we have a decentralized setting. If we do have couplings between the subsystems, we have a *distributed model*. E.g., a car that has another car connected to it with a rope can be modeled as a distributed system.
- We may also be able to distinguish system models with *different layers of abstraction*. The highest layer may model the dominant characteristics of the system, whereas lower layers may model more detailed characteristics. Information at higher layers is typically used in lower layers and vice versa.

We can see a centralized model as a special form of a hierarchical model in which there is only one layer and one system model. Also a decentralized model can be seen as a hierarchical model in which there is one layer with all the subsystems of the decentralized model and no higher layer. And finally a distributed model can be seen as a hierarchical model by defining a two-level hierarchy in which the lowest layer consists of the two subsystems, with links to a higher layer that connects the variables of one system to the other.

2.3 Control Problem Models

Depending on the structure of the system model the overall goal may consist of one *centralized goal*, a set of *decentralized goals*, or a set of *hierarchical goals*. When using a centralized goal there is one overall goal for the whole system. Decentralized goals appear when subsystems in an overall system each have their own independent goals. Hierarchical goals arise when subsystems have goals that (partially) overlap, or when goals for a system can be defined on different levels of abstraction/detail. The goals typically have a close relation to (part of) the overall system.

Similar to the three different types of system models, we can define three types of *control problem models*:

- A centralized problem model consists of one single DCP.
- A *decentralized problem model* consists of multiple smaller, independent, DCPs. If the smalled DCPs have no conflicting goals, the combination of the problems is equivalent to the overall DCP. However, if there are conflicting goals, the combination of the problems need not be equivalent.
- A hierarchical problem model consists of a number of abstraction layers, in which higher layers contain more abstract DCPs, and lower layers more concrete DCPs. The higher layers depend on information from lower layers and vice versa.

The structure of the problem model may be closely related to the structure of the system model. However, this need not always be the case. E.g., we may have a centralized system model with a hierarchical problem model, or vice versa.

2.4 Agent Architectures

Solving DCPs is done through the use of *controllers*, or *agents*. In general, agents are problem solvers that have abilities to act, sense, reason, learn, and communicate with each other in order to solve a given problem. Agents have an *information set* containing their knowledge (including information from sensing and communicating), and an *action set* containing their skills.

Agents may be organized in architectures, e.g., through communication links. We can again distinguish three agent architectures:

- a centralized agent architecture, in which there is only one single agent,
- a *decentralized* agent architecture, in which there are numerous agents that do not have any interaction among one another,

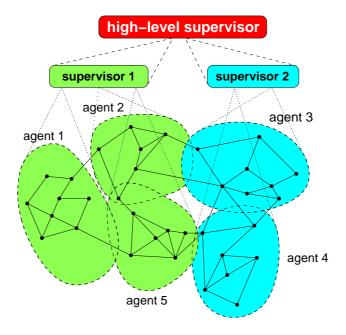


Figure 2: Hierarchically structured agent architecture. Higher level agents provide targets for lower level agents. The agents at the lowest level control the physical system. Besides structured in layers, agents may also be organized in groups within which the agents are able to communicate with one another directly.

• a *hierarchical* agent architecture, in which there are different layers of agents. Higher layers may supervise and receive information from lower layers. Lower layers may follow instructions from and provide information to higher layers. Agents on the same layer may be allowed to communicate directly with one another, or through the higher layers. See Figure 2 for an example of a hierarchically structured agent architecture.

Note that communication between two agents on the same layer can be replaced by a virtual communication agent one layer higher in order to satisfy a no-communication-on-a-layer assumption. Note that when considering hierarchical architectures, it is not only important to determine which information is communicable, but also in which order information is accessible to agents. That is, there needs to be a *communication protocol*.

2.5 Design Decisions

The models introduced in the current section leave many questions when it comes to designing control systems. First of all, how should the system be modeled? Is there a logical subsystem structure? Can it be found from a centralized system

model? Second, how should control problems be formulated on the chosen system model. Third, how should the agent architecture be designed to solve the control problem? More precisely, what acting, sensing, and communication skills should agents have in order to solve the problems? According to what protocol should they communicate with each other?

Sometimes the agent architecture already exists; in that case the questions may be reversed: what subproblems can the agents solve? How can the subproblems be designed in such a way that the overall goal of the system is obtained? How should the subproblems be assigned to the agents?

At a higher level we may consider agents clustered in groups. How can agents be clustered in groups such that the information exchanged within the group is maximized and between groups minimized? Similarly, how can the agents be clustered such that the combined skills in each group are sufficient to solve the combined subproblems of the group?

3 Single-Agent Model Predictive Control

Over the last decades MPC [5,11,18] has become the advanced control technology of choice for controlling complex, dynamic systems, in particular in the precess industry. In this section we introduce the MPC framework. We relate the standard MPC formulation to the models introduced in the previous section and find that MPC can be referred to as single-agent MPC.

Control Design Characteristics In terms of the previous section, the MPC formulation is based on a *centralized system model*, with a *centralized control problem model*, and a *centralized agent architecture*.

- The *centralized system model* is given by a (possibly time-varying) dynamic system of difference or differential equations and constraints on inputs, states, and outputs.
- The goal of the control problem is to minimize a cost function. The control problem is stated as a single-objective optimization problem.
- The problem is solved by a single *centralized agent*, the information set of which consists of measurements of the physical system, and the action set of which consists of all possible actions. The agent solves the problem with a three-step procedure, see also Figure 3:
 - 1. It reformulates the control problem of controlling the *time-varying* dynamic system using a *time-invariant approximation* of the system,

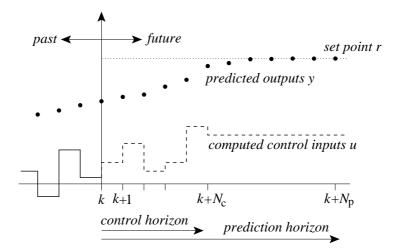


Figure 3: Example of conventional MPC. The control problem is to find actions u_k to u_{k+N_c} , such that after N_p steps the system behavior y approaches the desired behavior y^* . In this example, y indeed reaches the desired set point y^* .

with a *control* and a *prediction horizon* to make finding the solution tractable, and a *rolling horizon* for robustness.

- 2. It solves the reformulated control problems, often using general, numerical solutions techniques, while taking into account constraints on actions and states.
- 3. It combines the solutions to the approximations to obtain a solution to the overall problem. This typically involves implementing the actions found from the beginning of the time horizon of the current approximation, until the beginning of the next approximation.

Since the MPC framework uses a single agent, we can refer to it as *single-agent MPC*.

Advantages Single-agent MPC has found wide success in many different applications, mainly in the process industry. A number of advantages make the use of single-agent MPC attractive:

- The framework handles *input*, *state*, *and output constraints* explicitly in a systematic way. This is due to the control problem formulation being based on the system model which includes the constraints.
- It can *operate without intervention* for long periods. This is due to the rolling horizon principle, which makes that the agent looks ahead to prevent the system from going in the wrong direction.

• It *adapts easily* to new contexts due to the rolling horizon.

Disadvantages However, the use of single-agent MPC also has some significant disadvantages:

- The approximation of the DCP with static problems can be of *large size*. In particular, when the control horizon over which actions are computed becomes larger, the number of variables of which the agent has to find the value increases quickly.
- The *resources* needed for computation and memory may be high, increasing more when the time horizon increases. The amount of resources required also grows with increasing system complexity.
- The *feasibility* of the solution to DCP is not guaranteed. Solutions to the approximations do not guarantee solutions to the original DCP.

Research in the past has addressed these issues, resulting in conditions for feasibility and stability, e.g., using contracting constraints, constraint relaxation, and classical stabilizing controllers at the end of the horizon. Most of the MPC research has focused on centralized computations. In the following section we look at research directed at extending the single-agent MPC framework to the use of multiple agents. Using multiple agents to tackle the control problem may reduce the computational requirements compared to a single agent approach.

4 Multi-Agent Model Predictive Control

In the remainder of this report we discuss the use of Multi-Agent MPC. As the name suggests, in multi-agent MPC multiple agents try to solve the DCP. Although not strictly necessary, when considering multiple problem solvers, it is typical to have multiple different problems. The DCP is therefore typically broken up into a number of smaller problems. The main advantage of this is that the computational burden can be lowered. Agents can communicate and collaborate with other agents to come up with a good solution. If the agents can work asynchronously then they can run in parallel and at their own speed. This is a desirable situation for control of large-scale systems. However, synchronization problems may be hard to solve.

Many authors have considered using MPC as part of a distributed control architecture. Some examples of these are architectures in which a single MPC controller is used as replacement of decentralized PID controllers (Pomerlea *et al.* [21]), multiple different MPC controllers are manually engineered as replacement of decentralized PID controllers (Irizarry-Rivera *et al.* [14], Ochs *et al.* [20]),

or MPC is used as supervisory layer in a cascaded setting (Silva et al. [25], Vargas-Villamil et al. [27]). The control architectures involved are typically engineered with insight in the specific application domain. Other architectures consider multiple subsystems that depend on one another, and that employ MPC in order to optimize system performance. These kind of applications are among others discussed by Braun et al. [4], Katebi and Johnson [17], Georges [12], Camponogara [7], Aicardi et al. [2], Acar [1], Sawadogo et al. [23], El Fawal et al. [10], Gómez et al. [13], Baglietto et al. [3], Jia and Krogh [15, 16], and Dunbar and Murray [8]. In this survey we mainly focus on this last class, since the methods described in this class are more general (less application specific) and therefore more widely applicable than the methods described in the first class.

Control Design Characteristics In general, the main difference between the multi-agent MPC and single-agent MPC framework is that in the multi-agent MPC several agents are used to solve the DCP. We can characterize the multi-agent MPC framework as follows:

- The system model is typically a *hierarchical system model*.
- The control problem is typically formulated to minimize a *hierarchical* cost function.
- The control problems are typically solved by a *hierarchical agent architecture*.

In multi-agent MPC, the centralized system and control problem are first *decomposed* into smaller subproblems. The subproblems will in general depend on each other. To solve the problems the agents therefore need to *communicate* with each other.

In this section we survey some of the approaches recent research has taken for decomposing the DCP into sub-DCPs and finding a suitable solution to those. We are particularly interested in seeing how different authors decompose the overall system into subsystems, how they define the subproblems, and how agents communicate with each other to come to a solution.

4.1 System Model Decomposition

Typically there are two ways in which a decentralized or hierarchical system model is formed, based on the way the overall system is considered:

• The centralized system model can be used *explicitly*. In this case, a *centralized* system model is first *explicitly* constructed and then decomposed into

several subsystems using structural properties that are present in the system model. This is a *top-down* approach. E.g., Motee and Sayyar-Rodsari [19], and Katebi and Johnson [17] analytically decompose a linear dynamic system into an equivalent set of subsystems with coupled inputs.

• The centralized system model can also only be considered *implicitly*. This means that the decomposition into subsystems is based on engineering insight and typically involves modeling a subsystem and the relations with other subsystems directly. In this case we have a *bottom-up* approach. E.g., Georges [12], El Fawal *et al.* [10], Braun *et al.* [4], and Gómez *et al.* [13] design the subsystems without first considering a model for the overall system.

In general, as Sandell *et al.* [22] point out in their survey, dividing a system into subsystems may be done by considering different time scales in a system and looking for weak couplings between subsystems. By our knowledge there are no generic methods to do the decomposition.

Decentralized Model Decomposition In our definition of a decentralized decomposition, all subsystems are independent of one another. This situation is not discussed in the articles surveyed for this report. However, many authors do use the word *decentralized* to address a group of subsystems that can communicate with one another. We see this group of subsystems as a special case of a hierarchical system model. Purely decentralized model decomposition only is possibly when two subsystems are completely independent of each other, or when they are *assumed to be* independent of each other. The term *decentralized* should not be confused with the more general term *distributed*. The latter refers to systems consisting of subsystems in general, and not in particular to systems consisting of strictly independent subsystems.

Hierarchical Model Decomposition Hierarchical system model decomposition arises when subsystems depend on each other, they are *coupled*. Higher levels in a hierarchy may be more *abstract* or may span a *longer time period* (e.g., they may have a lower communication, computation, or control rate). The coupling between subsystems can have different foundations:

• Sometimes the coupling is based on *physical variables* and modeled explicitly, like in Sawadogo *et al.* [23]. They consider control of a water system divided in different sections as subsystems. In each subsystem model the controls and state of a neighboring subsystem are taken into account. Dunbar and Murray [9] consider multi-vehicle formation stabilization. The system models of the vehicles (including constraints) are uncoupled. However,

one layer higher, at a more abstract level, the state vectors of the subsystems are coupled due to constraints that make the vehicles drive in a formation. Baglietto *et al.* [3] consider optimal dynamic routing of messages in a storeand-forward packet switching network. The nodes in the network are seen as subsystems with connections to neighboring subsystems. In particular, by reformulating the subsystem model they get rid of constraints.

• Sometimes the coupling is more *artificial* and does not have a clear physical meaning. E.g., Georges [12] and El Fawal *et al.* [10] define a subsystem model for each section in a water distribution network. They introduce *compatibility* equations between subsystems that have to be satisfied. The decentralized approach is based on an augmented Lagrangian formulation, where the flow balancing equations are dualized. In this formulation, the Lagrangian multipliers become the coupling variables.

4.2 Control Problem Decomposition

In the reviewed literature there is no distinction between the structure of the system model and the structure of the problem. So, with each subsystem a control problem is associated with its own goal. We believe that in general it may not always be necessary to assign a control problem with each subsystem. It may be easier and sufficient to define goals over a number of subsystems, rather than for each subsystem individually. In the reviewed literature, the goals of the subproblems are obtained from:

- an *analytical decomposition* of a centralized goal. E.g., Georges [12] and El Fawal [10] take some sort of worst-case approach by defining for each subsystem a subproblem of finding the Lagrangian multipliers that maximize the problem of finding the controls that minimize the augmented Lagrangian.
- an *ad-hoc engineered* subproblem goal. E.g., Baglietto *et al.* [3] formulate a goal for each subsystem.

Dunbar and Murray [9] consider no special goal for the lowest layer. However, one layer higher, a centralized goal is defined over the subsystems of the lowest level. Katabi and Johnson [17] take a similar approach. Jia and Krogh [15, 16] consider agents that exchange predictions on the bounds of their state trajectories. Thus agents have information about the trajectories that the subsystem of the other agents will potentially make.

4.3 Problem Solving

As mentioned in Section 2.5, it is important to consider the problem of designing the agent architecture and assigning suitable subproblems to the agents in the architecture. Once this assignment has been made a suitable coordination protocol should be used in order to find a good solution. This coordination protocol specifies how and what information is exchanged between agents.

4.3.1 Agent Design and Problem Assignment

Agent Design The information set of the agents is often implicitly assumed to contain sufficient information for solving the subproblems. Also the action sets of the agents are assumed to be sufficient (Georges [12], El Fawal [10], Baglietto *et al.* [3]). If an agent does not have access to certain information that it needs directly it has two options: obtain the information through *communication*, or have some means to *predict* the information.

There has been some interesting research put into optimally partitioning agents into groups [7]. Motee and Sayyar-Rodsari [19] remark that the elimination of the communication requirements between agents (at least among agents in different sub-groups) is of crucial importance. The less communication between agents, the easier they can work at their own speeds. This requirement must be balanced against the total cost of control actions. The authors propose a formulation in which such a trade-off can be trivially exercised by finding a matrix assigning agents to groups.

Motee and Sayyar-Rodsari [19] also consider how information must be communicated to the groups. They propose a sensitivity-based criterion. For the system with the grouped agents, the sensitivity of the closed-loop control action to the output measurement can be used as a criterion for deciding whether a certain output measurement must be made available to that group of agents. This analysis is done offline.

Problem Assignment In the reviewed literature each control subproblem is assigned a specific agent to solve the problem. Most designs for agent architectures are made offline and do not change online [17]. The information that agents may share with each other is determined a priori by, e.g., minimizing a minimal communication cost, or objective at the level of the overall system.

4.3.2 Coordination Schemes

The way in which agents communicate with one another is crucial in whether or not a useful, feasible, preferably optimal, solution is obtained. Agents com-

municate and exchange information according to a certain *coordination scheme*. Important attributes of these schemes are: *iterative solution*, *choice of actions*, *subproblem modification*, and *automatic learning* [7]. Choices for these attributes have directly influence the performance of solving the control problem. In the following we will go into more detail on these items and relate them to the existing literature.

Iterative Solutions It is often convenient and practical to find a solution by iterations, particularly when decisions are shared among agents whose goals are conflicting [7]. Each agent continually revises its decisions, taking into account the decisions of its neighbors. If the dynamic subproblems are decoupled, then the agents reach optimal decisions independently. If this is not the case, the couplings can be dealt with in two ways: *synchronously* or *asynchronously*. See also Figure 4.

- In the *synchronous* case precedence constraints are imposed on the iterations, which makes that faster agents have to wait for slower agents. A distinction can be made between *serial* synchronous methods and *parallel* synchronous methods. In the former case only one agent takes a step at a time. In the latter agents wait for all other agents to finish the current step before proceeding.
- Asynchronous treatment allows all agents to run at their own speed and is therefore preferred over the synchronous case, since the agents spend no time waiting for one another. However, this comes at the price of uncertainty in information, since agents might not know exactly what other agents will do.

Georges [12] and El Fawal *et al.* [10] deal with parallel synchronization in their two-step algorithm. In their approach first each agent solves its subproblem using certain parameters of the previous step. These parameters are optimized using information from other agents. This information is obtained in the second step in which each agent communicates its parameters with the other agents. In some cases agents communicate their expected plans to each other after each optimization step. For example, Jia and Krogh [15, 16] let the agents solve local min-max problems to optimize performance with respect to worst-case disturbances. Parameterized state feedback is introduced into the multi-agent MPC formulation to obtain less conservative solutions and predictions. Dunbar and Murray [9] have a similar approach. Shim *et al.* [24] also include the capability for agents to combine the trajectory generation with operational constraints and stabilization of vehicle dynamics by adding to the cost function a potential function reflecting the state information of a possibly moving obstacle or other agent.

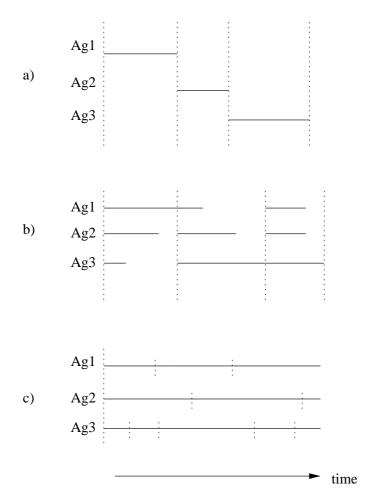


Figure 4: Different types of iterative schemes. a) Serial, synchronous: one agent takes a step at a time, after which a next agent takes a next step; b) Parallel, synchronous: all agents take a step at a time, but they wait with taking the next step until all agents are finished taking the step of the current time; c) Asynchronous: all agents take steps at their own speed and they do not wait for one another.

Choice of Action Agents can apply different ways of actually choosing which action to perform at a certain point. Typically, in single-agent MPC, the agent implements the first action of the action sequence found by solving its control problem. However, in multi-agent MPC there are alternatives since an agent may accept *suggestions* from neighboring agents regarding its actions. These suggestions could be, e.g., values to set:

- An agent may *exclusively* choose its action and implement it, e.g., by simply choosing the first action taken from the sequence of optimal actions. Georges [12] and El Fawal *et al.* [10] consider a higher-layer agent that obtains information from multiple lower layers to exclusively update parameters for each agent.
- Actions may be *shared*. That is, actions of a certain agent can be chosen by other agents as well. In [6], Camponogara discusses this. Other agents may be allowed to use capabilities of a certain agent that only that agent has.
- Agents may choose which action to perform in a *democratic* way by letting multiple agents vote about which action to take. Camponogara [6] shows that this can be beneficial, assuming that the majority knows what is right to do.
- Agents may *trade* their actions, in which case the agent with the highest bid gets to choose the action that an agent will perform. This might be useful in situations where there is a limited resource that needs to be shared.

Subproblem Modifications Ideally protocols that agents use for cooperation can deal with the subproblems of the agents directly. Sometimes a protocol may however to some extent require the modification of the subproblems. It may demand

- the reformulation of subproblems as *unconstrained* subproblems, that is, to remove all limits,
- the *relaxation* of subproblems with tolerance factors, that is, to allow going over certain limits,
- *tightening* of subproblems with resource factors, that is, to lower the limits as much as possible.

In particular when asynchronously working agents are considered, these modifications may be needed. As an example, each agent needs to know what the other agents might want to do, so it can anticipate these actions if it chooses to be unselfish. Shared resources need to be shared in ways that seem fair. However, faster agents may grab all the resources. Resource factors may help here. Camponogara [6] investigates each of the modifications. Jia and Krogh [15,16] impose predicted state bounds as constraints in subsequent multi-agent MPC iterations to guarantee their subsystem satisfies the bounds broad-casted to other agents.

Automatic Learning Automatic learning may boost the effectiveness, widen the scope of applications and improve the adaptability of cooperation protocols. Learning can for example be introduced for *parameter identification*, or for *improvement of problem-solving* and *decision-making* abilities. Learning may enable an agent to predict what its neighbors will do. Learning is in particular useful when agents work asynchronously.

Georges [12] and Katabi *et al.* [17] include an on-line identification procedure based both on a MIMO parametrized model of the physical characteristics of the system and Kalman filtering. Besides that the authors use a Kalman optimal estimator defined on the basis of the on-line identified control to estimate the state of the subsystems over which the subproblem of an agent is defined. Baglietto *et al.* [3] assign neural networks to the agents representing nodes in a network. These neural networks are trained offline to improve online computational requirements. In Gómez *et al.* [13], the models of the nodes depend on future state values of neighboring nodes. Each agent estimates these values.

4.4 Conditions for Convergence

Motee and Sayyar-Rodsari [19] remark that the optimal action for a subproblem can only be obtained if the optimal action to the other subproblems is available (when the problems depend on each other). This is also discussed by Talukdar *et al.* [26] with elements from game theory.

Let the *reaction set* of an agent contain the actions that the agent would make when it knows what the other agents will do. The set of *Nash equilibria* is the intersection of the reaction sets of all the agents. The *Pareto set* is the set of feasible solutions to the overall problem. Talukdar *et al.* [26] make three observations:

- The elements of the Pareto set are the best trade-offs among the multiple objectives of the subproblems. These may be better trade-offs than those provided by Nash equilibria.
- Constraints can change the solution sets of (sub)problems significantly.
 With techniques like Lagrange multipliers, penalty functions and barrier functions, it is always possible to convert a constrained problem into an unconstrained one. However, these conversions should be used with care.
 Both conceptually and computationally it is advantageous to preserve the

separate identities of constraints, not the least of which is the option of specialized, adaptive handling of each constraint during the solution process.

• The solution to the overall centralized problem and the completely decentralized problem are two extremes. The centralized problem is often intractable but the Pareto solutions are the best that can be obtained. The subproblems are smaller and more tractable. For an agent, the collection of the solutions for all possible actions of its neighboring agents constitute its reaction set. The intersection of the reaction sets of all agents identify the Nash equilibria. The calculation of a reaction set requires the repeated solution of the subproblems, which can be tedious.

Depending on the cooperation scheme used, the resulting performance will be different. When considering multi-agent MPC it is important to look at the question whether or not the agents are capable of cooperatively obtaining an optimal solution to the overall control problem.

In [7], Camponogara et al. consider under what conditions iterations converge to a solution of the subproblems and under what conditions the solutions of the subproblems compose a solution to the overall problem. Baglietto et al. [3] remark that team-optimal control problems can be solved analytically in very few cases, typically when the problem is LQG and the information structure is partially nested, i.e., when any agent can reconstruct the information owned by the decision makers whose actions influenced its personal information. Aicardi et al. [2] address the problem of the existence of multi-agent MPC stationary control strategies in an LQG decentralized setting. The possibility of applying a multi-agent MPC control scheme derives from the assumptions on the information structure of the team. The authors of [2] show how applications of such a scheme generally yield time-varying control laws, and find a condition for the existence of stationary multi-agent MPC strategies, which takes only a-priori information about the problem into account. Dunbar and Murray [9] establish that the multi-agent MPC implementation of their distributed optimal control problem is asymptotically stabilizing. The communication requirements between subsystems with coupling in the cost function are that each subsystem obtains the previous optimal control trajectory of the other subsystems to which it is coupled at each receding horizon update. The authors of [9] note that the key requirement for stability is that each action sequence computed by the agents does not deviate too far from the sequence that has been computed and communicated previously.

Camponogara *et al.* [7] develop conditions on the agents' problems and cooperation protocols that ensure convergence to optimal attractors. Unfortunately, they find that the conditions have some severe disadvantages for practical use:

• The convexity of the overall objective function and constraints cannot be

guaranteed in practice. The dynamics of real-world networks can be highly nonlinear and nonconvex.

- The protocols developed in [7] require that the initial solution is feasible. This feasibility is hard to meet. The specifications on how the network should behave in the future can introduce conflicts and make the problem infeasible. The resolution of the conflicts stands as a hard problem.
- The differentiability of the objective and constraint functions cannot be expected in real-world problems. When the decisions are a mix of discrete and continuous variables, non-differentiability is introduced in the functions. The protocols developed in [7] cannot deal with this.
- The exact match of agents to subproblems is impractical. This means that each subproblem has a specific agent capable of obtaining the information and making the actions needed to solve the subproblem. The agent architectures could become too dense to induce an exact match.
- The protocols developed in [7] use interior-point methods. The use of these
 methods is not convenient since interior-point methods are sensitive to implement and less robust than algorithms such as sequential quadratic programming.
- The enforcement of serial work within neighborhoods is quite impractical and unattractive. The convergence speed would be very slow and therefore the network of agents would not respond promptly to disturbances.

Although these issues may be difficult to remove, Camponogara *et al.* show that it is not always necessary to fulfill all the conditions. However, there are no general conditions under which this is not necessary.

5 Conclusion

In this report we have given an overview of recent literature on multi-agent MPC. We have identified common aspects in each of the reviewed papers. This has led to the identification of certain groups and attributes at a rather non-mathematical level. This allows us to identify directions for further research. Although since the survey paper of 1978 by Sandell *et al.* [22] a significant amount of progress has been made, many issues remain to be investigated. Some of these are:

• The decomposition of system models and control problems may be automated. Methods could be developed that propose different decompositions.

- In the current literature only one or two layers are considered. It is not clear how hierarchies with more layers can be automatically used. Perhaps more layers can be used in similar ways or with some form of nesting.
- The assignment of subproblems to agents may be automated. Perhaps agents can negotiate about who solves which subproblem. The assignment should be efficient, robust, etc.
- The conditions for convergence to optimal solutions to the overall problem are too restrictive for practical application. Perhaps classes of systems or control problems could be identified in which multi-agent MPC may have fewer conditions for convergence.
- Until these classes have been identified, heuristic coordination schemes need to be developed that give good results. Further research into asynchronous cooperation protocols is needed.

With enough research in these directions, applications of truly autonomous multiagent control may become possible.

Acknowledgments

This research was supported by project "Multi-agent control of large-scale hybrid systems" (DWV.6188) of the Dutch Technology Foundation STW, Applied Science division of NWO and the Technology Programme of the Dutch Ministry of Economic Affairs.

References

- [1] L. Acar. Some examples for the decentralized receding horizon control. In *Proceedings of the 31st IEEE Conference on Decision and Control*, pages 1356–1359, Tucson, Arizona, 1992.
- [2] M. Aicardi, G. Casalino, R. Minciardi, and R. Zoppoli. On the existence of stationary optimal receding-horizon strategies for dynamic teams with common past information structures. *IEEE Transactions on Automatic Control*, 37:1767–1771, November 1992.
- [3] M. Baglietto, T. Parisini, and R. Zoppoli. Neural approximators and team theory for dynamic routing: A receding-horizon approach. In *Proceedings of the 38th IEEE Conference on Decision and Control*, pages 3283–3288, Phoenix, Arizona, 1999.

- [4] M.W. Braun, D.E. Rivera, M.E. Flores, W.M. Carlyle, and K.G. Kempf. A model predictive control framework for robust management of multiproduct, multi-echelon demand networks. *Annual Reviews in Control*, 27:229–245, 2003.
- [5] E.F. Camacho and C. Bordons. *Model Predictive Control in the Process Industry*. Springer-Verlag, Berlin, Germany, 1995.
- [6] E. Camponogara. *Controlling Networks with Collaborative Nets*. PhD thesis, ECE Department, Carnegie Mellon University, Pittsburgh, Pennsylvania, August 2000.
- [7] E. Camponogara, D. Jia, B.H. Krogh, and S. Talukdar. Distributed model predictive control. *IEEE Control Systems Magazine*, 1:44–52, February 2002.
- [8] W.B. Dunbar and R.M. Murray. Model predictive control of coordinated multi-vehicle formations. In *Proceedings of the 41st IEEE Conference on Decision and Control*, pages 4631–4636, Las Vegas, Nevada, December 2002.
- [9] W.B. Dunbar and R.M. Murray. Distributed receding horizon control with application to multi-vehicle formation stabilization. Technical report, Division of Engineering and Applied Science, California Institute of Technology, Pasadena, California, 2004.
- [10] H. El Fawal, D. Georges, and G. Bornard. Optimal control of complex irrigation systems via decomposition-coordination and the use of augmented lagrangian. In *Proceedings of the 1998 IEEE International on Systems, Man, and Cybernetics*, pages 3874–3879, San Diego, California, 1998.
- [11] C.E. García and J.H. Lee. *Model Predictive Control*. Prentice Hall, 2000.
- [12] G. Georges. Decentralized adaptive control for a water distribution system. In *Proceedings of the 3rd IEEE Conference on Control Applications*, pages 1411–1416, Glasgow, UK, 1999.
- [13] M. Gomez, J. Rodellar, F. Vea, J. Mantecon, and J. Cardona. Decentralized predictive control of multireach canals. In *Proceedings of the 1998 IEEE International on Systems, Man, and Cybernetics*, pages 3885–3890, San Diego, California, 1998.
- [14] R. Irizarry-Rivera and W. D. Seider. Model-predictive control of the Czochralski crystallization process. Part I. Conduction-dominated melt. *Journal of Crystal Growth*, 178:593–611, 1997.

- [15] D. Jia and B. Krogh. Min-max feedback model predictive control for distributed control with communication. In *Proceedings of the 2002 American Control Conference*, pages 4507–4512, Anchorage, Alaska, May 2002.
- [16] D. Jia and B.H. Krogh. Distributed model predictive control. In *Proceedings* of the 2001 American Control Conference, pages 2767–2772, Arlington, Virginia, June 2001.
- [17] M.R. Katebi and M.A. Johnson. Predictive control design for large-scale systems. *Automatica*, 33(3):421–425, 1997.
- [18] J.M. Maciejowski. *Predictive Control with Constraints*. Prentice Hall, Harlow, England, 2002.
- [19] N. Motee and B. Sayyar-Rodsari. Optimal partitioning in distributed model predictive control. In *Proceedings of the 2003 American Control Conference*, Denver, Colorado, June 2003.
- [20] S. Ochs, S. Engell, and A. Draeger. Decentralized vs. model predictive control of an industrial glass tube manufacturing process. In *Proceedings of the 1998 IEEE Conference on Control Applications*, pages 16–20, Trieste, Italy, 1998.
- [21] D. Pomerleau, A. Pomerleau, D. Hodouin, and É. Poulin. A procedure for the design and evaluation of decentralised and model-based predictive multivariable controllers for a pellet cooling process. *Computers and Chemical Engineering*, 27:217–233, 2003.
- [22] N.R. Sandell, jr., P. Varaiya, M. Athans, and M.G. Safonov. Survey of decentralized control methods for large scale systems. *IEEE Transactions on Automatic Control*, 23(2):108–128, April 1978.
- [23] S. Sawadogo, R.M. Faye, P.O. Malaterre, and F. Mora-Camino. Decentralized predictive controller for delivery canals. In *Proceedings of the 1998 IEEE International on Systems, Man, and Cybernetics*, pages 3380–3884, San Diego, California, 1998.
- [24] D.H. Shim, H.J. Kim, and S. Sastry. Decentralized reflective model predictive control of multiple flying robots in dynamic environment. In *Proceedings of the 42nd IEEE Conference on Decision and Control*, 2003.
- [25] R.N. Silva, L.M. Rato, J.M. Lemos, and F. Coito. Cascade control of a distributed collector solar field. *International Journal of Process Control*, 7(2):111–117, 1997.

- [26] S. Talukdar, E. Camponogara, and H. Zhou. A design space for enterprises. In *Proceedings of the 2nd DARPA-JFACC Symposium on Advances in Enterprise Control*, Minneapolis, Minnesota, July 2000.
- [27] F.D. Vargas-Villamil and D.E. Rivera. Multilayer optimization and scheduling using model predictive control: Application to reentrant semiconductor manufacturing lines. *Computers and Chemical Engineering*, 24:2009–2021, 2000.