Rheology of Granular Materials: Dynamics in a Stress Landscape

BY DAPENG BI, BULBUL CHAKRABORTY

Department of Physics, Brandeis University, Waltham, MA 02454, USA

We present a framework for analyzing the rheology of dense driven granular materials, based on a recent proposal of a stress-based ensemble. In this ensemble fluctuations in a granular system near jamming are controlled by a temperature-like parameter, the angoricity, which is conjugate to the stress of the system. In this paper, we develop a model for slowly driven granular materials based on the stress ensemble and the idea of a landscape in stress space. The idea of an activated process driven by the angoricity has been shown by Behringer *et al* (2008) to describe the logarithmic strengthening of granular materials. Just as in the Soft Glassy Rheology (SGR) picture, our model represents the evolution of a small patch of granular material (a mesoscopic region) in a stress-based trap landscape. The angoricity plays the role of the fluctuation temperature in SGR. We determine (a) the constitutive equation, (b) the yield stress, and (c) the distribution of stress dissipated during granular shearing experiments, and compare these predictions to experiments of Hartley & Behringer (2003).

Keywords: granular, rheology, stress

1. Introduction

A striking feature of dry granular materials and other athermal systems is that they form force chain networks, in which large forces are distributed inhomogeneously into linear chain-like structures, in response to applied stress (Majmudar & Behringer (2005)). A number of recent experimental studies have visualized and quantified force chain networks using carbon paper (Jaeger *et al* (1996)) and photo-elastic techniques (Howell & Behringer (1999), Veje *et al* (1999)). These studies have demonstrated that the characteristics of force chain networks are acutely sensitive to the nature of the prepared state, especially near the jamming transition (Majmudar & Behringer (2005)). For example, in isotropically compressed systems, force chain networks are ramified with only short-ranged spatial correlations of the stress. In contrast, in sheared systems, aligned force chains give rise to long-ranged spatial correlations of the stress in the direction of the shear. Any theory of granular rheology has to, therefore, incorporate the effects of these grain-level structures on the macroscopic, collective response.

It has been long realized that classical elasticity theory or Newtonian fluid dynamics is inadequate for describing the response of granular materials for a couple of important reasons (Bouchaud (2003), Cates *et al* (1998), Blumenfeld (2004)): (1) tensile stresses are completely absent in dry granular materials, and therefore the cohesion of the granular assembly is induced by the applied stress making the zero-stress state ill defined, (2) there is an indeterminacy of the forces at the microscopic level due to friction and disorder, (3) granular materials are athermal and dissipative, therefore there is no established statistical framework that bridges the structure at grain scales to a continuum elasto-plastic theory at large length scales. In addition, granular solids often occur in isostatic states in which the number of degrees of freedom matches the number of constraints (Tkachanko & Witten (1999), Moukarzel (1998)). It has been shown that the critical properties of the isostatic point, not elasticity theory, determine the mechanical response of these marginal solids (Wyart (2005)).

A framework, known as soft-glassy rheology has been used widely to understand the rheology of materials such as foams, colloids, and grains (Sollich (1998)). In this work, we use a recently proposed statistical framework, the stress ensemble for describing the response of static granular media (Henkes & Chakraborty (2009), Henkes *et al* (2007)), to formulate a theory of the response of slowly (quasistatic) sheared granular media and discuss its predictions for granular rheology.

2. Stress Ensemble

As shown previously (Henkes & Chakraborty (2009), Ball & Blumenfeld (2002)), the stress field of a a mechanically stable granular material can be fully described by a spatiallyvarying scalar field ψ in two dimensions, and a tensorial field in higher dimensions (Henkes & Chakraborty (2009)). These fields can be used to establish a rigorous conservation principle, valid for grain assemblies in mechanical equilibrium, at the grain level in two dimensions and at a continuum level in higher dimensions (Henkes & Chakraborty (2009)). This conservation principle, in conjunction with a maximum entropy hypothesis (Jaynes (1957)), leads to a generalization of equilibrium thermodynamics to the ensemble of mechanically stable granular states (Henkes & Chakraborty (2009), Henkes et al (2007)) where the new conserved tensorial quantity, $\hat{\Sigma}$ to be discussed below, plays the role of energy. The microcanonical version of this ensemble is characterized by the complexity, a measure of the number of grain configurations compatible with a given value of $\hat{\Sigma}$. The assumption of entropy maximization leads to the definition of a temperature-like intensive variable, the angoricity (Henkes & Chakraborty (2009), Blumenfeld & Edwards (2003)), which is a tensor. The predictions of this stress ensemble have been remarkably successful in describing results of simulations (Henkes et al (2007), Lois et al (2009)) and experiments in both static (Majmudar & Behringer (2007), Lois et al (2009)) and slowly driven granular media (Behringer et al (2008)). As an example, the stress ensemble framework and the constraint that all contact forces are non-negative has been used to develop a Ginzburg-Landau type action for jammed granular systems in terms of Ψ . The theory has been used to predict the spatial correlations of stress in systems subjected to isotropic compression (Henkes & Chakraborty (2009)), and shear (Lois et al (2009)), and to construct a meanfield theory of unjamming under isotropic compression (Henkes & Chakraborty (2009)). In slowly sheared granular systems, the observation of a logarithmic strengthening has been explained by the stress ensemble approach (Behringer *et al* (2008)). In this paper, we present a detailed development of the theory of slowly sheared granular matter, and make falsifiable predictions. Preliminary tests of the theory, based on comparison to experiments using photo-elastic disks (Hartley & Behringer (2003)) are also presented.

(a) Conservation principle and Complexity

To understand the mechanical response of granular materials, one needs a theoretical approach that can bridge the gap between microscopic, grain-level quantities and macroscopic, collective properties. Fluctuations are inherently related to the number of micro-

3

scopic states available under a given set of macroscopic parameters. In equilibrium thermodynamics, the microcanonical entropy, or its derivatives in other ensembles, is the measure we use to calculate fluctuations and response. Conservation of energy allows for a rigorous definition of this measure since the states with different energies are not mixed by dynamics. In disordered systems such as spin glasses, the concept of complexity has been useful in formulating a framework for understanding collective properties (Bouchaud et al (1996)). Complexity is a measure of the number of states associated with a free energy minimum, and has proven to be a useful concept for disordered systems that have many metastable states. In mean-field models, these minima are separated by barriers that diverge in the thermodynamic limit, and one can in principle count the number of states unambiguously. Can we identify a physical variable in granular materials, which also have many metastable states (Bouchaud (2003)), which is conserved by natural dynamics and, therefore, leads to a formalism for defining complexity? The lack of a natural dynamics in granular systems makes this a difficult proposition. In mechanically stable states, however, there is a topological conservation law that allows us to proceed to define the analog of complexity. The topological nature implies that a change in this physical variable can be achieved only through rearrangements that involve the boundaries or the whole system. A gedanken experiment serves to illustrate the conservation law. If we draw an imaginary line through a grain assembly and calculate the value of the total normal force being transmitted along this line, then force balance ensures that this value remains unchanged as this imaginary line is translated perpendicular to itself across the assembly (Metzger (2008)). A formal theoretical framework can be formulated using the force-moment tensor $\hat{\Sigma} = \int d^d r \hat{\sigma}(\mathbf{r})$, where $\hat{\sigma}(\mathbf{r})$ is the local stress tensor. It has been shown (Henkes & Chakraborty (2009), Henkes *et al* (2007)) that $\hat{\Sigma}$ depends only on the boundary conditions of the packing. Thus, the phase space of all mechanically stable configurations can be divided into sectors labeled by $\hat{\Sigma}$. Configurations in different sectors are disconnected under any local dynamics, and $\hat{\Sigma}$ plays a role similar to total energy in equilibrium thermodynamics or free-energy minima in spin glasses. Based on some very general principles, such as the factorization of states (Bertin *et al* (2006)), the conservation of $\hat{\Sigma}$ has been shown to lead to an intensive variable, $\hat{\alpha} = \frac{\partial S(\hat{\Sigma})}{\partial \hat{\Sigma}}$, where $S(\hat{\Sigma})$ is the entropy of the sector labeled by $\hat{\Sigma}$ (Henkes & Chakraborty (2009)). The inverse of $\hat{\alpha}$, the angoricity (Edwards & Blumenfeld (2007)) is expected to play the same role as temperature in equilibrium thermodynamics, if processes that create granular assemblies achieve entropy maximization. Comparisons with simulations have demonstrated that a mechanically stable assembly of grains has the same value of angoricity throughout its interior, while $\hat{\sigma}(\mathbf{r})$, the local stress fluctuates. The probability of occurrence of a microscopic state v within a mechanically stable grain packing, maintained at an angoricity, α , is:

$$P_{\mathbf{v}} = (1/Z)e^{-\hat{\alpha}:\hat{\Sigma}_{\mathbf{v}}}, \qquad (2.1)$$

analogous to the Boltzmann distribution (Henkes & Chakraborty (2009)). The state $v \equiv {\bf r}_i, {\bf f}_{ij}$, where ${\bf r}_i$ denote the positions of the grains, and ${\bf f}_{ij}$ the set of contact forces.

A natural question to ask is whether the similarities between temperature and angoricity extend to dynamics of slowly deformed granular systems, situations analogous to dynamics of thermal systems close to thermal equilibrium where stochastic dynamics such as relaxational, Langevin dynamics provides a good description (Goldenfeld (1992)). In the granular context, we are restricting our attention to systems that are close to granular equilibrium defined by Eq. 2.1. As in systems close to thermal equilibrium, we can construct a

stochastic, Markov process based on the concept of detailed balance:

$$\frac{W_{\nu \to \nu'}}{W_{\nu' \to \nu}} = \frac{P_{\nu'}}{P_{\nu}}$$
(2.2)

This is an additional assumption beyond the ones entering the construction of the stress ensemble that leads to the distribution of mechanically stable states, P_v . Stochastic equations, based on detailed-balance conditions lead to the Boltzmann-like distribution, Eq. 2.1, as the time-independent distribution of states (Goldenfeld (1992)). If, however, the stress-landscape (or energy landscape in a thermal ensemble) is such that complete equilibration is not possible then the stochastic equations lead to a rate of escape over a barrier $\Delta \hat{\Sigma}$, which is the well-known Kramers rate: $e^{-\hat{\alpha}:\Delta \hat{\Sigma}}$ (Kramers (1940)). A simple example of a landscape where equilibration is not possible is one that has a single local minimum and a single local maximum. In that situation the system "escapes" over the barrier with a rate prescribed by Kramers but cannot equilibrate. As will become clear from the discussion below, trap models describe systems that escape over barriers with the Kramers rate, however, subsequent sampling of traps is described by a quenched distribution and not by detailed balance. We adopt this form of activated dynamics to analyze the rheology of dense, quasistatic granular flows.

Our framework of granular rheology is, therefore, based on a rigorous conservation principle and postulates, similar to the ones adopted in the development of equilibrium thermodynamics (Callen (1957)). These postulates are (a) factorisability of the dynamics-dependent frequency with which each grain configuration is accessed (Henkes & Chakraborty (2009)), which allows for the definition of the angoricity, (b) maximization of entropy, which implies equality of the angoricity across a system in granular equilibrium and a Boltzmann-like distribution (Eq. 2.1) (Henkes & Chakraborty (2009)), and (c) satisfaction of detailed balance by the rates of transition between microscopic states.

3. Trap models and rheology

As discussed earlier, the existence of a large number of different microscopic metastable states that are macroscopically equivalent puts granular materials into a wider class of previously well studied systems, including gels, glasses, colloids, emulsions, polymers and foams. A minimal model that encapsulates these features, and leads to a glass transition is the "trap model" (Monthus & Bouchaud (1996)). In this model, one considers a system made of independent subsystems of a certain size ξ , where each subsystem acts self-coherently and independent of the others. Their dynamics involve hopping between different metastable states aided by some kind of fluctuation. This idea of a random walk in a rugged landscape has its roots in the context of glasses (Bouchaud & Georges (1990)). Below, we discuss the trap model and its generalization, which is the framework of soft glassy rheology (SGR) (Sollich (1998)) in some detail.

(a) Bouchaud's trap model for glasses

Monthus & Bouchaud (1996) constructed a one-element model for glasses. In this model, there exists an energy landscape of traps with various depths *E*. An element hops between traps when activated, where the fluctuation is assumed to be thermal. At a temperature $k_BT \equiv 1/\beta$, the probability of being in a trap with depth *E* at time *t* evolves according

to:

$$\frac{\partial}{\partial t}P(E,t) = -\omega_0 e^{-\beta E} P(E,t) + \omega(t)\rho(E)$$
(3.1)

where,

$$\omega(t) = \omega_0 \left\langle e^{-\beta E} \right\rangle_{P(E,t)} = \omega_0 \int dE P(E,t) e^{-\beta E}$$
(3.2)

The first term on the right-hand-side (rhs) of Eq. 3.1 is the rate of hopping out of a trap, where $e^{-\beta E}$ is the activation factor and ω_0 a frequency constant. The model assumes that choosing a new trap is independent of history, so that a new trap is chosen from a distribution of trap depths $\rho(E)$ that reflects the underlying disorder in the glassy models. Eq. 3.2 gives the average hopping rate. This rate, multiplied by the distribution of trap depth, Eq. 3.1 gives the probability rate of choosing a new trap.

The existence of a glass transition in this model can be demonstrated as follows: assume the distribution function has a simple exponential tail such as:

$$\rho(E) \propto e^{-\beta_0 E} , \qquad (3.3)$$

where β_0 is a fixed parameter describing the disorder in the inherent energy landscape. The physical justification for having an exponentially decaying $\rho(E)$ is borrowed from systems with quenched random disorder, such as spin glasses, which use extreme value statistics (Monthus & Bouchaud (1996)) (We will later justify applying the same form of distribution to granular materials). Then we can easily solve for the steady-state $(\frac{\partial}{\partial t}P(E,t)=0)$ solution:

$$P_{\rm eq}(E) \propto e^{\beta E} \rho(E) \propto e^{(\beta_0 - \beta)E}$$
(3.4)

Immediately, we see that Eq. 3.4 is non-normalizable for $\beta > \beta_0$ or $T < T_0$. This shows that below a temperature T_0 , the system is out of equilibrium; it is non-ergodic and ages by evolving into deeper and deeper traps. Therefore, we call $T = T_0$ a point of glass transition. (Monthus & Bouchaud (1996)).

It should be noted that dynamical equations of the trap model do not lead to a Boltzmann distribution at T since the equations do not obey detailed balance, and specifically, the traps are sampled from a quenched distribution. The escape rate from a trap is, however, determined by the Kramers process.

(b) Soft Glassy Rheology

In (Sollich (1998)), a simple phenomenological model termed "Soft Glassy Rheology" (or SGR) was proposed to describe the anomalous rheological properties of "soft glassy materials". The model incorporated Bouchaud's glass trap model and an extra degree of freedom, the strain. The model assumes a macroscopic soft glassy material can be subdivided into a large number of mesoscopic regions, each having a linear size ξ . With each mesoscopic region one can then associate an energy *E* and a strain variable *l*, which both evolve with time. The number of mesoscopic regions must be made large enough so that ensemble averaging can be performed over them to yield macroscopic properties of soft glassy materials. Similar to Bouchaud's trap model, the SGR model assumes the mesoscopic regions "live" in an energy landscape. This is a mean-field energy landscape in that it is not characterized by a metric, and is defined only by the distribution $\rho(E)$. The new strain variable describes local elastic deformation of the mesoscopic regions, so that *l* contributes quadratically to the energy *E*. Since a strain variable was added to the SGR, the model can now describe material under imposed shear strain, also in a mean-field spirit, all mesoscopic regions respond uniformly to externally imposed shear strain. Different from Bouchaud's trap model, thermal fluctuations are unimportant in soft materials (k_BT is too small to cause structural rearrangements). In the SGR model, it is the fluctuations in the elastic energy that facilitate structural rearrangements. This fluctuation is determined by a temperature-like quantity *x* called the "noise level". As a result, the escape rate from a trap becomes $e^{-E/x}$. The use of *x* is a mean-field approach to describing all interactions between mesoscopic regions.

(c) Incorporating the stress ensemble into the SGR framework

The idea of using a temperature-like quantity to replace thermal fluctuations in the SGR model is reminiscent of the stress ensemble for granular materials, where the inverse angoricity, $1/\hat{\alpha}$, plays the role of the noise, *x*, in SGR. The activated process in the stress ensemble is a result of a coupling between different mesoscopic regions through stress fluctuations. Each mesoscopic region can be viewed as existing in a bath of stress fluctuations, which is characterized by the angoricity, and these fluctuations can lead to activated processes analogous to those occurring in thermal systems. Since the granular material in relevant experiments (Hartley& Behringer (2003)) are sheared setups, and to simplify the model, we will use a scalar model that incorporates only the shear components of the stress through Γ , the deviatoric part of $\hat{\Sigma}$, and α , the shear component of the inverse-angoricity tensor (referred to as shear-angoricity below), which represents the bath of stress fluctuations that the mesoscopic region is in contact with.

To adopt the SGR framework to the stress ensemble, we need to define metastability and escape processes in stress rather than energy space. Since the stress ensemble is based on the premise that there are many states $\{\mathbf{r}_i, \mathbf{f}_{ij}\}$ with a given Γ , and that these states are broadly sampled even if not with equal weights (Henkes, 2009), we assume that mescoscopic regions of granular assemblies can be in metastable equilibrium characterized by the Boltzmann-like distribution (Eq. 2.1). A dynamics obeying detailed balance (Eq. 2.2) would lead to this distribution. As mentioned earlier, the trap model and SGR, however, describe systems in the presence of quenched disorder which define the distribution barrier heights (or equivalently trap depths) $\Delta\Gamma$ that can be crossed in a finite time. The system can escape from a metastable state represented by a trap. Stochastic equations based on the stress ensemble allows us to adopt the Kramers' escape rate approach. Replacing temperature by the shear angoricity, the escape rate is therefore, $e^{-\alpha\Delta\Gamma}$, which replaces $e^{-\beta E}$ of Bouchaud's trap model. As in the original trap model framework, the exploration of the traps in stress space, following this escape is assumed to be determined by the intrinsic, quenched-in distribution of trap depths, and this dynamics does not lead to the Boltzmannlike distribution, Eq. 2.1 in the long-time limit. The quenched-in distribution of trap depths determines whether complete equilibrium is attainable in the absence of shearing (Monthus & Bouchaud (1996)). The activated process in the original trap model was thermal, and in SGR the activation is controlled by the noise x. In the scalar version of the stress-ensemble, the activation is in stress space and is controlled by the angoricity α . The disorder in grain packings is represented by an intrinsic distribution of trap depths, just as in SGR or the original trap model.

We can now write a generalization of the SGR model to granular materials using the

stress ensemble:

$$\frac{d}{dt}P(\Gamma_m,\Gamma,t) = -\omega_0 e^{-\alpha(\Gamma_m-\Gamma)}P(\Gamma_m,\Gamma,t) + \omega(t)\rho(\Gamma_m)\delta(\Gamma)$$
(3.5)

Eq. 3.5 describes the evolution of the probability of finding a mesoscopic region with a "yield stress" Γ_m (again, strictly Γ_m has the unit of force moment) and an instantaneous stress Γ . The yield stress Γ_m is used to define the depth of the trap the system is in, and since Γ is the instantaneous stress of the system, the barrier is $\Delta\Gamma = \Gamma_m - \Gamma$. The trap depth *E* of SGR or the trap model is therefore replaced in the stress ensemble by Γ_m .

The model accounts for the successive stress buildup and yielding events inside a mesoscopic region. When the instantaneous stress (due to external driving) is less than the yield stress, or $\Gamma < \Gamma_m$, the mesoscopic region is considered to be inside a "trap" of depth Γ_m . It is possible to yield below the yield stress because of the activated nature of the process. At this point the mesoscopic region "sees" a reduced trap depth (i.e. effective barrier height): $\Gamma_m - \Gamma$, and hence can undergo an activated process to "hop" out of the trap with a rate proportional to $e^{-\alpha(\Gamma_m - \Gamma)}$. Another process through which the mesoscopic regions can yield is that if no activated process takes place while in the trap ($\Gamma < \Gamma_m$), Γ can increase due to external applied shear up to the point $\Gamma = \Gamma_m$ where the mesoscopic region yields, hence leaving the trap. This is the only possible process at the limit of zero angoricity ($1/\alpha \rightarrow 0$), and is not explicitly included in Eq. 3.5. Either way, after the mesoscopic region leaves a trap, it choose a new trap according the distribution $\rho(\Gamma_m)$. Fig. 1 shows a schematic of this dynamics of the mesoscopic region in the landscape.

The mesoscopic regions are assumed to be large enough to be treated as deforming elastically until a "plastic" yield event occurs. In the trap picture, these plastic events are equated with the mescoscopic region leaving a trap. The grains are driven by a constant shear rate in the experiments (Hartley & Behringer (2003)). In a mean-field approach similar to SGR, we assume this applied shear is transmitted without decay throughout the entire material. Thus each mesoscopic region is driven by the same shear rate. Since the mesoscopic regions deform elastically, the stress Γ increases linearly with time up to the point of yielding:

$$\sigma = \frac{1}{S}\Gamma = kl = k\dot{\gamma}t \tag{3.6}$$

where σ is the shear stress, *S* is the area of the mesoscopic region, and *k* is the elastic constant relating the shear stress to the shear strain, *l*. The continual process of stress buildup and yielding creates a "sawtooth" pattern in time as show in the bottom of Fig. 1.

With a linear dependence of Γ on time, between yield events, we can rewrite Eq. 3.5:

$$\frac{\partial}{\partial t}P(\Gamma_m,\Gamma,t) = -Sk\dot{\gamma}\frac{\partial}{\partial\Gamma}P(\Gamma_m,\Gamma,t) - \omega_0 e^{-\alpha(\Gamma_m-\Gamma)}P(\Gamma_m,\Gamma,t) + \omega(t)\rho(\Gamma_m)\delta(\Gamma) \quad (3.7)$$

The full time-differential on the l.h.s of Eq. 3.5 has been converted to a partial time derivative plus an advective term. The delta function in the last term on the r.h.s. of Eq. 3.7 means that immediatly after choosing a new trap, the mesoscopic region is in a stress-free state. See points "3" and "5" in Fig. 1. If $\dot{\gamma} = 0$, the model reduces to Bouchaud's trap model in stress space. The steady state distribution, $P(\Gamma_m, \Gamma) \propto e^{-\alpha(\Gamma_m - \Gamma)}\rho(\Gamma_m)\delta(\Gamma)$, which is the equilibrium probability of finding a region with yield stress Γ_m . Since there is no imposed shearing, the instantaneous stress is zero.

Physically, hopping out of a trap equates to the grains in the mesoscopic region making a re-arrangement. These events are visible in experiments and if analysed with photoelastic techniques, are just buckling or the breaking of force chains. After this re-arrangement,

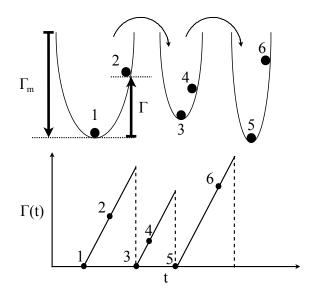


Figure 1. Schematic showing dynamics of the model in the stress landscape. The black dots with the numbering (1 thru 6) represent the state of the mesoscopic region at different times. In the top figure, each "trap" in the landscape is given by its depth Γ_m . The amount of stress buildup, while still in the trap, is indicated by the height Γ from the bottom of the trap. For "1", the mesoscopic region has just fallen into the trap and it has no stress build up, so it has value of $\Gamma = 0$ in the bottom figure. As constant shear stress is applied to the mesoscopic region, its stress starts to build up. In the top figure, "2" is at a height from the bottom of the trap; and in the bottom figure, "2" has increased linearly in value from "1". Next, via the activated process, the mesoscopic region makes a jump from one trap to another. Note the traps shown are intentionally made disjoint, this is to indicate that every trap can be accessed from every other trap and there is no specific connectivity.

new force chains form. The newly formed force chains are characterized by a new yield stress Γ_m .

The distribution of trap depths $\rho(\Gamma_m)$ describes the disorder in the stress landscape. Theoretically, this distribution can be measured in experiments where no activated stress yielding occurs, or when stress fluctuations exist only locally which leads to the angoricity (1/ α) being very small. This is the case when no neighboring stress fluctuation is "felt" within the mesoscopic region. This is realized experimentally (Peidong & Behringer (2009)). In this experiment, shear is applied to a small local region which can be considered a single mesoscopic region. The stress yielding is due entirely to the driving. The distribution of yield stresses in this case is exactly $\rho(\Gamma_m)$. Generally, in sheared granular systems (e.g. Geng & Behringer (2005)), we can get an idea for the form of $\rho(\Gamma_m)$ by looking at the tail of the stress distribution (large Γ). This is because large Γ values are accessed only when an activated process has not occurred to make the the system yield. They are also states that sample large Γ_m values.

Activated dynamics in stress space is not an entirely new concept. It was proposed by Eyring (Glasstone *et al* (1941)), and has been applied to analyze the velocity profile in dense granular flows (Pouliquen & Gutfraind (1996)). In our work, the stress-activation is a natural consequence of the ensemble based on angoricity.

We can write down a general solution to Eq. 3.7 regardless of the distribution of trap

depth $\rho(\Gamma_m)$. Eq. 3.7 can be simplified with a change of variable: $\delta\Gamma = \Gamma(t) - Sk\dot{\gamma}t$, which does not explicitly depend on time (away from the points of yielding). This eliminates the advective term in Eq. 3.7 which then becomes:

$$\frac{\partial}{\partial t}P(\Gamma_m,\delta\Gamma,t) = -\omega_0 e^{-\alpha(\Gamma_m - (\delta\Gamma + Sk\dot{\gamma}t))}P(\Gamma_m,\delta\Gamma,t) + \omega(t)\rho(\Gamma_m)\delta(\delta\Gamma + Sk\dot{\gamma}t) \quad (3.8)$$

A better intuition can be gained by solving for 3.8 while ignoring the second term on its r.h.s., the solution is:

$$P(\Gamma_m, \delta\Gamma, t) = P_0(\Gamma_m, \delta\Gamma) \exp\left(-\frac{\omega_0}{e^{\alpha\Gamma_m}} \int_0^t dt' e^{\alpha(\delta\Gamma + Sk\dot{\eta}')}\right)$$
(3.9)

The solution is just an exponential decay with the time interval replaced by a time integral. This is the "effective time interval" defined in (Sollich (1998)):

$$Z(t,t';\delta\Gamma) \equiv \int_{t'}^{t} dt'' e^{\alpha \left(\delta\Gamma + Sk \dot{\gamma}t''\right)}$$
(3.10)

In essence the behavior of an element in a trap is just that of a decaying process, $\sim e^{-t/\tau}$. For us, the time is replaced by the effective time interval $Z(t,0;\delta\Gamma)$ that grows much faster than linearly and the mean lifetime is $\tau = \omega_0^{-1} e^{\alpha \Gamma_m}$. After the stress collapse of the first buildup occurring at t', the element escapes into another trap chosen from the distribution $\rho(\Gamma_m)$ and starts to undergo its own decay process via the effective time. Therefore the full solution is:

$$P(\Gamma_{m},\delta\Gamma,t) = P_{0}(\Gamma_{m},\delta\Gamma)\exp\left(-\frac{\omega_{0}}{e^{\alpha\Gamma_{m}}}Z(t,0;\delta\Gamma)\right)$$

$$+ \int_{0}^{t} dt'\omega(t')\rho(\Gamma_{m})\delta\left(\delta\Gamma + Sk\dot{\gamma}t'\right)\exp\left(-\frac{\omega_{0}}{e^{\alpha\Gamma_{m}}}Z\left(t,t';\delta\Gamma\right)\right)$$
(3.11)

4. Theory predictions and comparison to experiments

Slow shearing experiments correspond to the long-time or steady state limit of our model. In such a limit we find a solution that is time independent:

$$P(\Gamma_m, \Gamma) = \rho(\Gamma_m) \exp\left(-\frac{\omega_0}{Sk\dot{\gamma} \alpha e^{\alpha \Gamma_m}} \left(e^{\alpha \Gamma} - 1\right)\right), \qquad (4.1)$$

subject to normalization. We now have a ensemble distribution function of Γ with which we can calculate the constitutive relation by taking the ensemble average of Γ . Using Eq. 3.6 we can write:

$$\sigma = \frac{1}{S} \langle \Gamma \rangle_{P(\Gamma_m, \Gamma)} = \frac{1}{S} \int_0^\infty d\Gamma \, \Gamma \int_0^\infty d\Gamma_m \, P(\Gamma_m, \Gamma)$$
(4.2)

We first consider the simplest case of a distribution of trap depths, $\rho(\Gamma_m) = \delta(\Gamma_m - \Gamma_0)$ with $\Gamma_0 > 0$. Although not a physical description, this choice will prove to be a fruitful exercise. Eq. 4.2 becomes:

$$\sigma = \frac{1}{\alpha S} \frac{\int_{1}^{\infty} dy \, y^{-1} \log(y) e^{-Ay}}{E_1(A)}$$
(4.3)

where the constant $A = \frac{\omega_0}{Sk\dot{\gamma}\alpha}e^{-\alpha\Gamma_0}$ and E_1 is the exponential integral with n = 1. In the interesting limit of $A \to 0$ or $\dot{\gamma} >> \omega_0 e^{-\alpha\Gamma_0}/Sk\alpha$, we can expand Eq. 4.3 to $O(A^0)$ and obtain:

$$\sigma = \frac{1}{2\alpha S} \log\left(\dot{\gamma}\right) + \frac{1}{2\alpha S} \left(\log\left(Sk\alpha / \omega_0\right) + \alpha \Gamma_0 - 2\gamma_c\right)$$
(4.4)

where γ_c is the Euler-Mascheroni constant $\simeq 0.577$. The leading behavior of the constitutive equation has a logarithmic dependence on the shear rate. This agrees qualitatively with experiments (Behringer *et al* (2008), Hartley & Behringer (2003)). In the opposite limit $A \rightarrow \infty$ or $\dot{\gamma} << \omega_0 e^{-\alpha \Gamma_0} / Sk\alpha$, we can expand Eq. 4.3 to O(1/A) and obtain:

$$\sigma = \frac{k \, e^{\alpha \Gamma_0}}{\omega_0} \dot{\gamma} \tag{4.5}$$

This reveals a Newtonian regime with viscosity $\eta = k e^{\alpha \Gamma_0} / \omega_0$.

(a) Constitutive equation for the exponentially decaying distribution of trap depths

As discussed in the previous section, an exponentially decaying $\rho(\Gamma_m)$ is a better description of granular experiments as well as spin-glasses. We use:

$$\rho(\Gamma_m) = \frac{1}{\alpha_0} e^{-\alpha_0 \Gamma_m} \tag{4.6}$$

where α_0 is a constant measuring the disorder in the stress landscape. Inserting Eq. 4.6 into Eq. 4.2 we obtain:

$$\sigma = \frac{1}{\alpha S} \log(Sk\dot{\gamma}\,\alpha/\omega_0) + \frac{1}{\alpha S} \frac{\int_0^\infty \frac{dW}{W^x} \frac{\log(W + \omega_0/Sk\dot{\gamma}\alpha)}{(W + \omega_0/Sk\dot{\gamma}\alpha)}\gamma(x,W)}{\int_0^\infty \frac{dW}{W^x(W + \omega_0/Sk\dot{\gamma}\alpha)}\gamma(x,W)}$$
(4.7)

where x is given by the ratio: $x = \alpha_0/\alpha$, and $\gamma(x, W)$ is the lower incomplete gamma function. Again we look in the limit of $\dot{\gamma} >> \omega_0 / k\alpha$ and the constitutive equation is approximated to zeroth order as:

$$\sigma = \frac{2}{\alpha S} \log(\dot{\gamma}) + \frac{1}{\alpha S} \log(\frac{Sk\alpha^2}{\omega_0 \alpha_0})$$
(4.8)

This shows that the logarithmic dependence of shear stress on shear rate is independent of the form of the distribution $\rho(\Gamma_m)$ used. In Fig. 2 we compare this result with the data obtained in 2D Couette granular shearing experiments (Hartley & Behringer (2006)).

In the opposite limit, $\dot{\gamma} \ll \omega_0 / Sk\alpha$ we again obtain a Newtonian regime:

$$\sigma = \frac{k}{\omega_0} \frac{x-1}{x-2} \dot{\gamma} \tag{4.9}$$

The viscosity diverges at x = 2, the same result is obtained in SGR (Sollich (1998)).

(b) Yield Stress

When $\dot{\gamma} = 0$, the stress has a finite value for $\alpha_0 < \alpha$ or x < 1. This is the yield stress, and it vanishes at the same point as the glassy transition point in Bouchaud's trap model.

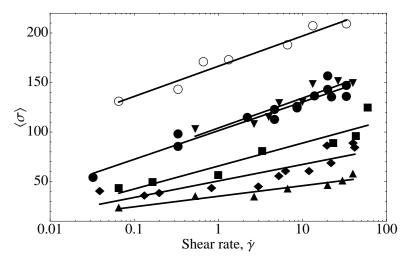


Figure 2. Linear-Log Plot of mean stress in a segment of 2D granular Couette experiment containing roughly 200 particles vs. shear rate. Data, taken from (Hartley & Behringer (2003)), are given for different packing fractions, which are given relative to the critical packing fraction ϕ_c where the system loses all rigidity. Various symbols are: upward triangles: $\phi = \phi_c + 0.00035$; diamonds: $\phi = \phi_c + 0.00141$; squares: $\phi = \phi_c + 0.00528$; solid disks: $\phi = \phi_c + 0.00528$; downward triangles: $\phi = \phi_c + 0.00800$; and hollow circles: $\phi = \phi_c + 0.01373$.

The yield stress can be calculated by inserting $\dot{\gamma} = 0$ into Eq. 4.2. Performing the Γ integral first in Eq. 4.2, we obtain:

$$\sigma = \frac{1}{\alpha S} \frac{\int_0^{\omega_0/Sk\gamma\alpha} dz \, z^{x-1}G(z)}{\int_0^{\omega_0/Sk\gamma\alpha} dz \, z^{x-1}E_1(z)},\tag{4.10}$$

where G(z) is the Meijer G-function:

$$G(z \mid \begin{array}{c} 1, 1 \\ 0, 0, 0 \end{array}) = \int_{1}^{\infty} dy \frac{\log(y)}{y} \exp(-z(y-1))$$

When $\dot{\gamma} = 0$, Eq. 4.10 can be calculated exactly:

$$\sigma_{y} \equiv \sigma(\dot{\gamma} = 0) = -k x \gamma_{c} - k x \frac{d}{dx} \log(\Gamma(x)), \qquad (4.11)$$

A plot of the yield stress is shown in Fig. 3

(c) The distribution of stress drops

It is often easier to measure distribution of stress drops in experiments than the stresses themselves, and the distribution provides a more stringent test of theoretical frameworks. While in a trap with depth Γ_m , the probability to build up the stress to a value of Γ is given by: (*cf* Eq. 4.1)

$$P_{s}(\Gamma) \propto exp\left(-\frac{\omega_{0}}{Sk\,\dot{\gamma}\,\alpha\,e^{\alpha\Gamma_{m}}}\left(e^{\alpha\Gamma}-1\right)\right)$$

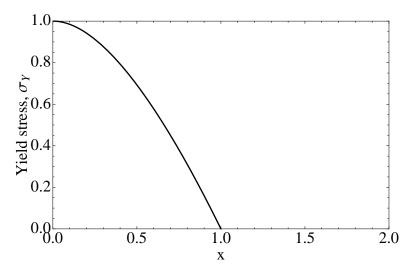


Figure 3. Theoretical Plot of the yield stress Eq. 4.11 as a function of $x = \alpha_0/\alpha$. It vanishes at x=1.

On the other hand, as the stress grows, it is increasingly likely to fail due to the activated process. The rate of failure is given by:

$$P_f(\Gamma) \propto e^{-\alpha(\Gamma_m - \Gamma)}$$

Then, the probability of building the stress up to Γ and then to fail at this point is given by the product $P_s \times P_f$. Since the stress falls to zero after a failure event, we can call the magnitude of the stress drop $\Delta\Gamma$. Its distribution for a given $\rho(\Gamma_m)$ is proportional to:

$$P(\Delta\Gamma) \propto P_s(\Delta\Gamma)P_f(\Delta\Gamma)$$

Also sum over all possible traps:

$$P(\Delta\Gamma) \propto \int d\Gamma_m \rho(\Gamma_m) P_s(\Delta\Gamma) P_f(\Delta\Gamma)$$
(4.12)

Using the exponentially decaying distribution $\rho(\Gamma_m) = e^{-\alpha_0 \Gamma_m}$, we obtain the normalized distribution:

$$P(\Delta\Gamma) = x \alpha \left(\frac{\omega_0}{Sk\dot{\gamma}\alpha}\right)^{-x} e^{\alpha\Delta\Gamma} \left(e^{\alpha\Delta\Gamma} - 1\right)^{-1-x} \gamma \left(1+x, \frac{\omega_0}{Sk\dot{\gamma}\alpha}(e^{\alpha\Delta\Gamma} - 1)\right)$$
(4.13)

where we see the lower incomplete gamma function again. There are three regimes in which Eq. 4.13 can be simplified. First, using the limit $y^{-\beta} \gamma(\beta, y) \rightarrow 1/\beta$ as $y \rightarrow 0$, we get:

$$P(\Delta\Gamma) = \left(\frac{x}{x+1}\right) \frac{\omega_0}{Sk \,\dot{\gamma}} \, e^{\alpha \Delta\Gamma} \, when \quad \frac{\omega_0}{Sk \dot{\gamma} \alpha} (e^{\alpha \Delta\Gamma} - 1) \to 0 \tag{4.14}$$

The opposite limit for the lower incomplete gamma function is $\gamma(\beta, y) \rightarrow (\beta - 1)!$ as $y \rightarrow \infty$ for which we get:

$$P(\Delta\Gamma) = \alpha x^{2}(x-1)! \left(\frac{\omega_{0}}{Sk \dot{\gamma} \alpha}\right)^{-x} e^{\alpha \Delta \Gamma} \left(e^{\alpha \Delta \Gamma} - 1\right)^{-1-x} when \quad \frac{\omega_{0}}{Sk \dot{\gamma} \alpha} \left(e^{\alpha \Delta \Gamma} - 1\right) \to \infty$$

$$(4.15)$$

	• · ·		e e	
$\phi - \phi_c$	Strain Rate $\dot{\gamma}$ (mHz)	α	α_0	$x = \alpha_0 / \alpha$
0.0053	0.3318	0.7000	0.32473	0.4639
	2.2148	1.0000	0.2339	0.2339
	4.6568	1.4000	0.19054	0.1361
	8.6491	2.0000	0.1624	0.0812
	13.9722	4.0000	0.1244	0.0311
0.0014	0.0390	0.6000	0.34872	0.5812
	0.1322	0.6000	0.3279	0.5465
	0.1987	0.6000	0.34566	0.5761
	0.8308	0.7000	0.3115	0.4450
	2.9933	0.9000	0.25857	0.2873
	5.2490	1.0000	0.2366	0.2366
	6.3203	1.2000	0.21372	0.1781
	11.9760	1.3000	0.18083	0.1391
	19.6279	4.0000	0.1428	0.0357
	21.9567	6.0000	0.1836	0.0306
	0.0657	0.5000	0.30135	0.6027
	0.5314	0.5000	0.26265	0.5253
	2.6607	0.7000	0.24444	0.3492
	6.6529	0.8000	0.1928	0.2410
	11.9760	1.1000	0.17061	0.1551
	19.9606	1.2000	0.17316	0.1443
	29.9413	1.2000	0.15372	0.1281
	39.9221	1.5000	0.1344	0.0896
0.0088	0.5314	0.5000	0.2375	0.4750
	2.6607	0.9000	0.25146	0.2794
	3.9848	1.0000	0.2282	0.2282
	5.3155	1.2000	0.21312	0.1776
	9.9998	1.6000	0.1776	0.1110
	13.3068	2.5000	0.163	0.0652
0.0137	0.0657	0.4000	0.25472	0.6368
	0.3318	0.5000	0.33945	0.6789
	0.6645	0.5000	0.27425	0.5485
	1.3299	0.5000	0.26505	0.5301
	2.6607	1.3000	0.33384	0.2568
	3.3260	1.4000	0.24458	0.1747
	6.6529	1.5000	0.2097	0.1398
	13.3068	4.0000	0.1776	0.0444

 Table 1. Results of fitting Eq. 4.15 to the experimental data of Hartley & Behringer (2003)

Finally, the more extreme case of Eq. 4.15 as $\Delta\Gamma \rightarrow \infty$:

$$P(\Delta\Gamma) = \alpha \, x \, x! \left(\frac{\omega_0}{Sk \, \dot{\gamma} \alpha}\right)^{-x} e^{-\alpha_0 \Delta \Gamma} when \quad \Delta\Gamma \to \infty \tag{4.16}$$

In Eq. 4.16, we recover the exponential distribution of depths.

With an analytical form of $P(\Delta\Gamma)$, we can compare and fit to data obtained by Hartley & Behringer (2003). The data is fitted to the form Eq. 4.15 and therefore contains two fitting parameters: α and α_0 . Table 1 shows the fitting results. In Fig. 4, four fitting results are plotted and compared with data. As seen from Table 1, both α and α_0 are functions of the

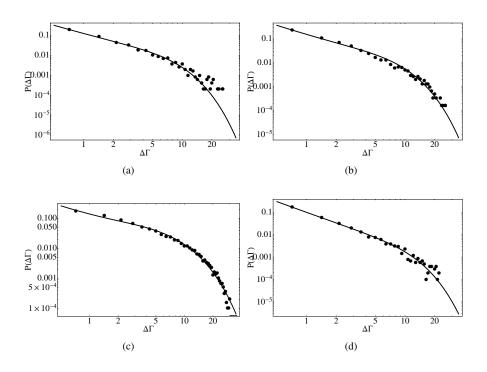


Figure 4. Log-Log plot of experimental distribution of stress drops and its fitting to Eq. 4.15. The experimental and fitting parameters are: (a) $\dot{\gamma} = 0.3318mHz$, $\phi - \phi_c = 0.0053$, $\alpha = 0.70$, $\alpha_0 = 0.3247$, (b) $\dot{\gamma} = 0.9972mHz$, $\phi - \phi_c = 0.0053$, $\alpha = 0.7$, $\alpha_0 = 0.2660$, (c) $\dot{\gamma} = 5.3155mHz$, $\phi - \phi_c = 0.0088$, $\alpha = 1.2$, $\alpha_0 = 0.2131$, and (d) $\dot{\gamma} = 0.0657mHz$, $\phi - \phi_c = 0.0137$, $\alpha = 0.4$, $\alpha_0 = 0.2547$.

shear rate and the packing fraction. The data fitting gives us insights into the relationship between the shear-angoricity ($x = \alpha_0/\alpha$), the shear rate ($\dot{\gamma}$), and the packing fraction $\phi - \phi_c$. We can see this relation in a plot of x vs. $\dot{\gamma}$ in Fig. 5 for different $\phi - \phi_c$. The first observation one makes is that x is controlled by both $\dot{\gamma}$, and $\phi - \phi_c$, implying that the SGR assumption of x being independent of the shear rate does not apply to these measurements in sheared, granular media. In addition, over a decade of $\phi - \phi_c$ values, and three decades of $\dot{\gamma}$, x seems to be described by a scaling form:

$$x = f_+ \left(\frac{\dot{\gamma}}{|\phi - \phi_c|^{\Delta}}\right) , \qquad (4.17)$$

with $\Delta \simeq -0.4$, and the scaling function (for $\phi \ge \phi_c$) $f_+(z)$ being a decreasing function of its argument, z. The dependence on $\dot{\gamma}$ is, however, weaker than the dependence on $\phi - \phi_c$. Although better statistics are needed to pin down the scaling form, it is intriguing to examine its consequences as such. The scaling itself hints at ($\phi - \phi_c = 0, \dot{\gamma} = 0$) being a critical point, which is consistent with the observations of Olsson & Teitel (2007), and the idea of Point J being a special point in the jamming phase diagram (Liu & Nagel (1998)). At zero shear rate, x becomes independent of $\phi - \phi_c$, and the scaling form is, therefore, consistent with the packings possessing a yield stress for all $\phi > \phi_c$. From the perspective of x being the fluctuation temperature, the observation is that stress fluctuations grow as ϕ approaches ϕ_c from above. Experiments do indicate growing fluctuations as a

system approaches the unjamming transition below which it cannot sustain shear (Howell & Behringer (1999).

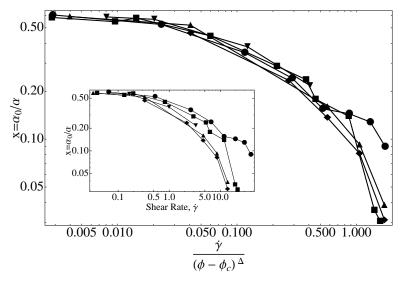


Figure 5. Log-log plot of the scaled the relationship (Eq. 4.17). The scaling exponent is found to be: $\Delta = -0.4$ The data points are: disks: $\phi - \phi_c = 0.0004$, squares: $\phi - \phi_c = 0.0014$, diamonds: $\phi - \phi_c = 0.0053$, upward triangles: $\phi - \phi_c = 0.0053$, and downward triangles: $\phi - \phi_c = 0.0053$. **Inset:** Unscaled log-log plot of *x* vs. $\dot{\gamma}$.

5. Conclusion

A stress-based statistical ensemble has been used in conjunction with the idea of a stress landscape to construct a model for granular rheology. Comparisons of the model to experiments on slowly sheared granular media indicate that the theoretical framework provides a semiquantitative description of the stress-response. The framework is an extension of the Soft Glassy Rheology approach, and the stress ensemble provides a natural definition for the fluctuation temperature. This fluctuation temperature can be obtained by fitting the theoretical predictions to experiments, and the results show that fluctuations are largest at the special point, Point J, where the shear rate goes to zero and the packing fraction approaches the critical value below which one cannot construct a mechanically stable state of grains. In future work, we intend to extend the model to include volume fluctuations since Reynold's dilatancy is one of the signature properties of granular matter (Reynold (1885)). A fundamental premise of the stress ensemble framework is that just as in thermal equilibrium temperature is equalized, for a system in granular equilibrium, the angoricity is the same everywhere inside the system. Comparison to simulations has shown this to be true for a system under pure compression (Henkes et al (2007)). If we assume the same to be true for the shear-angoricity x, then according to Eq. 4.17, the local packing fraction has to adjust to the local shear rate and regions of increased shear rate have lower packing fractions. An interesting question to ask is whether this is the origin of Reynold's dilatancy.

We acknowledge many helpful discussions with Mike Cates, R. Behringer, Trush Majmudar, Gregg Lois, Jie Zhang, Mitch Mailman, and Corey O'Hern. DB acknowledges the hospitality of Duke University where some of this work was done, and BC acknowledges the hospitality of the Aspen Center for Physics, where a lot of the ideas took shape. This work was funded by the grant NSF-DMR 0549762.

References

- Ball, R.C., & Blumenfeld, R. 2002 Stress Field in Granular Systems: Loop Forces and Potential Formulation *Phys. Rev. Lett.* 88, 115505.
- Behringer, R. P., Bi D., Henkes, S., Chakraborty, B. & Hartley, R. R. 2008 Why Do Granular Materials Stiffen with Shear Rate? Test of Novel Stress-Based Statistics. *Phys. Rev. Lett.* 101, 208301.
- Bertin, E., Dauchot, O. & Droz, M. 2006 Definition and Relevance of Nonequilibrium Intensive Thermodynamic Parameters. *Phys. Rev. Lett.* 96, 12060.
- Blumenfeld, R. & Edwards, S. F. 2003 Granular Entropy: Explicit Calculations for Planar Assemblies. *Phys. Rev. Lett.* **90**, 114303.
- Blumenfeld, R. 2004 Stresses in isostatic granular systems and emergence of force chains. *Phys. Rev. Lett.* **93**, 108301.
- Bouchad, J. -P., Cugliandolo, L., Kurchan, J. & Mézard, M. 1996 Mode-coupling approximations, glass theory and disordered systems. *Physica A* 226, 243–273.
- Bouchaud, J. -P. & Georges, A. 1990 Anomalous diffusion in disordered media: Statistical mechanisms, models and physical applications. *Physics Reports* 195, 127–293.
- Bouchaud, J. -P. 2003 Slow Relaxations and Nonequilibrium Dynamics in Condensed Matter (ed. J. -L. Barra, J. Dalibard, M. Feigelman, & J. Kurchan). Berlin: Springer.
- Callen, H. 1960 Thermododynamics. New York: Wiley & Sons.
- Cates, M. E., Wittmer, J. P., Bouchaud, J.-P. & Claudin, P. 1998 Jamming, Force Chains, and Fragile Matter. *Phys. Rev. Lett.* 81, 1841–1844.
- Edwards, S. F. & Blumenfeld R. 2007 The thermodynamics of granular materials. In *Physics of Granular Materials* (ed. A. Mehta). Cambridge: Cambridge University Press.
- Glasstone, S., Laidler, K. J., & Eyring, H. 1941 *The theory of rate processes*. New York: McGraw-Hill.
- Goldenfeld N. 1992 Lectures on Phase Transitions and the Renormalization Group. Boulder: Westview Press.
- Hartley, R. R. & Behringer, R. P. 2003 Logarithmic rate dependence of force networks in sheared granular materials. *Nature*, 421, 928–931.
- Henkes, S. & Chakraborty B. 2009 Statistical mechanics framework for static granular matter. *Phys. Rev. E* 79, 061301.

- Henkes, S., O'Hern, C. S., & Chakraborty, B. 2007 Entropy and Temperature of a Static Granular Assembly: An Ab Initio Approach. *Phys. Rev. Lett.* 99, 038002.
- Jaynes, E. T. 1957 Information Theory and Statistical Mechanics. Phys. Rev. 106, 620–630.
- Kramers, H. A. 1940 Brownian motion in a field of force and the diffusion model of chemical reactions. *Physica*, 284–340.
- Liu, A. J. & Nagel S. R. 1998 Nonlinear dynamics: Jamming is not just cool any more. *Nature* 396, 21–22.
- Lois, G., Majmudar, T., Zhang, J., Chakraborty, B., O'Hern, C. & Behringer, R.P. 2009 Complexity as the origin of stress correlations in granular packings. Unplublished, to be submitted to *Phys. Rev. Lett.*
- Metzger, P. 2008 H theorem for contact forces in granular materials. *Phys. Rev.* E 77, 011307.
- Monthus, C., & Bouchaud, J. -P. 1996 Models of traps and glass phenomenology. J. Phys. A 29, 3847–3869.
- Moukarzel, C. F. 1998 Isostatic Phase Transition and Instability in Stiff Granular Materials. *Phys. Rev. Lett.* **81**, 1634–1637.
- Olsson, P. & Teitel, S. 2007 Critical Scaling of Shear Viscosity at the Jamming Transition. *Phys. Rev. Lett.* **99**, 178001.
- Pouliquen, O. & Gutfraind, R. 1996 Stress fluctuations and shear zones in quasistatic granular chute flows. *Phys. Rev.* E **53**, 552–561
- Reynolds, O. 1885 On the dilatancy of media composed of rigid particles in contact, with experimental illustrations. *Phil. Mag.* Ser. 5, **50**, 469-481.
- Sollich, P. 1998 Rheological constitutive equation for a model of soft glassy materials. *Phys. Rev.* B **58**, 738–759.
- Tkachenko, A. & Witten, T. 1999 Stress propagation through frictionless granular material. *Phys. Rev.* E **60**, 687–696.
- Wyart, M. 2005 On the rigidity of amorphous solids. Ann. Phys. Fr. 30, 1-96.
- Yu, P. 2008 Stick-slip in a 2D granular medium. Ph.D. thesis, Duke University, Durham, NC