# Search for Lepton Flavor and Lepton Number Violating $\tau$ Decays into a Lepton and Two Charged Mesons

Y. Miyazaki,<sup>24</sup> H. Aihara,<sup>44</sup> K. Arinstein,<sup>1,33</sup> V. Aulchenko,<sup>1,33</sup> T. Aushev,<sup>19,13</sup> A. M. Bakich,<sup>40</sup> V. Balagura,<sup>13</sup> E. Barberio,<sup>23</sup> A. Bay,<sup>19</sup> K. Belous,<sup>11</sup> V. Bhardwaj,<sup>35</sup> M. Bischofberger, <sup>25</sup> A. Bondar, <sup>1,33</sup> M. Bračko, <sup>21,14</sup> T. E. Browder, <sup>7</sup> P. Chang, <sup>28</sup> A. Chen, <sup>26</sup> B. G. Cheon, <sup>6</sup> I.-S. Cho, <sup>48</sup> Y. Choi, <sup>39</sup> J. Dalseno, <sup>22,41</sup> M. Dash, <sup>47</sup> W. Dungel, <sup>12</sup> S. Eidelman, <sup>1, 33</sup> D. Epifanov, <sup>1, 33</sup> M. Feindt, <sup>16</sup> N. Gabyshev, <sup>1, 33</sup> A. Garmash, 1,33 P. Goldenzweig, H. Ha, 17 J. Haba, K. Hara, 24 Y. Hasegawa, 38 K. Hayasaka,  $^{24}$  H. Hayashii,  $^{25}$  Y. Horii,  $^{43}$  Y. Hoshi,  $^{42}$  W.-S. Hou,  $^{28}$  H. J. Hyun,  $^{18}$ T. Iijima,<sup>24</sup> K. Inami,<sup>24</sup> R. Itoh,<sup>8</sup> M. Iwasaki,<sup>44</sup> Y. Iwasaki,<sup>8</sup> T. Julius,<sup>23</sup> D. H. Kah,<sup>18</sup> J. H. Kang, <sup>48</sup> H. Kawai, <sup>2</sup> T. Kawasaki, <sup>31</sup> H. O. Kim, <sup>18</sup> J. H. Kim, <sup>39</sup> S. K. Kim, <sup>37</sup> Y. I. Kim, <sup>18</sup> Y. J. Kim, <sup>5</sup> B. R. Ko, <sup>17</sup> S. Korpar, <sup>21, 14</sup> P. Križan, <sup>20, 14</sup> P. Krokovny, <sup>8</sup> R. Kumar, <sup>35</sup> T. Kumita, <sup>45</sup> A. Kuzmin, <sup>1,33</sup> Y.-J. Kwon, <sup>48</sup> S.-H. Kyeong, <sup>48</sup> S.-H. Lee, <sup>17</sup> T. Lesiak,  $^{29,\,4}$  J. Li,  $^7$  C. Liu,  $^{36}$  D. Liventsev,  $^{13}$  R. Louvot,  $^{19}$  A. Matyja,  $^{29}$  S. McOnie,  $^{40}$ K. Miyabayashi, <sup>25</sup> H. Miyata, <sup>31</sup> T. Nagamine, <sup>43</sup> Y. Nagasaka, <sup>9</sup> E. Nakano, <sup>34</sup> M. Nakao, <sup>8</sup> S. Nishida, K. Nishimura, O. Nitoh, T. Ohshima, S. Okuno, S. L. Olsen, P. Pakhlov, <sup>13</sup> G. Pakhlova, <sup>13</sup> H. Palka, <sup>29</sup> C. W. Park, <sup>39</sup> H. Park, <sup>18</sup> H. K. Park, <sup>18</sup> R. Pestotnik, <sup>14</sup> L. E. Piilonen, <sup>47</sup> A. Poluektov, <sup>1,33</sup> Y. Sakai, <sup>8</sup> O. Schneider, <sup>19</sup> C. Schwanda, <sup>12</sup> K. Senyo, <sup>24</sup> M. Shapkin, <sup>11</sup> V. Shebalin, <sup>1,33</sup> J.-G. Shiu, <sup>28</sup> B. Shwartz, <sup>1,33</sup> A. Sokolov, <sup>11</sup> E. Solovieva, <sup>13</sup> S. Stanič, <sup>32</sup> M. Starič, <sup>14</sup> T. Sumiyoshi, <sup>45</sup> G. N. Taylor, <sup>23</sup> Y. Teramoto,<sup>34</sup> I. Tikhomirov,<sup>13</sup> S. Uehara,<sup>8</sup> Y. Unno,<sup>6</sup> S. Uno,<sup>8</sup> P. Urquijo,<sup>23</sup> Y. Usov, <sup>1,33</sup> G. Varner, <sup>7</sup> A. Vinokurova, <sup>1,33</sup> C. H. Wang, <sup>27</sup> P. Wang, <sup>10</sup> Y. Watanabe, <sup>15</sup> R. Wedd, <sup>23</sup> E. Won, <sup>17</sup> B. D. Yabsley, <sup>40</sup> Y. Yamashita, <sup>30</sup> Y. Yusa, <sup>47</sup> Z. P. Zhang, <sup>36</sup> V. Zhilich, <sup>1,33</sup> V. Zhulanov, <sup>1,33</sup> T. Zivko, <sup>14</sup> A. Zupanc, <sup>14</sup> and O. Zyukova<sup>1,33</sup>

# (The Belle Collaboration)

<sup>1</sup>Budker Institute of Nuclear Physics, Novosibirsk, Russian Federation

<sup>2</sup>Chiba University, Chiba, Japan

<sup>3</sup>University of Cincinnati, Cincinnati, OH, USA

<sup>4</sup>T. Kościuszko Cracow University of Technology, Krakow, Poland

<sup>5</sup>The Graduate University for Advanced Studies, Hayama, Japan

<sup>6</sup>Hanyang University, Seoul, South Korea

<sup>7</sup>University of Hawaii, Honolulu, HI, USA

<sup>8</sup>High Energy Accelerator Research Organization (KEK), Tsukuba, Japan

<sup>9</sup>Hiroshima Institute of Technology, Hiroshima, Japan <sup>10</sup>Institute of High Energy Physics, Chinese Academy of Sciences, Beijing, PR China <sup>11</sup>Institute for High Energy Physics, Protvino, Russian Federation <sup>12</sup>Institute of High Energy Physics, Vienna, Austria <sup>13</sup>Institute for Theoretical and Experimental Physics, Moscow, Russian Federation <sup>14</sup>J. Stefan Institute, Ljubljana, Slovenia <sup>15</sup>Kanagawa University, Yokohama, Japan <sup>16</sup>Institut für Experimentelle Kernphysik, Universität Karlsruhe, Karlsruhe, Germany <sup>17</sup>Korea University, Seoul, South Korea <sup>18</sup>Kyunqpook National University, Taegu, South Korea <sup>19</sup>École Polytechnique Fédérale de Lausanne, EPFL, Lausanne, Switzerland <sup>20</sup>Faculty of Mathematics and Physics, University of Ljubljana, Ljubljana, Slovenia <sup>21</sup>University of Maribor, Maribor, Slovenia <sup>22</sup>Max-Planck-Institut für Physik, München, Germany <sup>23</sup>University of Melbourne, Victoria, Australia <sup>24</sup>Nagoya University, Nagoya, Japan <sup>25</sup>Nara Women's University, Nara, Japan <sup>26</sup>National Central University, Chung-li, Taiwan <sup>27</sup>National United University, Miao Li, Taiwan <sup>28</sup>Department of Physics, National Taiwan University, Taipei, Taiwan <sup>29</sup>H. Niewodniczanski Institute of Nuclear Physics, Krakow, Poland <sup>30</sup>Nippon Dental University, Niigata, Japan <sup>31</sup>Niiqata University, Niiqata, Japan <sup>32</sup>University of Nova Gorica, Nova Gorica, Slovenia <sup>33</sup>Novosibirsk State University, Novosibirsk, Russian Federation <sup>34</sup>Osaka City University, Osaka, Japan <sup>35</sup>Panjab University, Chandigarh, India <sup>36</sup>University of Science and Technology of China, Hefei, PR China <sup>37</sup>Seoul National University, Seoul, South Korea <sup>38</sup>Shinshu University, Nagano, Japan <sup>39</sup>Sungkyunkwan University, Suwon, South Korea <sup>40</sup>School of Physics, University of Sydney, NSW 2006, Australia <sup>41</sup>Excellence Cluster Universe, Technische Universität München, Garching, Germany <sup>42</sup>Tohoku Gakuin University, Tagajo, Japan <sup>43</sup>Tohoku University, Sendai, Japan <sup>44</sup>Department of Physics, University of Tokyo, Tokyo, Japan <sup>45</sup>Tokyo Metropolitan University, Tokyo, Japan <sup>46</sup> Tokyo University of Agriculture and Technology, Tokyo, Japan <sup>47</sup>IPNAS, Virginia Polytechnic Institute and State University, Blacksburg, VA, USA <sup>48</sup>Yonsei University, Seoul, South Korea

## Abstract

We search for lepton flavor and lepton number violating  $\tau$  decays into a lepton ( $\ell$  = electron or muon) and two charged mesons  $(h, h' = \pi^{\pm} \text{ or } K^{\pm})$ ,  $\tau^{-} \to \ell^{-}h^{+}h'^{-}$  and  $\tau^{-} \to \ell^{+}h^{-}h'^{-}$ , using 671 fb<sup>-1</sup> of data collected with the Belle detector at the KEKB asymmetric-energy  $e^{+}e^{-}$  collider. We obtain 90% C.L. upper limits on the branching fractions in the range  $(4.4 - 8.8) \times 10^{-8}$  for  $\tau \to ehh'$ , and  $(3.3 - 16) \times 10^{-8}$  for  $\tau \to \mu hh'$  processes. These results improve upon previously published upper limits by factors between 1.6 to 8.8.

PACS numbers: 11.30.Fs; 13.35.Dx; 14.60.Fg

#### INTRODUCTION

Lepton flavor violation (LFV) in charged lepton decays is forbidden or highly suppressed even if neutrino mixing is included. However, LFV appears in various extensions of the Standard Model (SM), such as supersymmetry, leptoquark and many other models [1, 2, 3, 4, 5, 6, 7, 8]. Some of these models predict branching fractions which, for certain combinations of model parameters, can be as high as  $10^{-7}$ ; these rates are already accessible in high-statistics B-factory experiments. Here, we search for  $\tau$  decays [ $\dagger$ ] into one lepton ( $\ell$  = electron or muon) and two charged mesons  $(h, h' = \pi^{\pm} \text{ or } K^{\pm})$  including lepton flavor and lepton number violation ( $\tau^{-} \to \ell^{-} h^{-} h'^{+}$  and  $\tau^{-} \to \ell^{+} h^{-} h'^{-}$ ) [ $\ddagger$ ], with a data sample of 671 fb<sup>-1</sup> collected at the  $\Upsilon(4S)$  resonance and 60 MeV below with the Belle detector at the KEKB asymmetric-energy  $e^{+}e^{-}$  collider [9]. Previously, we reported 90% confidence level (C.L.) upper limits on these LFV branching fractions using 158 fb<sup>-1</sup> of data; the results were in the range  $(1.6-8.0) \times 10^{-7}$  [10]. The BaBar collaboration has also obtained 90% C.L. upper limits in the range  $(0.7-4.8) \times 10^{-7}$  [11]. using 221 fb<sup>-1</sup> of data

The Belle detector is a large-solid-angle magnetic spectrometer that consists of a silicon vertex detector (SVD), a 50-layer central drift chamber (CDC), an array of aerogel threshold Cherenkov counters (ACC), a barrel-like arrangement of time-of-flight scintillation counters (TOF), and an electromagnetic calorimeter comprised of CsI(Tl) crystals (ECL), all located inside a superconducting solenoid coil that provides a 1.5 T magnetic field. An iron flux-return located outside the coil is instrumented to detect  $K_L^0$  mesons and to identify muons (KLM). The detector is described in detail elsewhere [12].

Particle identification is very important for this measurement. We use hadron identification likelihood variables based on the ratio of the energy deposited in the ECL to the momentum measured in the SVD and CDC, the shower shape in the ECL, the particle range in the KLM, the hit information from the ACC, the dE/dx information in the CDC, and the particle time-of-flight from the TOF. To distinguish hadron species, we use likelihood ratios,  $\mathcal{P}(i/j) = \mathcal{L}_i/(\mathcal{L}_i + \mathcal{L}_j)$ , where  $\mathcal{L}_i$  ( $\mathcal{L}_j$ ) is the likelihood for the detector response to a track with flavor hypothesis i (j). For lepton identification, we form likelihood ratios  $\mathcal{P}(e)$  [13] and  $\mathcal{P}(\mu)$  [14] based on the electron and muon probabilities, respectively, which are determined by the responses of the appropriate subdetectors.

In order to estimate the signal efficiency and optimize the event selection, we use Monte Carlo (MC) simulated event samples. The signal and background events from generic  $\tau^+\tau^-$  decays are generated by KKMC/TAUOLA [15]. For the signal MC sample, we generate  $\tau^+\tau^-$  pairs, where one  $\tau$  decays into a lepton and two charged mesons, using a three-body phase space model, and the other  $\tau$  decays generically. Other backgrounds, including  $B\bar{B}$  and continuum  $e^+e^- \to q\bar{q}$  (q=u,d,s,c) events, Bhabha events, and two-photon processes are generated by EvtGen [16], BHLUMI [17], and AAFH [18], respectively. The event selection is optimized mode-by-mode since the backgrounds are mode dependent. All kinematic variables are calculated in the laboratory frame unless otherwise specified. In

<sup>[†]</sup> Throughout this paper, charge-conjugate modes are implied unless stated otherwise.

<sup>[‡]</sup> The notation " $\tau \to \ell h h'$ " indicates both  $\tau^- \to \ell^- h^+ h'^-$  and  $\tau^- \to \ell^+ h^- h'^-$  modes.

particular, variables calculated in the  $e^+e^-$  center-of-mass (CM) system are indicated by the superscript "CM".

#### **EVENT SELECTION**

Since the majority of  $\tau$  decays produce one-prong final states [19], we search for  $\tau^+\tau^-$  events in which one  $\tau$  (the signal  $\tau$ ) decays into a lepton and two charged mesons ( $\pi^{\pm}$  or  $K^{\pm}$ ) and the other  $\tau$  (the tag  $\tau$ ) decays into one charged track with any number of additional photons and neutrinos. Candidate  $\tau$ -pair events are required to have four tracks with zero net charge.

We start by reconstructing four charged tracks and any number of photons within the fiducial volume defined by  $-0.866 < \cos \theta < 0.956$ , where  $\theta$  is the polar angle relative to the direction opposite to that of the incident  $e^+$  beam in the laboratory frame. The transverse momentum  $(p_t)$  of each charged track and the energy of each photon  $(E_{\gamma})$  are required to satisfy  $p_t > 0.1 \text{ GeV}/c$  and  $E_{\gamma} > 0.1 \text{ GeV}$ , respectively. For each charged track, the distance of the closest point with respect to the interaction point is required to be less than 0.5 cm in the transverse direction and less than 3.0 cm in the longitudinal direction.

Using the plane perpendicular to the CM thrust axis [20], which is calculated from the observed tracks and photon candidates, we separate the particles in an event into two hemispheres. These are referred to as the signal and tag sides. The tag side contains one charged track while the signal side contains three charged tracks. We require one charged track on the signal side to be identified as a lepton. The lepton identification criteria are  $\mathcal{P}(\ell) > 0.95$  and the momentum thresholds are listed in Table I. The electron (muon) identification efficiency is 91% (85%) while the probability to misidentify a pion as an electron (a muon) is below 0.5% (2%). In order to take into account the emission of bremsstrahlung photons from the electron, the momentum of each electron track is reconstructed by adding the momentum of every photon within 0.05 rad along the track. To reduce generic  $\tau^+\tau^-$  and  $q\bar{q}$  background events, we veto events that have a photon on the signal side.

To ensure that the missing particles are neutrinos rather than photons or charged particles that pass outside the detector acceptance, we impose requirements on the missing momentum  $\vec{p}_{\text{miss}}$ , which is calculated by subtracting the vector sum of the momenta of all tracks and photons from the sum of the  $e^+$  and  $e^-$  beam momenta. We require that the magnitude of  $\vec{p}_{\text{miss}}$  be greater than 1.0 GeV/c, and that its direction point into the fiducial volume of the detector. Furthermore, we reject the event if the direction of the missing momentum traverses the gap between the barrel and endcap of the ECL. Since neutrinos are emitted only on the tag side, the direction of  $\vec{p}_{\text{miss}}$  should lie within the tag side of the event. The cosine of the opening angle between  $\vec{p}_{\text{miss}}$  and the charged track on the tag side in the CM system,  $\cos \theta_{\text{tag-miss}}^{\text{CM}}$ , should be in the range  $0.4 < \cos \theta_{\text{tag-miss}}^{\text{CM}} < 0.98$ .

The remaining two tracks on the signal side are identified as  $K^{\pm}$  ( $\pi^{\pm}$ ) if they satisfy the condition  $\mathcal{P}(K/\pi) > 0.8$  (< 0.4). If either track has a value in the intermediate range, 0.4 <  $\mathcal{P}(K/\pi) < 0.8$ , the event is rejected. The kaon (pion) identification efficiency is 80% (88%) while the probability to misidentify a pion (kaon) as a kaon (a pion) is below 10% (12%). In order to reduce background from mesons reconstructed from photon conversions (i.e.

TABLE I: Selection criteria for lepton momentum  $(p_{\ell})$  and magnitude of thrust (T).

Mode	$p_{\ell} \; (\mathrm{GeV}/c)$	T
$ au  o \mu\pi\pi$	$p_{\mu} > 1.4$	0.90 < T < 0.97
$\tau \to \mu K \pi$	$p_{\mu} > 1.1$	0.92 < T < 0.98
$\tau \to \mu K K$	$p_{\mu} > 0.8$	0.92 < T < 0.98
$ au  o e\pi\pi$	$p_e > 0.6$	0.90 < T < 0.97
$\tau \to eK\pi$	$p_e > 0.4$	0.90 < T < 0.97
$\tau \to eKK$	$p_e > 0.4$	0.90 < T < 0.98

 $\gamma \to e^+e^-$ ), we require that two charged meson candidates have  $\mathcal{P}(e) < 0.1$ . Furthermore, we require  $\mathcal{P}(\mu) < 0.1$  to suppress the two-photon background process  $e^+e^- \to e^+e^-\mu^+\mu^-$ .

To reject  $q\bar{q}$  background, we require the magnitude of the thrust (T) to be in the ranges given in Table I (see Fig. 1 (a) and Fig. 2 (a)). We also require 5.5 GeV  $< E_{\rm vis}^{\rm CM} < 10.0$  GeV, where  $E_{\rm vis}^{\rm CM}$  is the total visible energy in the CM system, defined as the sum of the energies of the lepton, two charged mesons, the charged track on the tag side (with a pion mass hypothesis) and all photon candidates (see Fig. 1 (b)). The invariant mass reconstructed from the charged track and any photons on the tag side  $m_{\rm tag}$ , is required to be less than  $1.00~{\rm GeV}/c^2$  (see Fig.2 (b)). In order to reduce  $q\bar{q}$  background, a kaon veto  $\mathcal{P}(K/\pi) < 0.8$  is applied to the lepton and tracks on the tag side for the  $\mu\pi K$  and  $\mu KK$  modes.

We remove events if  $K_S^0$  candidates are reconstructed from two oppositely-charged tracks on the signal side with an invariant mass  $0.470~{\rm GeV}/c^2 < M_{\pi^+\pi^-} < 0.525~{\rm GeV}/c^2$ , assuming the pion mass for both tracks, and the  $\pi^+\pi^-$  vertex is displaced from the interaction point (IP) in the direction of the pion pair momentum [21]. Events including a  $K_L^0$  meson also constitute background since the undetected  $K_L^0$  results in fake missing momentum. Therefore, we veto events with  $K_L^0$  candidates, which are selected from hit clusters in the KLM that are not associated with either an ECL cluster or with a charged track [22], for the  $\mu hh'$  modes.

To suppress the BB and  $q\bar{q}$  background, we require that the number of photons on the tag side  $n_{\gamma}^{\text{TAG}}$  be  $n_{\gamma}^{\text{TAG}} \leq 2$  and  $n_{\gamma}^{\text{TAG}} \leq 1$  for hadronic and leptonic tag decays, respectively (see Fig. 3). For all kinematic distributions shown in Figs. 1, 2 and 3, reasonable agreement between the data and background MC is observed.

To reduce two-photon background, we apply an electron veto  $\mathcal{P}(e) < 0.1$  to the track on the tag side for the  $e\pi\pi$  and  $e\pi K$  modes. Furthermore, we require that the momentum of the electron and track on the tag side in the CM system be less than 4.5 GeV/c to reduce Bhabha background in the  $e\pi\pi$  modes.

Finally, to suppress backgrounds from generic  $\tau^+\tau^-$  and  $q\bar{q}$  events, we apply a selection based on the magnitude of the missing momentum  $p_{\rm miss}$  and the missing mass squared  $m_{\rm miss}^2$ . We apply different selection criteria depending on the lepton identification of the charged track on the tag side; two neutrinos are emitted if the track is an electron or muon (leptonic tag) while only one is emitted if the track is a hadron (hadronic tag). For the ehh',  $\mu\pi\pi$  and  $\mu KK$  modes, we require the following relation between  $p_{\rm miss}$  and  $m_{\rm miss}^2$ :  $p_{\rm miss} > -7.0 \times m_{\rm miss}^2 - 1$  and  $p_{\rm miss} > 7.0 \times m_{\rm miss}^2 - 1.0$  for the hadronic tag and  $p_{\rm miss} > -8.0 \times m_{\rm miss}^2 + 0.2$ 

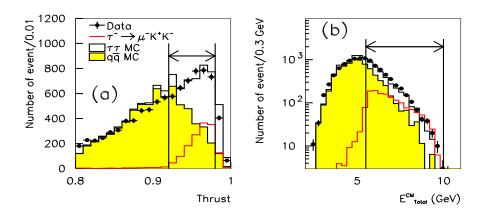


FIG. 1: Distribution of (a) the magnitude of thrust and (b) the total visible energy in the CM system. While the signal MC ( $\tau^- \to \mu^- K^+ K^-$ ) distribution is normalized arbitrarily, the data and background MC are normalized to the same luminosity. The selected regions are indicated by the arrows.

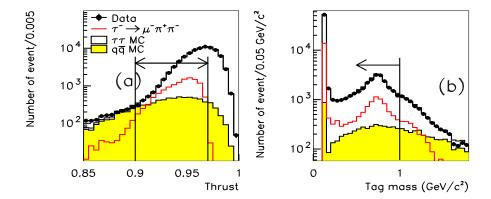


FIG. 2: Distribution of (a) the magnitude of thrust and (b) invariant mass using particles on the tag side. While the signal MC ( $\tau^- \to \mu^- \pi^+ \pi^-$ ) distribution is normalized arbitrarily, the data and background MC are normalized to the same luminosity. The selected regions are indicated by the arrows.

and  $p_{\rm miss} > 1.8 \times m_{\rm miss}^2 - 0.4$  for the leptonic tag, where  $p_{\rm miss}$  is in GeV/c and  $m_{\rm miss}$  is in GeV/c² (see Fig. 4). For the  $\mu\pi K$  modes, we require the following relation between  $p_{\rm miss}$  and  $m_{\rm miss}^2$ :  $p_{\rm miss} > -8.0 \times m_{\rm miss}^2 - 0.5$  and  $p_{\rm miss} > 8.0 \times m_{\rm miss}^2 - 0.5$  for the hadronic tag and  $p_{\rm miss} > -9.0 \times m_{\rm miss}^2 + 0.4$  and  $p_{\rm miss} > 1.8 \times m_{\rm miss}^2 - 0.4$  for the leptonic tag.

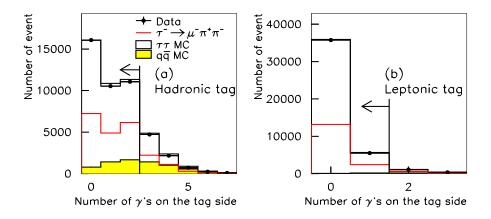


FIG. 3: Distributions of the number of photons on the tag side for (left) hadronic and (right) leptonic tags. While the signal MC ( $\tau^- \to \mu^- \pi^+ \pi^-$ ) distribution is normalized arbitrarily, the data and background MC are normalized to the same luminosity. The selected regions are indicated by the arrows.

### SIGNAL AND BACKGROUND ESTIMATION

The signal candidates are examined in the two-dimensional plot of the  $\ell h h'$  invariant mass  $(M_{\ell h h'})$  versus the difference of their energy from the beam energy in the CM system  $(\Delta E)$ . A signal event should have  $M_{\ell h h'}$  close to the  $\tau$ -lepton mass  $(m_{\tau})$  and  $\Delta E$  close to zero. For all modes, the  $M_{\ell h h'}$  and  $\Delta E$  resolutions are parameterized from fits to the signal MC distributions, with an asymmetric Gaussian function that takes into account initial-state radiation. The resolutions in  $M_{\ell h h'}$  and  $\Delta E$  are listed in Table II.

To evaluate the branching fractions, we use elliptical signal regions that contain 90% of the MC signal events satisfying all selection criteria. We blind the data in the signal region until all selection criteria are finalized so as not to bias our choice of selection criteria.

For the ehh' modes the dominant background is from two-photon processes; the fraction of  $q\bar{q}$  and generic  $\tau^+\tau^-$  events is small due to the low electron fake rate. For the  $\mu\pi\pi$  mode the dominant background is from  $q\bar{q}$  processes and a smaller background is from generic  $\tau^+\tau^-$  events in the  $\Delta E < 0$  GeV and  $M_{\mu\pi\pi} < m_{\tau}$  region, which are combinations of a fake muon and two pions. For the  $\mu\pi K$  mode, the dominant background is from generic  $\tau^+\tau^-$  events that are combinations of a fake muon, a fake kaon and a true pion. If a pion is misidentified as a kaon, the reconstructed mass from generic  $\tau^+\tau^-$  background can be greater than the  $\tau$  lepton mass because of the larger kaon mass. For the  $\mu KK$  mode, the dominant background originates from  $q\bar{q}$  events and  $\tau^+\tau^-$  events.

The number of background events in the signal region is estimated from the data remaining after event selection in the sideband region. For the ehh' and  $\mu KK$  modes, since the number of remaining data events is small, the number of background events in the signal region is estimated by interpolating the number of observed events in the sideband region

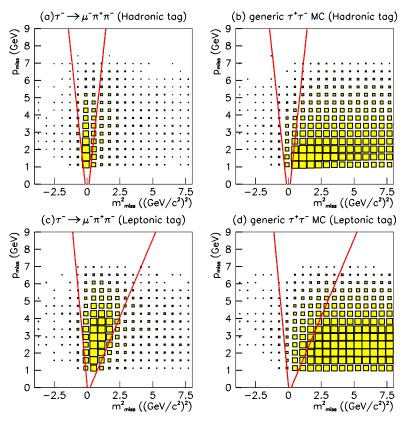


FIG. 4: Scatter-plots of  $p_{\text{miss}}$  vs.  $m_{\text{miss}}^2$ : (a) and (b) show the signal MC ( $\tau^- \to \mu^- \pi^+ \pi^-$ ) and generic  $\tau^+ \tau^-$  MC distributions, respectively, for the hadronic tags while (c) and (d) are the same distributions for the leptonic tags. The selected regions are indicated by lines.

defined as the range  $\pm 20\sigma_{M_{\ell hh'}}$  and  $\pm 5\sigma_{\Delta E}$  excluding the signal region, assuming that the background distribution is uniform in the sideband region. For the  $\mu\pi\pi$  and  $\mu\pi K$  modes, we estimate the number of background events in the signal region by fitting to observed data in the sideband region using a probability density function (PDF) that describes the shapes of the background distributions along the  $M_{\mu\pi\pi}$  axis within  $\pm 5\sigma_{\Delta E}$ . For the  $\mu\pi\pi$  mode, the PDFs of generic  $\tau\tau$  and  $q\bar{q}$  events are determined using MC samples, assuming exponential and first-order polynomial distributions, respectively (see Fig. 5). For the  $\mu\pi K$  modes, we parameterize the PDF by a 3rd-order polynomial function that is fitted to the data remaining in the sideband region. The signal efficiency and the number of expected background events in the signal region for each mode are summarized in Table III.

The dominant systematic uncertainties for this analysis come from tracking efficiencies and particle identification. The uncertainty due to the charged track finding is estimated to be 1.0% per charged track; the total uncertainty due to the charged track finding is 4.0%. The uncertainties due to lepton identification are 2.2% and 1.9% for electron and muon, respectively. The uncertainty due to pion and kaon identification is 1.3% and 1.8% per pion and kaon, respectively. The uncertainty due to the e-veto on the tag side applied for the  $\tau \to e\pi\pi$  and  $\tau \to e\pi K$  modes is estimated as the uncertainty in the electron identification

TABLE II: Summary of  $M_{\ell \text{hh}'}$  and  $\Delta E$  resolutions ( $\sigma_{M_{\ell \text{hh}'}}^{\text{high/low}}$  (MeV/ $c^2$ ) and  $\sigma_{\Delta E}^{\text{high/low}}$  (MeV)). Here  $\sigma^{\text{high}}$  ( $\sigma^{\text{low}}$ ) means the standard deviation on the higher (lower) side of the peak.

Mode	$\sigma_{M_{\ell { m hh}'}}^{ m high}$	$\sigma_{M_{\ell \rm hh'}}^{\rm low}$	$\sigma_{\Delta E}^{ m high}$	$\sigma_{\Delta E}^{ m low}$
$\tau^- \to \mu^- \pi^+ \pi^-$	4.8	5.5	13.7	
$\tau^- \to \mu^+ \pi^- \pi^-$	5.3	5.4	14.1	18.8
$\tau^- \to e^- \pi^+ \pi^-$	5.3	5.9	14.7	21.2
$\tau^- \to e^+ \pi^- \pi^-$	5.6	5.9	14.2	21.3
$\tau^- \to \mu^- K^+ K^-$	3.6	4.0	11.4	18.0
$\tau^- \to \mu^+ K^- K^-$	3.4	3.6	11.4	18.8
$\tau^- \to e^- K^+ K^-$	4.0	4.3	13.7	20.5
$\tau^- \to e^+ K^- K^-$	3.5	4.5	13.9	21.3
$\tau^- \to \mu^- \pi^+ K^-$	4.5	5.0	13.6	18.6
$\tau^- \to e^- \pi^+ K^-$	4.7	5.4	13.6	21.7
$\tau^- \to \mu^- K^+ \pi^-$	4.6	5.1	14.3	18.3
$\tau^- \to e^- K^+ \pi^-$	4.6	5.5	13.5	21.6
$\tau^- \to \mu^+ K^- \pi^-$	4.5	5.0	12.4	18.6
$\tau^- \to e^+ K^- \pi^-$	4.9	5.3	13.0	20.8

times the branching fraction of  $\tau^- \to e^- \bar{\nu}_e \nu_\tau$  (0.4%). The uncertainties due to MC statistics and luminosity are estimated to be (2.5 – 3.4)% and 1.4%, respectively. The uncertainty due to the trigger efficiency is negligible compared to the other uncertainties. All these uncertainties are added in quadrature giving total systematic uncertainties for all modes in the (5.9 – 6.8)% range.

#### UPPER LIMITS ON THE BRANCHING FRACTIONS

Finally, we examine the data in the signal region and observe two candidate events for the  $\mu^-\pi^+K^-$  mode, one candidate event for each of the  $\mu^-K^+\pi^-$ ,  $\mu^+\pi^-K^-$  and  $e^+\pi^-\pi^-$  modes, and no candidate events for the other modes. These numbers of events are consistent with the expected numbers of background events. Since no statistically significant excess of data over the expected background is observed, we set the following upper limits on the branching fractions of  $\tau \to \ell h h'$  based on the Feldman-Cousins method [23]. The 90% C.L. upper limit on the number of signal events including a systematic uncertainty  $(s_{90})$  is obtained using the POLE program without conditioning [24] based on the number of expected background events, the number of observed events and the systematic uncertainty. The upper limit on the branching fraction  $(\mathcal{B})$  is then given by

$$\mathcal{B}(\tau \to \ell h h') < \frac{s_{90}}{2N_{\tau\tau}\varepsilon},$$
 (1)

TABLE III: The signal efficiency ( $\varepsilon$ ), the number of expected background events ( $N_{\rm BG}$ ) estimated from the sideband data, the total systematic uncertainty ( $\sigma_{\rm syst}$ ), the number of observed events in the signal region ( $N_{\rm obs}$ ), 90% C.L. upper limit on the number of signal events including systematic uncertainties ( $s_{90}$ ) and 90% C.L. upper limit on the branching fraction for each individual mode.

Mode	$\varepsilon$ (%)	$N_{ m BG}$	$\sigma_{\rm syst}$ (%)	$N_{\rm obs}$	$s_{90}$	$\mathcal{B}$ (10 <sup>-8</sup> )
$\tau^- \to \mu^- \pi^+ \pi^-$	3.69	$1.12 \pm 0.38$	5.9	0	1.53	3.3
$\tau^- \to \mu^+ \pi^- \pi^-$	3.84	$0.73 \pm 0.25$	5.9	0	1.77	3.7
$\tau^- \to e^- \pi^+ \pi^-$	3.99	$0.34 \pm 0.15$	6.0	0	2.15	4.4
$\tau^- \to e^+ \pi^- \pi^-$	3.91	$0.10 \pm 0.07$	6.0	1	4.21	8.8
$\tau^- \to \mu^- K^+ K^-$	2.40	$0.52 \pm 0.23$	6.7	0	1.92	6.8
$\tau^- \to \mu^+ K^- K^-$	2.07	$0.00\pm0.06$	6.8	0	2.46	9.6
$\tau^- \to e^- K^+ K^-$	3.50	$0.11 \pm 0.08$	6.5	0	2.35	5.4
$\tau^- \to e^+ K^- K^-$	3.28	$0.05\pm0.05$	6.6	0	2.43	6.0
$\tau^- \to \mu^- \pi^+ K^-$	2.63	$0.67 \pm 0.14$	6.3	2	5.05	16
$\tau^- \to e^- \pi^+ K^-$	3.02	$0.33 \pm 0.19$	6.4	0	2.12	5.8
$\tau^- \to \mu^- K^+ \pi^-$	2.60	$1.04 \pm 0.32$	6.3	1	3.34	10
$\tau^- \to e^- K^+ \pi^-$	2.98	$0.57 \pm 0.19$	6.4	0	1.90	5.2
$\tau^- \to \mu^+ K^- \pi^-$	2.61	$1.37 \pm 0.21$	6.3	1	3.16	9.4
$\tau^- \to e^+ K^- \pi^-$	2.83	$0.10 \pm 0.07$	6.4	0	2.40	6.7

where  $N_{\tau\tau}$  is the number of  $\tau^+\tau^-$  pairs, and  $\varepsilon$  is the signal efficiency. The value  $N_{\tau\tau}=616.6\times 10^6$  is obtained from the integrated luminosity times the cross section for  $\tau$ -pair production, which is calculated in the updated version of KKMC [25] to be  $\sigma_{\tau\tau}=0.919\pm 0.003$  nb. Table III summarizes information about the upper limits for all modes. We obtain the following 90% C.L. upper limits on the branching fractions:  $\mathcal{B}(\tau \to ehh') < (4.4-8.8)\times 10^{-8}$  and  $\mathcal{B}(\tau \to \mu hh') < (3.3-16)\times 10^{-8}$ . These results improve upon previously published upper limits by factors of 1.6 to 8.8 [10].

#### **SUMMARY**

We have searched for lepton-flavor and lepton-number-violating  $\tau$  decays into a lepton and two charged mesons  $(h, h' = \pi^{\pm} \text{ or } K^{\pm})$  using 671 fb<sup>-1</sup> of data. We found no excess of signal in any of the modes. The resulting 90% C.L. upper limits on the branching fractions,  $\mathcal{B}(\tau \to ehh') < (4.4 - 8.8) \times 10^{-8}$  and  $\mathcal{B}(\tau \to \mu hh') < (3.3 - 16) \times 10^{-8}$ , improve upon previously published results by factors of 1.6 to 8.8. These more stringent upper limits can be used to constrain the parameter spaces in various models of new physics.

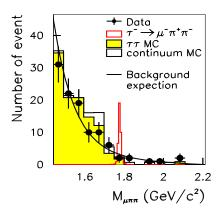


FIG. 5: Mass distribution of  $\mu^-\pi^+\pi^-$  within the  $\pm 5\sigma_{\Delta E}$  region after event selection. While the signal MC ( $\tau^- \to \mu^-\pi^+\pi^-$ ) distribution is normalized arbitrarily, the data and background MC are normalized to the same luminosity. The expected background is shown as the solid histogram.

## Acknowledgments

We are grateful to M.J. Herrero for stimulating discussions. We thank the KEKB group for the excellent operation of the accelerator, the KEK cryogenics group for the efficient operation of the solenoid, and the KEK computer group and the National Institute of Informatics for valuable computing and SINET3 network support. We acknowledge support from the Ministry of Education, Culture, Sports, Science, and Technology (MEXT) of Japan, the Japan Society for the Promotion of Science (JSPS), and the Tau-Lepton Physics Research Center of Nagoya University; the Australian Research Council and the Australian Department of Industry, Innovation, Science and Research; the National Natural Science Foundation of China under contract No. 10575109, 10775142, 10875115 and 10825524; the Department of Science and Technology of India; the BK21 and WCU program of the Ministry Education Science and Technology, the CHEP SRC program and Basic Research program (grant No. R01-2008-000-10477-0) of the Korea Science and Engineering Foundation, Korea Research Foundation (KRF-2008-313-C00177), and the Korea Institute of Science and Technology Information; the Polish Ministry of Science and Higher Education; the Ministry of Education and Science of the Russian Federation and the Russian Federal Agency for Atomic Energy; the Slovenian Research Agency; the Swiss National Science Foundation; the National Science Council and the Ministry of Education of Taiwan; and the U.S. Department of Energy. This work is supported by a Grant-in-Aid from MEXT for Science Research in a Priority Area ("New Development of Flavor Physics"), and from JSPS for Creative Scientific Research ("Evolution of Tau-lepton Physics").

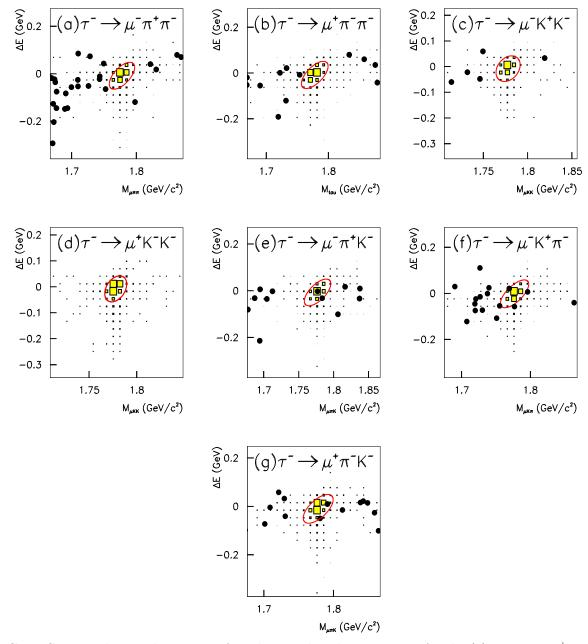


FIG. 6: Scatter-plots in the  $M_{\ell hh'}$  –  $\Delta E$  plane within the  $\pm 20\sigma$  area for the (a)  $\tau^- \to \mu^- \pi^+ \pi^-$ , (b)  $\tau^- \to \mu^+ \pi^- \pi^-$ , (c)  $\tau^- \to \mu^- K^+ K^-$ , (d)  $\tau^- \to \mu^+ K^- K^-$ , (e)  $\tau^- \to \mu^- \pi^+ K^-$ , (f)  $\tau^- \to \mu^- K^+ \pi^-$ , and (g)  $\tau^- \to \mu^+ \pi^- K^-$  modes. The data are indicated by the solid circles. The filled boxes show the MC signal distribution with arbitrary normalization. The elliptical signal regions shown by the solid curves are used for evaluating the signal yield.

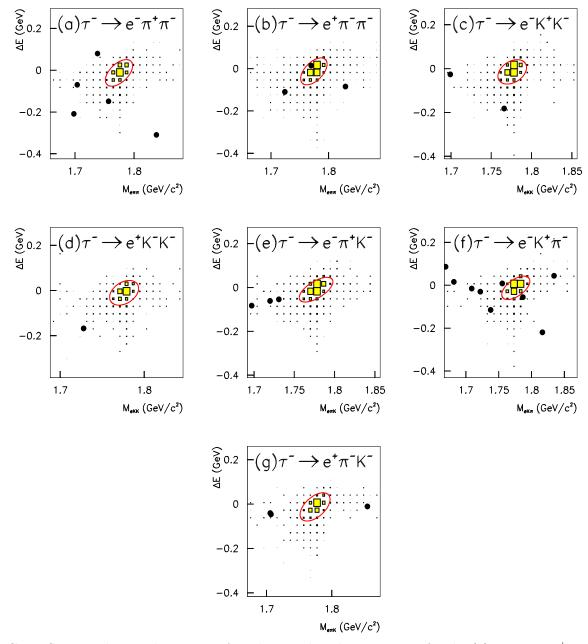


FIG. 7: Scatter-plots in the  $M_{\ell h h'}$  –  $\Delta E$  plane within the  $\pm 20\sigma$  area for the (a)  $\tau^- \to e^- \pi^+ \pi^-$ , (b)  $\tau^- \to e^+ \pi^- \pi^-$ , (c)  $\tau^- \to e^- K^+ K^-$ , (d)  $\tau^- \to e^+ K^- K^-$ , (e)  $\tau^- \to e^- \pi^+ K^-$ , (f)  $\tau^- \to e^- K^+ \pi^-$ , and (g)  $\tau^- \to e^+ \pi^- K^-$  modes. The data are indicated by the solid circles. The filled boxes show the MC signal distribution with arbitrary normalization. The elliptical signal regions shown by the solid curves are used for evaluating the signal yield.

- [1] A. Ilakovac, Phys. Rev. D **62**, 036010 (2000).
- [2] D. Black et al., Phys. Rev. D 66, 053002 (2002).
- [3] A. Brignole and A. Rossi, Nucl. Phys. B **701**, 3 (2004).
- [4] C.-H. Chen and C.-Q. Geng, Phys. Rev. D 74, 035010 (2006).
- [5] E. Arganda, M. J. Herrero, J. Portolés, JHEP 0806, 079 (2008).
- [6] T. Fukuyama et al., Eur. Phys. J. C 56, 125 (2008).
- [7] M. Raidal et al., Eur. Phys. J. C 57, 13 (2008).
- [8] M. J. Herrero, J. Portolés, A. M. Rodriguez-Sánchez, Phys. Rev. D 80, 015023 (2009).
- [9] S. Kurokawa and E. Kikutani, Nucl. Instr. and Meth. A 499, 1 (2003), and other papers included in this Volume.
- [10] Y. Yusa et al. (Belle Collaboration), Phys. Lett. B **640**, 138 (2006).
- [11] B. Aubert et al. (BaBar Collaboration), Phys. Rev. Lett. 95, 191801 (2005).
- [12] A. Abashian et al. (Belle Collaboration), Nucl. Instr. and Meth. A 479, 117 (2002).
- [13] K. Hanagaki et al., Nucl. Instr. and Meth. A 485, 490 (2002).
- [14] A. Abashian et al., Nucl. Instr. and Meth. A 491, 69 (2002).
- [15] S. Jadach et al., Comp. Phys. Commun. 130, 260 (2000).
- [16] D. J. Lange, Nucl. Instr. and Meth. A **462**, 152 (2001).
- [17] S. Jadach et al., Comp. Phys. Commun. 70, 305 (1992).
- [18] F. A. Berends *et al.*, Comp. Phys. Commun. **40**, 285 (1986).
- [19] C. Amsler *et al.* (Particle Data Group), Phys. Lett. B **647**, 1 (2008).
- [20] S. Brandt et al., Phys. Lett. 12, 57 (1964); E. Farhi, Phys. Rev. Lett. 39, 1587 (1977).
- [21] K. Sumisawa et al. (Belle Collaboration), Phys. Rev. Lett. 95, 061801 (2005).
- [22] K. Abe et al. (Belle Collaboration), Phys. Rev. D 66, 032007 (2002).
- [23] G. J. Feldman and R. D. Cousins, Phys. Rev. D 57, 3873 (1998).
- [24] See http://www3.tsl.uu.se/ $^{\sim}$ conrad/pole.html; J. Conrad *et al.*, Phys. Rev. D **67**, 012002 (2003).
- [25] S. Banerjee et al., Phys. Rev. D 77, 054012 (2008).