Demonstration of a neutral atom controlled-NOT quantum gate

L. Isenhower, E. Urban, T. Henage, X. L. Zhang, A. T. Gill, T. A. Johnson¹, T. G. Walker & M. Saffman

Department of Physics, University of Wisconsin, 1150 University Avenue,

Madison, WI 53706 USA

1) current address: National Institute of Standards and Technology, Boulder, CO 80305

May 1, 2019

Abstract

Two-qubit conditional quantum gates are an essential resource for the implementation of quantum information processing. The controlled-NOT (CNOT) gate has been demonstrated in several different physical systems including trapped ions (1,2), superconducting circuits (3,4), and linear optics (5,6). We present the first demonstration of a CNOT gate using neutral atoms, and show that it can be used to generate two-atom states consistent with the presence of entanglement. Our implementation of the CNOT uses Rydberg blockade interactions between neutral atoms held in optical traps separated by 10 μ m. We anticipate that the long range nature of the Rydberg interaction will be attractive for future extensions of this work to multi-qubit systems.

Any unitary operation can be performed on a quantum computer equipped with a complete set of universal gates. A complete set of gates operating on two-level systems can be comprised of single qubit operations together with a two-qubit CNOT gate (7). It is generally true that two-qubit gates are more difficult to implement than single qubit operations since they require some form of interaction between the qubits. The achievement of a two-qubit gate is therefore an important step towards quantum computing with a given physical system. Numerous proposals exist for two-atom quantum gates including short range dipolar interactions (8), ground state collisions (9), coupling of atoms to photons (10), magnetic dipole-dipole interactions (11), gates with delocalized qubits (12), and Rydberg state mediated dipolar interactions (13). Many particle entanglement mediated by collisional interactions has been observed in optical lattice based experiments (14, 15), but a quantum gate between two neutral atoms has not previously been demonstrated.

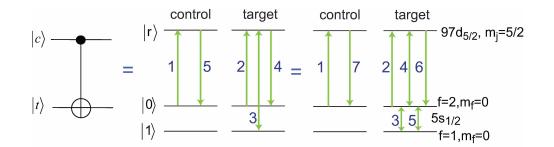


Figure 1: **CNOT gate with** π **pulses.** The CNOT gate operation is equivalent to the five π pulses shown in the middle. We implement the CNOT using the indicated 7 pulse sequence where each vertical line is a π pulse. On the right we show the corresponding ⁸⁷Rb states used.

We report here on the demonstration of a two-qubit gate with neutral atoms using Rydberg blockade interactions as proposed in (13). The Rydberg approach has a number of attractive features: it does not require cooling of the atoms to the ground state of the confining potentials, it can be operated on μ s timescales, it does not require precise control of the two-atom interaction strength, and it is not limited to nearest neighbor interactions which is advantageous for scaling to multi-qubit systems (16). Detailed analyses of the Rydberg gate taking into account practical experimental conditions (17,18) predict that gate errors at the level of $F \sim 10^{-3}$ are possible. We present below an initial demonstration of a Rydberg mediated CNOT gate with fidelity F = 0.73.

Implementation of the CNOT gate builds on earlier demonstrations of single qubit rotations using two-photon stimulated Raman pulses (19), coherent excitation of Rydberg states (20), and Rydberg blockade (21,22). The experimental apparatus and procedures used for excitation of Rydberg states are similar to that described in (21). As shown there, excitation of a control atom to a Rydberg level with principal quantum number n = 90 prevents subsequent excitation of a target atom in a neighboring site separated by $R = 10 \ \mu\text{m}$. Excitation and de-excitation of the target atom corresponds to a 2π rotation of an effective spin 1/2 which therefore imparts a π phase shift to the wavefunction of the target atom. If the control atom blocks the target excitation then the rotation does not occur and there is no phase shift of the target wavefunction. The result is a controlled phase operation.

There are several possible ways to convert the Rydberg blockade operation into a full CNOT gate. A standard approach (7) is to perform Hadamard rotations on the target qubit before and after the controlled phase which immediately generates a CNOT. Here, we follow a different route along the lines of a proposal put forth in the context of rare earth doped crystals (23). As seen in Fig. 1 (middle), when the control atom is initially in state $|0\rangle$ it is excited to the Rydberg level $|r\rangle$ by pulse 1 and the blockade interaction prevents pulses 2-4 on the target atom from having any effect. The final pulse 5 returns the control atom to the ground state. When the control atom is initially

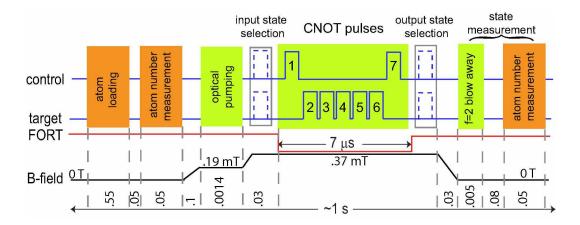


Figure 2: **Experimental sequence.** The CNOT pulses 1-7 correspond to those shown in Fig. 1. (right). Time intervals are given in seconds unless indicated otherwise.

in state $|1\rangle$ pulses 1 and 5 are detuned and have no effect, while pulses 2-4 swap the amplitudes of $|0\rangle$ and $|1\rangle$. This corresponds to a standard CNOT apart from an overall phase of π . Our actual implementation removes the need to couple both ground states to the Rydberg level by using the 7 pulse sequence shown in Fig. 1 (right) with pulses 2-6 effectively swapping the amplitudes from $|0\rangle \leftrightarrow |1\rangle$. Written in the computational basis $\{|ct\rangle\} = \{|00\rangle, |01\rangle, |10\rangle, |11\rangle\}$ this gives the unitary operator

$$U_{\text{ideal}} = \begin{pmatrix} 1 & 0 & 0 & 0\\ 0 & 1 & 0 & 0\\ 0 & 0 & 0 & -i\\ 0 & 0 & -i & 0 \end{pmatrix}$$

which is a CNOT up to a single qubit phase that can be corrected. This approach to generating the CNOT where we have a conditional state transfer, instead of the more usual conditional phase, can be further generalized to efficiently generate many-atom entanglement (24).

The experimental sequence for demonstrating the CNOT is shown in Fig. 2. We start by loading one atom into each optical trap which is verified by the first atom number measurement. Both atoms are then optically pumped into the state $|0\rangle = |f = 2, m = 0\rangle$ and ground state π pulses are applied to either or both of the atoms to generate any of the four computational basis states. We then turn off the optical trapping potentials, apply the CNOT pulses of Fig. 1, and restore the optical traps. Ground state π pulses are then applied to either or both atoms to select one of the four possible output states, atoms left in state $|0\rangle$ are removed from the traps with unbalanced radiation pressure (blow away light), and a measurement is made to determine if the selected output state is present.

The time needed to apply the CNOT pulses is about 7 μ s while the entire cycle time is approximately 1 s. The difference is primarily due to a 0.55 s atom loading phase and the

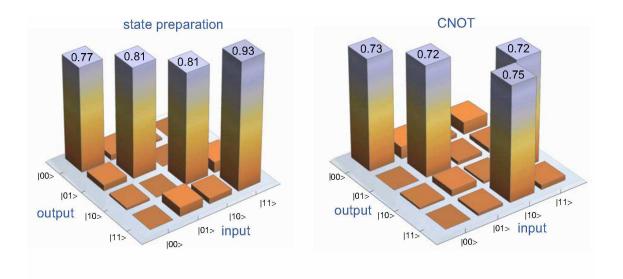


Figure 3: Measured probabilities for state preparation and CNOT output. The reported matrices are based on an average of at least 100 data points for each matrix element.

time needed to turn on and off bias magnetic fields which are used during optical pumping and Rydberg excitation (see the Methods section for further details). The experiments are performed in a vacuum chamber with a pressure of about 2×10^{-7} Pa. Collisions of the trapped atoms with hot background atoms result in a finite lifetime of the trapped atoms with an exponential time constant measured to be about 3 s. We therefore expect a collisional loss during the 0.3 s gap between the first and second measurements of about 10%, which is confirmed by measurements. In addition there is a ~ 5% loss probability due to turning the trapping potential off for 7 μ s. These losses occur independent of the CNOT gate operation and we therefore normalize all two-atom data reported below by a factor of 1/.85² to compensate for this loss. We expect that future experiments with better vacuum, colder atoms, and shorter gap time will remove the need for this correction factor.

It is important to emphasize that our use of selection pulses provides a positive identification of all output states and we do not simply assume that a low photoelectron signal corresponds to an atom in $|0\rangle$ before application of the blow away light. This is important because of the nonzero probability of atom loss mentioned above during each experimental sequence. For example, if we wish to verify the presence of the state $|01\rangle$ we apply a π selection pulse to the control atom and no selection pulse to the target atom. We then apply blow away light to both atoms and measure if there is still an atom in both sites. A positive signal for both atoms (number of photoelectron counts between the precalibrated single atom and two atom limits) signals the presence of $|01\rangle$. Changing the selection pulses we can identify the presence of any of the four possible states.

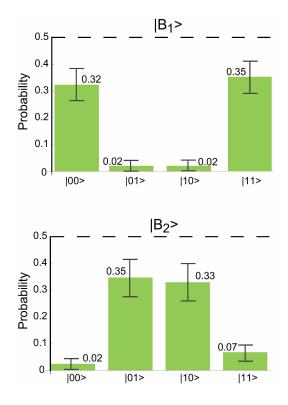


Figure 4: **Preparation of entangled states.** Measured probabilities for preparation of Bell states $|B_1\rangle$, $|B_2\rangle$. The dashed lines show the ideal values for perfect preparation. The reported probabilities are based on an average of 100 data points for each output state and the error bars are ± 1 standard deviation.

Following the above procedures we have obtained the CNOT truth table shown in Fig. 3. On the left we show the fidelity of our state preparation which is obtained using the sequence of Fig. 2 but without applying the CNOT pulses. The computational basis states are prepared with an average fidelity of F = 0.83. On the right we show the CNOT output. The measured probability matrices for the state preparation and the CNOT are

$$U_{\rm prep} = \begin{pmatrix} 0.77 & 0.04 & 0.01 & 0.0 \\ 0.04 & 0.81 & 0.0 & 0.0 \\ 0.02 & 0.0 & 0.81 & 0.08 \\ 0.0 & 0.07 & 0.04 & 0.93 \end{pmatrix}, \quad U_{\rm CNOT} = \begin{pmatrix} 0.73 & 0.08 & 0.02 & 0.08 \\ 0.0 & 0.72 & 0.02 & 0.03 \\ 0.01 & 0.04 & 0.02 & 0.72 \\ 0.0 & 0.02 & 0.75 & 0.03 \end{pmatrix}.$$

The fidelity of transferring the input states to the correct output states is $F = \frac{1}{4} \text{Tr}[|U_{\text{ideal}}^T||U_{\text{CNOT}}] = 0.73$. We note that the average ratio of the "high" truth table elements to the "low" elements is about 25 : 1 which would imply a CNOT fidelity above 0.95. The lower value of the observed fidelity can be attributed to imperfect state preparation, errors in the applied pulses, and a small amount of blockade leakage(see methods). Pulse area errors imply a non-zero amplitude for either atom to be in a

Rydberg state at the end of the gate. In such cases the Rydberg atom is photoionized when the optical trapping potentials are restored which results in atom loss. This is evident in that the average probability sum from each column of Fig. 3 is 0.90 for the state preparation but only 0.82 for the CNOT gate.

The importance of the CNOT gate stems in part from its ability to deterministically create entangled states (25). To investigate this we used $\pi/2$ pulses on the control atom to prepare the input states $|ct\rangle = \frac{1}{\sqrt{2}}(|0\rangle + i|1\rangle)|0\rangle$ and $|ct\rangle = \frac{1}{\sqrt{2}}(|0\rangle + i|1\rangle)|1\rangle$. Applying the CNOT to these states creates two of the Bell states $|B_1\rangle = \frac{1}{\sqrt{2}}(|00\rangle + |11\rangle)$ and $|B_2\rangle = \frac{1}{\sqrt{2}}(|01\rangle + |10\rangle)$. The measured probabilities for these output states are shown in Fig. 4. The data are consistent with entanglement of two-atom pure states, although we have not excluded the possibility of a mixed state decomposition of our data. Doing so requires either state tomography, or a measurement of the two-atom coherence (25) which will be the subject of future work.

In conclusion we have presented the first realization of a CNOT gate between two neutral atoms and used the gate to generate states suggestive of two-atom entanglement. Our observed fidelity of F = 0.73 is obtained with atoms at $T \sim 200 \ \mu\text{K}$, which confirms that cooling to the motional ground state is not required for the blockade gate. Additional cooling will, however, improve the spatial localization of the atoms and we anticipate that better cooling, as well as other improvements, will lead to higher gate fidelities in the future. The gate is performed with atoms that are separated by more than 10 μ m. The use of more tightly confining optical traps and more tightly focused optical beams will allow these experiments to be performed with interatomic spacings as small as a few microns which implies the feasibility of scaling these results to multiparticle entanglement of tens of atoms.

Methods

As described more fully in (21) and the associated supplementary information single atoms are localized in far off resonance traps (FORTs) created by focusing a laser propagating along +z with wavelength $\lambda = 1064$ nm, to spots with waists $(1/e^2)$ intensity radius) $w = 3.0 \ \mu\text{m}$. The resulting traps have a potential depth of $U/k_B = 5.1$ mK. The trapped atoms have a measured temperature of $T \simeq 200 - 250 \ \mu\text{K}$. The position probability distributions for each atom can be described by quasi one-dimensional Gaussians with $\sigma_x \sim 0.3 \ \mu\text{m}$ and $\sigma_z \sim 4 \ \mu\text{m}$. A bias magnetic field is applied along z which is parallel to the long axis of the trapping potentials, while the sites are separated by a distance of about 10 μm along x. After optical trapping the bias field is set to 0.19 mT and the trapped atoms are optically pumped into $|0\rangle = |f = 2, m_f = 0\rangle$ using π polarized light propagating along -x tuned to the $5s_{1/2}, f = 2 \rightarrow 5p_{3/2}, f = 2$ and $5s_{1/2}, f = 1 \rightarrow 5p_{3/2}, f = 2$ transitions. Atom measurements are performed by collecting resonance fluorescence on a cooled CCD camera, and comparing the integrated number of counts in a region of interest with predetermined thresholds indicating the presence or absence of a single atom (21).

Laser beams for ground state rotations and Rydberg excitation are focused to near

circular waists of $w \sim 10 \ \mu m$ (see (21) for the measured ellipticity of the beams) and propagate along +z (780 nm) and -z (480 nm). The beams can be switched to address either site as described in (21). Ground state Rabi pulses are generated by focusing a σ_+ polarized 780 nm laser with frequency components separated by 6.8 GHz and detuned by 56 GHz to the red of the $5s_{1/2} - 5p_{3/2}$ transition (see (19) for further details). Typical total power in the two Raman sidebands is ~ 85 μ W and we achieve π pulse times of ~ 600 ns.

Rydberg excitation uses σ_+ polarized 780 and 480 nm beams tuned for resonant excitation of the Rydberg state $97d_{5/2}, m_j = 5/2$. A bias field of 0.37 mT is used to shift the $m_j = 3/2$ state by -6.2 MHz relative to the $m_j = 5/2$ state so that $m_j = 3/2$ is not significantly populated by the Rydberg lasers. The 780 nm beam is tuned about 1.1 GHz to the red of the $5s_{1/2}, f = 2 \rightarrow 5p_{3/2}, f = 3$ transition. Typical beam powers are 2.3 μ W at 780 nm and 12 mW at 480 nm giving Rydberg π pulse times of ~ 750 ns. The target atom pulses 2-6 in Fig. 1 (right) are given by the sequence $R_r(\pi)R_g(\pi)R_r(\pi)R_g(\pi)R_r(\pi)$ where $R_{g/r}(\theta)$ are pulses of area θ between $|0\rangle \leftrightarrow |1\rangle/|0\rangle \leftrightarrow |r\rangle$.

The calculated (26) interaction strength for atoms separated by 10.2 μ m along x including the effect of the bias magnetic field, is $B/2\pi = 9.3$ MHz. With a Rydberg excitation Rabi frequency of $\Omega/2\pi = 0.67$ MHz this implies a residual double excitation probability due to imperfect blockade of $P_2 \simeq \Omega^2/(2B^2) = 2.6 \times 10^{-3}$. At a temperature of 200 μ K we expect two atom separations along z extending out to $\Delta z \sim 10 \ \mu$ m to occur with $\sim 10\%$ probability. Averaging over the thermal distribution of atomic separations implies a double excitation probability of $\bar{P}_2 \sim 0.1$.

Correspondence and requests for materials should be addressed to M.S. at msaffman@wisc.edu.

Acknowledgements

This work was supported by NSF grant PHY-0653408 and ARO/IARPA under contract W911NF-05-1-0492.

References

- C. Monroe, D. M. Meekhof, B. E. King, W. M. Itano, D. J. Wineland, *Phys. Rev. Lett.* **75**, 4714 (1995).
- 2. F. Schmidt-Kaler, et al., Nature (London) 422, 408 (2003).
- T. Yamamoto, Y. A. Pashkin, O. Astafiev, Y. Nakamura, J. S. Tsai, *Nature (London)* 425, 941 (2003).

- J. H. Plantenberg, P. C. de Groot, C. J. P. M. Harmans, J. E. Mooij, *Nature (London)* 447, 836 (2007).
- J. L. O'Brien, G. J. Pryde, A. G. White, T. C. Ralph, D. Branning, *Nature (London)* 426, 264 (2003).
- T. B. Pittman, M. J. Fitch, B. C. Jacobs, J. D. Franson, *Phys. Rev. A* 68, 032316 (2003).
- 7. M. A. Nielsen, I. L. Chuang, *Quantum computation and quantum information* (Cambridge University Press, Cambridge, 2000).
- G. K. Brennen, C. M. Caves, P. S. Jessen, I. H. Deutsch, *Phys. Rev. Lett.* 82, 1060 (1999).
- D. Jaksch, H.-J. Briegel, J. I. Cirac, C. W. Gardiner, P. Zoller, *Phys. Rev. Lett.* 82, 1975 (1999).
- 10. T. Pellizzari, S. A. Gardiner, J. I. Cirac, P. Zoller, *Phys. Rev. Lett.* **75**, 3788 (1995).
- 11. L. You, M. S. Chapman, *Phys. Rev. A* **62**, 052302 (2000).
- J. Mompart, K. Eckert, W. Ertmer, G. Birkl, M. Lewenstein, *Phys. Rev. Lett.* **90**, 147901 (2003).
- 13. D. Jaksch, et al., Phys. Rev. Lett. 85, 2208 (2000).
- 14. O. Mandel, et al., Nature (London) 425, 937 (2003).
- 15. M. Anderlini, et al., Nature (London) 448, 452 (2007).
- 16. M. Saffman, K. Mølmer, *Phys. Rev. A* 78, 012336 (2008).
- 17. M. Saffman, T. G. Walker, *Phys. Rev. A* **72**, 022347 (2005).
- I. E. Protsenko, G. Reymond, N. Schlosser, P. Grangier, *Phys. Rev. A* 65, 052301 (2002).
- 19. D. D. Yavuz, et al., Phys. Rev. Lett. 96, 063001 (2006).
- 20. T. A. Johnson, et al., Phys. Rev. Lett. 100, 113003 (2008).
- 21. E. Urban, et al., Nature Phys. 5, 110 (2009).
- 22. A. Gaëtan, et al., Nature Phys. 5, 115 (2009).
- 23. N. Ohlsson, R. K. Mohan, S. Kröll, Opt. Commun. 201, 71 (2002).

- 24. M. Saffman, K. Mølmer, *Phys. Rev. Lett.* **102**, 240502 (2009).
- 25. Q. A. Turchette, et al., Phys. Rev. Lett. 81, 3631 (1998).
- 26. T. G. Walker, M. Saffman, Phys. Rev. A 77, 032723 (2008).