arXiv:0907.4261v1 [quant-ph] 24 Jul 2009

Manipulating mesoscopic multipartite entanglement with atom-light interfaces

J. Stasińska,¹ C. Rodó,¹ S. Paganelli,¹ G. Birkl,² and A. Sanpera^{3,1}

¹Grup de Física Teòrica, Universitat Autònoma de Barcelona, 08193 Bellaterra (Barcelona), Spain.

²Institut für Angewandte Physik, Technische Universität Darmstadt, 64289 Darmstadt, Germany.

³ICREA-Institució Catalana de Recerca i Estudis Avançats, Lluís Companys 23, 08010 Barcelona, Spain.

(Dated: March 12, 2019)

Entanglement between two macroscopic atomic ensembles induced by measurement on an ancillary light system has proven to be a powerful method for engineering quantum memories and quantum state transfer. Here we investigate the feasibility of such methods for generation, manipulation and detection of genuine multipartite entanglement between mesoscopic atomic ensembles. Our results extend in a non trivial way the EPR entanglement between two macroscopic gas samples reported experimentally in [B. Julsgaard, A. Kozhekin, and E. Polzik, Nature **413**, 400 (2001)]. We find that under realistic conditions, a second orthogonal light pulse interacting with the atomic samples, can modify and even reverse the entangling action of the first one leaving the samples in a separable state.

PACS numbers: 03.65.Ud, 42.50.Ct, 42.50.DvS

I. INTRODUCTION

Matter-light quantum interfaces refer to those interactions that lead to a faithful transfer of correlations between atoms and photons. The interface, if appropriately tailored, generates an entangled state of light and matter which can be further manipulated (for a review see [1, 2] and references therein). To this aim, a strong coupling between atoms and photons is a must. A pioneering method to enhance the coupling is cavity QED, where atoms and photons are made to interact strongly due to the confinement imposed by the boundaries ([3] and references therein). An alternative approach to reach the strong coupling regime in *free space* is to use optically thick atomic samples.

Atomic samples with internal degrees of freedom (collective spin) can be made to interface with light via the Faraday effect, which refers to the polarization rotation that is experienced by a linearly polarized light propagating inside a magnetic medium. At the quantum level, the Faraday effect leads to an exchange of fluctuations between light and matter. As demonstrated by Kuzmich and coworkers [4], if an atomic sample interacts with a squeezed light whose polarization is measured afterwards, the collective atomic state is projected into a spin squeezed state (SSS). Furthermore, to produce a long lived SSS, Kuzmich and coworkers [5] proposed a quantum non demolition (QND) measurement, based on offresonant light propagating through an atomic polarised sample in its ground state.

A step forward within this scheme is measurement induced entanglement between two macroscopic atomic ensembles. As proposed by Duan *et al.* [6] and demonstrated by Polzik and coworkers [7], the interaction between a single laser pulse, propagating through two spatially separated atomic ensembles combined with a final projective measurement on the light, leads to an EPR state of the two atomic ensembles. Due to the QND character of the measurement, the verification of entanglement is done by a homodyne measurement of a second laser pulse that have passed through the samples. From such measurements, atomic spin variances inequalities can be checked, asserting whether the samples are entangled or not. A complementary scheme for measurement induced entanglement is also introduced in [8, 9].

The quantum Faraday effect can also be used as a powerful spectroscopic method [10]. Tailoring the spatial shape of the light beam, provides furthermore, a detection method with spatial resolution which opens the possibility to detect phases of strongly correlated systems generated with ultracold gases in optical lattices [11, 12, 13].

Here, we analyze the suitability of the Faraday interface in the multipartite scenario. In contrast to the bipartite case, where only one type of entanglement exists, the multipartite case offers a richer situation [14, 15]. Due to this fact, the verification of entanglement using spin variance inequalities [16] becomes an intricate task. We address such problem and provide a scheme for the generation and verification of multipartite entanglement between atomic ensembles. Despite the irreversible character of the entanglement induced by measurement, we find that a second pulse can reverse the action of the first one deleting all the entanglement between the atomic samples. This result has implications in the use of atomic ensembles as quantum memories [17].

The paper is organized as follows. In Section II we briefly introduce the interaction Hamiltonian as well as the formalism necessary to proceed towards the main results. In Section III, we review the basics of the bipartite measurement induced entanglement and introduce our scheme to detect entanglement without individual addressing of samples. We explicitly derive the spin variances of the atomic ensembles after measurements. From there, we investigate under which conditions the interaction of the samples with a second field erases all the entanglement created by the first one. In Section IV, we tackle the multipartite case where the corresponding detection of spin variance inequalities becomes a much harder problem. Also in this case we show the feasibility of our scheme to generate and detect multipartite entanglement as well as the generalized conditions for a multipartite entanglement eraser. In the closing section we summarize our main results and point out few open questions.

II. FORMALISM

The basic concept, underlying the QND atom-light interface we will use, is the dipole interaction between an off-resonant linearly polarized light with a polarized atomic ensemble, followed by a quantum homodyne measurement of light. On one hand, we consider an ensemble of $N_{\rm at}$ non interacting alkali atoms with total angular momentum \mathbf{F} prepared in the ground state manifold $|F, m_F\rangle$. We describe such sample with its collective angular momentum $\hat{\mathbf{J}} = (\hat{J}_x, \hat{J}_y, \hat{J}_z) = \sum_{n=1}^{N} \mathbf{F}_n$. Further we assume that all atoms are polarized along the x direction, which corresponds to preparing them in a certain hyperfine state $|F, m_F\rangle$ (e.g. in the case of Cesium the hyperfine ground state $6S_{1/2}$ with total angular momentum F = 4 and $m_F = 4$). Then, the \hat{J}_x component of the collective spin can be regarded as a classical number $\hat{J}_x \approx \langle \hat{J}_x \rangle = N_{\rm at} F \hbar$, while the orthogonal spin components encode all the quantum character. Due to the above approximation, the orthogonal collective angular momentum components can be treated as canonical conjugate variables, $\left[\hat{J}_y, \hat{J}_z\right] = i\hbar J_x.$

On the other hand, the polarization of light propagating along the z direction can be described by the Stokes vector $\hat{\mathbf{s}} = (\hat{s}_x, \hat{s}_y, \hat{s}_z)$, whose components correspond to the differences between the number of photons (per time unit) with x and y linear polarizations, $\pm \pi/4$ linear polarizations and the two circular polarizations

$$\hat{s}_x = \frac{\hbar}{2}(\hat{n}_x - \hat{n}_y)$$

$$\hat{s}_y = \frac{\hbar}{2}(\hat{n} \nearrow - \hat{n}_y)$$

$$\hat{s}_z = \frac{\hbar}{2}(\hat{n}_{\circlearrowright} - \hat{n}_{\circlearrowright}).$$
(1)

The above operators have dimension of energy. They are convenient for a microscopic description of interaction between light and atoms, however, we will concentrate on the macroscopic variables, defined as $\hat{S}_k(z) = \int_0^T \hat{s}_k(z,t) dt$ (k = x, y, z), where T is the length of the light pulse. Such defined operators correspond now to differences in total number of photons, and obey standard angular momentum commutation rules. For light linearly polarized along the x-direction $\hat{S}_x \approx \langle \hat{S}_x \rangle = \hbar N_{\rm ph}/2$. In such case, the orthogonal Stokes components \hat{S}_y, \hat{S}_z fulfil canonical commutation relation.s conjugated variables.

For a light beam propagating through the atomic sample in the YZ plane at a certain angle α with respect to

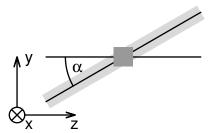


FIG. 1: A beam passing through an atomic sample at an angle α with respect to z.

direction z (see Fig. 1), the atom-light interaction can be approximated to the following QND effective Hamiltonian:

$$\hat{H}_{\rm int}^{\rm eff}(\alpha) = -\frac{a}{T} \hat{S}_z (\hat{J}_z \cos \alpha + \hat{J}_y \sin \alpha).$$
(2)

We have restricted here to the linear coupling between the Stokes operator and the collective atomic spin operator. The parameter $a = \frac{\gamma}{8A\Delta}\frac{\lambda^2}{2\pi}$ is a coupling constant with A being the cross section, λ the wave length of light, Δ the detuning energy and γ the frequency width of atomic excited state. As one can see from the above expression, the detuning should not be too large for the interaction not to vanish. For a detailed derivation of such Hamiltonian as well as the conditions under which it is valid, we refer the reader to [1, 2, 18, 19]. The effective Hamiltonian governs the atomic dynamics (since spin diffusion occurs on a much larger time scale) and the evolution equations are derived straight through the Heisenberg equations for matter and Maxwell-Bloch equations (neglecting retardation effects) for light

$$\hat{J}_{y}^{\text{out}} = \hat{J}_{y}^{\text{in}} - a\hat{S}_{z}^{\text{in}}J_{x}\cos\alpha \tag{3}$$

$$\hat{J}_z^{\text{out}} = \hat{J}_z^{\text{in}} + a\hat{S}_z^{\text{in}}J_x\sin\alpha \tag{4}$$

$$\hat{S}_y^{\text{out}} = \hat{S}_y^{\text{in}} - aS_x(\hat{J}_z^{\text{in}}\cos\alpha + \hat{J}_y^{\text{in}}\sin\alpha) \qquad (5)$$

$$\hat{S}_z^{\text{out}} = \hat{S}_z^{\text{in}},\tag{6}$$

where the operators $\hat{S}_k^{\text{in/out}} = \hat{S}_k(0/L)$ are the Stokes operators characterizing the pulse entering (z = 0) and leaving (z = L) the atomic sample. Analogously, $\hat{J}_k^{\text{in/out}}$ correspond to initial and final state of atomic spin. From Eq. (5) it is clear that the polarization of the outgoing light carries information about the collective atomic angular momentum. The quantum character of the interface is reflected at the level of fluctuations, i.e.,

$$\left(\Delta \hat{S}_y^{\text{out}}\right)^2 = \left(\Delta \hat{S}_y^{\text{in}}\right)^2 + a^2 S_x^2 \left(\Delta (\hat{J}_z \cos \alpha + \hat{J}_y \sin \alpha)\right)^2.$$
(7)

At the same time, Eqs. (3) and (4) show the QND character of the Hamiltonian, i.e., the measured combination $\hat{J}_z^{\text{in}} \cos \alpha + \hat{J}_y^{\text{in}} \sin \alpha$ is not affected by the interaction since it commutes with the effective Hamiltonian. This fact al-

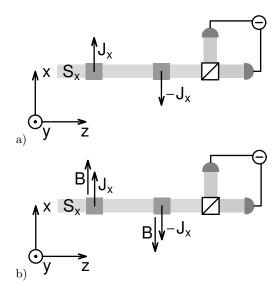


FIG. 2: Sketch of the experimental setup applied in [7] to generate bipartite entanglement. a) Entangling pulse. b) Verifying pulse followed by homodyne measurement. A local magnetic field is added in order to measure two transverse components of the spin with a single light beam.

lows to measure the fluctuations of the atomic spin component with the minimal disruption permitted by Quantum Mechanics.

In the following sections we will generalize the above formalism to the interaction of a light pulse with an arbitrary number, N_s , of spatially separated atomic samples. Variables characterizing each sample will be denoted by $\hat{J}_k^{(i)}$, where $i = 1, 2, \ldots, N_s$ denotes the sample and k = x, y, z. In what follows we omit the superscripts in/out when it is not necessary.

III. BIPARTITE ENTANGLEMENT AND ENTANGLEMENT ERASER

We begin by briefly reviewing the atom-light interface scheme implemented in [7] to entangle two spatially separated atomic samples, as schematically shown in Fig. 2. In the experimental setup, both light and atomic samples were strongly polarized along the x-direction while light propagated along the z-direction. Setting $\alpha = 0$ in the effective interaction Hamiltonian, one can easily derive the equations of motion. The collective polarization of atoms along the z-direction is preserved, i.e., $\partial \hat{J}_z^{(i)}/\partial t = 0$, and Eq. (5) reads now

$$\hat{S}_{y}^{\text{out}} = \hat{S}_{y}^{\text{in}} - aS_{x} \left(\hat{J}_{z}^{(1)} + \hat{J}_{z}^{(2)} \right).$$
(8)

Entanglement between the atomic samples is established as soon as the \hat{S}_y^{out} component of light is measured. Moreover, it should be emphasized that entanglement is generated independently of the outcome of the measurement. The real challenge, though, is its experimental verification, since spin entanglement criteria rely on spin variances inequalities of operators of the type $(\hat{J}_y^{(1)} - \hat{J}_y^{(2)})$ and $(\hat{J}_z^{(1)} + \hat{J}_z^{(2)})$. This is so because the maximally entangled EPR state is a co-eigenstate of such operators. This fact, in turn, imposes an upper bound on the variances of such operators giving rise to a sufficient and necessary condition for separability [20]:

$$\left(\Delta\left[|\lambda|\hat{J}_{y}^{(1)} + \frac{\hat{J}_{y}^{(2)}}{\lambda}\right]\right)^{2} + \left(\Delta\left[|\lambda|\hat{J}_{z}^{(1)} - \frac{\hat{J}_{z}^{(2)}}{\lambda}\right]\right)^{2}$$
$$\geq \left(\lambda^{2} + \frac{1}{\lambda^{2}}\right)\hbar J_{x},\tag{9}$$

for all $\lambda \in \mathbb{R}$.

The way to experimentally check [7] the above equation with $\lambda = -1$ was to add on each sample an external magnetic field, quasi parallel to the x-direction (see also [21]). The magnetic field was local, therefore, it did not affect the generation of entanglement. However, it caused a Larmor precession of the collective atomic momenta, which permitted a simultaneous measurement of the appropriately redefined "canonical variables" $\hat{J}_y^{(1)} + \hat{J}_y^{(2)}$ and $\hat{J}_z^{(1)} + \hat{J}_z^{(2)}$. Notice that this can only be done if the atomic samples are polarized oppositely along the x-direction, so that the commutator $[\hat{J}_z^{(1)} + \hat{J}_z^{(2)}, \hat{J}_y^{(1)} + \hat{J}_y^{(2)}] = 0$. Therefore, the first light beam was used for creation of EPRtype entanglement, and another one for its verification through Eq. (9).

Our aim here is to apply the QND atom-light interface to study entanglement generation with less restrictive conditions, i.e., we assume that: (i) individual magnetic field addressing of each atomic ensemble is not allowed and, (ii) the number of atomic ensembles can be made arbitrary. Such experimental setups that can be build, for instance, using optical microtraps [22, 23] which allow for isotropic confinement of 10^4 cold atoms, creating in this way mesoscopic atomic ensembles ¹. In these setups, the preparation of each sample in a different initial magnetic state or the addressing of a sample with individual magnetic fields is out of reach. Despite these limitations, an array of microtraps offers considerable advantages, ranging from its experimental feasibility to possibility to generate chains and arrays of atomic samples.

To better understand the dynamics of the interaction, we analyze in some detail the setup depicted in Fig. 3a. As indicated in Eq. (8), the light carries information about $\hat{J}_z^{(1)} + \hat{J}_z^{(2)}$ and the measurement of \hat{S}_y^{out} generates entanglement between the atomic samples. Starting from the evolution equations and taking into account the light measurements, one can explicitly derive the variances of the atomic spin samples and interpret them in

¹ In experiments with ultracold atoms one can reduce the number of atoms by 10^4 to have the same opacity of the medium.

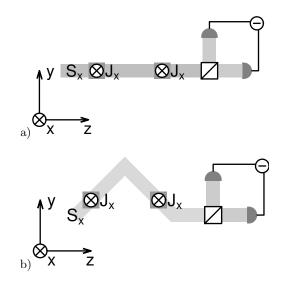


FIG. 3: The simplest setup for generation and verification of bipartite entanglement between mesoscopic atomic ensembles. a) First light pulse passing through the samples along direction z entangles the samples. b) Second light pulse passing through the samples at angles $\pi/4$ and $-\pi/4$, respectively, allows for verification of entanglement through a variance inequality (see Eq. (9)).

terms of squeezing. In this view, the bipartite state of the ensembles is characterized by the following variances:

$$\left(\Delta(\hat{J}_y^{(1)} + \hat{J}_y^{(2)})\right)^2 = (1 + 2\kappa^2)\hbar J_x, \qquad (10)$$

$$\left(\Delta(\hat{J}_{y}^{(1)} - \hat{J}_{y}^{(2)})\right)^{2} = \hbar J_{x}, \tag{11}$$

$$\left(\Delta(\hat{J}_{z}^{(1)}+\hat{J}_{z}^{(2)})\right)^{2} = \frac{1}{1+2\kappa^{2}}\hbar J_{x}, \qquad (12)$$

$$\left(\Delta(\hat{J}_z^{(1)} - \hat{J}_z^{(2)})\right)^2 = \hbar J_x, \tag{13}$$

where $\kappa = a\sqrt{S_x J_x}$. The observables for which the separability criterion [Eq. (9)] is violated correspond to $J_z^{(1)} + J_z^{(2)}$ and $J_y^{(1)} - J_y^{(2)}$. Such a measurement induces squeezing on the variances along the z-direction below the vacuum limit, as clearly indicated by Eq. (12).

The verification of entanglement involves measurement of the sum of the variances corresponding to Eqs. (11) and (12). In order to do this with a single beam we use light propagating at different angles, as schematically depicted in Fig. 3b. In this case, according to Eq. (5) we obtain

$$\hat{S}_{y}^{\text{out}} = \hat{S}_{y}^{\text{in}} - \frac{a}{\sqrt{2}} S_{x} \left[\left(\hat{J}_{z}^{(1)} + \hat{J}_{z}^{(2)} \right) + \left(\hat{J}_{y}^{(1)} - \hat{J}_{y}^{(2)} \right) \right].$$
(14)

Since within this scheme $\langle \hat{J}_{y}^{(i)} \hat{J}_{z}^{(j)} \rangle = \langle \hat{J}_{y}^{(i)} \rangle \langle \hat{J}_{z}^{(j)} \rangle$, the

variance of the output can be written as

$$\left(\Delta \hat{S}_{y}^{\text{out}}\right)^{2} = \left(\Delta \hat{S}_{y}^{\text{in}}\right)^{2}$$

+
$$\frac{a^{2}}{2}S_{x}^{2} \left[\left(\Delta (\hat{J}_{z}^{(1)} + \hat{J}_{z}^{(2)})\right)^{2} + \left(\Delta (\hat{J}_{y}^{(1)} - \hat{J}_{y}^{(2)})\right)^{2} \right].$$
(15)

For details concerning the experimental measurement of such variances the reader is referred to [18, 24]. This shows that entanglement between two identically polarized atomic ensembles can be generated and verified using only two beams and no additional magnetic fields, if the second field impinges on the two samples at certain angles.

To increase entanglement between the two samples one should introduce global squeezing in two independent variables. This is schematically depicted in Fig. 4a and 4b. The first beam introduces squeezing in $\hat{J}_z^{(1)} + \hat{J}_z^{(2)}$ variable. Then, a second beam propagating through the first sample at an angle $\alpha = \pi/2$ and through the second one at an angle $\alpha = -\pi/2$ generates squeezing in $\hat{J}_y^{(1)} - \hat{J}_y^{(2)}$. Note that these are commuting operators, so the second beam would not change the effect of the first one (squeezing of $J_z^{(1)} + J_z^{(2)}$). Within this scheme one reproduces the results of Julsgaard *et al* [7] without individual addressing. The verification of entanglement (see Fig. 4c) can be done as previously described.

Interesting enough, this geometrical approach also opens the possibility of deleting all the entanglement created by the first light beam, if intensities are appropriately adjusted. The entanglement procedure is intrinsically irreversible because of the projective measurement, so coming deterministically back to the initial state is not a trivial task. In [25], a scheme for erasing the entanglement between light and a single atomic sample was proposed. Here we are interested in deleting the entanglement between two atomic samples, exploiting the squeezing and antisqueezing effects induced by the laser beams. Let us assume that the first entangling beam, characterized by a coupling constant $\kappa_1^2 \propto N_{\rm ph}^{(1)}$, propagates along the z-direction, exactly as it was described before (see Fig. 5a). The interaction, followed by the measurement of light, creates squeezing in the observable $\hat{J}_z^{(1)} + \hat{J}_z^{(2)}$ accompanied by anti-squeezing in the conjugate variable $\hat{J}_y^{(1)} + \hat{J}_y^{(2)}$ [Eqs. (10) and (12)]. Assume a second beam characterized by a coupling constant $\kappa_2^2 \propto N_{\rm ph}^{(2)}$ propagates through the samples in an orthogonal direction with respect to the first beam as shown in Fig. 5b. This corresponds to setting $\alpha = \pi/2$ in the Hamiltonian of Eq. (2). In this setup the measurement of the variable \hat{S}_y^{out} introduces squeezing in the conjugate variable $\hat{J}_y^{(1)} + \hat{J}_y^{(2)}$.

The bipartite state created by propagation and measurement of the first and second beam is characterized by the variances

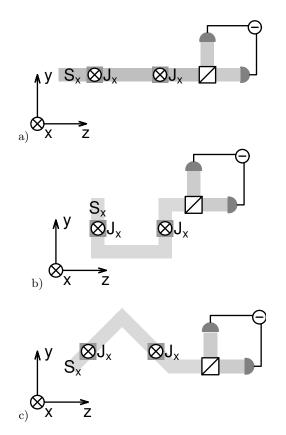


FIG. 4: The setup for generation and verification of bipartite entanglement between atomic ensembles in which squeezing is introduced in two variables a) $J_z^{(1)} + J_z^{(2)}$ and b) $J_y^{(1)} - J_y^{(2)}$. The third pulse depicted in figure c) allows for verification of entanglement through variance inequality. It should be emphasized that the first and last step are exactly the same as in Fig. 3. PSfrag replacements

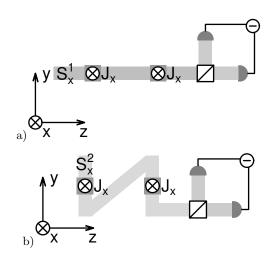


FIG. 5: Entanglement eraser scheme realized by two pulses of different intensity, $\kappa_1^2 \propto N_{\rm ph}^{(1)}$ and $\kappa_2^2 \propto N_{\rm ph}^{(2)}$. See the text for details.

$$\left(\Delta(J_y^{(1)} + J_y^{(2)})\right)^2 = \frac{2\kappa_1^2 + 1}{(4\kappa_1^2 + 2)\kappa_2^2 + 1}\hbar J_x \quad (16)$$

$$\left(\Delta (J_y^{(1)} - J_y^{(2)})\right)^2 = \hbar J_x \tag{17}$$

$$\left(\Delta(J_z^{(1)} + J_z^{(2)})\right)^2 = \left(2\kappa_2^2 + \frac{1}{2\kappa_1^2 + 1}\right)\hbar J_x \quad (18)$$

$$\left(\Delta(J_z^{(1)} - J_z^{(2)})\right) = \hbar J_x. \tag{19}$$

A close look at these equations shows that the second beam can lower or even completely destroy entanglement between the samples. This happens when

$$\kappa_2^2 = \frac{\kappa_1^2}{2\kappa_1^2 + 1}.$$
 (20)

In such case the atomic ensembles are left in a vacuum (uncorrelated) state, however, displaced. Hence, the overall effect of these two beams is simply a displacement of the initial vacuum state.

Using negativity as an entanglement measure [26], computed by the symplectic eigenvalues of the partial time reversal of covariance matrix, one finds that indeed entanglement diminishes continuously or even disappears depending on the value of κ_2 , as shown in Fig. 6.

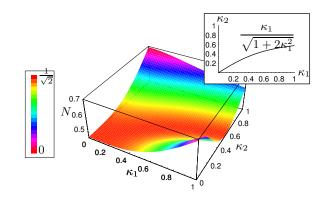


FIG. 6: (Color online). The negativity of a bipartite state of atomic ensembles after passage and measurement of two beams of coupling parameters κ_1 and κ_2 (see Fig. 5). For specific values of κ_1 and κ_2 the negativity approaches zero (see the inset).

Notice that for every fixed value of κ_1 there always exists a value of κ_2 for which negativity becomes zero and the state becomes separable even though it was entangled after interaction and measurement of the first beam.

IV. MULTIPARTITE ENTANGLEMENT

In what follows we generalize our study to the multipartite scenario. Criteria for multipartite entanglement, expressed via inequalities for variances of quadratures, were derived by van Loock and Furusawa [16]. We rewrite them for angular momentum variables as follows. If an N_s -mode state ρ is separable, then the sum of variances of the following operators:

$$\hat{u} = h_1 \hat{J}_y^{(1)} + \ldots + h_{N_s} \hat{J}_y^{(N_s)}
\hat{v} = g_1 \hat{J}_z^{(1)} + \ldots + g_{N_s} \hat{J}_z^{(N_s)}$$
(21)

is bounded from above by a function of the coefficients $h_1, \ldots, h_{N_s}, g_1, \ldots, g_{N_s}$ and J_x . Mathematically the inequality is expressed as

$$\left(\Delta\hat{u}\right)^2 + \left(\Delta\hat{v}\right)^2 \ge f(h_1, \dots, h_{N_s}, g_1, \dots, g_{N_s})\hbar J_x \quad (22)$$

with

$$f(h_1, \dots, h_{N_s}, g_1, \dots, g_{N_s})$$
(23)
= $|h_m g_m + \sum_{r \in I} h_r g_r| + |h_n g_n + \sum_{s \in I'} h_s g_s|.$

In the above formula two modes, m and n, are distinguished and the remaining modes are grouped in two disjoint sets I and I'. The criterion (22) holds for all bipartite splittings of a state defined by the sets of indices $\{m\} \cup I$ and $\{n\} \cup I'$, and for every choice of parameters $h_1, \ldots, h_{N_s}, g_1, \ldots, g_{N_s}$. For example, in case of three samples we have $f(h_1, h_2, h_3, g_1, g_2, g_3) = (|h_n g_n| + |h_k g_k + h_m g_m|)$, where (n, m, k) is some permutation of the sequence (1, 2, 3), and the coefficients $h_1, h_2, h_3, g_1, g_2, g_3$ are arbitrary real numbers.

Genuine multipartite entanglement between any number of equally polarized atomic modes can be obtained with a single beam propagating through all of them followed by projective measurement of the light. After the measurement, the N_s -mode variable $\hat{J}_z^{(1)} + \ldots + \hat{J}_z^{(N_s)}$ is squeezed. This is a trivial extension of the bipartite scheme schematically shown in Fig. 3a.

The phenomenon of destruction of entanglement by squeezing of the conjugate variable, which was discussed in the previous section for two modes, can be also found in the multimode setup. The entanglement prepared with the light beam characterized by the coupling constant κ_1 can be erased by the second orthogonal beam with appropriately adjusted intensity. The relation between the coupling constants for which entanglement is removed from the system is

$$\kappa_2^2 = \frac{\kappa_1^2}{1 + N_s \kappa_1^2}.$$
 (24)

One can see that with increasing number of samples the value of κ_2 required to delete entanglement decreases.

To generate a maximally entangled GHZ state with N_s -parities, simultaneous squeezing in more independent variables is needed. By independent here we mean commuting linear combinations of atomic spin operators. The most straightforward way to do it is to generate squeezing in the variable $\hat{J}_z^{(1)} + \ldots + \hat{J}_z^{(N_s)}$ and in

the pairwise differences of angular momenta: $\hat{J}_y^{(i)} - \hat{J}_y^{(j)}$ $(1 \leq i, j \leq N_s, i \neq j)$ (see [27, 28]). An entangled state with such properties can be realized by generalization of the bipartite scheme summarized in Figs. 4a and 4b. Notice, however, that the last step should be repeated for all combinations of i > j. The final variances characterizing the state would be

$$\left(\Delta(\hat{J}_{z}^{(1)} + \ldots + \hat{J}_{z}^{(N_{s})})\right)^{2} = \frac{N_{s}}{2 + 2N_{s}\kappa^{2}}\hbar J_{x} \quad (25)$$

$$\left(\Delta(\hat{J}_{y}^{(i)} - \hat{J}_{y}^{(j)})\right)^{2} = \frac{1}{1 + N_{s}\kappa^{2}}\hbar J_{x} \quad (i \neq j).$$
(26)

Thus the samples are in a genuine N_s -mode GHZ state. Within this scheme the number of measurements, one has to perform in order to create entanglement, grows quadratically with the number of samples. Also verification implies checking all the inequalities of the type

$$\left(\Delta(\hat{J}_{y}^{(i)} - \hat{J}_{y}^{(j)})\right)^{2} + \left(\Delta(\hat{J}_{z}^{(1)} + \ldots + \hat{J}_{z}^{(N_{s})})\right)^{2} (27)$$

$$\geq 2\hbar J_{x} \ (i > j).$$

While the above procedure works for an arbitrary number of samples, to optimize it we consider separately even and odd N_s .

For even number of ensembles $N_s = 2M$ the optimal approach generalizes the one proposed for two samples and summarized in Figs. 4a and 4b. In first step we generate squeezing in $\hat{J}_z^{(1)} + \ldots + \hat{J}_z^{(2M)}$. As the second step we squeeze the observable $\hat{J}_y^{(1)} - \hat{J}_y^{(2)} + \ldots +$ $(-1)^{2M-1}\hat{J}_y^{(2M)}$ with the second beam passing through the *i*th sample at an angle $(-1)^{i-1}\pi/2$. The final state is pure and genuine multipartite entangled. The entanglement can be detected using the criterion (22) with the two squeezed observables discussed in this paragraph. The measurement of light propagating through the *i*th sample at an angle $(-1)^{i-1}\pi/4$ gives at the level of variances

$$\left(\Delta \hat{S}_{y}^{\text{out}}\right)^{2} = \left(\Delta \hat{S}_{y}^{\text{in}}\right)^{2}$$

$$+ \frac{a^{2}}{2}S_{x}^{2}\left(\Delta (\hat{J}_{y}^{(1)} - \hat{J}_{y}^{(2)} + \ldots + (-1)^{2M-1}\hat{J}_{z}^{(2M)})\right)^{2}$$

$$+ \frac{a^{2}}{2}S_{x}^{2}\left(\Delta (\hat{J}_{z}^{(1)} + \ldots + \hat{J}_{z}^{(2M)})\right)^{2}.$$

$$(28)$$

Therefore, again a single beam can be used for verification of entanglement. The same criterion and the above measurement scheme can be applied not only to detect the entanglement in the above setup but also in those proposed before, i.e., (i) the state with squeezing only in $J_z^{(1)} + \ldots + J_z^{(2M)}$ (after interaction and measurement of only the first beam), and (ii) the state with squeezing in $J_z^{(1)} + \ldots + J_z^{(2M)}$ and all combinations $J_y^{(k)} - J_y^{(l)}$ $(k \neq l)$. The reduction in the number of measurements is significant. Moreover, a recently proposed multi-pass technique [29] could lead to simplification of geometry. Optimization of the scheme for odd number of atomic ensembles within this geometric approach is to our knowledge not possible. Even though it is possible to find independent variables involving all the samples, it is not clear what geometry should be applied in order to measure these operators.

A different way to deal with multimode entanglement of odd number of samples is to generalize directly the bipartite scheme of Julsgaard *et al.*, i.e., polarize the samples in such a way that the collective polarization $\sum_i J_x^{(i)}$ is zero. Moreover, each sample should experience a different local magnetic field. In such system it is possible to generate squeezing in appropriately redefined (due to Larmor precession) operators $\sum_i \hat{J}_y^{(i)}$ and $\sum_i \hat{J}_z^{(i)}$, using a single light beam. This is possible due to the choice of the initial polarization of the samples making the redefined operators to commute. Analogously to the bipartite case an entanglement test that can be applied involves measurement of variances of the sums of angular momentum components and reads

$$\left(\Delta \sum_{i} \hat{J}_{y}^{(i)}\right)^{2} + \left(\Delta \sum_{i} \hat{J}_{z}^{(i)}\right)^{2} \ge N_{s} \hbar J_{x}.$$
 (29)

V. SUMMARY

Summarizing, we have studied multipartite mesoscopic entanglement using a quantum atom-light interface in

- K. Hammerer, A. S. Sorensen, and E. S. Polzik, e-print arXiv:0807.3358.
- [2] J. Sherson, B. Julsgaard, and E. S. Polzik, in AD-VANCES IN ATOMIC MOLECULAR AND OPTICAL PHYSICS (2007), vol. 54, p. 81.
- [3] S. Haroche and J.-M. Raimond, Exploring the Quantum: Atoms, Cavities and Photons (Oxford University Press, 2006).
- [4] A. Kuzmich, K. Mølmer, and E. S. Polzik, Phys. Rev. Lett. 79, 4782 (1997).
- [5] A. Kuzmich, L. Mandel, and N. P. Bigelow, Phys. Rev. Lett. 85, 1594 (2000).
- [6] L.-M. Duan, J. I. Cirac, P. Zoller, and E. S. Polzik, Phys. Rev. Lett. 85, 5643 (2000).
- [7] B. Julsgaard, A. Kozhekin, and E. S. Polzik, Nature 413, 400 (2001).
- [8] A. Di Lisi, S. De Siena, and F. Illuminati, Phys. Rev. A 70, 012301 (2004).
- [9] A. Di Lisi and K. Mølmer, Phys. Rev. A 66, 052303 (2002).
- [10] J. L. Sørensen, J. Hald, and E. S. Polzik, Phys. Rev. Lett. 80, 3487 (1998).
- [11] G. M. Bruun, B. M. Andersen, E. Demler, and A. S. Sörensen, Physical Review Letters 102, 030401 (2009).
- [12] K. Eckert, O. Romero-Isart, M. Rodriguez, M. Lewenstein, E. S. Polzik, and A. Sanpera, Nature Physics 4, 50

various physical setups, in particular those in which the ensembles cannot be addressed individually. Exploiting a geometric approach in which light beams propagate through the atomic samples at different angles makes it possible to establish and verify EPR-bipartite entanglement and GHZ-multipartite entanglement with a minimal number of light passages and measurements, so that the quantum non-demolition character of the interface is preserved.

Furthermore, we have shown that the multipartite entanglement created by the quantum interface of a single light beam can be appropriately tailored and even completely erased by the action of a second pulse with different intensity. This control widens the possibilities offered by measurement induced entanglement to perform quantum information tasks.

Acknowledgments

The authors acknowledge support from FIS2008-01236 from MEC (Spain), 2005SGR-00343 from Generalitat de Catalunya and EU IP SCALA. JS acknowledges the financial support from the "Universitat Autònoma de Barcelona". Useful comments from Maciej Lewenstein are also acknowledged.

(2008).

- [13] T. Roscilde, M. Rodríguez, K. Eckert, O. Romero-Isart, M. Lewenstein, E. Polzik, and A. Sanpera, New Journal of Physics **11**, 055041 (2009).
- [14] W. Dür, J. I. Cirac, and R. Tarrach, Phys. Rev. Lett. 83, 3562 (1999).
- [15] G. Giedke, B. Kraus, M. Lewenstein, and J. I. Cirac, Phys. Rev. A 64, 052303 (2001).
- [16] P. van Loock and A. Furusawa, Phys. Rev. A 67, 052315 (2003).
- [17] B. Julsgaard, J. Sherson, J. I. Cirac, J. Fiurášek, and E. S. Polzik, Nature **432**, 482 (2004).
- [18] B. Julsgard, Ph.D. thesis, Danish National Research Foundation Center fo Quantum Optics - QUANTOP (2003).
- [19] D. V. Kupriyanov, O. S. Mishina, I. M. Sokolov, B. Julsgaard, and E. S. Polzik, Phys. Rev. A 71, 032348 (2005).
- [20] L.-M. Duan, G. Giedke, J. I. Cirac, and P. Zoller, Phys. Rev. Lett. 84, 2722 (2000).
- [21] C. A. Muschik, K. Hammerer, E. S. Polzik, and J. I. Cirac, Phys. Rev. A 73, 062329 (2006).
- [22] A. Lengwenus, J. Kruse, M. Volk, W. Ertmer, and G. Birkl, Applied Physics B: Lasers and Optics 86, 377 (2007).
- [23] R. Dumke, T. Müther, M. Volk, W. Ertmer, and G. Birkl, Phys. Rev. Lett. 89, 220402 (2002).

- [24] J. Sherson, B. Julsgaard, and E. S. Polzik, e-print arXiv:quant-ph/0408146.
- [25] R. Filip, J. Opt. B: Quantum Semiclass. Opt. 4, 202 (2002).
- [26] G. Vidal and R. F. Werner, Phys. Rev. A 65, 032314 (2002).
- [27] P. van Loock and S. L. Braunstein, Phys. Rev. Lett. 84,

3482 (2000).

- [28] S. L. Braunstein and P. van Loock, Rev. Mod. Phys. 77, 513 (2005).
- [29] R. Namiki, T. Takano, S.-I.-R. Tanaka, and Y. Takahashi, e-print arXiv:0905.1197.